

Date

- Select all
- 11/4/2019
- 11/5/2019
- 11/6/2019
- 11/7/2019
- 11/8/2019
- 11/9/2019
- 11/10/2019

Meal Period

- Select all
- Breakfast
- Brunch
- Daily Offerings
- Dinner
- Lunch

CPM and Goal CPM by Service Course

\$0.74

Goal: 0.59 (-\$0.15)

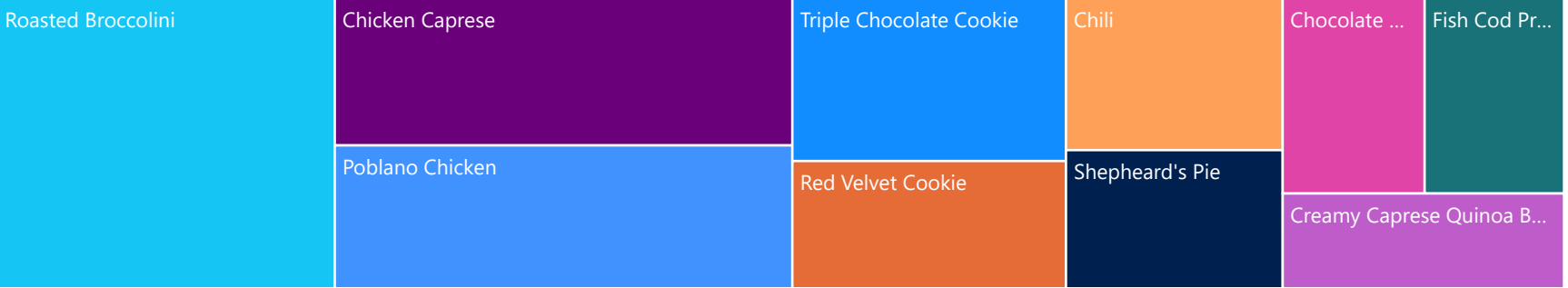
Leftover Cost Per Meal

\$0.06

Leftover Cost % from Prepared

5.6%

Top 10 Highest Cost Leftover Item



Service Course

- Bakery
- Bowls
- Breakfast
- Chefs Table
- Crafted Flatbreads
- DND
- Grill
- Omelets
- Pasta Fix
- Salad Bar
- Self-Serve
- Smoothies
- Soup
- Stir Fry

Date Fcast Meal Plan Diff

11/4/2019	1,660	926 (734)
11/5/2019	1,820	1,793 (27)
11/6/2019	1,780	1,578 (202)
11/7/2019	1,760	1,761 1
11/8/2019	1,410	1,383 (27)
11/9/2019	1,215	1,278 63
11/10/2019	1,410	1,419 9

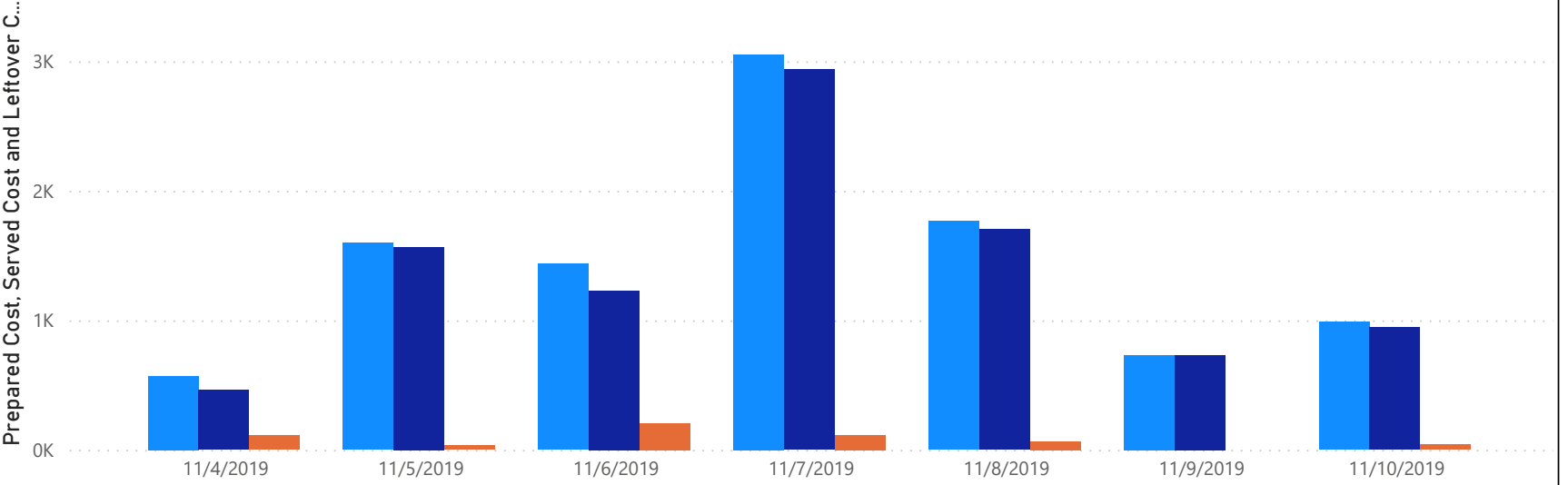
Total 11,055 10,138 (917)

Meal Plan and Fcast by Date

10,138

Goal: 11,055 (-917)

Prepared Cost Served Cost Leftover Cost



Date

Select all

11/4/2019

11/5/2019

11/6/2019

11/7/2019

11/8/2019

11/9/2019

11/10/2019

Meal Period

Select all

Breakfast

Brunch

Service Course

Bakery

Bowls

Breakfast

Chefs Table

Crafted Flatbreads

DND

Grill

Omelets

Pasta Fix

Salad Bar

Self-Serve

Smoothies

Soup

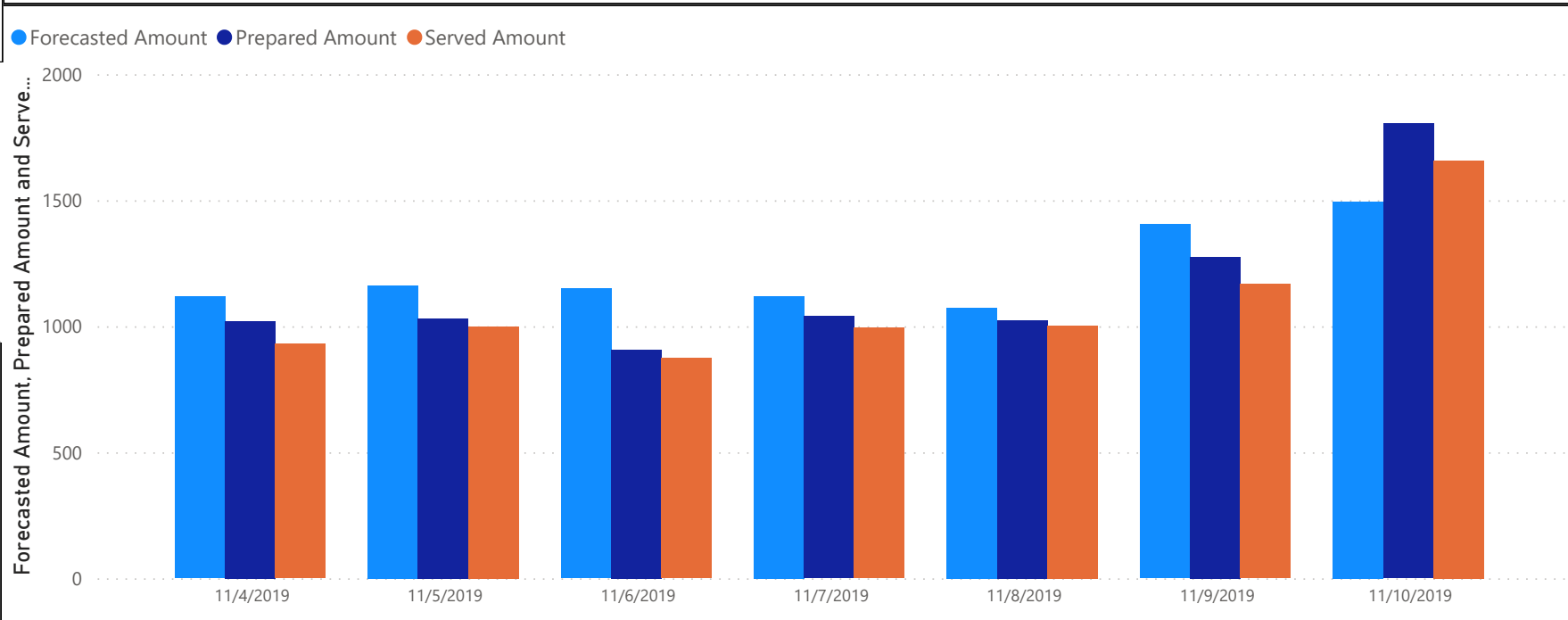
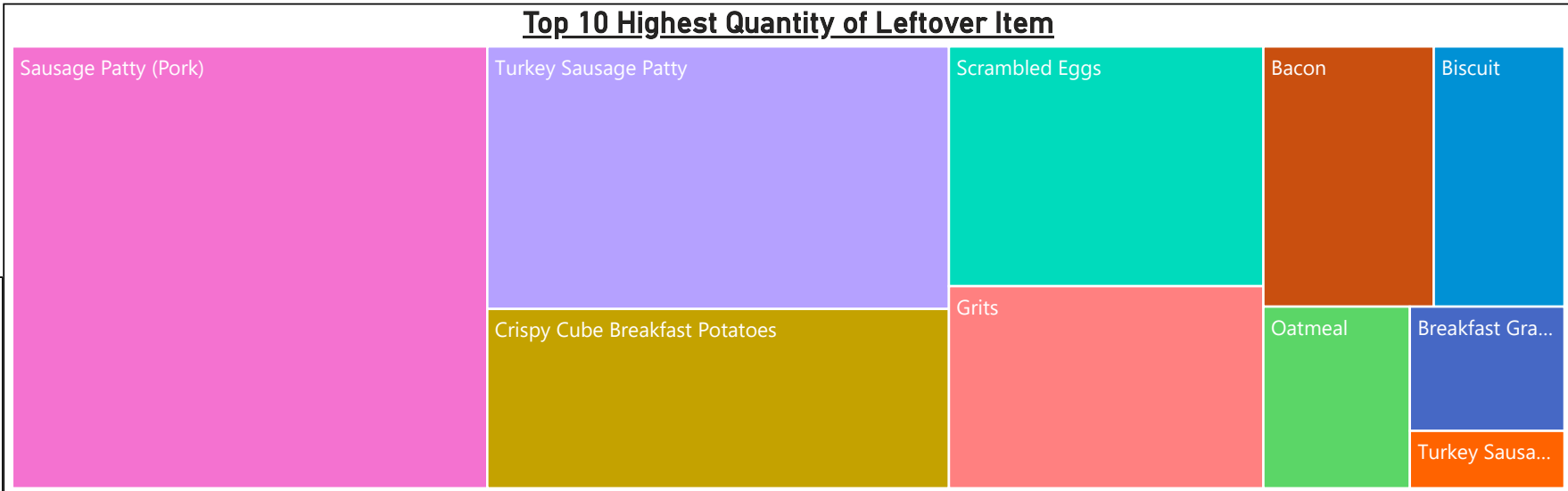
Stir Fry

Date	Fcast	Meal Plan	Diff
11/4/2019	1,660	926	(734)
11/5/2019	1,820	1,793	(27)
11/6/2019	1,780	1,578	(202)
11/7/2019	1,760	1,761	1
11/8/2019	1,410	1,383	(27)
11/9/2019	1,215	1,278	63
11/10/2019	1,410	1,419	9
Total	11,055	10,138	(917)

Meal Plan and Fcast by Date

10,138

Goal: 11,055 (-917)



Date

Select all
11/4/2019
11/5/2019
11/6/2019
11/7/2019
11/8/2019
11/9/2019
11/10/2019

Meal Period

Select all
Breakfast
Brunch
Daily Offerings
Dinner
Lunch

Service Course

Bakery

Bowls

Breakfast

Chefs Table

Crafted Flatbreads

DND

Grill

Omelets

Pasta Fix

Salad Bar

Self-Serve

Smoothies

Soup

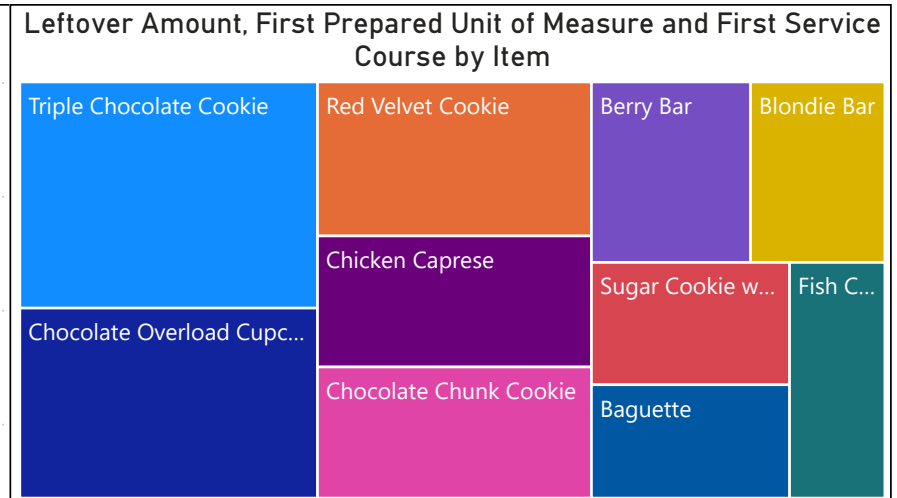
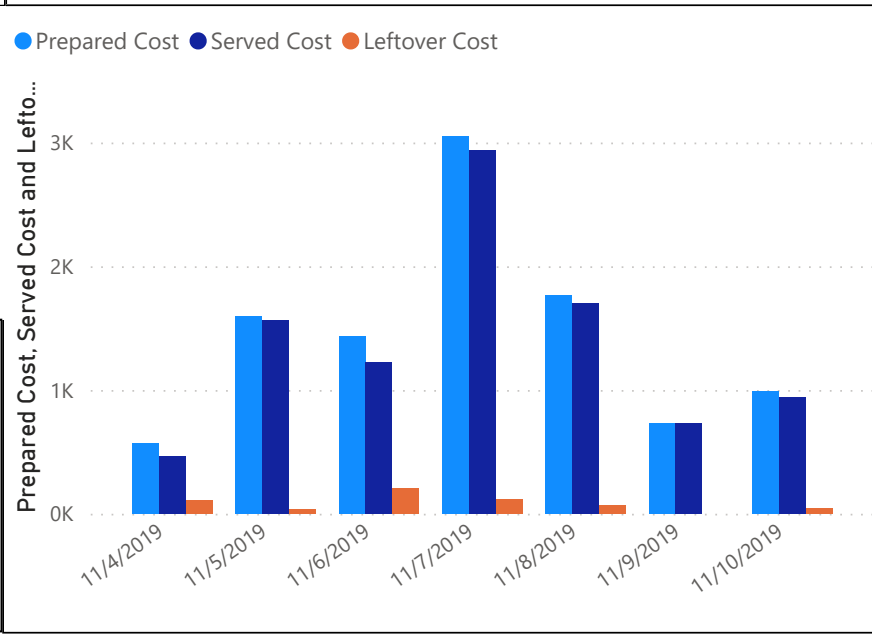
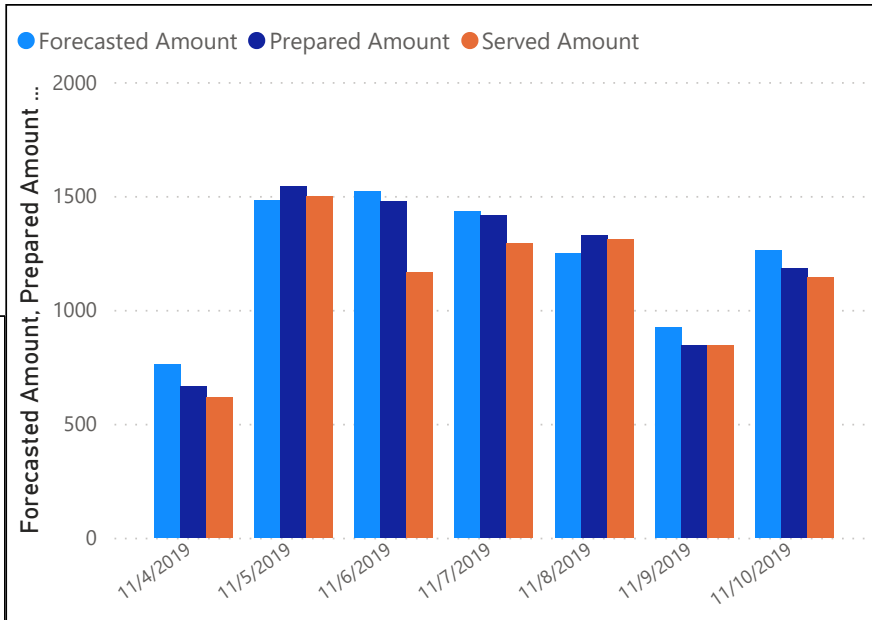
Stir Fry

Date	Fcast	Meal Plan	Diff
11/4/2019	1,660	926	(734)
11/5/2019	1,820	1,793	(27)
11/6/2019	1,780	1,578	(202)
11/7/2019	1,760	1,761	1
11/8/2019	1,410	1,383	(27)
11/9/2019	1,215	1,278	63
11/10/2019	1,410	1,419	9
Total	11,055	10,138	(917)

Meal Plan and Fcast by Date

10,138

Goal: 11,055 (-917)



CPM and Goal CPM by Service Course

\$0.74

Goal: 0.59 (-\$0.15)

\$0.06

Leftover per Customer

5.6%

Leftover % of Prepared

