



PIZZA SALES REPORT

JAN 15 - DEC 15

pizza_category

All

01/01/2015

31/12/2015



Home



Best/Worst Sellers

BUSIEST DAYS AND TIMES

DAYS

Orders are **highest** on weekends, **FRIDAY/SATURDAY** evenings.

MONTHLY

Maximum orders in the month of **JULY**.

SALES PERFORMANCE

CATEGORY

Classic category contributes to **maximum** sales & total orders.

SIZE

Large size pizza contributes to **maximum** sales.

817.86K

Total Revenue

38.31

Average Order Value

49574

Total Pizzas Sold

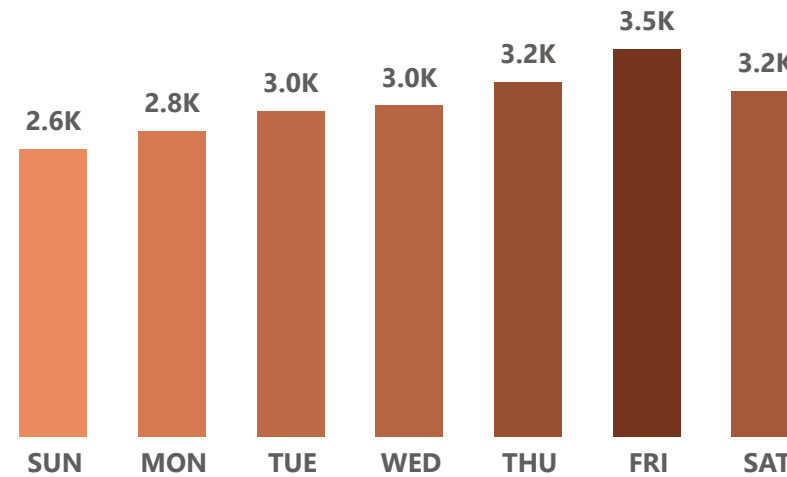
21350

Total Orders

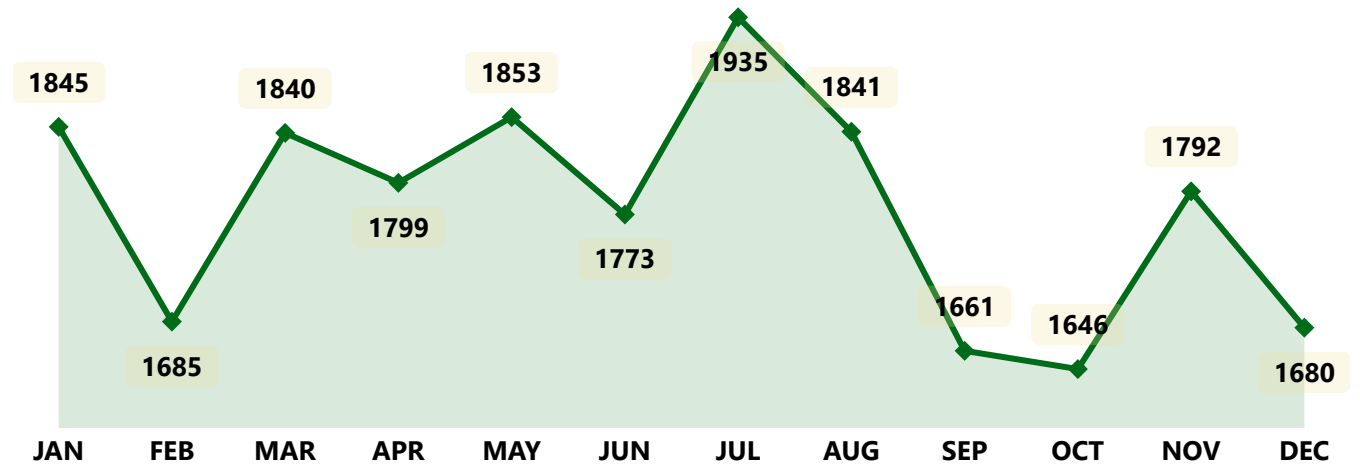
2.32

Average Pizzas Per Order

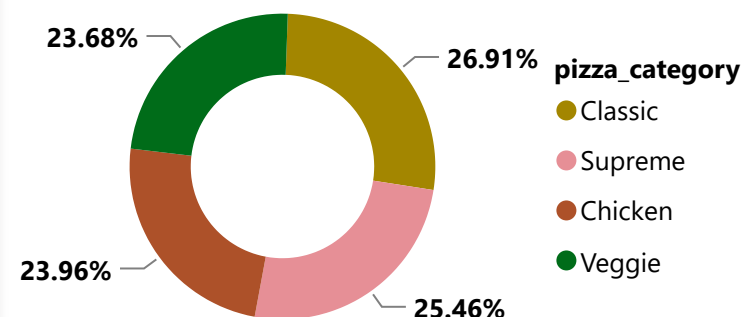
Daily Trend For Total Orders



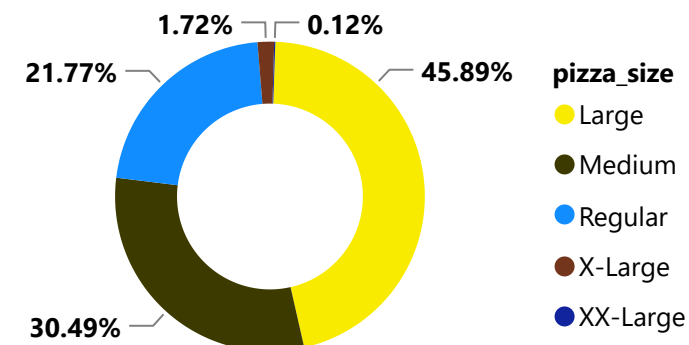
Monthly Trend For Total Orders



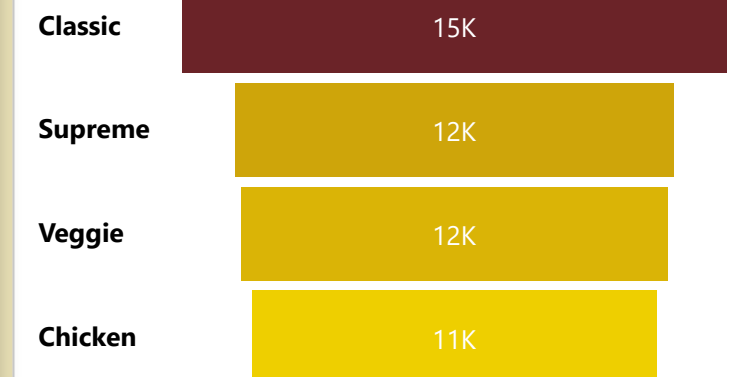
% of Sales By Pizza Category



% of Sales By Pizza Size



Total Pizzas Sold By Pizza_Category





PIZZA SALES REPORT

JAN 15 - DEC 15

pizza_category

All

01/01/2015

31/12/2015



Home



Best/Worst Sellers

BEST SELLERS

REVENUE

The Thai Chicken Pizza contributes to maximum revenue.

QUANTITY

The Classic Pizza contributes to maximum quantity.

TOTAL ORDERS

The Classic Pizza contributes to maximum orders..

WORST SELLERS

REVENUE

The Thai Chicken Pizza contributes to lowest revenue.

QUANTITY

The Classic Pizza contributes to lowest order quantity.

TOTAL ORDERS

The Classic Pizza contributes to lowest orders.

817.86K

Total Revenue

38.31

Average Order Value

49574

Total Pizzas Sold

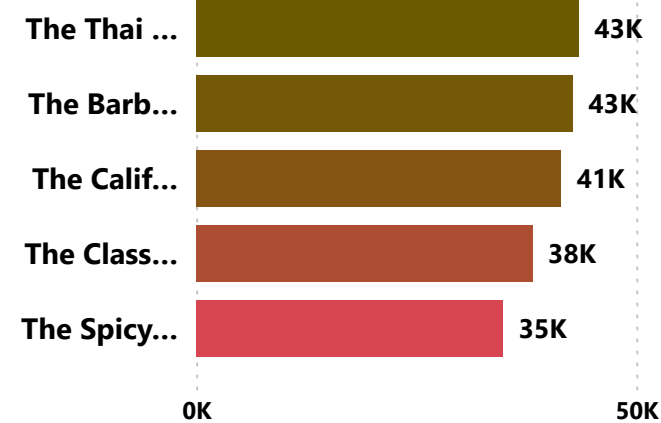
21350

Total Orders

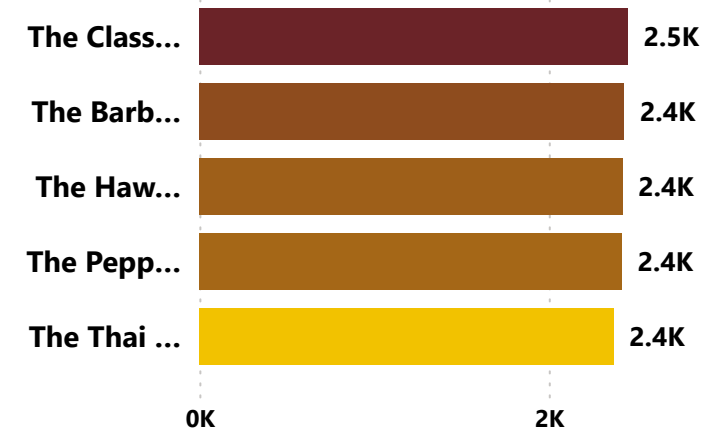
2.32

Average Pizzas Per Order

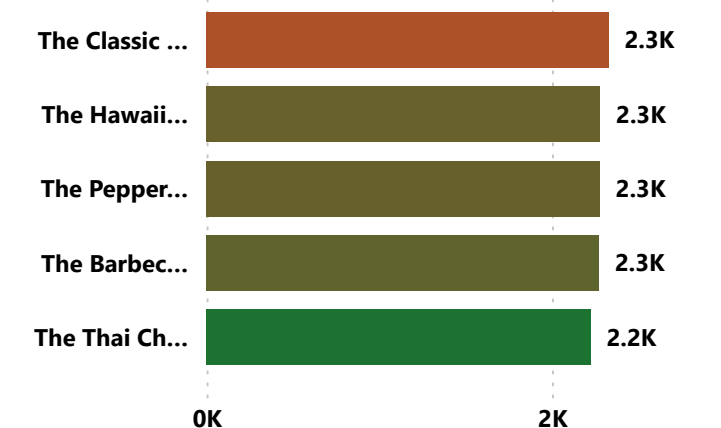
Top 5 Pizzas By Revenue



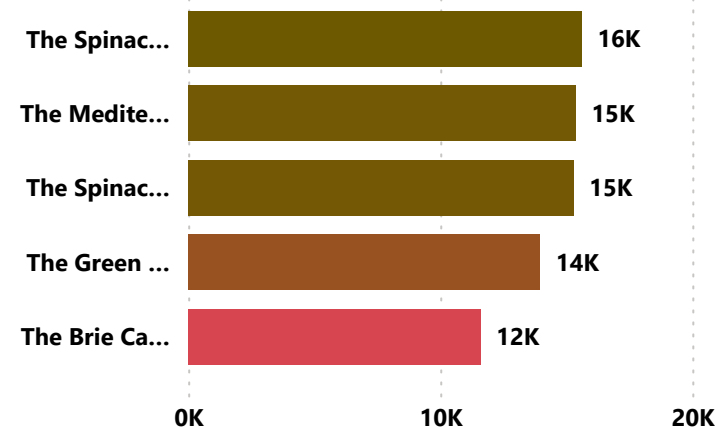
Top 5 Pizzas By Quantity



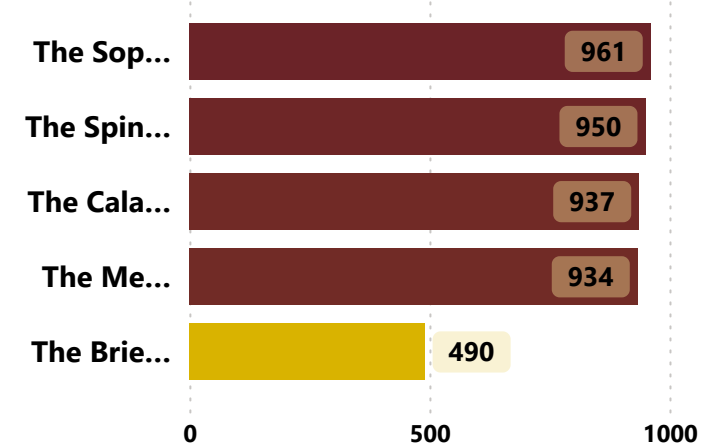
Top 5 Pizzas By Total Orders



Bottom 5 Pizzas By Revenue



Bottom 5 Pizzas By Quantity



Bottom 5 Pizzas By Total Orders

