


Monthly HR Dashboard

HeadCount

3,890



Female%

FTE


3,762.6



Full Time %

Avg Salary

\$76,415.1



Avg ALB

13.1

Alpha

Beta

Delta

Epsilon

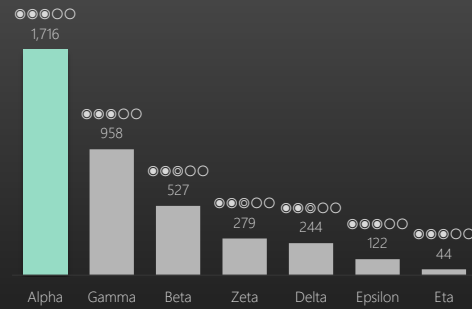
Eta

Gamma

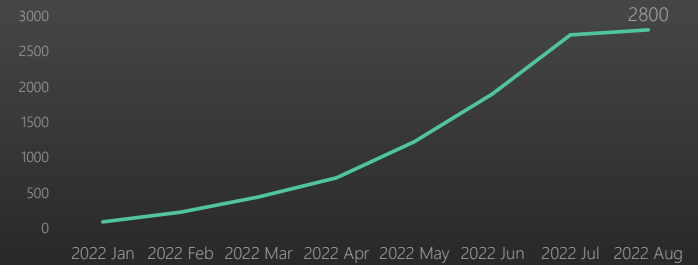
Zeta

All staff

44% Of The Staff Are From Alpha

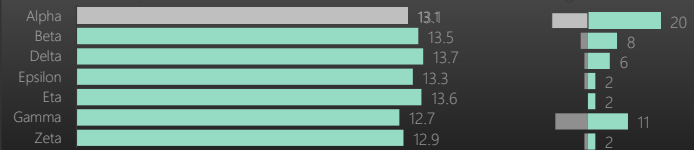


In The Last 3 Months, 1,577 People Were Hired.



Salary Distribution In Alpha

54 People Have Excess ALB While 24 Have Negative Balances



Salary Vs Tenure

