

Sales Dashboard

Jan - Mar 2021

Pick A Team:

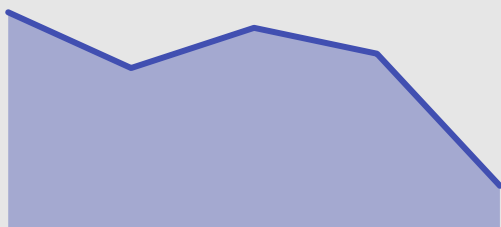
Delish

Jucies

Yummies


\$8.0M

Total Amount




\$3.8M

Total Cost



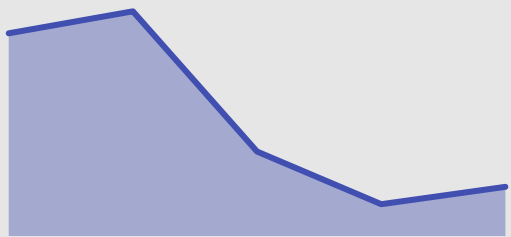
\$4.2M

Total Profit




52.9%

Profit %



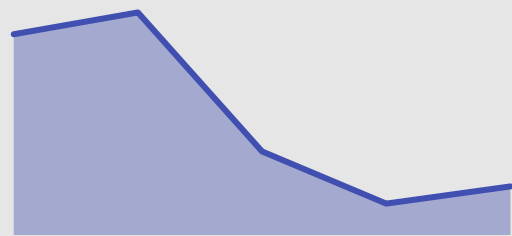
323K

Total Customers

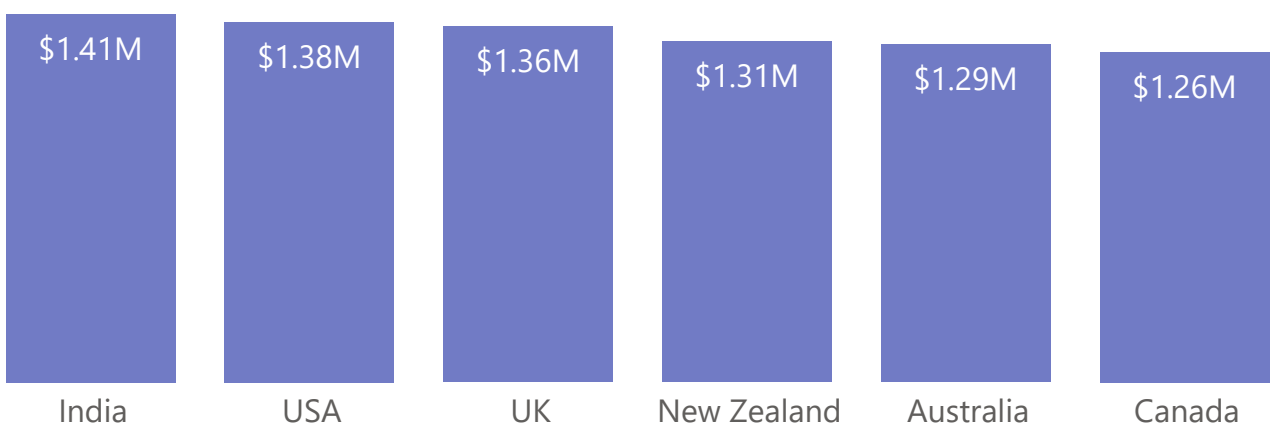


\$24.8









Sales Per Customer



Sales By Country



Our People

Picture	Sales person	Profit %	Target Met ?
	Curtice Advani	62.4%	👍
	Kaine Padly	61.8%	👍
	Brien Boise	57.3%	👍
	Gigi Bohling	55.1%	👍
	Jan Morforth	55.1%	👍
	Oby Sorrel	54.9%	👍
	Dotty Strutley	54.5%	👍
	Husein Augar	54.4%	👍
	Rafaelita Blaksland	54.2%	👍
	Andria Kimpton	53.9%	👍
	Madelene Upcott	53.4%	👍
	Ches Bonnell	51.4%	👍

Our Product

Product	Total Profit	Profit %	\$ Per Customer
Peanut Butter Cubes	\$337,491	89.3%	\$27.2 ⭐
Smooth Sliky Salty	\$334,711	86.6%	\$24.9
Choco Coated Almonds	\$318,046	84.0%	\$25.0
Fruit & Nut Bars	\$307,662	77.0%	\$27.2 ⭐
Orange Choco	\$270,079	72.5%	\$24.4
99% Dark & Pure	\$248,238	63.2%	\$27.2 ⭐
Caramel Stuffed Bars	\$243,893	60.9%	\$26.8 ⭐
70% Dark Bites	\$240,035	64.9%	\$27.0 ⭐
Mint Chip Choco	\$228,964	68.3%	\$24.1
Raspberry Choco	\$217,680	72.4%	\$23.2
Milk Bars	\$215,075	61.1%	\$24.1
Manuka Honey Choco	\$207,235	51.2%	\$24.0
White Choc	\$201,299	58.0%	\$25.3 ⭐
Almond Choco	\$198,002	61.4%	\$21.2
50% Dark Bites	\$166,988	49.2%	\$25.2 ⭐
Drinking Coco	\$160,036	40.8%	\$25.5 ⭐
Eclairs	\$124,165	39.9%	\$25.6 ⭐
85% Dark Bars	\$99,934	27.0%	\$24.3
Organic Choco Syrup	\$93,369	23.9%	\$25.7 ⭐
Spicy Special Slims	\$54,470	14.7%	\$24.6
Baker's Choco Chips	\$29,026	9.2%	\$21.9
After Nines	(\$54,591)	-14.1%	\$22.0