



Overview Analysis

Time Analysis

Details



Uber Trip Analysis | Overview Analysis

Date

6/1/2024

6/30/2024

City

All

103.7K

Total Bookings

\$1.6M

Total Booking Value

\$15.0

Avg Booking Value

349K miles

Total Trip Distance

3 miles

Avg Trip Distance

16 min

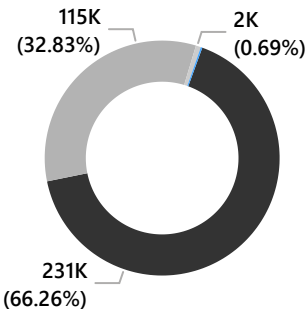
Avg Trip Time

Total Bookings

Total Booking Value

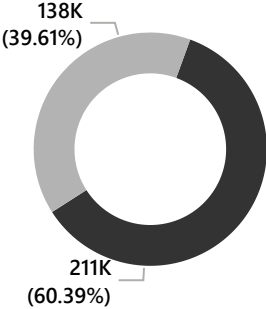
Total Trip Distance

Total Trip Distance by Payment_type



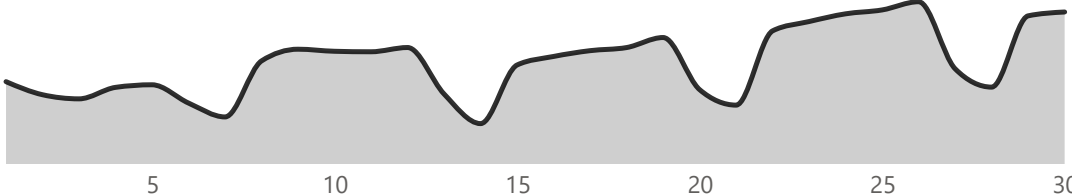
- Uber Pay
- Cash
- Amazon Pay
- Google Pay

Total Trip Distance by Trip (Day/Night)



- Day Trip
- Night Trip

Total Bookings by Day



Location Analysis

Most Frequent Pickup Point
Penn Station/Madison Sq West

Most Frequent Dropoff Point
Upper East Side North

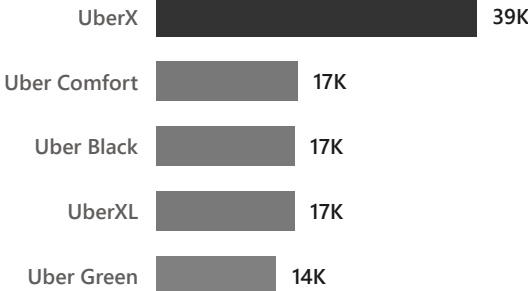
Farthest Trip

Pickup :Lower East Side-> Drop-off: Crown Heights North(144.1miles)

Total Bookings by Location



Most preferred Vehicle for Location Pickup



Vehicle Type Analysis

Vehicle	Total Bookings	Total Booking Value	Avg Booking Value	Total Trip Distance
UberXL	16698	\$249,424	\$15	55,721
UberX	38744	\$583,880	\$15	131,496
Uber Green	14498	\$216,181	\$15	48,778
Uber Comfort	17078	\$253,995	\$15	56,790
Uber Black	16710	\$250,192	\$15	56,149



Uber Trip Analysis | Time Analysis

Date

6/1/2024

6/30/2024

City

All

103.7K

Total Bookings

\$1.6M

Total Booking Value

\$15.0

Avg Booking Value

349K miles

Total Trip Distance

3 miles

Avg Trip Distance

16 min

Avg Trip Time

Total Bookings

Total Booking Value

Total Trip Distance

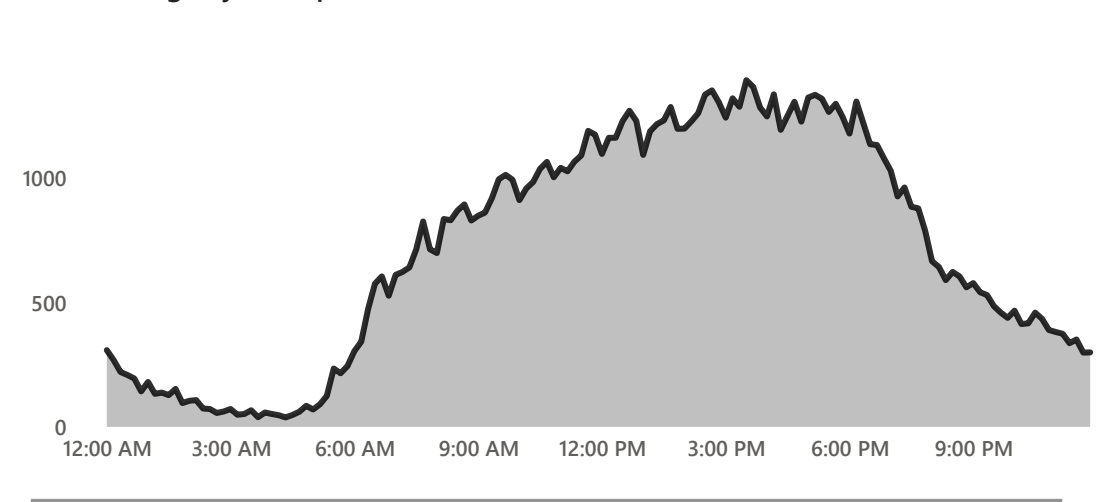
Overview Analysis

Time Analysis

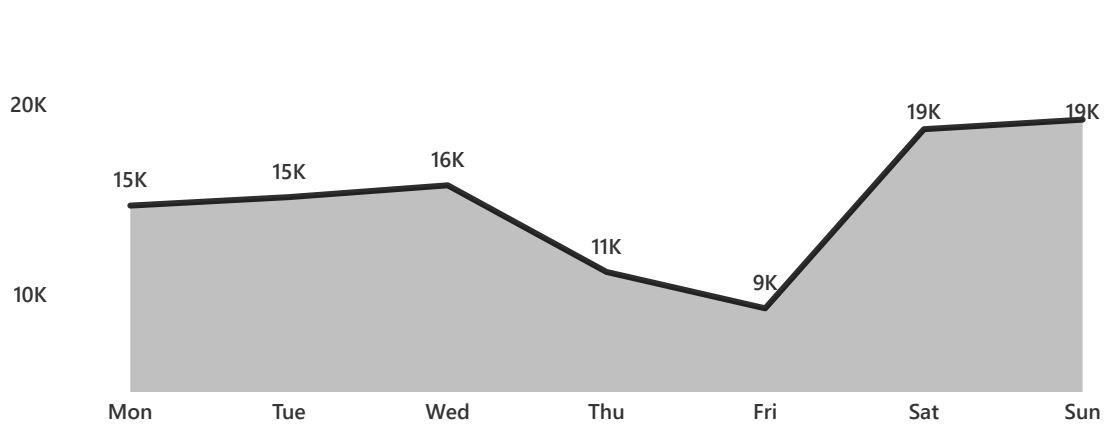
Details



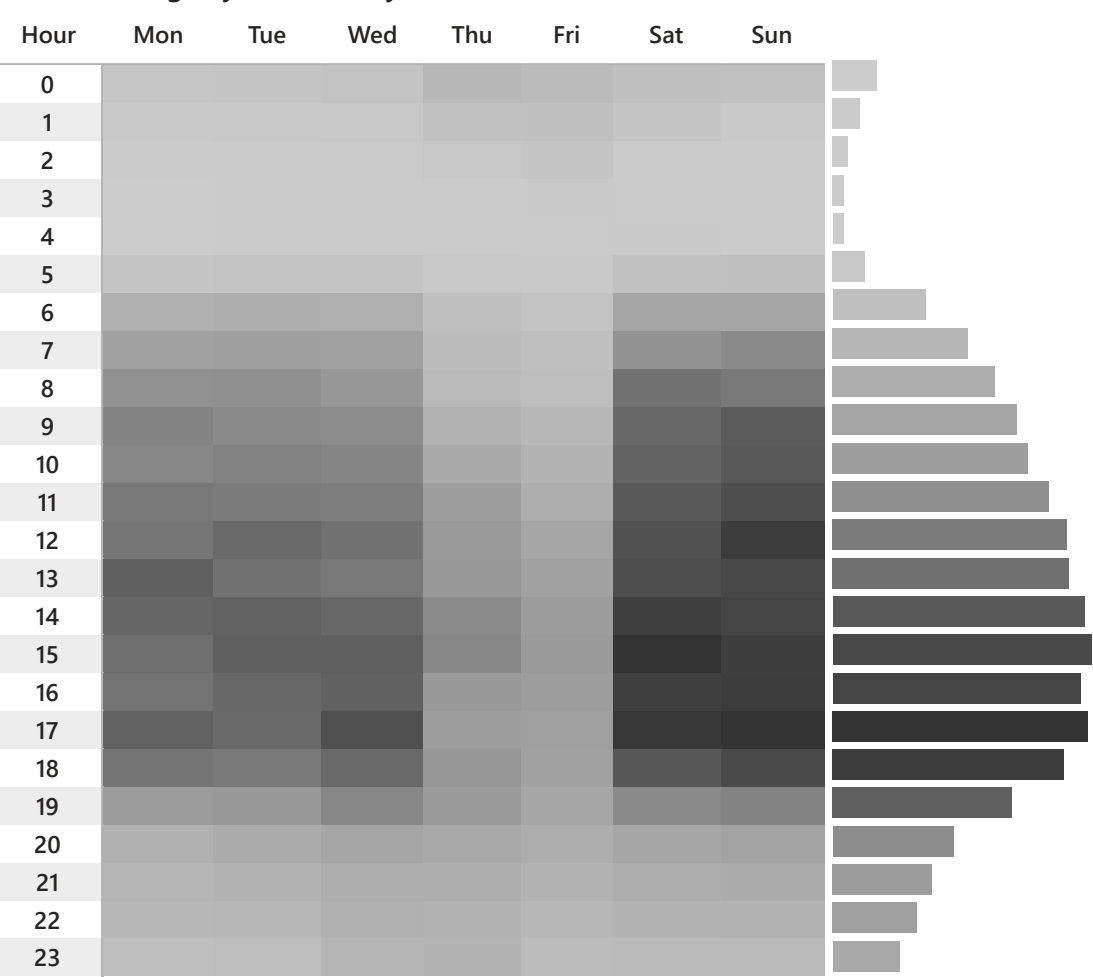
Total Bookings by Pickup Time



Total Bookings by Day Name



Total Bookings by Hour & Day



Overview Analysis

Time Analysis

Details

Uber Trip Analysis | Details

Trip ID	Pickup date	Pickup Hour	Vehicle	Payment_type	No. of Passengers	Trip Distance	Booking Value	Pickup Location	Total Bookings
1	June 1, 2024	00:42:50	UberX	Uber Pay	1	5.60	\$21.5	East Village	1.0
2	June 1, 2024	00:06:29	Uber Black	Cash	1	1.72	\$8.0	Lincoln Square East	1.0
3	June 1, 2024	00:08:05	Uber Black	Cash	1	3.41	\$13.0	Sutton Place/Turtle Bay North	1.0
4	June 1, 2024	00:28:20	UberX	Cash	1	1.81	\$9.0	Prospect-Lefferts Gardens	1.0
5	June 1, 2024	00:38:05	Uber Black	Cash	1	1.89	\$8.0	Garment District	1.0
6	June 1, 2024	00:06:00	UberX	Cash	6	3.29	\$14.0	Central Harlem	1.0
7	June 1, 2024	00:40:41	UberX	Cash	2	2.05	\$8.5	Lincoln Square East	1.0
8	June 1, 2024	00:32:01	Uber Comfort	Cash	2	3.54	\$12.5	Clinton East	1.0
9	June 1, 2024	00:20:27	Uber Green	Cash	1	1.10	\$5.5	Clinton East	1.0
10	June 1, 2024	00:54:40	UberX	Uber Pay	2	1.90	\$11.6	Lenox Hill East	1.0
11	June 1, 2024	00:18:51	UberXL	Uber Pay	1	6.66	\$28.5	Clinton East	1.0
12	June 1, 2024	00:17:18	Uber Comfort	Uber Pay	2	13.12	\$36.5	Kips Bay	1.0
13	June 1, 2024	00:00:31	Uber Green	Cash	1	12.59	\$37.0	JFK Airport	1.0
14	June 1, 2024	00:21:51	UberXL	Cash	1	1.10	\$5.5	Clinton East	1.0
15	June 1, 2024	00:29:31	UberX	Cash	1	9.00	\$27.0	Morningside Heights	1.0
16	June 1, 2024	00:46:55	Uber Black	Uber Pay	1	2.12	\$10.4	Kips Bay	1.0
17	June 1, 2024	00:46:26	UberXL	Uber Pay	1	3.00	\$13.0	Midtown North	1.0
18	June 1, 2024	00:14:47	Uber Comfort	Uber Pay	1	3.10	\$14.6	Greenwich Village South	1.0
19	June 1, 2024	00:42:52	UberXL	Uber Pay	1	5.63	\$21.3	East Williamsburg	1.0
20	June 1, 2024	00:20:49	Uber Green	Uber Pay	1	1.53	\$8.6	Clinton East	1.0
21	June 1, 2024	00:44:00	Uber Comfort	Cash	1	1.70	\$8.5	Fort Greene	1.0
Total					146478	348,933.81	\$1,553,672.8		103728.0