

Attrition Report Of Employee

Human Resources

Research & Development

Sales

Total Employee

1416

Attrition Employee

229

Attrition Rate

16%

Average Age

37

Average Salary

6.5K

Average Service

7.0

Attrition By Gender

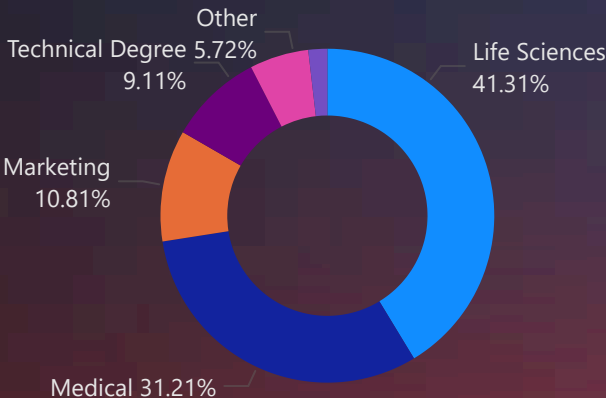
Male

145

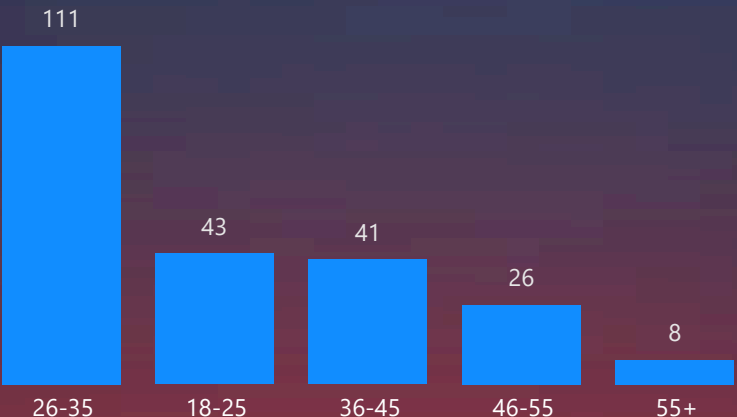
Female

84

Attrition By Education



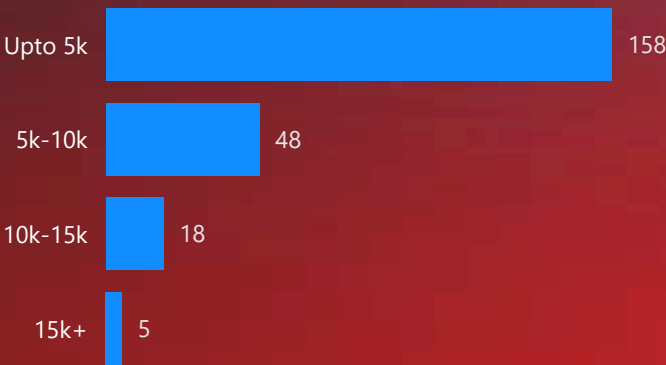
Attrition By Age



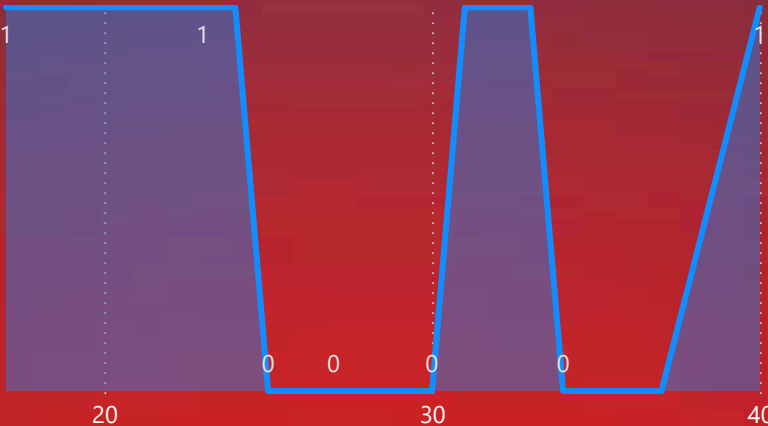
Attrition by Satisfaction Rate

JobRole	1	2	3	4	Total
Healthcare Representative	2	2	1	4	9
Human Resources	5	2	3	2	12
Laboratory Technician	18	8	21	13	60
Manager	1	2	1	1	5
Manufacturing Director	2	2	3	2	9
Research Director	0	1	1	0	2
Research Scientist	11	10	14	9	44
Sales Executive	16	9	18	12	55
Sales Representative	7	10	9	7	33
Total	62	46	71	50	229

Attrition By Salary



Service Year Before Attrition



Attrition By Job Role

