

Amazon Product Review Dashboard

Top and Bottom N

All



Category

All



Price Range

0

9899999999

Number of Ratings

0.00

589,547.00

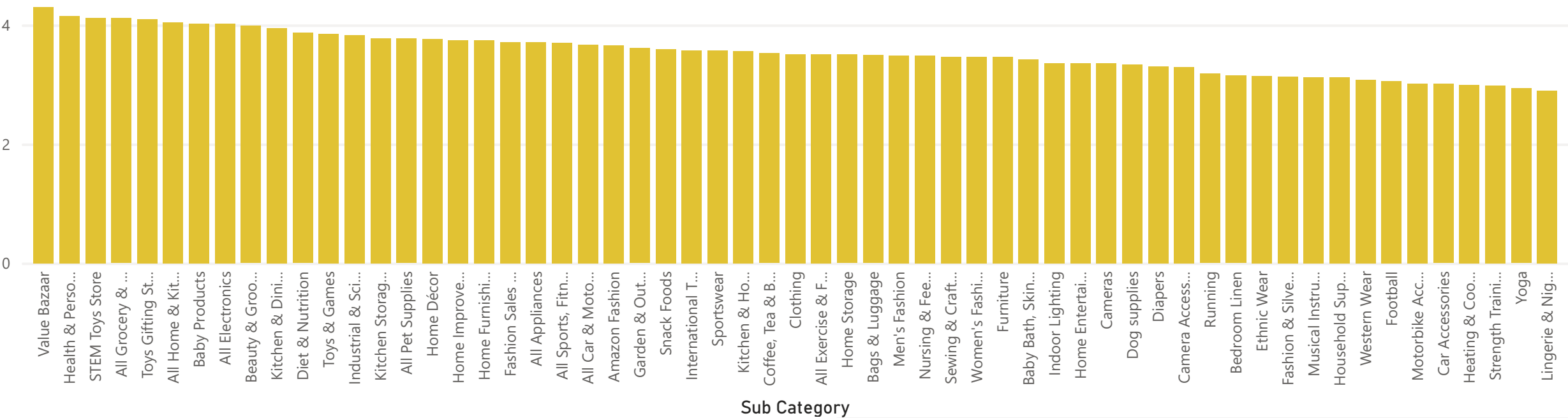


Discount %-Based

Price-Based

Ratings-Based

All Product Sub-Categories by Average Rating



Amazon Product Review Dashboard

Total Products

383.82K

Total Ratings

302.93M

Average Rating



Product Category

20

Product Sub Category

112

Products with discounts over 50% have an average rating of 2.72 compared to 2.45 for low-discount products.

Category

All

Price Range

0

9899999999

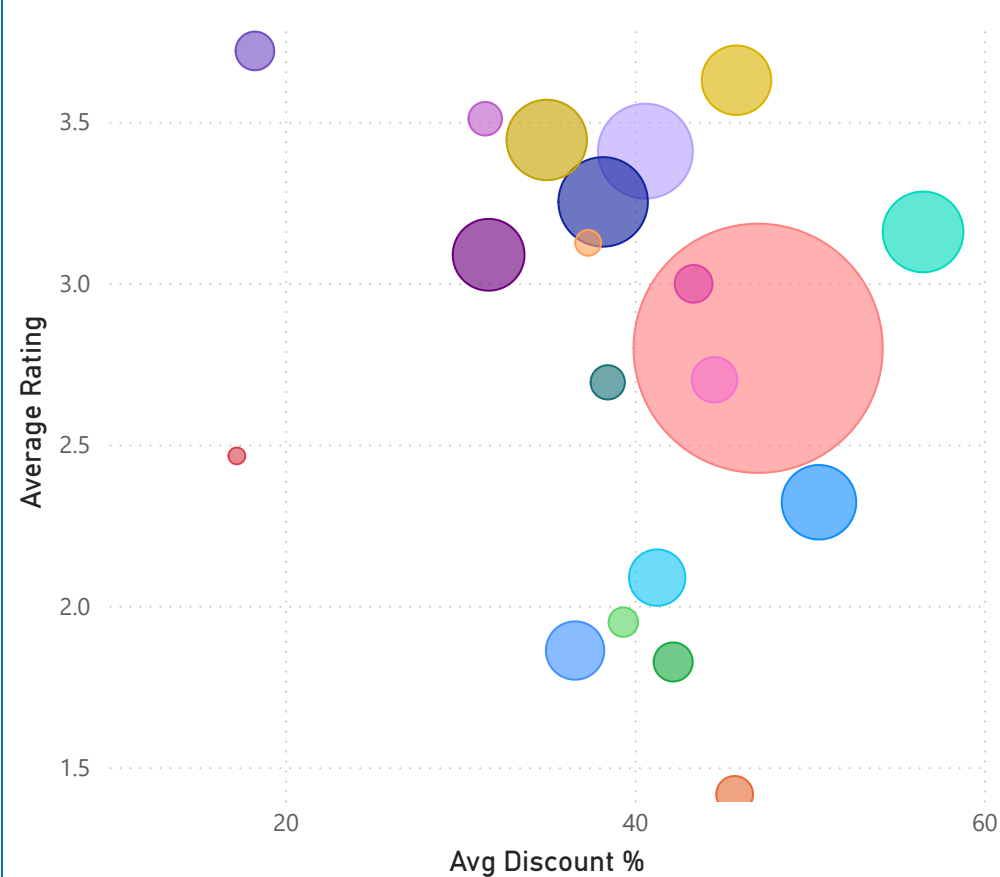
Number of Ratings

0.00

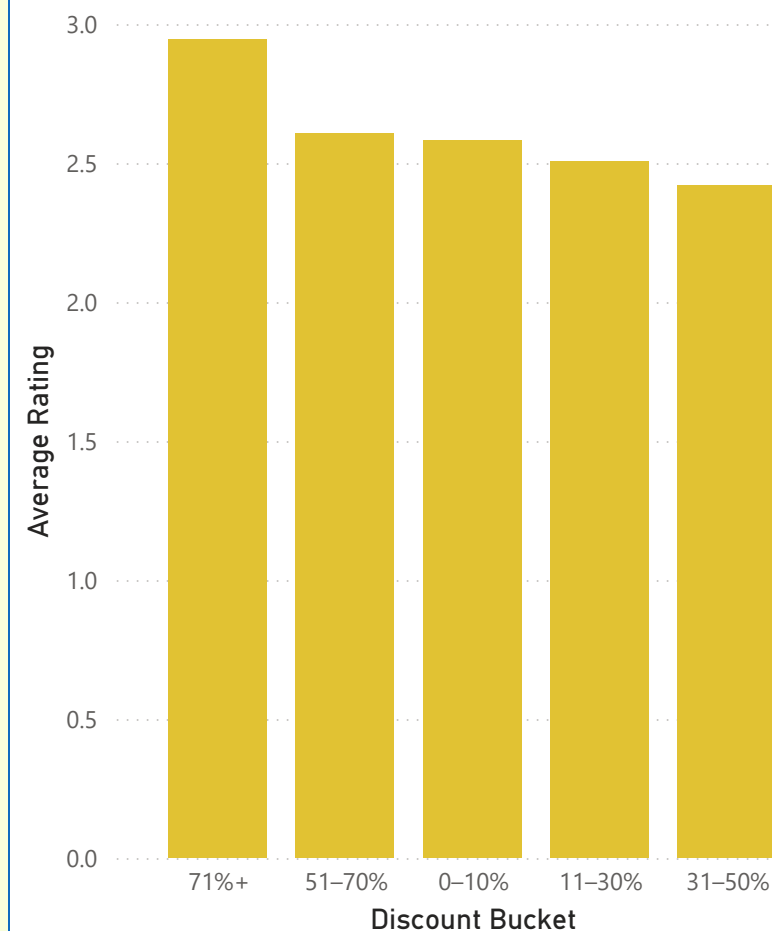
589,547.00

Discount % vs. Customer Rating

Category Accessories Applian... Bags & ... Beauty ... Car & M...



Average Rating by Discount Bucket



Amazon Product Review Dashboard

Discount Bucket

All

Category

All

Price Range

0

9899999999

Number of Ratings

0.00

589,547.00

Total Products

383.82K

Total Low Volume Products

459K


Suspiciously Highly Rated
Products %

0.06

Average Rating in Low Volume
Product

2.37

Average Rating by Review Volume Group



Category	Sum of Ratings	Sum of No. of Ratings	Review Volume Group	Suspiciously High Rating	Average of Discount %
Accessories	43,666.60	19,812.00	Low Volume	Yes	50.26
Appliances	8,523.60	4,749.00	Low Volume	Yes	41.20
Bags & Luggage	2,474.90	1,131.00	Low Volume	Yes	44.04
Beauty & Health	2,984.20	1,906.00	Low Volume	Yes	32.99
Car & Motorbike	2,489.20	1,194.00	Low Volume	Yes	45.40
Grocery & Gourmet Foods	1,019.70	701.00	Low Volume	Yes	18.67
Home & Kitchen	4,304.50	2,703.00	Low Volume	Yes	48.57
Home, Kitchen, Pets	5.00	1.00	Low Volume	Yes	23.66
Industrial Supplies	1,591.90	750.00	Low Volume	Yes	36.56
Kids' Fashion	3,269.30	1,511.00	Low Volume	Yes	42.93
Total	1,390,049.40	302,928,843.00			45.26

Amazon Product Review Dashboard

Product

All

Category

All

Price Range

0

9899999999

Number of Ratings

0.00

589,547.00

Price Bucket

- ☐ Budget (\leq ₹2K)
- ☐ Luxury ($>$ ₹15K)
- ☐ Mid-Range (₹2K–₹5K)
- ☐ Premium (₹5K–₹15K)

Rating Bucket

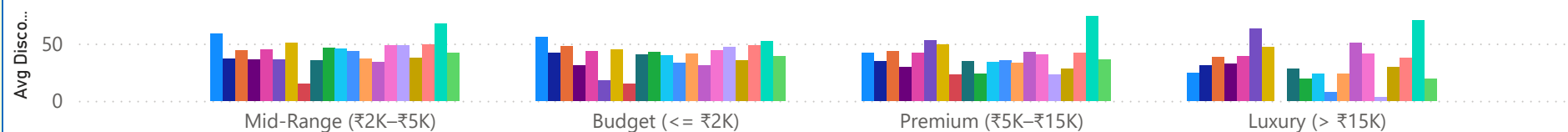
- ☐ Average (3.0–3.99)
- ☐ Excellent (4.5+)
- ☐ Good (4.0–4.49)
- ☐ Poor (<3)

Discount Bucket

- ☐ 0–10%
- ☐ 11–30%
- ☐ 31–50%
- ☐ 51–70%
- ☐ 71%+

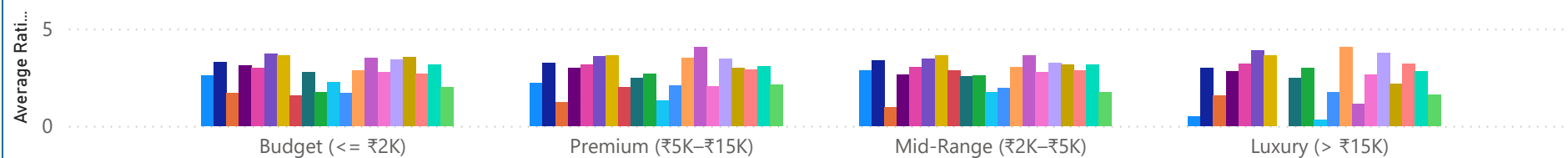
Avg Discount % by Price Bucket and Category

Category Accessories Appliances Bags & L... Beauty & ... Car & M... Grocery ... Home & ... Home, Kit... Industrial ... Kids' Fas... Men'S Cl...



Average Rating by Price Bucket and Category

Category Accessories Appliances Bags & L... Beauty & ... Car & M... Grocery ... Home & ... Home, Kit... Industrial ... Kids' Fas... Men'S Cl...



Category	Average (3.0–3.99)	Excellent (4.5+)	Good (4.0–4.49)	Poor (<3)	Total
Women'S Shoes	1294	416	642	2536	4809
Women'S Clothing	22950	5967	10396	13376	50302
Tv, Audio & Cameras	13826	5762	12067	19611	50766
Toys & Baby Products	1549	978	2124	1003	5600
Stores	9584	3904	8711	4409	26056
Sports & Fitness	3793	1240	2339	4034	11205
Total	112746	47894	81039	153479	383821

Highest Rated Segment

Budget (\leq ₹2K)

Highest Discounted Tier

Mid-Range (₹2K–₹5K)