

HR Insights

91.83%

10.00%

1.10%

Presence %

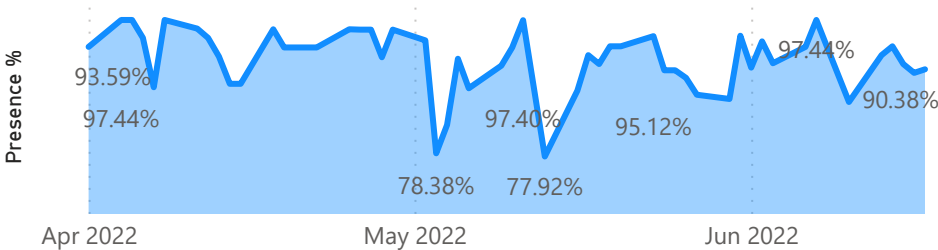
WFH %

SL %

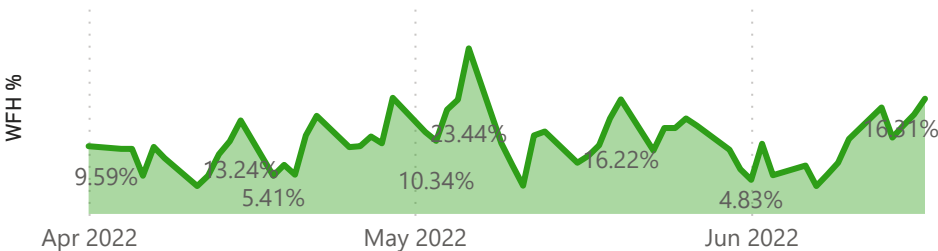
Name	Presence %	WFH %	SL %
Alexander Davenport	100.00%	100.00%	0.00%
Alyson Huber	100.00%	0.00%	0.00%
Charity Singleton	100.00%	0.00%	0.00%
Ciara Allison	100.00%	0.00%	0.00%
Greta Horton	100.00%	4.76%	0.00%
Gustavo Ritter	100.00%	100.00%	0.00%
Isabella Pittman	100.00%	0.00%	0.00%
Isiah Small	100.00%	0.00%	0.00%
Jaime Ritter	100.00%	0.00%	0.00%
Jarvis Singh	100.00%	0.00%	0.00%
Total	91.83%	10.00%	1.10%

Name	01 April 2022	04 April 2022	05 April 2022
Aditya Walls			
Adriel Pace	P	P	P
Adyson Moyer	P	P	P
Alexander Davenport			
Alyson Huber			
Total	HML	HPL	HPL

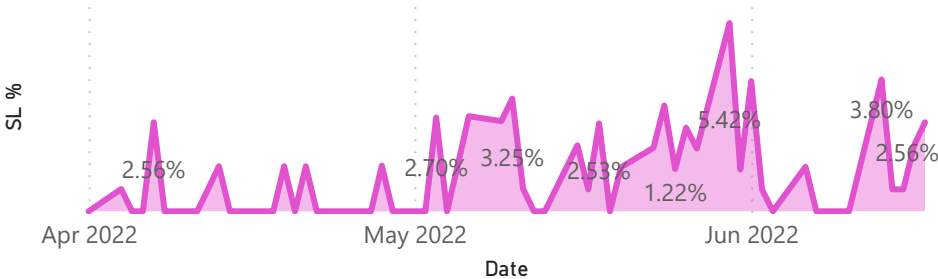
Presence % by Date



WFH % by Date



SL % by Date



Month
Apr-22
May-22
Jun-22

Day of week	Presence %
Mon	93.21%
Tue	93.03%
Wed	92.11%
Thu	90.72%
Fri	90.19%
Total	91.83%

Day of week	WFH %
Fri	13.01%
Thu	11.51%
Mon	8.77%
Wed	8.43%
Tue	8.11%
Total	10.00%

Day of week	SL %
Mon	1.62%
Tue	1.22%
Thu	1.05%
Wed	0.93%
Fri	0.70%
Total	1.10%