


Performance Analytics Kimia Farma



Business Year 2020-2023

branch_id



kota

Sama den...

Masukkan nilai

transaction_id

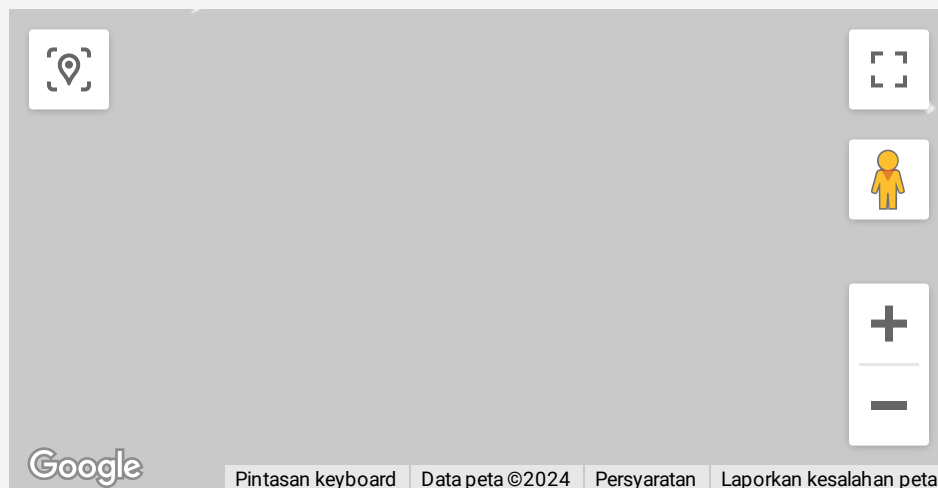
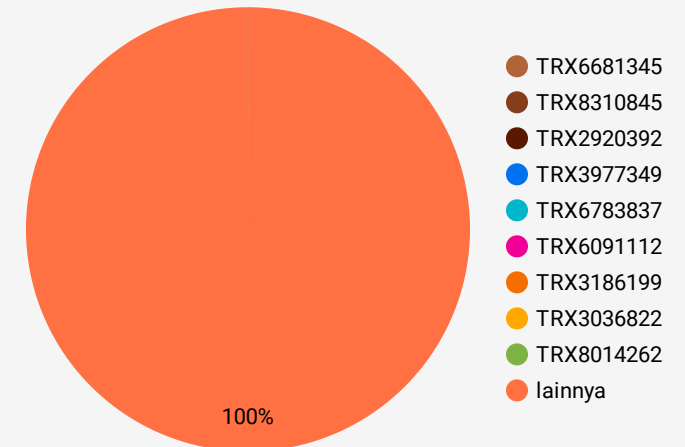
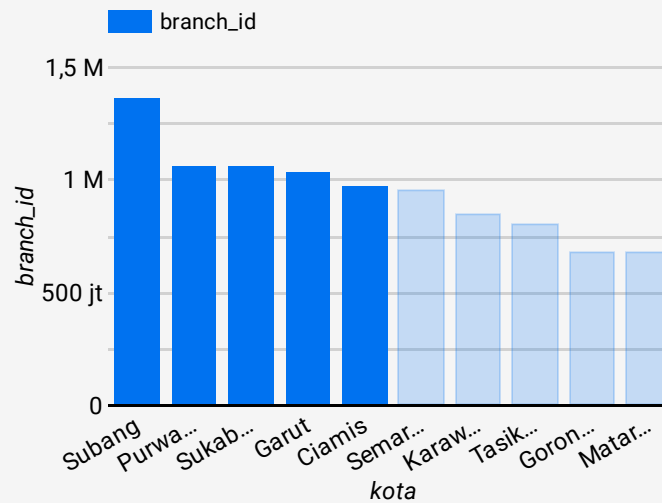
Masukkan nilai

branch_id

5.512.184.648

	transaction_id	branch_id ▾
1.	TRX6681345	99.977
2.	TRX8310845	99.977
3.	TRX2920392	99.977
4.	TRX3977349	99.977
5.	TRX6783837	99.977
6.	TRX6091112	99.977
7.	TRX3186199	99.977

1 - 50 / 100413



branch_id 979.395.805 1.369.635.053

