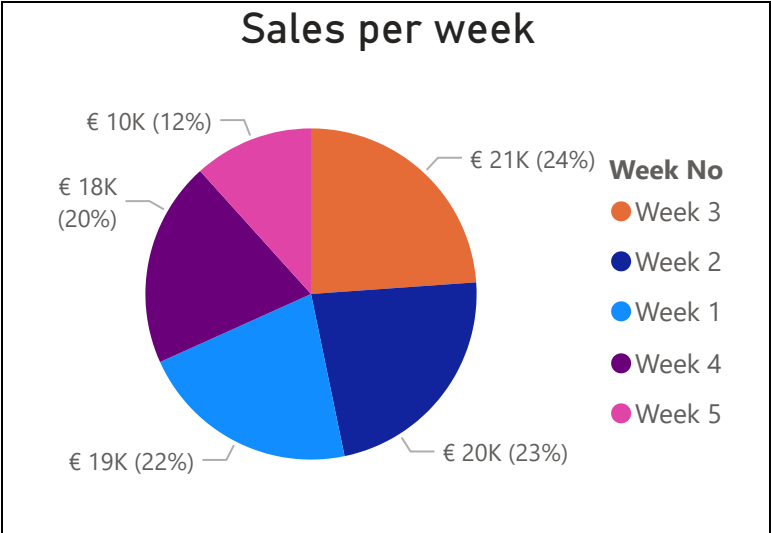
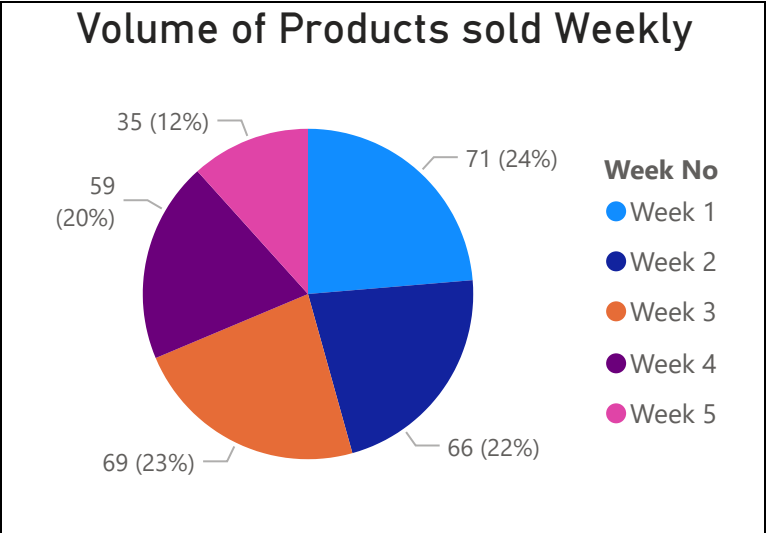
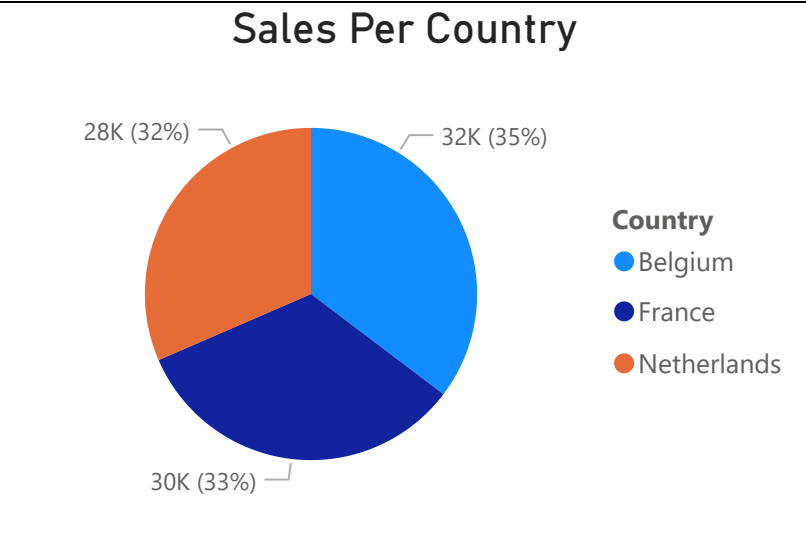


Total Sales

€ 90K

Select Country

All



Volume of different Products sold Weekly

product_name	Week 1	Week 2	Week 3	Week 4	Week 5	Total
Apple	8	5	5	4	4	26
Avocado	9	9	9	8	1	36
Banana	5	5	4	4	5	23
Cherry	10	5	5	7	3	30
Chico	6	8	5	6	4	29
Grapes	6	5	9	8	4	32
Mango	9	8	7	5	4	33
Orange	5	8	7	5	3	28
Pineapple	6	3	12	9	4	34
Total	71	66	69	59	35	300

Overall detailed information about each sales record

product_name	Apple	Avocado	Banana	Cherry
date	Sum of weight_kg	Total Sales	Sum of weight_kg	Total Sales
01-01-2021	7	€ 259	4	€ 132
02-01-2021			4	€ 132
03-01-2021			16	€ 528
04-01-2021	8	€ 296	5	€ 165
05-01-2021	20	€ 740		
06-01-2021	17	€ 629	8	€ 264
07-01-2021			12	€ 396
08-01-2021	10	€ 370	19	€ 627
09-01-2021				
10-01-2021	8	€ 296	10	€ 330
Total	174	€ 6,438	232	€ 7,656


Total Sales

€ 90K

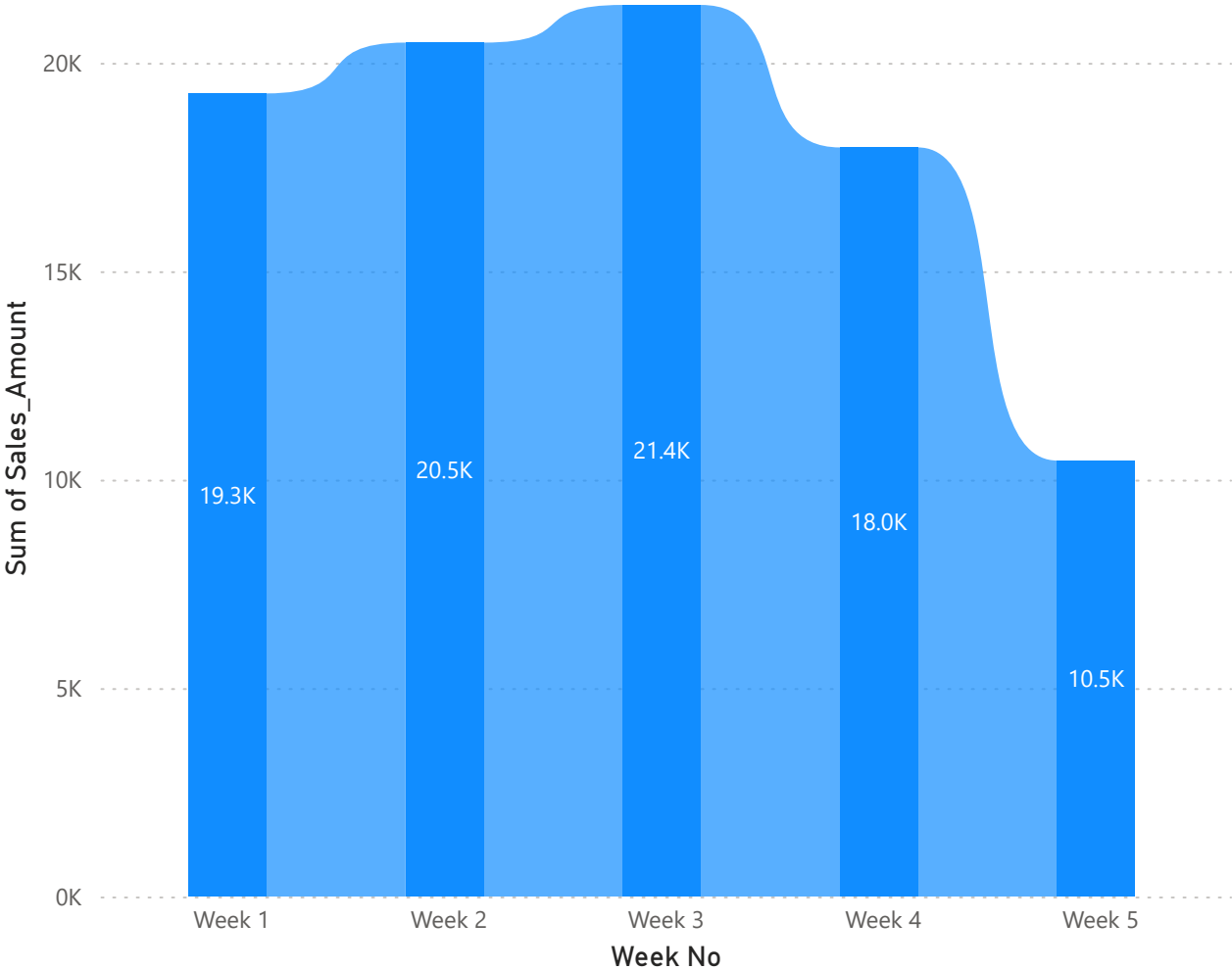
Select Country

- Select all
- Belgium
- France
- Netherlands

Total Sales by Week No



Week over week percentage change in sales



Total Weekly Sales by Product

product_name	Week 1	Week 2	Week 3	Week 4	Week 5	Total
Chico	€ 3,174	€ 3,450	€ 2,139	€ 2,829	€ 1,656	€ 13,248
Orange	€ 2,278	€ 4,020	€ 3,216	€ 2,345	€ 1,273	€ 13,132
Pineapple	€ 2,090	€ 1,430	€ 3,465	€ 3,135	€ 1,595	€ 11,715
Mango	€ 2,550	€ 1,836	€ 2,448	€ 1,275	€ 1,326	€ 9,435
Grapes	€ 1,230	€ 1,312	€ 2,788	€ 2,091	€ 820	€ 8,241
Avocado	€ 1,617	€ 1,848	€ 2,178	€ 1,749	€ 264	€ 7,656
Cherry	€ 2,214	€ 1,148	€ 1,476	€ 1,968	€ 820	€ 7,626
Apple	€ 1,924	€ 1,369	€ 1,073	€ 962	€ 1,110	€ 6,438
Watermelon	€ 980	€ 2,590	€ 1,435	€ 875	€ 385	€ 6,265
Banana	€ 1,209	€ 1,482	€ 1,170	€ 741	€ 1,209	€ 5,811
Total	€ 19,266	€ 20,485	€ 21,388	€ 17,970	€ 10,458	€ 89,567