

starting point

x:

size:

y:

number:


ending point

x:

y:

DRAW

CLEAR



starting point

x:

size: 20

y:

number: 100

20 x 20

ending point


x:

y:

DRAW

CLEAR

100 obstacles



starting point

x:

size:

20

y:

number:

100


ending point

x:

y:

after generate the graph

click on graph to set points




x: 1 size: 20
y: 0 number: 100

x:

y:

DRAW **CLEAR**



x: 1 size: 20
y: 0 number: 100

| | |
|----|----|
| x: | 17 |
| y: | 11 |

starting point

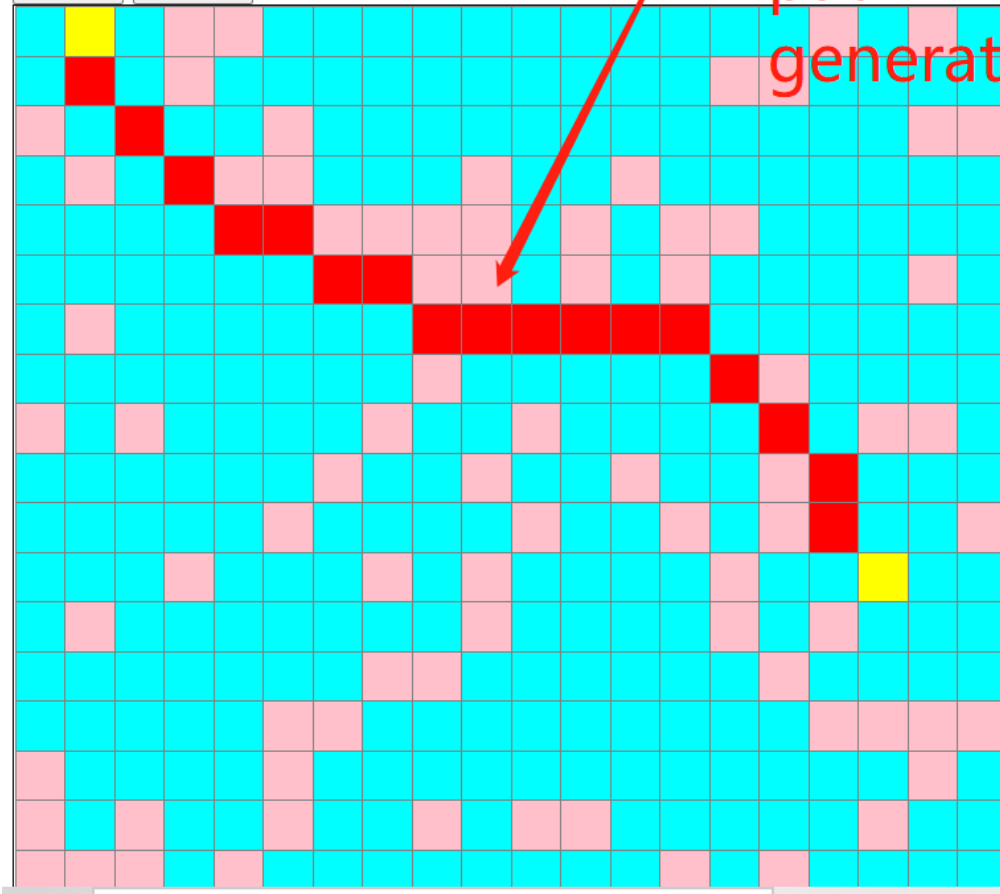
x: size:

y: number:

ending point

x:

y:



then the
path
generated