

Megaton Finance
Your Gateway to the
Borderless DeFi

How to use TON-supported Wallets?

(TON Wallet, Tonhub, Tonkeeper)

1. TON Wallet



TON Wallet

TON wallet allows you to make fast and secure blockchain-based payments without intermediaries.

Create My Wallet

[Import existing wallet](#)

1-1. Create a wallet on the official TON Wallet website (wallet.ton.org).



Congratulations

Your TON wallet has just been created.
Only you control it.

To be able to always have access to it,
please set up a secure password and write
down secret words.

Continue

1-2. Click the “Continue” button to continue.



24 secret words

Write down these 24 words in the correct order and store them in secret place.

Use these secret words to restore access to your wallet if you lose your password or access to this device.

1. h	13. b
2. m	14. la
3. st	15. n
4. fa	16. v
5. ca	17. v
6. bi	18. s
7. co	19. s
8. cl	20. d
9. fr	21. il
10. ac	22. la
11. sl	23. d
12. vi	24. n

Continue

2-1. Store the 24 secret words. You will use secret words to recover your wallet or lose your password.



Test Time!

Now let's check that you wrote your secret words correctly.

Please enter the words 11, 14 and 23 below:

11. |

14.

23.

Continue

2-2. Enter the three secret words indicated on the test time page.

**Secure Password**

Please choose a secure password
for confirming your payments


Continue

**Ready to go!**

You're all set. Now you have a wallet that only you control - directly, without middlemen or bankers.

[View My Wallet](#)

updated just now

0.00 


Your mainnet balance

 Receive

Wallet Created

4-2. You can check your mainnet balance (TON).

updated just now

0.00 

Your mainnet balance

 Receive

Receive TON




Share this address to receive TON.

EQDe...2CPcc
eFPEI...yBVS[Create Invoice](#)[Share Wallet Address](#)

5. You can check the QR code and wallet address by clicking the "Receive" button.

updated just now

0.00 

Your mainnet balance

 Receive

Receive TON



Share this address to receive TON.

EQDe...2CPcc
eFPEI...yBVS[Create Invoice](#)

Share Wallet Address

5. When withdrawing TON from CEXs, input your TON wallet address.

2. Tonhub



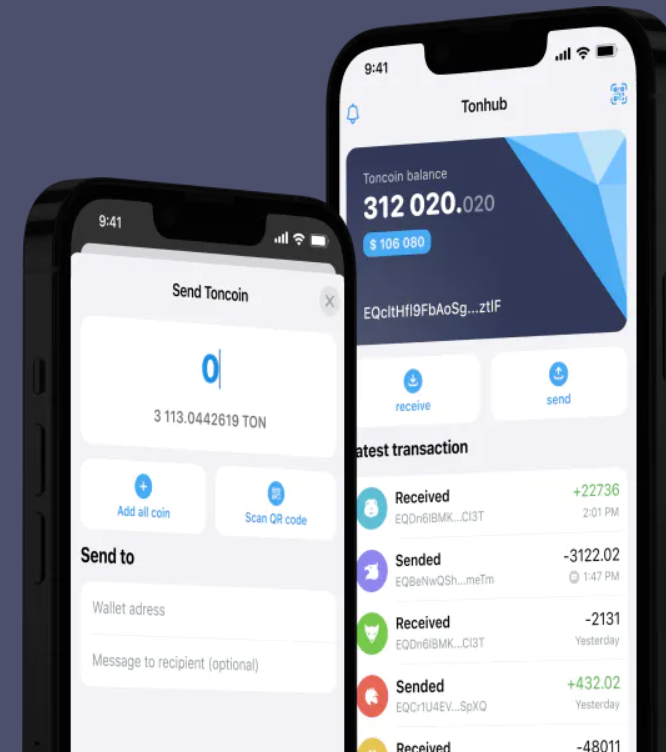
Tonhub

[Overview](#) [Security](#) [About](#) [Support](#) [Staking](#)

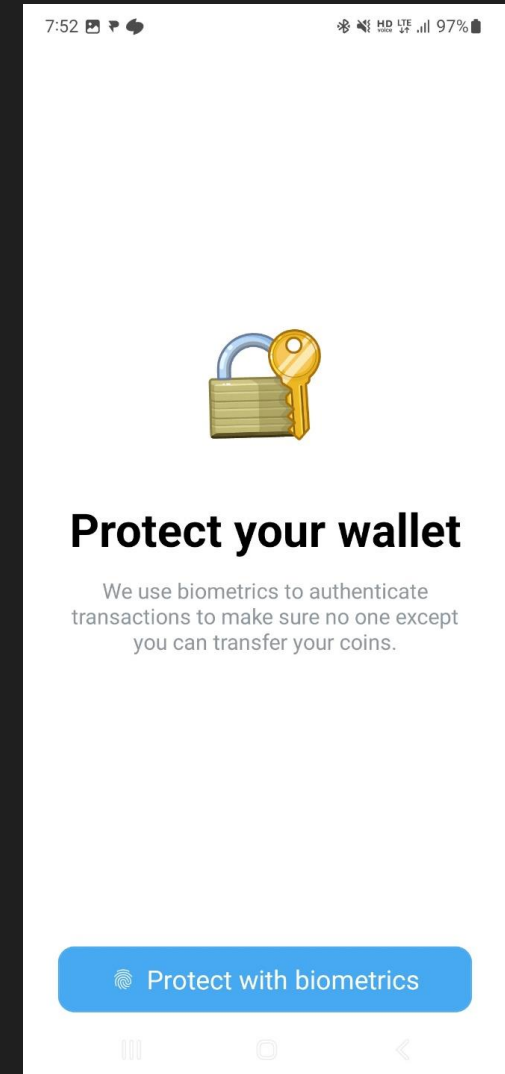
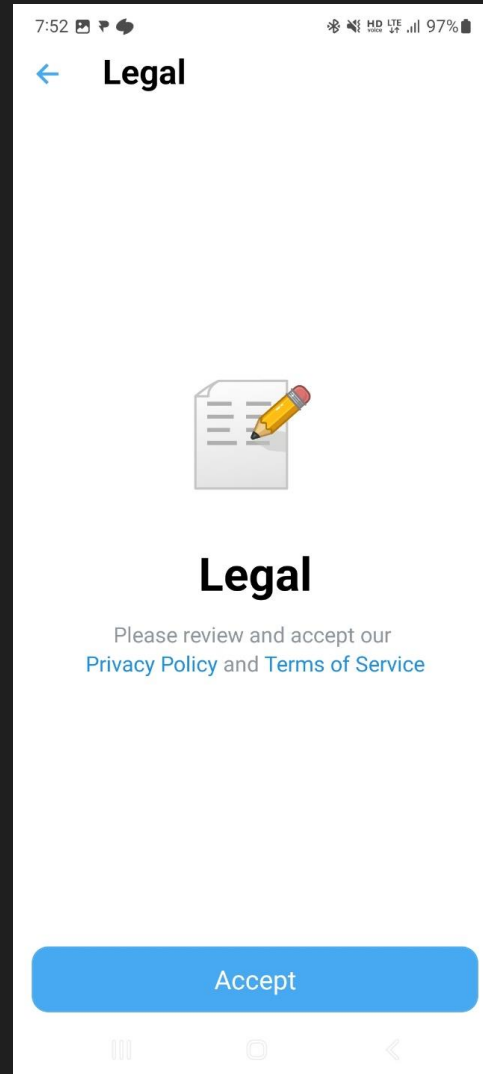

[Download](#)

Toncoin Wallet for everyone

Easiest and secure mobile wallet that allows you to send or receive Toncoin instantly. Keep your coins safe


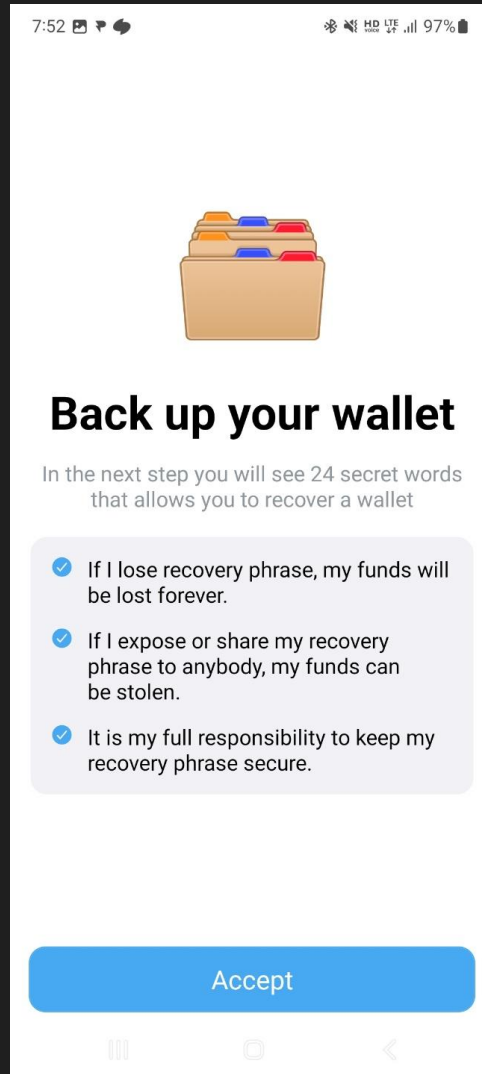


1. Download Tonhub from Google Play or Apple App Store.

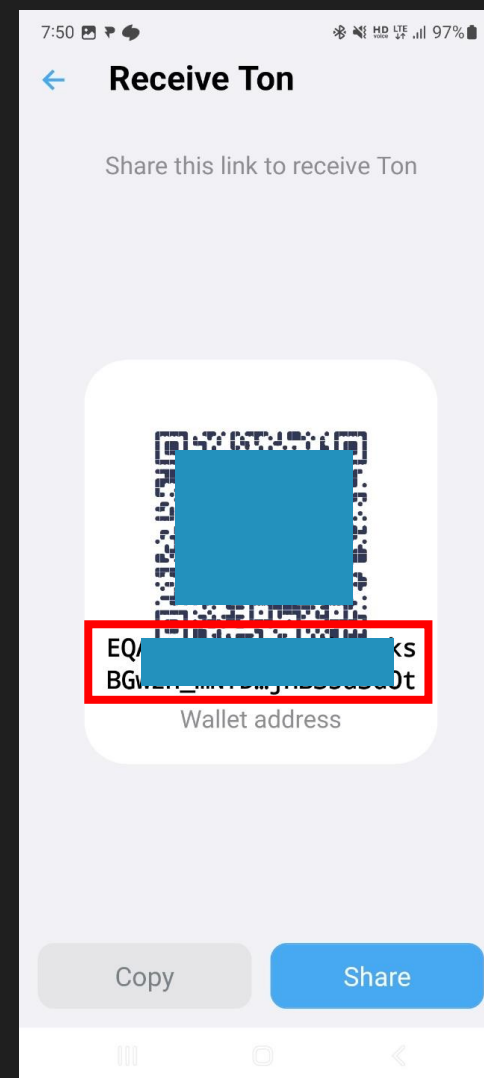
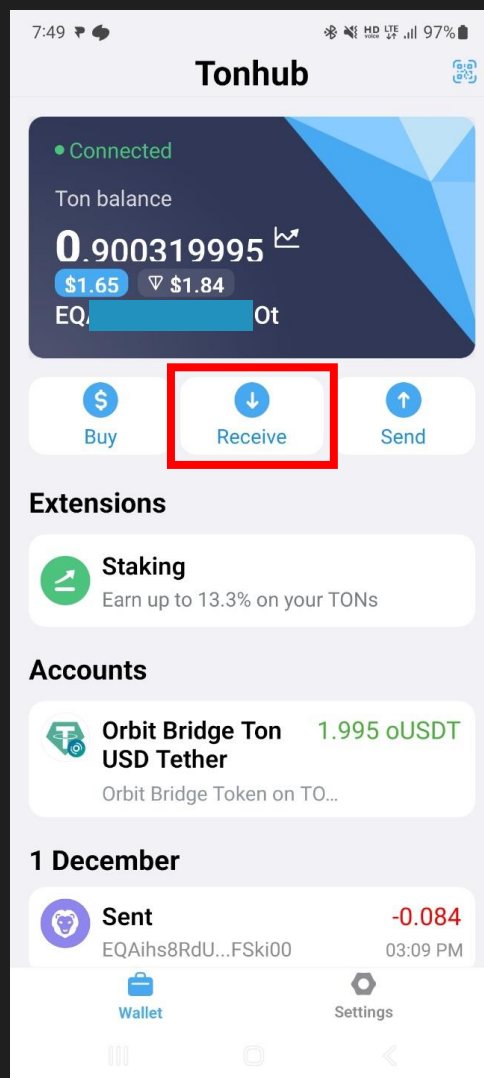


2-1. Proceed in the order of creating a wallet.

3 Store 24 secret words



3. Store the 24 secret words. You will use secret words to recover your wallet or lose your password.



4. When withdrawing TON from CEXs, input your TON wallet address.

3. Tonkeeper



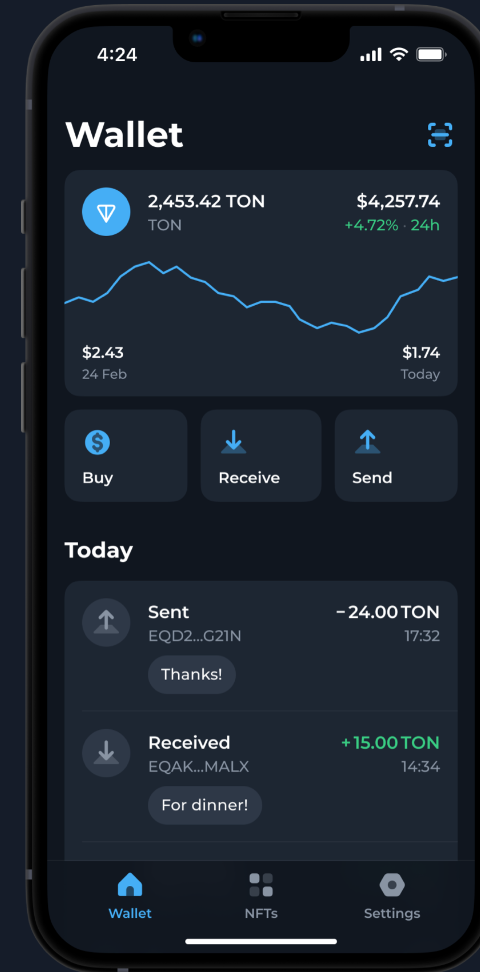
[Terms](#) [Privacy](#) [Support](#)

Your mobile wallet on The Open Network

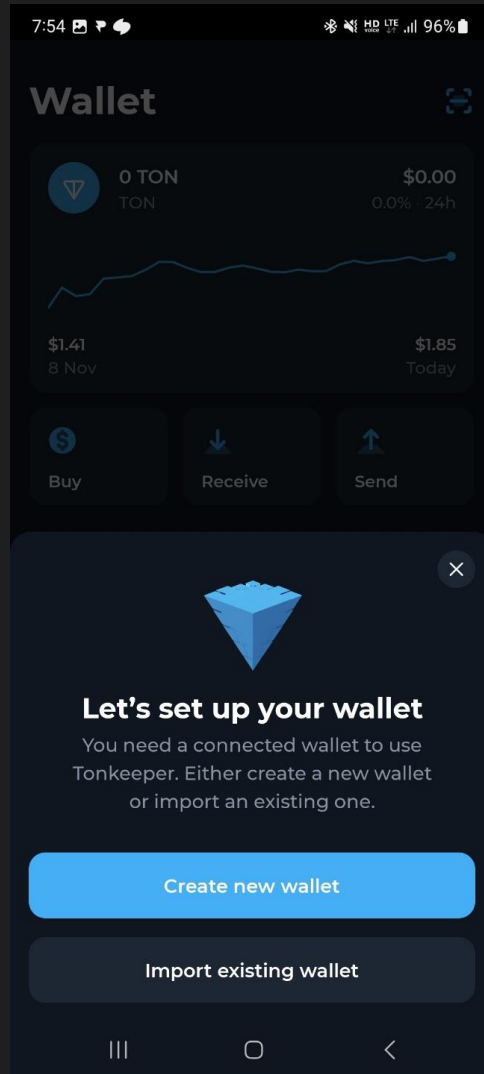
Tonkeeper is the easiest way to store, send, and receive Toncoin on The Open Network, which is a powerful new blockchain that offers unprecedented transaction speeds and throughput while providing a robust programming environment for smart contract applications.

App Store

Android

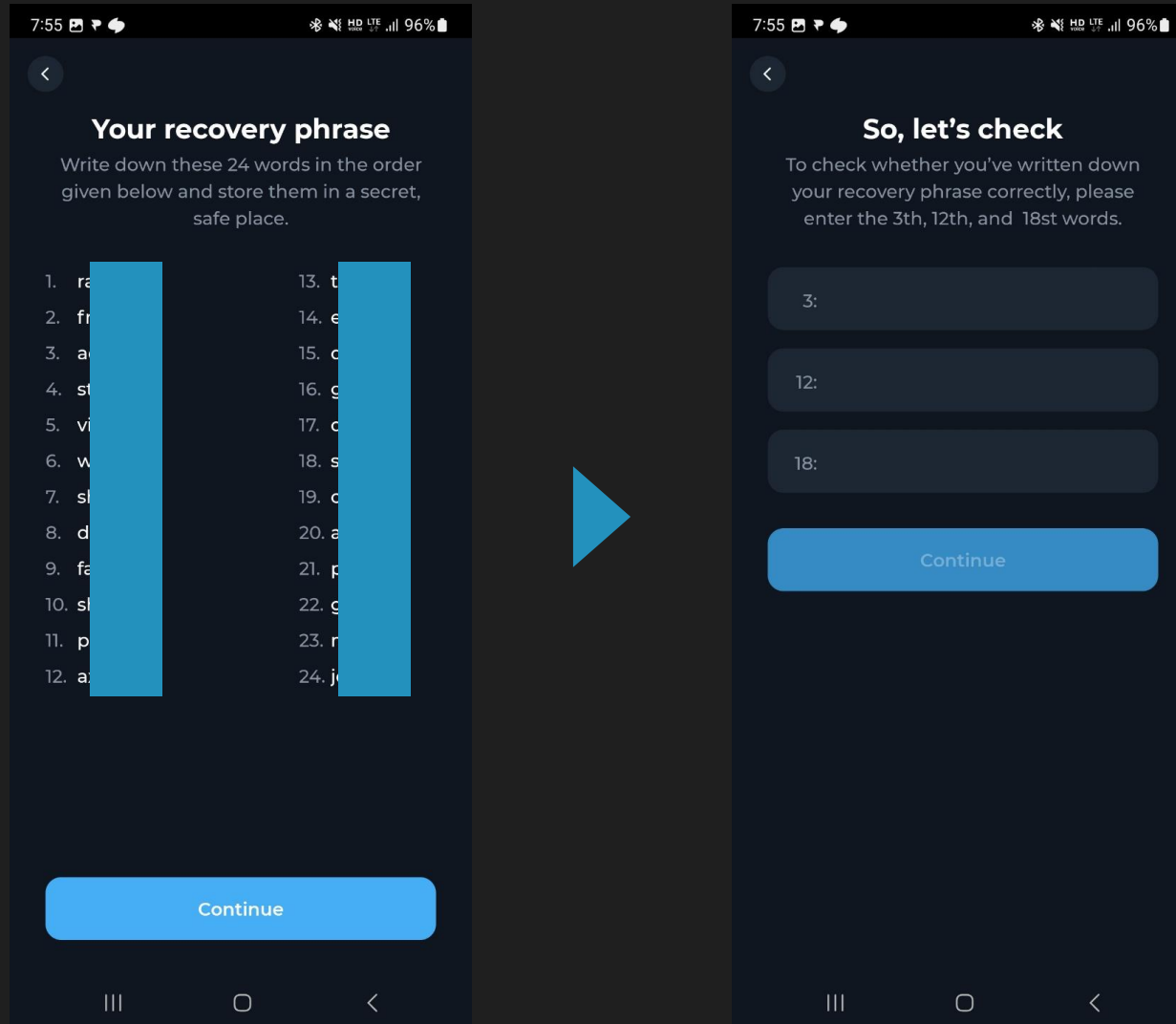


1. Download Tonkeeper from Google Play or Apple App Store.



2. Proceed in the order of creating a wallet.

3 Store 24 secret words



Your recovery phrase
Write down these 24 words in the order given below and store them in a secret, safe place.

1. ra	13. t
2. fr	14. e
3. a	15. c
4. st	16. g
5. vi	17. c
6. w	18. s
7. sl	19. c
8. d	20. a
9. fa	21. p
10. sl	22. g
11. p	23. r
12. a	24. j

So, let's check
To check whether you've written down your recovery phrase correctly, please enter the 3th, 12th, and 18st words.

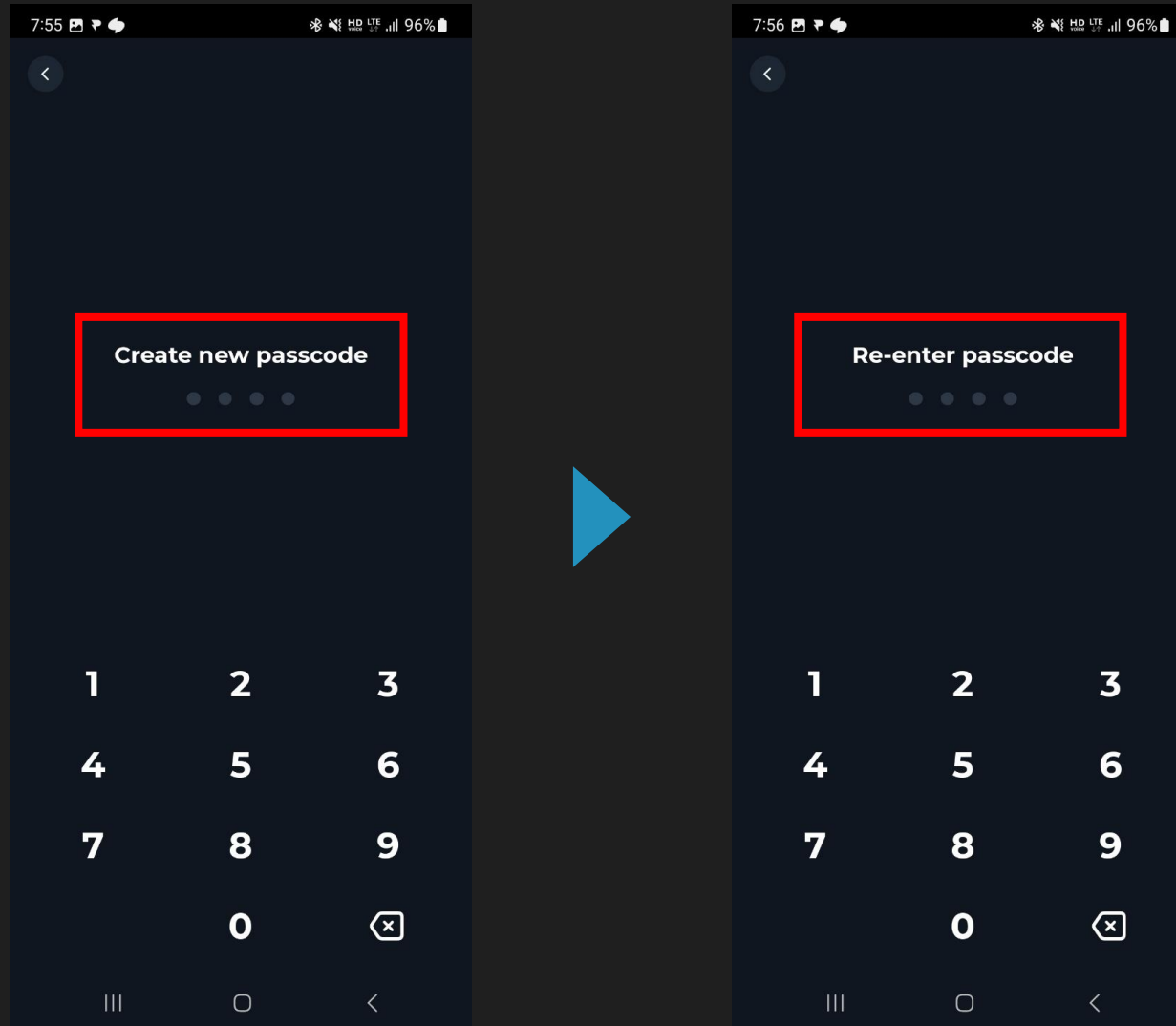
3:

12:

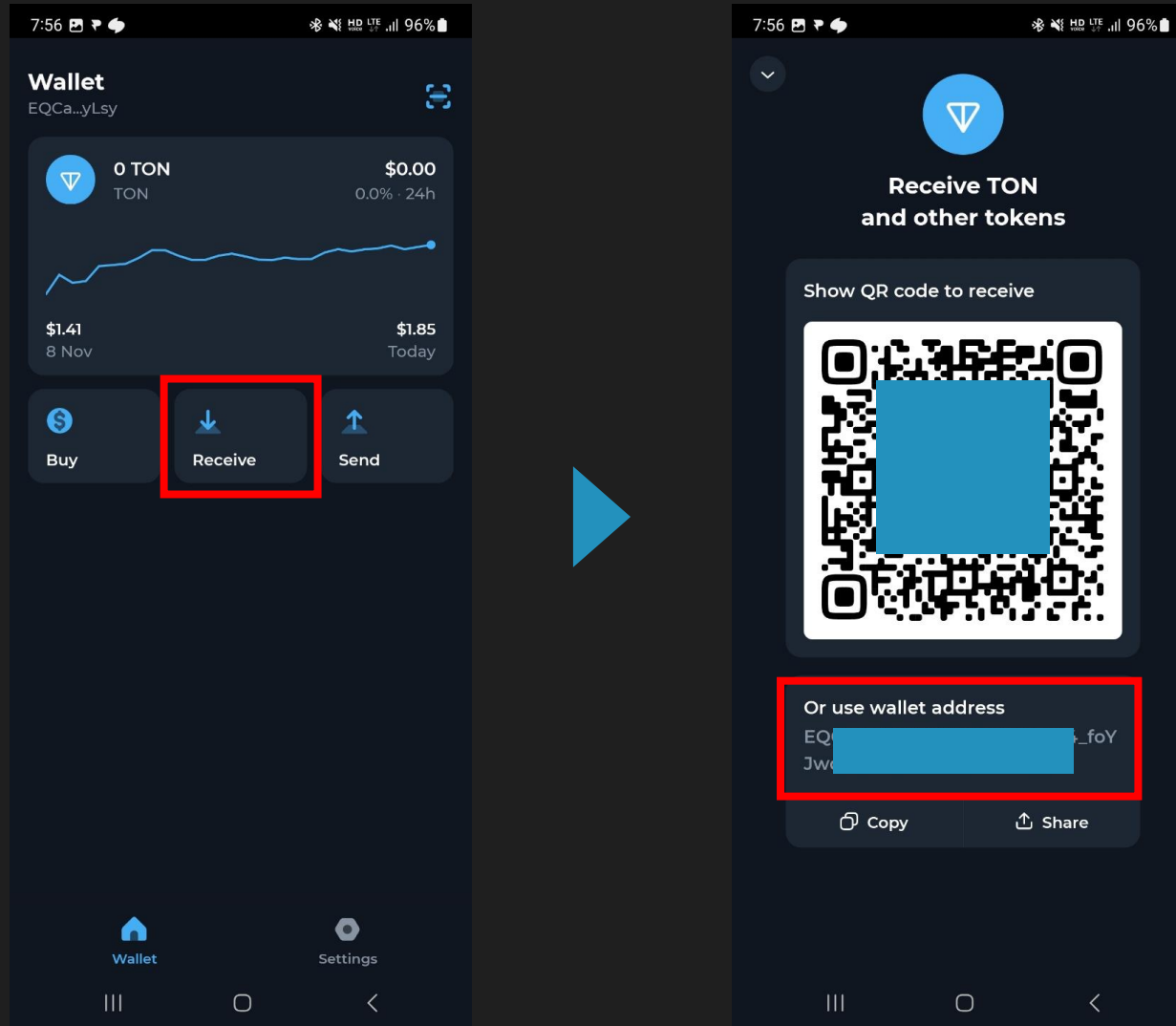
18:

Continue

3. Store the 24 secret words. You will use secret words to recover your wallet or lose your password.



3. Enter your password



3. When withdrawing TON from CEXs, input your TON wallet address.



PRECAUTIONS

1. **TON Wallet, Tonhub, and Tonkeeper** only have wallet addresses.
***No Message (Comment, Payload)**
2. Message (Comment, Payload) is optional, but **make sure to check whether the Message is mandatory** in your TON-supported wallet.

Thank you!