

Assignment 1: Photo Sharing Application Use Descriptions

User Stories

- As a photo sharing user, I want to upload a picture from a local file.
- As a photo sharing user, I want to upload a picture from a hyperlink.
- **Other common/possible user stories**
 - As a photo sharing user, I want to write a caption when I upload a picture.
 - As a photo sharing user, I want to edit pictures when I upload them.
 - As a photo sharing user, I want to pick the users who see the uploaded picture.

Use Cases


- Upload a picture from a local file

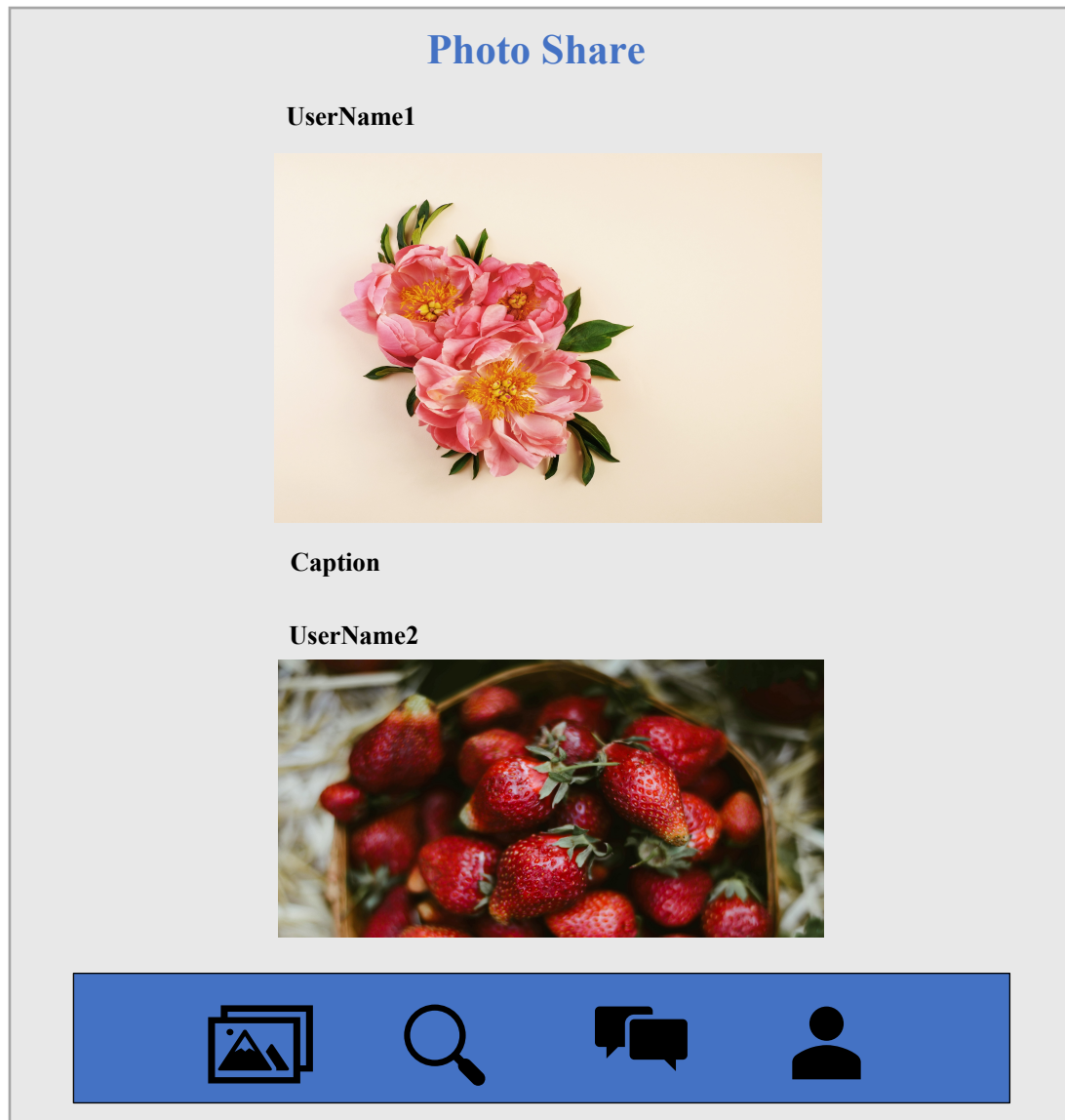
Actor(user) Actions	System Responses
1. Choose 'Upload Picture' command	2. Display 'Options of Upload' Dialog
3. Specify 'File' as upload option	4. Display 'File Open' dialog
5. Confirm Selection	6. Dialog disappears
	7. Display 'Picture Upload Confirmation' Dialog
8. Input caption, edit picture, change view setting, and confirm upload	9. Display picture and other components on the application feed

- Upload a picture from a hyperlink

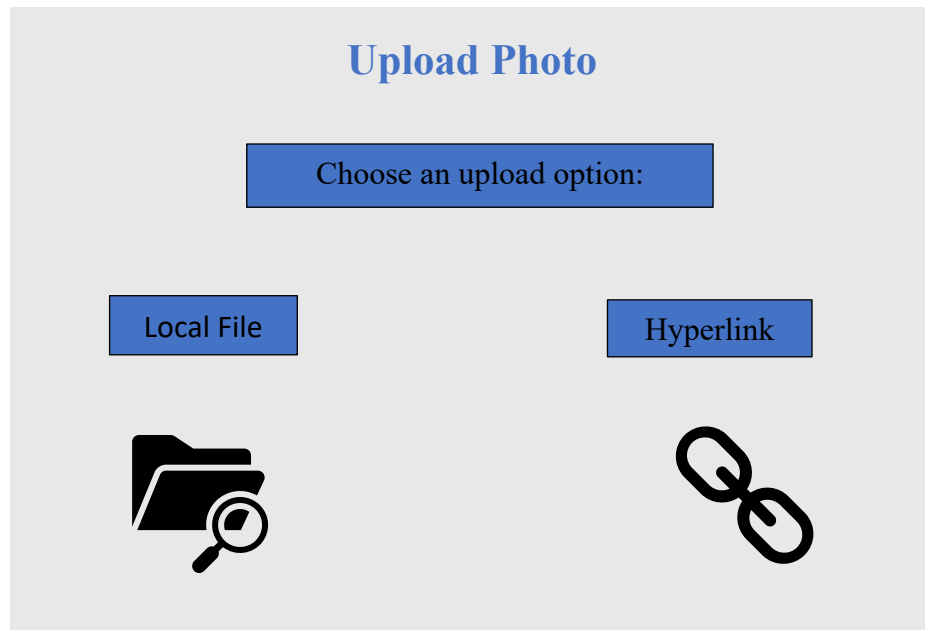
Actor(user) Actions	System Responses
1. Choose 'Upload Picture' command	2. Display 'Options of Upload' Dialog
3. Specify 'Hyperlink' as upload option	4. Display 'Hyperlink Enter' dialog
5. Enter hyperlink and submit it	6. Dialog disappears
	7. Display 'Picture Upload Confirmation' Dialog
8. Input caption, edit picture, change view setting, and confirm upload	9. Display picture and other components on the application feed

Mock-Up Interfaces

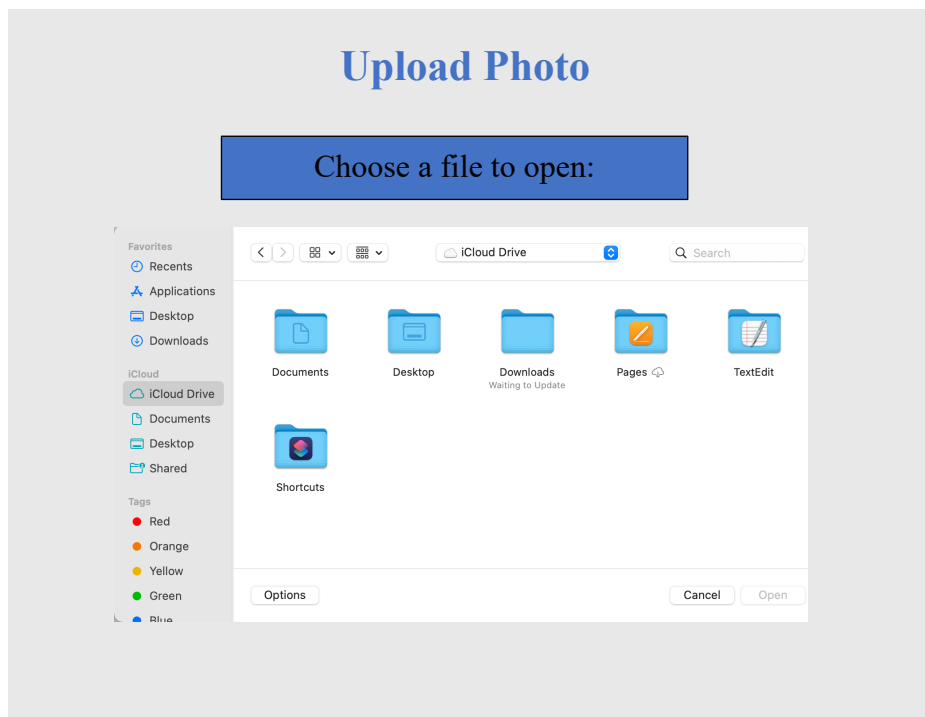
- Application feed. Displays pictures (and other attributes) users have uploaded.
-  Indicates file upload command



- ‘Options of Upload’ dialog



- ‘File Open’ dialog



- 'Hyperlink Enter' dialog

Upload Photo


Please enter hyperlink:

Ex: <https://www.image.com>

Submit

- 'Picture Upload Confirmation' dialog

Upload Photo



Edit View: Friends Only ▼

Caption:

Upload