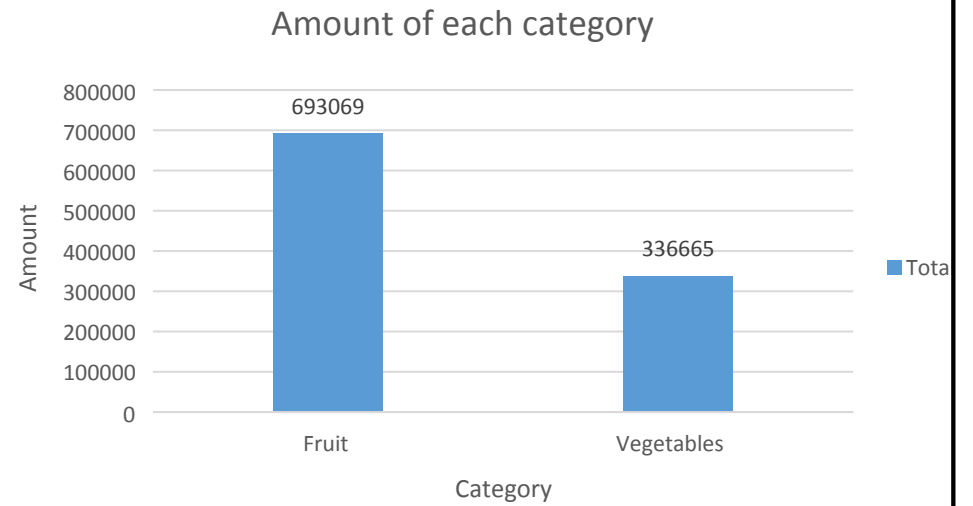
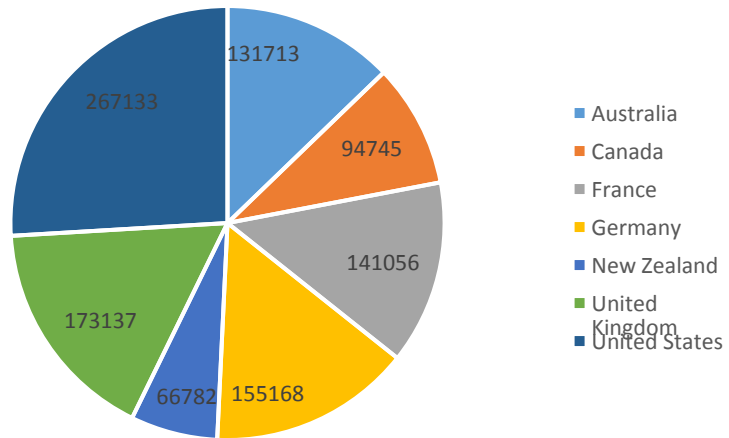


Row Labels	Sum of Amount	Sum of Percentage
Australia	131713	12.79%
Canada	94745	9.20%
France	141056	13.70%
Germany	155168	15.07%
New Zealand	66782	6.49%
United Kingdom	173137	16.81%
United States	267133	25.94%
Grand Total	1029734	100.00%



Product

Apple

Banana

Beans

Broccoli

Carrots

Mango

Orange

Country

Australia

Canada

France

Germany

New Zealand

United Kingdom

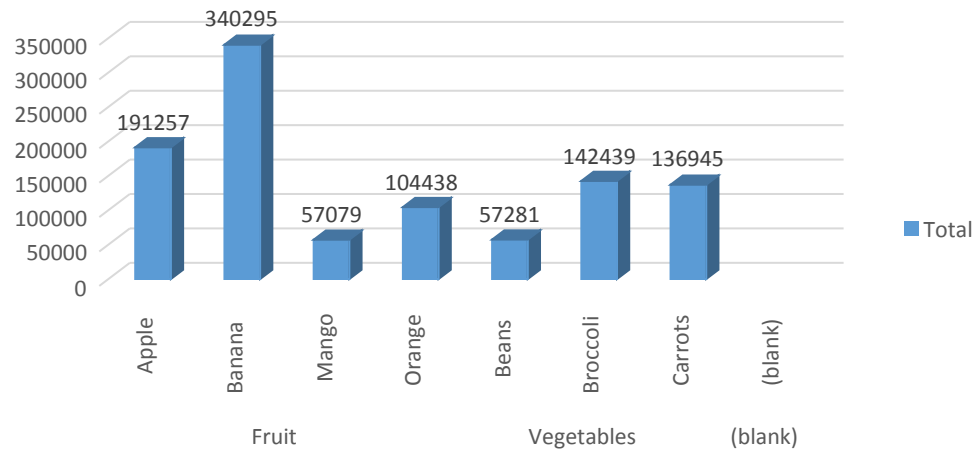
United States

Category

Fruit

Vegetables

Amount of each product in category



Date

All Periods

QUARTERS

2012

2013

Q1

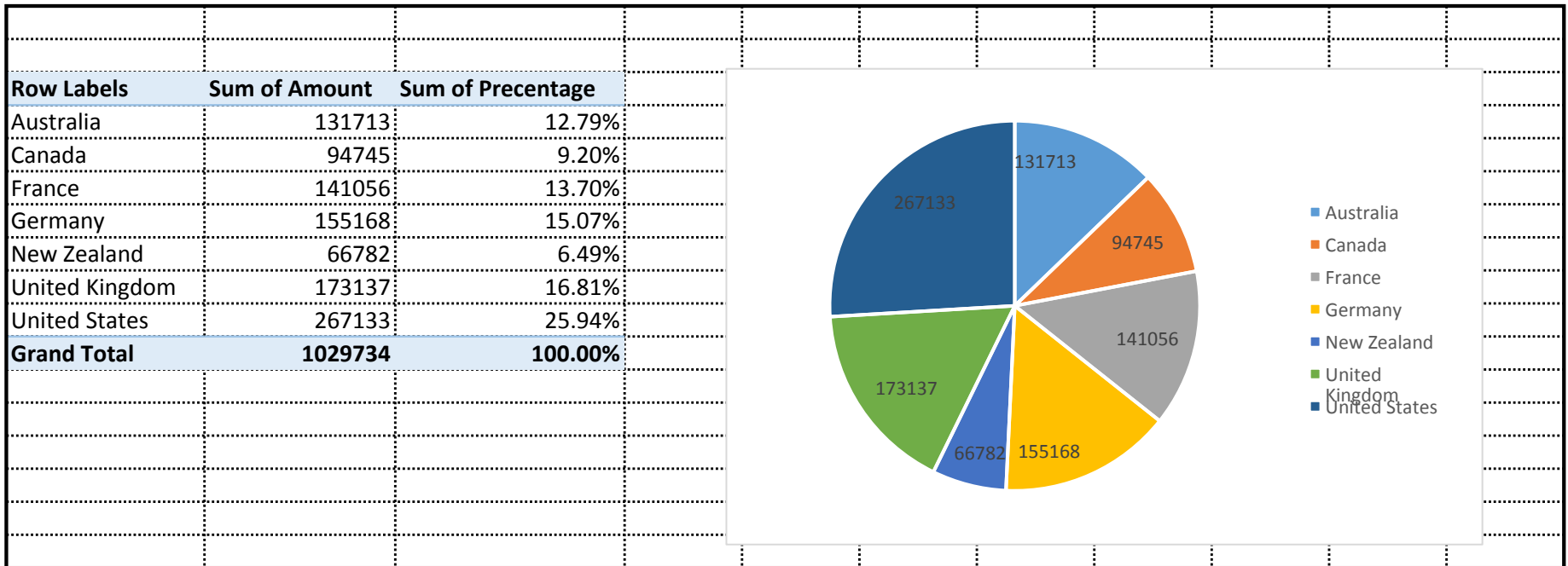
Q2

Q3

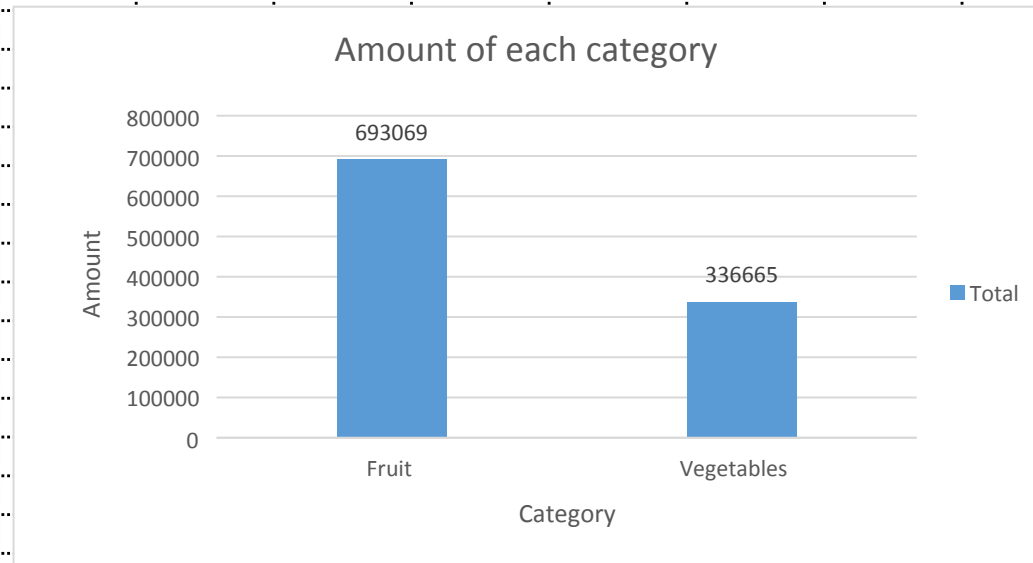
Q4

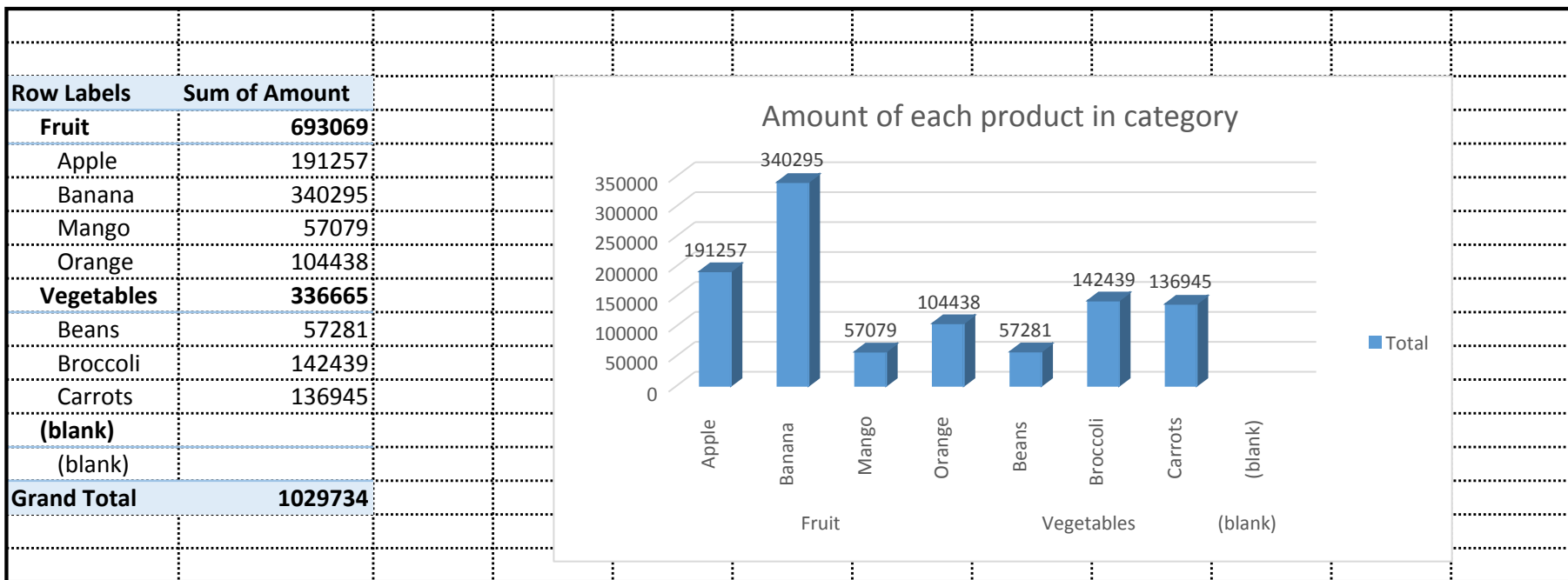
Q1





Row Labels	Sum of Amount
Fruit	693069
Vegetables	336665
Grand Total	1029734





Order ID	Product	Category	Amount	Date	Country
1	Carrots	Vegetables	\$4,270	1/6/2012	United States
2	Broccoli	Vegetables	\$8,239	1/7/2012	United Kingdom
3	Banana	Fruit	\$617	1/8/2012	United States
4	Banana	Fruit	\$8,384	1/10/2012	Canada
5	Beans	Vegetables	\$2,626	1/10/2012	Germany
6	Orange	Fruit	\$3,610	1/11/2012	United States
7	Broccoli	Vegetables	\$9,062	1/11/2012	Australia
8	Banana	Fruit	\$6,906	1/16/2012	New Zealand
9	Apple	Fruit	\$2,417	1/16/2012	France
10	Apple	Fruit	\$7,431	1/16/2012	Canada
11	Banana	Fruit	\$8,250	1/16/2012	Germany
12	Broccoli	Vegetables	\$7,012	1/18/2012	United States
13	Carrots	Vegetables	\$1,903	1/20/2012	Germany
14	Broccoli	Vegetables	\$2,824	1/22/2012	Canada
15	Apple	Fruit	\$6,946	1/24/2012	France
16	Banana	Fruit	\$2,320	1/27/2012	United Kingdom
17	Banana	Fruit	\$2,116	1/28/2012	United States
18	Banana	Fruit	\$1,135	1/30/2012	United Kingdom
19	Broccoli	Vegetables	\$3,595	1/30/2012	United Kingdom
20	Apple	Fruit	\$1,161	2/2/2012	United States
21	Orange	Fruit	\$2,256	2/4/2012	France
22	Banana	Fruit	\$1,004	2/11/2012	New Zealand
23	Banana	Fruit	\$3,642	2/14/2012	Canada
24	Banana	Fruit	\$4,582	2/17/2012	United States
25	Beans	Vegetables	\$3,559	2/17/2012	United Kingdom
26	Carrots	Vegetables	\$5,154	2/17/2012	Australia
27	Mango	Fruit	\$7,388	2/18/2012	France
28	Beans	Vegetables	\$7,163	2/18/2012	United States
29	Beans	Vegetables	\$5,101	2/20/2012	Germany
30	Apple	Fruit	\$7,602	2/21/2012	France
31	Mango	Fruit	\$1,641	2/22/2012	United States
32	Apple	Fruit	\$8,892	2/23/2012	Australia

33	Apple	Fruit	\$2,060	2/29/2012	France
34	Broccoli	Vegetables	\$1,557	2/29/2012	Germany
35	Apple	Fruit	\$6,509	3/1/2012	France
36	Apple	Fruit	\$5,718	3/4/2012	Australia
37	Apple	Fruit	\$7,655	3/5/2012	United States
38	Carrots	Vegetables	\$9,116	3/5/2012	United Kingdom
39	Banana	Fruit	\$2,795	3/15/2012	United States
40	Banana	Fruit	\$5,084	3/15/2012	United States
41	Carrots	Vegetables	\$8,941	3/15/2012	United Kingdom
42	Broccoli	Vegetables	\$5,341	3/16/2012	France
43	Banana	Fruit	\$135	3/19/2012	Canada
44	Banana	Fruit	\$9,400	3/19/2012	Australia
45	Beans	Vegetables	\$6,045	3/21/2012	Germany
46	Apple	Fruit	\$5,820	3/22/2012	New Zealand
47	Orange	Fruit	\$8,887	3/23/2012	Germany
48	Orange	Fruit	\$6,982	3/24/2012	United States
49	Banana	Fruit	\$4,029	3/26/2012	Australia
50	Carrots	Vegetables	\$3,665	3/26/2012	Germany
51	Banana	Fruit	\$4,781	3/29/2012	France
52	Mango	Fruit	\$3,663	3/30/2012	Australia
53	Apple	Fruit	\$6,331	4/1/2012	France
54	Apple	Fruit	\$4,364	4/1/2012	Canada
55	Carrots	Vegetables	\$607	4/3/2012	United Kingdom
56	Banana	Fruit	\$1,054	4/6/2012	New Zealand
57	Carrots	Vegetables	\$7,659	4/6/2012	United States
58	Broccoli	Vegetables	\$277	4/12/2012	Germany
59	Banana	Fruit	\$235	4/17/2012	United States
60	Orange	Fruit	\$1,113	4/18/2012	Australia
61	Apple	Fruit	\$1,128	4/21/2012	United States
62	Broccoli	Vegetables	\$9,231	4/22/2012	Canada
63	Banana	Fruit	\$4,387	4/23/2012	United States
64	Apple	Fruit	\$2,763	4/25/2012	Canada
65	Banana	Fruit	\$7,898	4/27/2012	United Kingdom

66	Banana	Fruit	\$2,427	4/30/2012	France
67	Banana	Fruit	\$8,663	5/1/2012	New Zealand
68	Carrots	Vegetables	\$2,789	5/1/2012	Germany
69	Banana	Fruit	\$4,054	5/2/2012	United States
70	Mango	Fruit	\$2,262	5/2/2012	United States
71	Mango	Fruit	\$5,600	5/2/2012	United Kingdom
72	Banana	Fruit	\$5,787	5/3/2012	United States
73	Orange	Fruit	\$6,295	5/3/2012	Canada
74	Banana	Fruit	\$474	5/5/2012	Germany
75	Apple	Fruit	\$4,325	5/5/2012	France
76	Banana	Fruit	\$592	5/6/2012	United States
77	Orange	Fruit	\$4,330	5/8/2012	United States
78	Banana	Fruit	\$9,405	5/8/2012	United Kingdom
79	Apple	Fruit	\$7,671	5/8/2012	France
80	Carrots	Vegetables	\$5,791	5/8/2012	United Kingdom
81	Banana	Fruit	\$6,007	5/12/2012	Canada
82	Banana	Fruit	\$5,030	5/14/2012	Germany
83	Carrots	Vegetables	\$6,763	5/14/2012	United Kingdom
84	Banana	Fruit	\$4,248	5/15/2012	Australia
85	Banana	Fruit	\$9,543	5/16/2012	France
86	Broccoli	Vegetables	\$2,054	5/16/2012	United Kingdom
87	Beans	Vegetables	\$7,094	5/16/2012	Germany
88	Carrots	Vegetables	\$6,087	5/18/2012	United States
89	Apple	Fruit	\$4,264	5/19/2012	Australia
90	Mango	Fruit	\$9,333	5/20/2012	United States
91	Mango	Fruit	\$8,775	5/22/2012	Germany
92	Broccoli	Vegetables	\$2,011	5/23/2012	United Kingdom
93	Banana	Fruit	\$5,632	5/25/2012	United States
94	Banana	Fruit	\$4,904	5/25/2012	New Zealand
95	Beans	Vegetables	\$1,002	5/25/2012	Australia
96	Orange	Fruit	\$8,141	5/26/2012	United Kingdom
97	Orange	Fruit	\$3,644	5/26/2012	Canada
98	Orange	Fruit	\$1,380	5/26/2012	Australia

99	Broccoli	Vegetables	\$8,354	5/26/2012	Germany
100	Banana	Fruit	\$5,182	5/27/2012	United States
101	Apple	Fruit	\$2,193	5/27/2012	France
102	Mango	Fruit	\$3,647	5/28/2012	United States
103	Apple	Fruit	\$4,104	5/28/2012	United States
104	Carrots	Vegetables	\$7,457	5/28/2012	United States
105	Mango	Fruit	\$3,767	5/29/2012	Canada
106	Broccoli	Vegetables	\$4,685	5/30/2012	Germany
107	Banana	Fruit	\$3,917	6/4/2012	United States
108	Apple	Fruit	\$521	6/4/2012	Canada
109	Apple	Fruit	\$5,605	6/10/2012	France
110	Broccoli	Vegetables	\$9,630	6/11/2012	Germany
111	Banana	Fruit	\$6,941	6/20/2012	Canada
112	Broccoli	Vegetables	\$7,231	6/20/2012	United Kingdom
113	Broccoli	Vegetables	\$8,891	6/23/2012	Australia
114	Banana	Fruit	\$107	6/25/2012	France
115	Banana	Fruit	\$4,243	6/26/2012	United States
116	Orange	Fruit	\$4,514	6/27/2012	United States
117	Mango	Fruit	\$5,480	7/2/2012	United States
118	Banana	Fruit	\$5,002	7/2/2012	France
119	Banana	Fruit	\$8,530	7/5/2012	Canada
120	Orange	Fruit	\$4,819	7/7/2012	New Zealand
121	Broccoli	Vegetables	\$6,343	7/11/2012	United Kingdom
122	Orange	Fruit	\$2,318	7/13/2012	United Kingdom
123	Orange	Fruit	\$220	7/20/2012	United Kingdom
124	Orange	Fruit	\$6,341	7/20/2012	New Zealand
125	Apple	Fruit	\$330	7/20/2012	Germany
126	Broccoli	Vegetables	\$3,027	7/20/2012	United Kingdom
127	Orange	Fruit	\$850	7/22/2012	New Zealand
128	Banana	Fruit	\$8,986	7/23/2012	United Kingdom
129	Broccoli	Vegetables	\$3,800	7/25/2012	United States
130	Carrots	Vegetables	\$5,751	7/28/2012	United Kingdom
131	Apple	Fruit	\$1,704	7/29/2012	United Kingdom

132	Banana	Fruit	\$7,966	7/30/2012	Australia
133	Banana	Fruit	\$852	7/31/2012	United States
134	Beans	Vegetables	\$8,416	7/31/2012	Australia
135	Banana	Fruit	\$7,144	8/1/2012	France
136	Broccoli	Vegetables	\$7,854	8/1/2012	United States
137	Orange	Fruit	\$859	8/3/2012	United States
138	Broccoli	Vegetables	\$8,049	8/12/2012	United States
139	Banana	Fruit	\$2,836	8/13/2012	Germany
140	Carrots	Vegetables	\$1,743	8/19/2012	United States
141	Apple	Fruit	\$3,844	8/23/2012	France
142	Apple	Fruit	\$7,490	8/24/2012	France
143	Broccoli	Vegetables	\$4,483	8/25/2012	Germany
144	Apple	Fruit	\$7,333	8/27/2012	Canada
145	Carrots	Vegetables	\$7,654	8/28/2012	United States
146	Apple	Fruit	\$3,944	8/29/2012	United Kingdom
147	Beans	Vegetables	\$5,761	8/29/2012	Germany
148	Banana	Fruit	\$6,864	9/1/2012	New Zealand
149	Banana	Fruit	\$4,016	9/1/2012	Germany
150	Banana	Fruit	\$1,841	9/2/2012	United States
151	Banana	Fruit	\$424	9/5/2012	Australia
152	Banana	Fruit	\$8,765	9/7/2012	United Kingdom
153	Banana	Fruit	\$5,583	9/8/2012	United States
154	Broccoli	Vegetables	\$4,390	9/9/2012	New Zealand
155	Broccoli	Vegetables	\$352	9/9/2012	Canada
156	Apple	Fruit	\$8,489	9/11/2012	United States
157	Banana	Fruit	\$7,090	9/11/2012	France
158	Banana	Fruit	\$7,880	9/15/2012	United States
159	Orange	Fruit	\$3,861	9/18/2012	United States
160	Broccoli	Vegetables	\$7,927	9/19/2012	Germany
161	Banana	Fruit	\$6,162	9/20/2012	United States
162	Mango	Fruit	\$5,523	9/25/2012	Australia
163	Broccoli	Vegetables	\$5,936	9/25/2012	United Kingdom
164	Carrots	Vegetables	\$7,251	9/26/2012	Germany

165	Orange	Fruit	\$6,187	9/27/2012	Australia
166	Banana	Fruit	\$3,210	9/29/2012	Germany
167	Carrots	Vegetables	\$682	9/29/2012	Germany
168	Banana	Fruit	\$793	10/3/2012	Australia
169	Carrots	Vegetables	\$5,346	10/4/2012	Germany
170	Banana	Fruit	\$7,103	10/7/2012	New Zealand
171	Carrots	Vegetables	\$4,603	10/10/2012	United States
172	Apple	Fruit	\$8,160	10/16/2012	France
173	Apple	Fruit	\$7,171	10/23/2012	United Kingdom
174	Banana	Fruit	\$3,552	10/23/2012	New Zealand
175	Banana	Fruit	\$7,273	10/25/2012	Australia
176	Banana	Fruit	\$2,402	10/26/2012	Germany
177	Banana	Fruit	\$1,197	10/26/2012	Australia
178	Beans	Vegetables	\$5,015	10/26/2012	Australia
179	Orange	Fruit	\$5,818	11/2/2012	United States
180	Banana	Fruit	\$4,399	11/3/2012	United Kingdom
181	Carrots	Vegetables	\$3,011	11/3/2012	United States
182	Apple	Fruit	\$4,715	11/9/2012	United Kingdom
183	Apple	Fruit	\$5,321	11/12/2012	France
184	Banana	Fruit	\$8,894	11/15/2012	United States
185	Carrots	Vegetables	\$4,846	11/25/2012	United Kingdom
186	Broccoli	Vegetables	\$284	11/25/2012	Germany
187	Orange	Fruit	\$8,283	11/26/2012	United Kingdom
188	Orange	Fruit	\$9,990	11/28/2012	Canada
189	Banana	Fruit	\$9,014	11/28/2012	Australia
190	Apple	Fruit	\$1,942	11/29/2012	France
191	Banana	Fruit	\$7,223	11/30/2012	United States
192	Carrots	Vegetables	\$4,673	12/2/2012	United States
193	Carrots	Vegetables	\$9,104	12/4/2012	France
194	Apple	Fruit	\$6,078	12/5/2012	United States
195	Beans	Vegetables	\$3,278	12/6/2012	Germany
196	Banana	Fruit	\$136	12/12/2012	Canada
197	Banana	Fruit	\$8,377	12/12/2012	Australia

198	Banana	Fruit	\$2,382	12/12/2012	United States
199	Banana	Fruit	\$8,702	12/15/2012	Germany
200	Banana	Fruit	\$5,021	12/16/2012	United States
201	Apple	Fruit	\$1,760	12/16/2012	Australia
202	Banana	Fruit	\$4,766	12/18/2012	Germany
203	Beans	Vegetables	\$1,541	12/19/2012	United Kingdom
204	Orange	Fruit	\$2,782	12/20/2012	United Kingdom
205	Apple	Fruit	\$2,455	12/20/2012	Canada
206	Apple	Fruit	\$4,512	12/22/2012	New Zealand
207	Apple	Fruit	\$8,752	12/22/2012	Germany
208	Carrots	Vegetables	\$9,127	12/25/2012	United States
209	Apple	Fruit	\$1,777	12/28/2012	France
210	Beans	Vegetables	\$680	12/28/2012	France
211	Orange	Fruit	\$958	12/29/2012	United States
212	Carrots	Vegetables	\$2,613	12/29/2012	Australia
213	Carrots	Vegetables	\$339	12/30/2012	Australia