

## THINK THANK FUND

Communicating Data-  
driven Policy  
Research

A proposal by Isabel  
Meirelles, Botond Reszegh  
and Csongor Bartus

# all-in-one solution / **A** website which prints.

**We have learned with great interest** about the call made public by the OSI and we propose an all-in-one solution, a webpage to print, which believe will be the most optimal to achieve the desired outcomes.

**We chose this solution because the need** to produce both print and online tools for data visualization and we believe that the time we can save on preparing these tools would be most valuable for our intended partners.

**Our solution is unique as it proposes to** allow you to freely add and manage projects.

# three variants / Choose yours.

## Deliverables and Plans

1. Beautiful design
2. Better user experience
3. State of art infographics & technology

### **#1 — First and most important we have**

found the design of the showcased projects are below international standards. Your message is not presented in the most pleasant way to readers.

That's where we can help immediately: with a fresh look, a fresh design which delivers the message. →

### **#2 — Once the design is ready and the**

message is delivered the next step would be to enable people to play more with the information presented. And come back later to check out new things, pieces of knowledge. This requires to add a new, more interactive and usable layer to your existing solution. →

### **#3 — Finally, if there is a desire to reach**

highest standards we can consult our expert and re-design all infographics which are currently obsolete. In many cases wrong techniques are applied to good data. →


# 1/ Beautiful design

## Deliverables and Plans

1. Beautiful design
2. Better user experience
3. State of art infographics & technology

## Variant #1 : Beautiful design

The basic variant will produce modern, minimal and flat design deliverables. Your content will be used as is, with international standards and best practices. Your content will be used as is, with which will be subject of the next variants.




# 2/ Better experience

## Deliverables and Plans

1. Beautiful design
2. Better user experience
3. State of art infographics & technology

### Variant #2 : Better user e:

Upon the modern design coming from variant #1 we will apply a more interactiv enhance the user experience to common standards. With this variant we will m firendly and the information better understandable.




# 3 / State of art

## Deliverables and Plans

1. Beautiful design
2. Better user experience
3. State of art infographics & technology

### 3. State of the art design & technology

After a better design and impecable user experience from previous variants we your infographics. Our information design expert will guide us to make most ou research in this field. With web-to-print technology we will simplify your leaflet single click.



Technologies

# bleeding edge / **Open Source**

---

Open web technologies →

---

Responsive web & print design →

---

Deliverables, web hosting in the  
cloud →

---

A framework for visualizations →

---

As hackers we offer the best technology  
available today. Tested commercially.

# information + print + web / designers

## Team

---

Isabel Meirelles / information →

---

Botond Reszegh / print →

---

Csongor Bartus / web & mobile →

---

We've teamed up to create the best  
portfolio for your projects. We work  
really fast and flawless.