

SUPER STORE SALESDASHBOARD

Central

East

South

West

Sales
1.6M

Avg Delivery Time
4

Profit
175K

Orders
22K

Sales by Ship Mode

Standard C...	0.33M
Second Cla...	0.11M
First Class	0.08M
Same Day	0.03M

Sales by Category

Office Supplies	0.64M
Technology	0.47M
Furniture	0.45M

Sales by Sub-Category

Phones	0.20M
Chairs	0.18M
Binders	0.17M

Sum of Sales by Month and Year

Year ● 2019 ● 2020

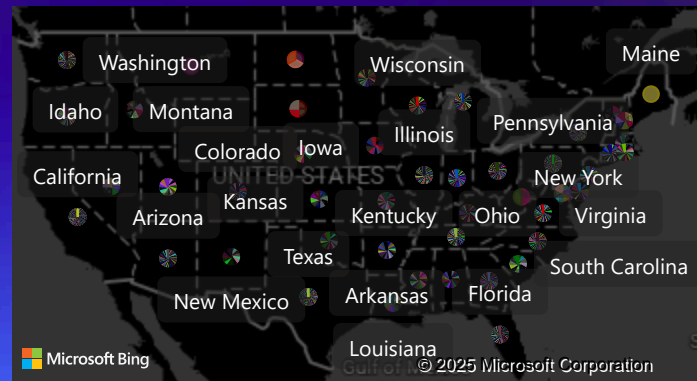


Sum of Profit by Month and Year

Year ● 2019 ● 2020



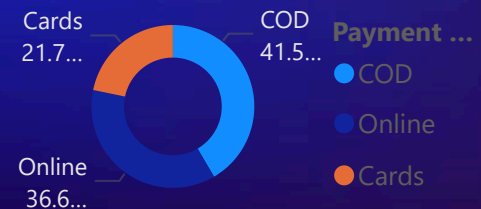
State and Sales



Count of State by Segment

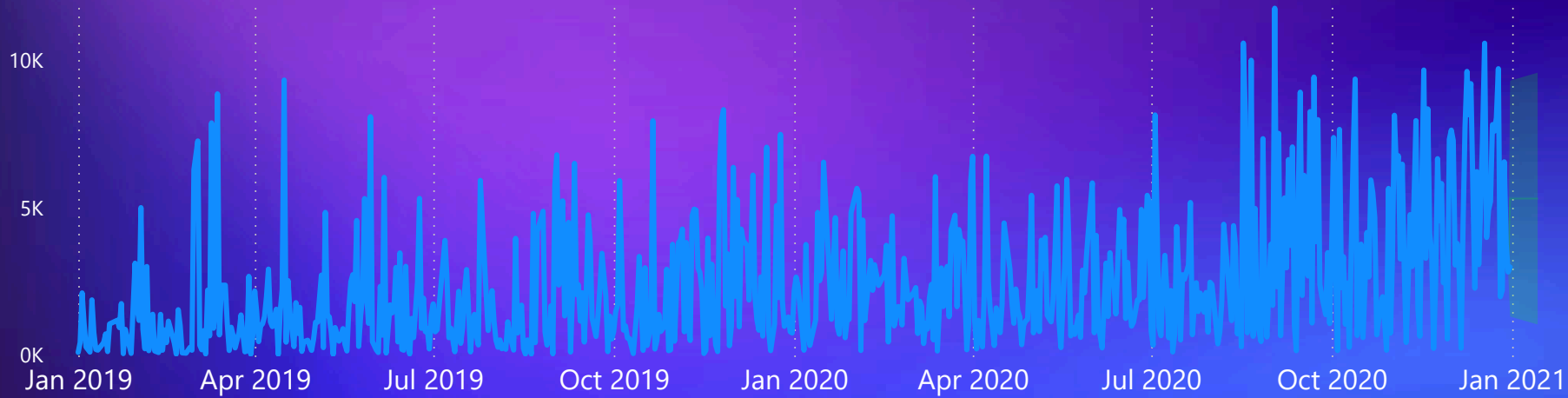


Count of State by Payment Mode

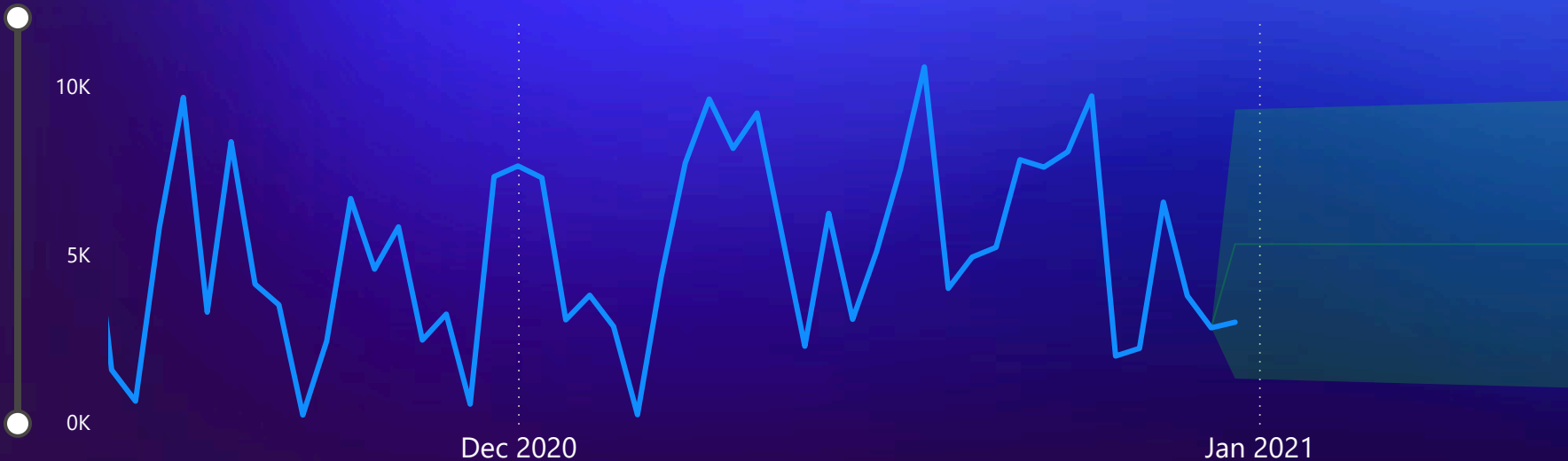


Sales Forecasting By state For 15 Days

Sales by Order Date



Sales by 15 Days Forecasting



Sum of Sales by State

