

Ruby on Rails 4: Getting Started

Introduction



Samer Buna

@samerbuna | samer.ps

Ruby on Rails

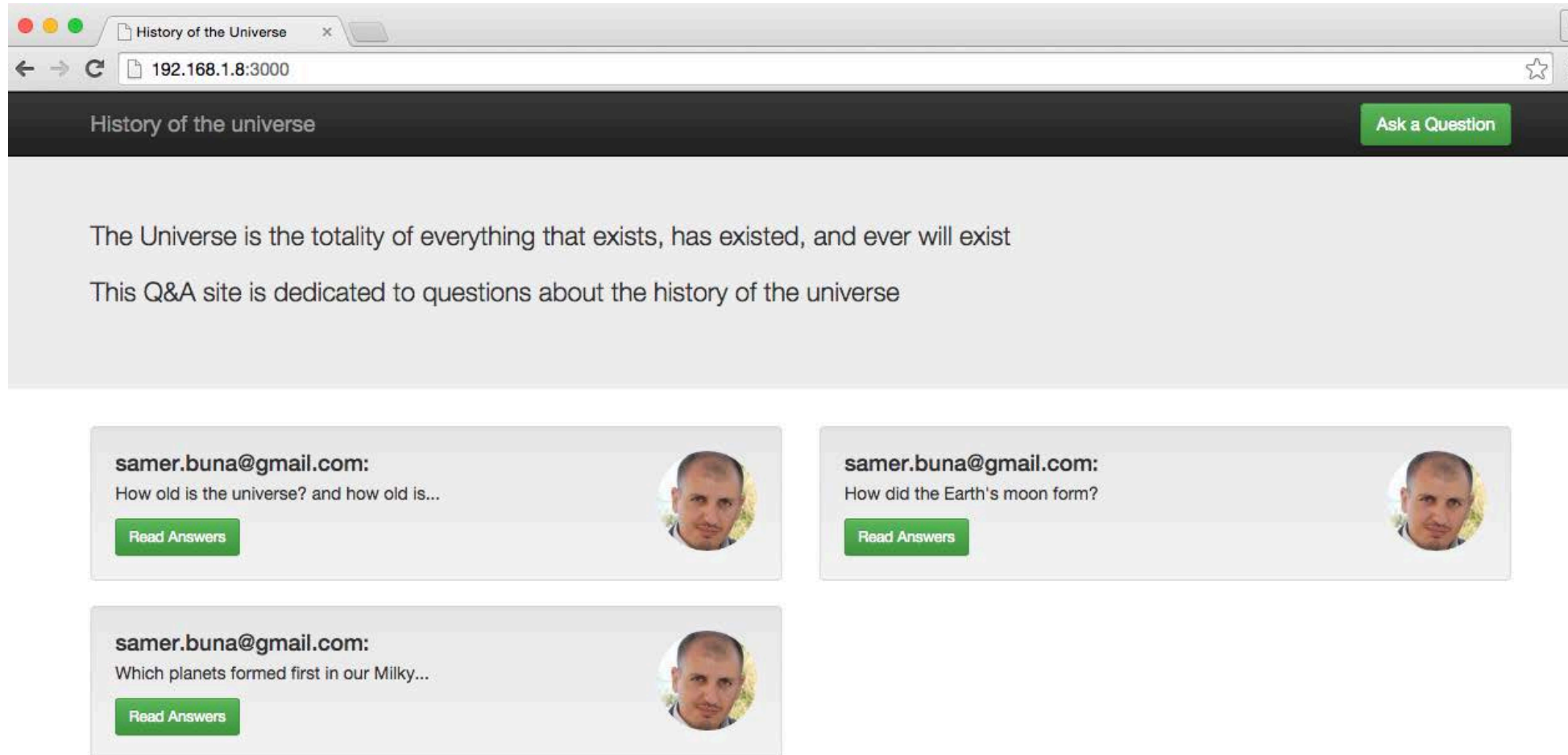


Web development that doesn't hurt

Ruby on Rails® is an open-source web framework that's optimized for programmer happiness and sustainable productivity. It lets you write beautiful code by favoring convention over configuration.



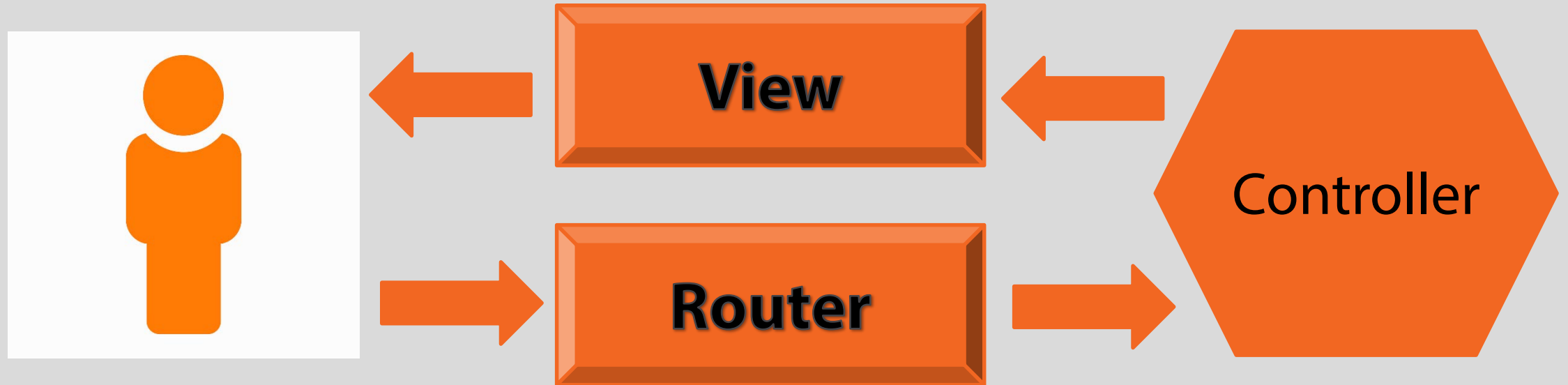
What Are We Building



What Are We Learning?

Route = URL + HTTP Verb (GET, POST, PATCH, DELETE)

Controller is the C in MVC (Model View Controller)



Controllers/Views/Assets/Deployment

Action View

Action Controller

Layouts and Rendering

Routing

Helpers

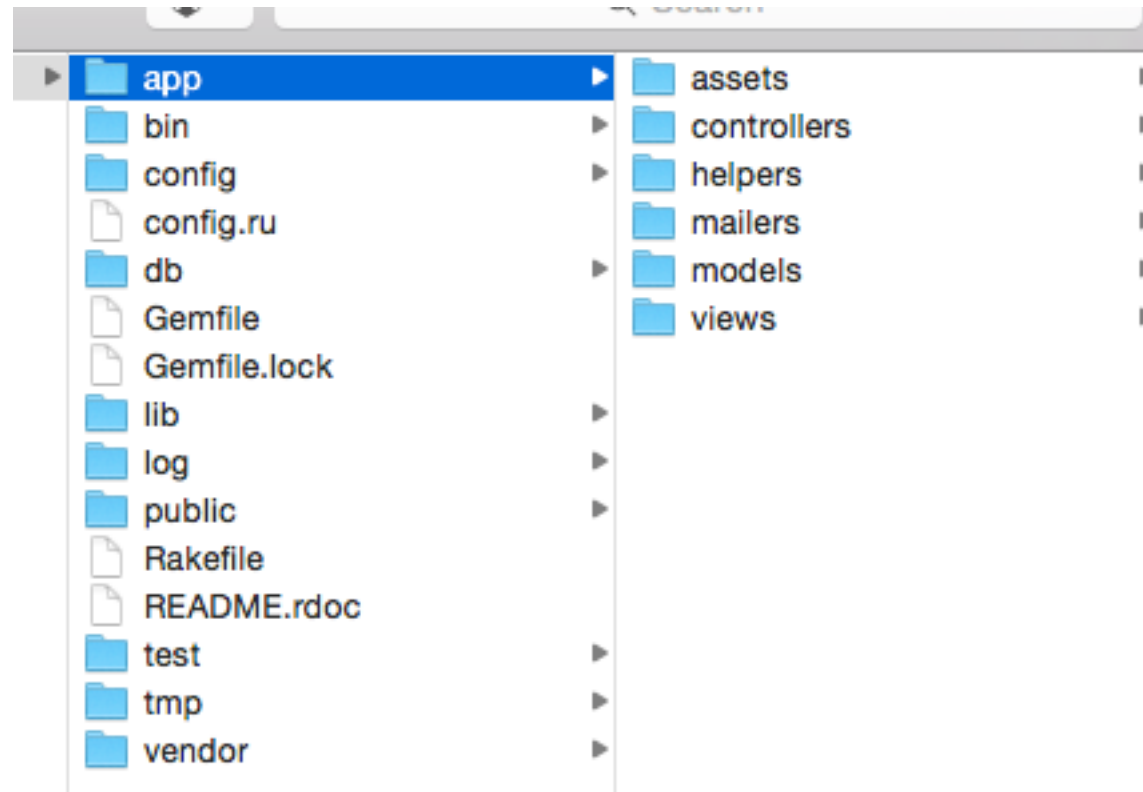
Action Mailer and Active Job

Asset Pipeline

Deployment

Debugging

Models and Database



Models and Database

Active Record Basics

Active Record Associations


Active Record Migrations

Active Record Query Interface

Active Record Validations

SQLite

Let's Get Started!



Install Ruby and Rails

```
$ ruby --version
```

```
$ rvm install ruby
```

```
$ gem install rails
```

```
$ rails new --help
```




New Rails Project

```
rails new HoU
```

```
cd HoU && rails server
```

Ready



CRUD

CREATE	/questions	POST
READ	/questions /questions/:id	GET
UPDATE	/questions/:id	PATCH
DELETE	/questions/:id	DELETE

```
resources :questions
```

view.html.erb

```
<% @questions.each do |question| %>
  <div><%= question.user.email_address %></div>
  <div><%= question.body %></div>
<% end %>

<% if @questions.empty? %>
  No questions here
<% end %>
```

Summary



Getting started with a Rails project

Rails generators

Routes (Verb + URL)

Views and Controllers

Mockup HTML with Bootstrap