



Overall



Vehicle Type



Revenue

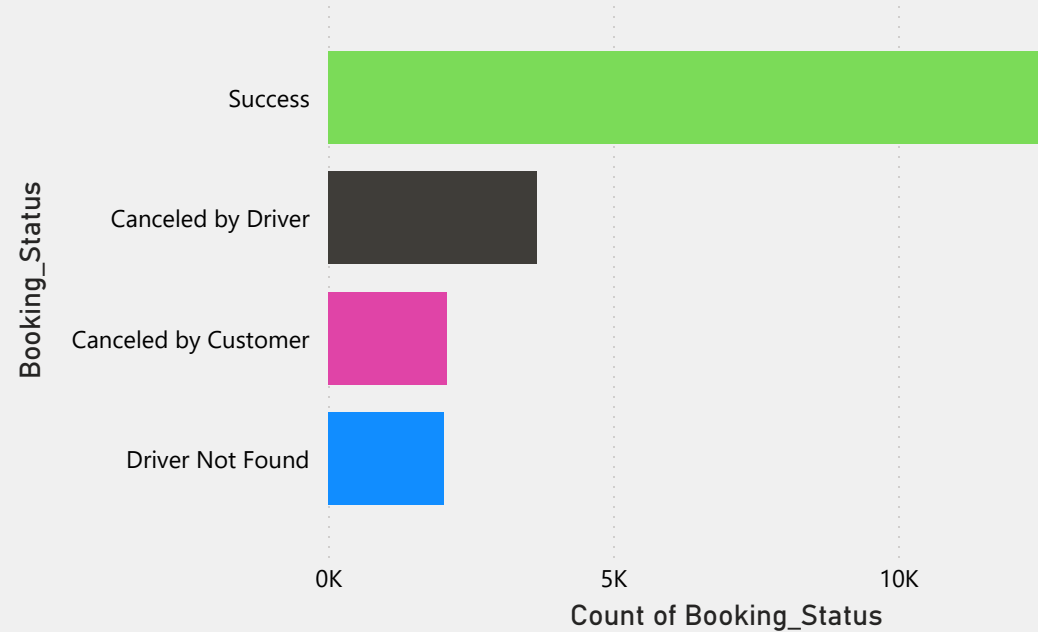


Cancellation



Ratings

Booking Status Breakdown



DATE

7/1/2024



7/30/2024



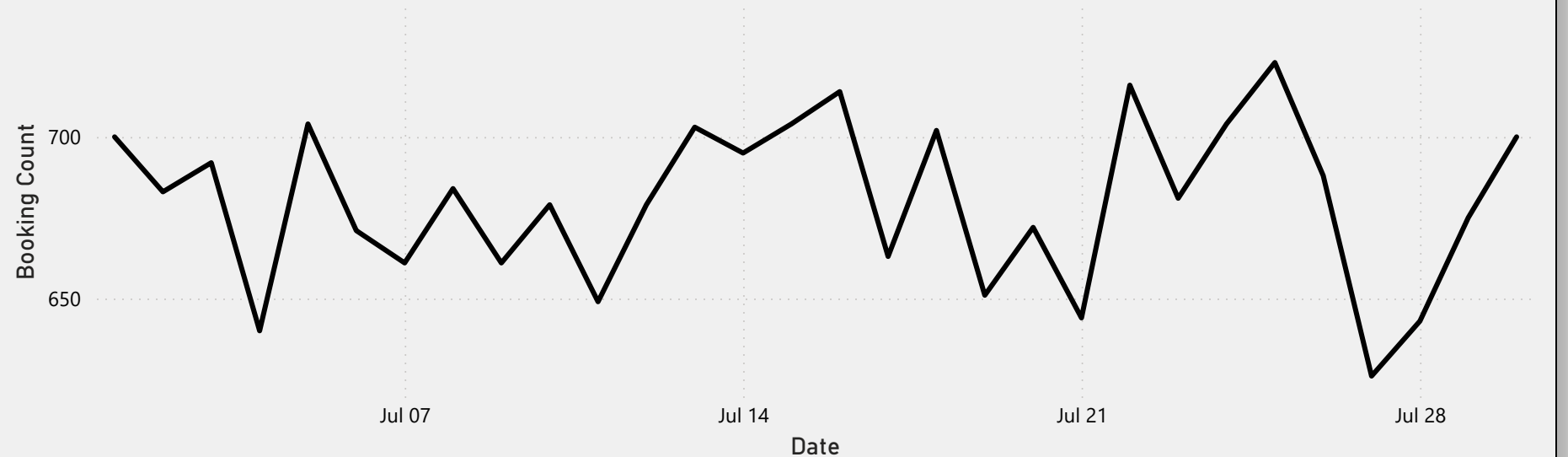
Total Bookings

20407

Total Booking Value

7M

Ride Volume Over Time





Overall



Vehicle Type



Revenue



Cancellation



Ratings

7/1/2024



7/30/2024



Vehicle Type	Total Booking Value	Success Booking Value	Avg. Distance Travelled	Total Distance Travelled
 Prime Sedan	1.67M	1.06M	24.28	44.97K
 Prime SUV	1.58M	0.96M	25.07	44.73K
 Prime Plus	1.54M	0.93M	24.68	41.46K
 Mini	1.57M	0.97M	25.02	45.06K
 Auto	1.59M	0.99M	10.00	18.12K
 Bike	1.58M	0.99M	25.70	47.64K
 E-Bike	1.62M	0.99M	25.16	46.99K



Overall



Vehicle Type



Revenue

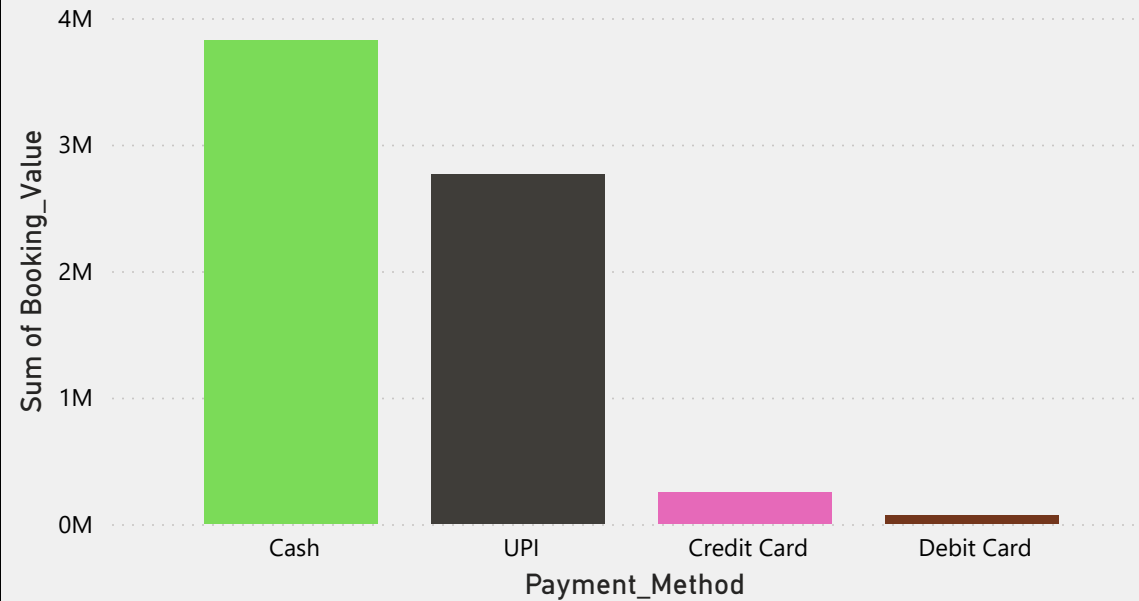


Cancellation



Ratings

Revenue by Payment Method



DATE

7/1/2024

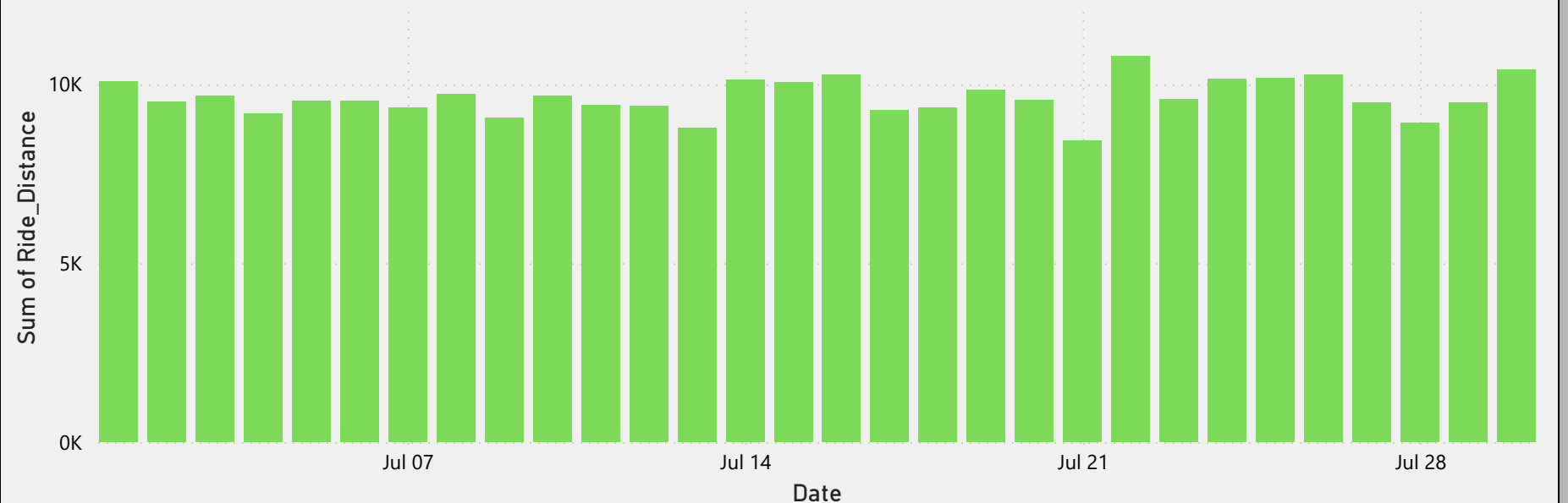


7/30/2024



Customer_ID	Sum of Booking_Value
CID185837	3313
CID307511	3242
CID353074	3269
CID749265	3429
CID836942	3757

Ride Distance Distribution Per Day





Overall



Vehicle Type



Revenue

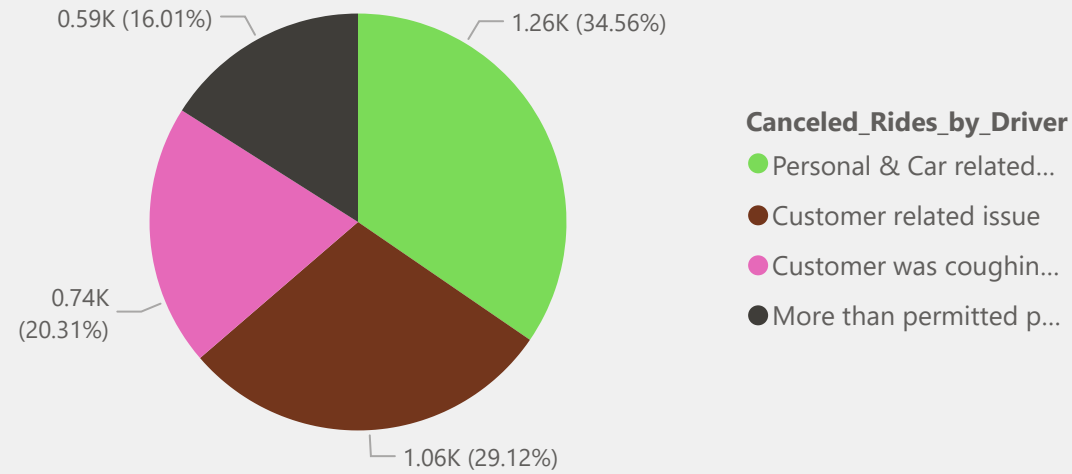


Cancellation

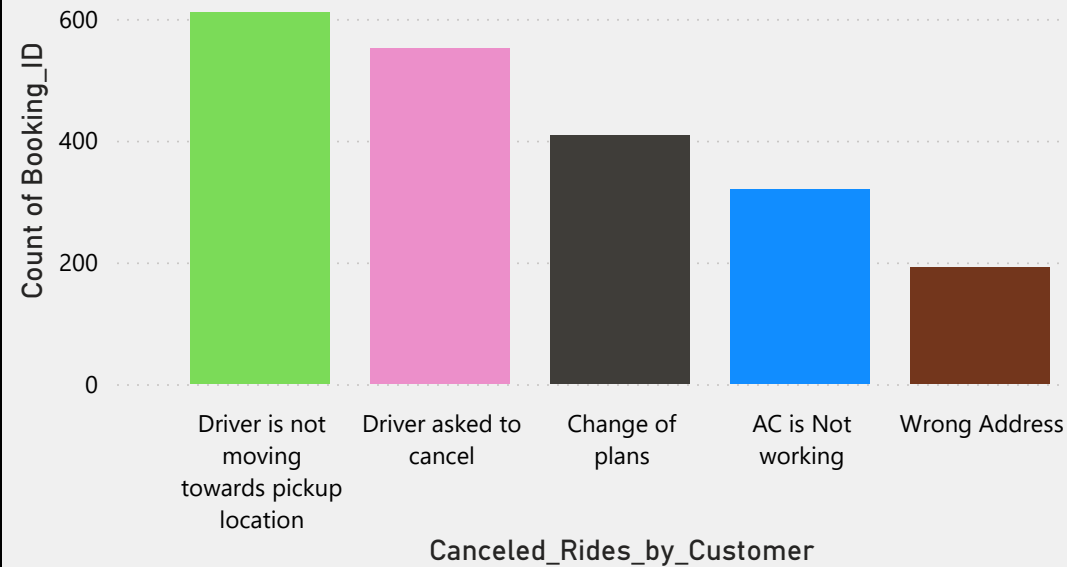


Ratings

Cancelled Rides By Driver



Cancelled Rides By Customer



DATE

7/1/2024

7/30/2024

Total Bookings

20407

Successful Bookings

12652

Cancelled Bookings

7755

Cancellation Rate

28.10



Overall



Vehicle Type



Revenue



Cancellation



Ratings

Drivers Ratings

Prime Sedan	Prime SUV	Prime Plus	Mini	Auto	Bike	E-Bike
4.00	4.00	4.01	3.99	3.99	3.99	4.00

Customer Ratings

Prime Sedan	Prime SUV	Prime Plus	Mini	Auto	Bike	E-Bike
3.99	3.98	4.00	4.02	4.00	3.98	3.98