

An aerial view of a game map featuring a large, irregularly shaped castle with stone walls and towers. The castle is surrounded by a dense forest of trees. A large, dark pond is located in the lower-left quadrant of the map. Numerous small, light-colored units are scattered across the map, particularly concentrated around the castle walls and in the forest. The text "Castle Defenders - Scripted Coop Map" is overlaid in red, and "© Andrews 2014-2015" is overlaid in black at the bottom.

# Castle Defenders - Scripted Coop Map

© Andrews 2014-2015



# Contents

<b>Description .....</b>	<b>3</b>
<b>Points and bonuses .....</b>	<b>4</b>
<b>Tips and tricks .....</b>	<b>8</b>
<b>What's new .....</b>	<b>9</b>
<b>v. 2.0 (16 jun 2015) .....</b>	<b>9</b>




# Description



In this mission you should defend the Castle (your ally's Barracks, and General - Knight - as well) and defeat 35 enemy attacks. Every next attack is stronger than previous. On last 4 waves AI will send extra ambush troops. You have a lot of weapons, but not so much gold and can't equip strong soldiers at start. You can unlock new soldiers by killing enemy troops.

Until 13th wave enemy will attack only central entrances on each side of the Castle.





Later enemies will change their tactic and send more and more troops to attack flanks.



Each entrance should be well protected, and teamwork is very important here, it's a key to victory. Any mistake can be fatal.

There are some bonuses and tricks which will help you ;)

## Points and bonuses

At start you can equip only militias. To equip stronger soldiers, you should get points by killing enemy units. Every killed enemy soldier gives one point. Certain number of points unlocks new soldiers:


- 50 points** - Lance Carrier
- 100 points** - Axe Fighter
- 160 points** - Bowman
- 250 points** - Crossbowman
- 400 points** - Pikeman
- 550 points** - Scout
- 700 points** - Sword Fighter
- 1000 points** - Barbarian, Warrior
- 1250 points** - Knight

**NOTE:** To equip Barbarians and Warriors, enable Barracks repair when you have at least 1000 points and equip militia. One Barbarian or Warrior will cost you 4 hand axes and one recruit.



When you reach 18th wave, one of 8 bonuses will be activated:

- **Immediate Kill** - You have chances to kill enemy unit from one hit.
- **Double** - You have chances to get extra soldiers when equipping army.
- **New conscription** - 10-15 new recruits will join you when new wave is coming.
- **Reinforcement** - A random troop of 12-15 men will join you when new wave is coming.
- **Reborn** - Your soldiers can reborn. Reborn soldiers will appear in the corner of castle walls:




- **Newborn Ally** - Enemy soldiers can reborn and fight on your side. Reborn soldiers will appear in the corner of castle walls.
- **Riffle Division** - You have chances to get extra ranged units when equipping melee (militias, axe fighters, sword fighters) units.
- **Retribution** - There's some chances that enemy soldiers dared to attack you will die immediately.

**NOTE:** Bonus will be chosen randomly.

When you reach 26th wave, new bonus will be activated - **Rescue Squad**. With this bonus you can get reinforcement from the King immediately. To use this bonus, you should have less than 110 soldiers and less than 10 recruits. You can use it 4 times, every next usage is delayed for 4 minutes. To get Rescue Squad, place a road plan in special tile in the corner of castle walls:




When you reach 31st wave, 3 more bonuses will be available: **Stone Wall**, **Moat** and **Poisoning**. You can activate them by placing a winefield plan in the tile near the special objects (objects will be placed on the wall near allied Barracks). Every next bonuses usage is delayed for 3 minutes.



**Stone Wall** bonus will block allied Barracks entrances for 3 minutes. To use this bonus, place winefield plan in the special tile next to Big Stone.



**Moat** bonus will block 3-4 random Castle entrances by moats for 3 minutes. To use this bonus, place winefield plan in the special tile next to Reed.





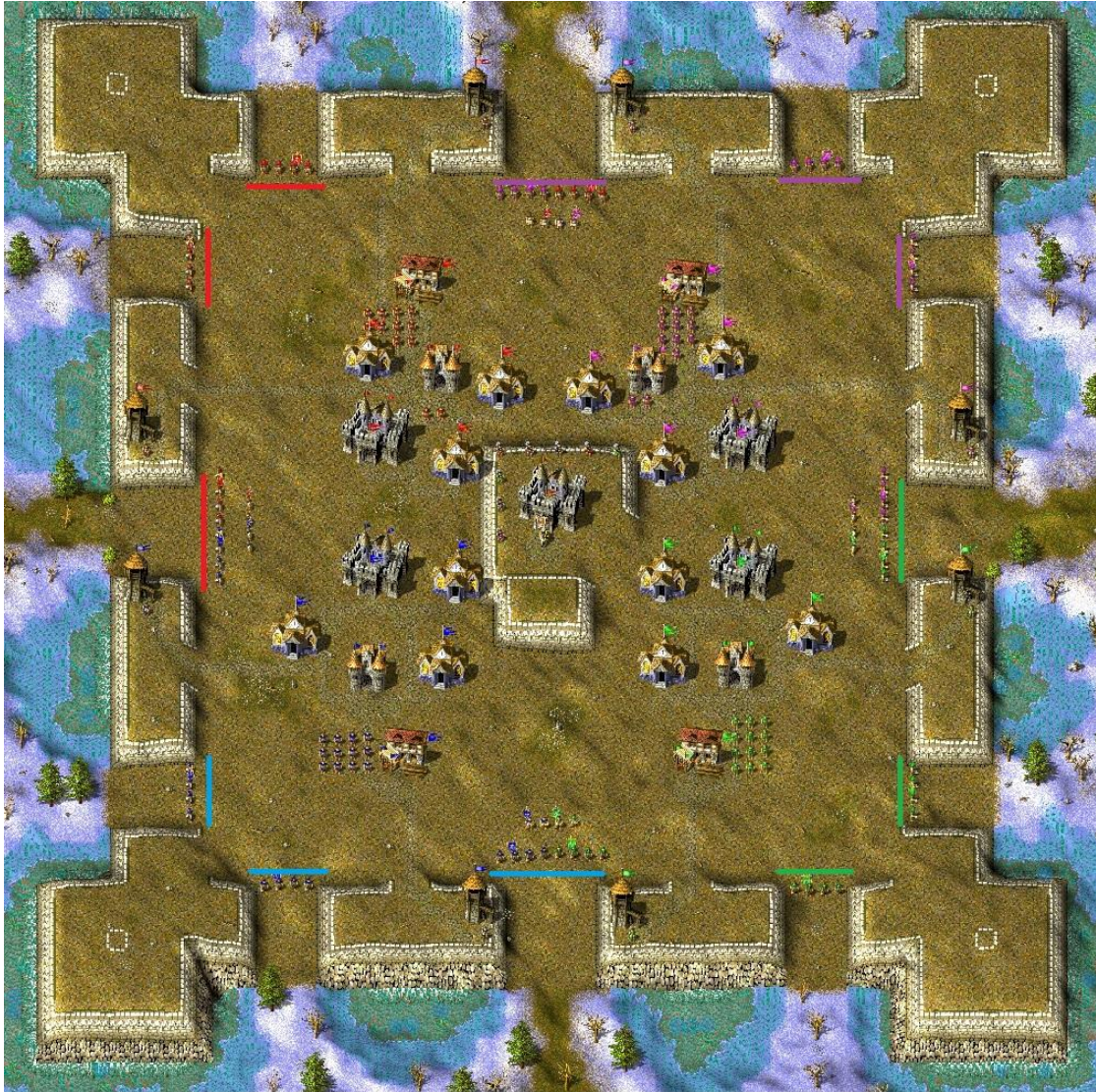
**Poisoning** bonus will kill randomly 50-70% of enemy soldiers but also can kill some of your troops. To use this bonus, place winefield plan in the special tile next to Red Mushroom.





# Tips and tricks

- **Don't waste gold!** You have not so much gold (12-20 chests per wave) and won't need weak soldiers in the future. So, on first waves better equip 2-3 squads (enough to protect your entrances) and wait for stronger troops.
- **Arrange defense positions within the team at start!** The best way is to defend one side or one corner of the Castle (one middle and two flank entrances), for example:



- **No need to send much soldiers to defend flanks until 13th wave.** Only some enemy soldiers could go there, so one small squad will be enough to kill them.
- **Check all defense positions** from time to time and help each other.
- **Use Hotkeys and Rally Point** for Barracks.
- **Check wave names.** They can help sometimes, tell which soldiers are coming.
- **To respawn your serfs** place a field plan somewhere inside the Castle



# What's new

**v. 2.0 (16 jun 2015)**

- Added 5 new waves
- Attacks are random since 16th wave now
- Added new random bonus - Retribution
- Added lategame bonuses - Stone Wall, Moat, Poisoning
- One more rescue squad available
- Bonuses rebalanced
- Disabled troops splitting abuse
- Players list sorted by points (not by locations)
- Added status strings (shows unlocked troops, used bonuses etc):  
Player 1 <--- Unlocked Bowman!
- Tips for players during the game
- Rescue Squad reminder message
- Moved schools on bottom locations few tiles down for better army placement
- Autofeed for army every 20 minutes
- You can respawn your serfs by placing field plan inside the Castle
- Cover revealed areas outside the Castle with every new wave
- Minor bugfixes
- Balance things