

# INSURELYTICS : INSURANCE RISK AND CLAIM ANALYSIS



Select Measure

Total Claim Amount

Total Policies

38K

Total Claim Amount

\$187.8M

Average Claim Amount

\$5.0K

Average of Claim Freq

0.51

Risk Index

1.73%



Male

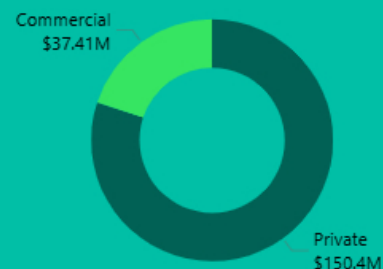
18.7K




Female

18.8K

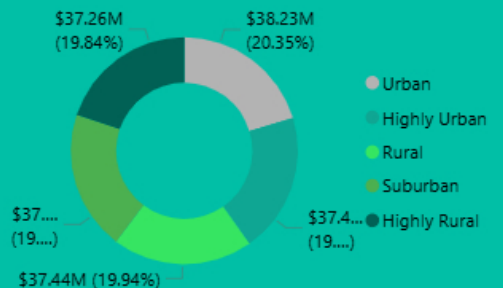
Total Claim Amount by Car Use



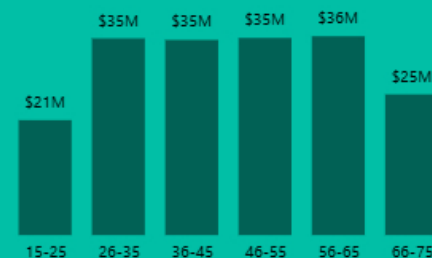
Total Claim Amount by Car Make



Total Claim Amount by Coverage Zone



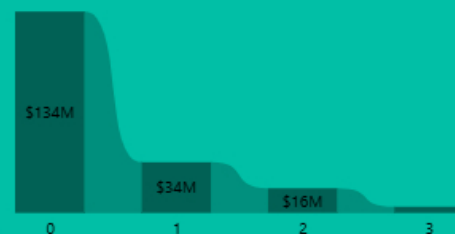
Total Claim Amount by Age Group



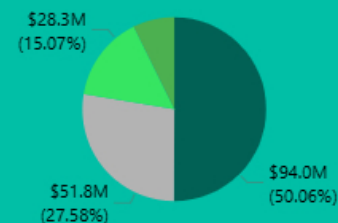
Total Claim Amount by Car Year



Total Claim Amount by Kids Driving



Total Claim Amount by Education



Claim Amount by Education & Marital Status

Education	Divorced	Married	Seperated	Single
Bachelors	\$16.5M	\$31.1M	\$7.7M	\$38.7M
High School	\$2.9M	\$5.2M	\$3.5M	\$40.2M
Masters	\$4.6M	\$9.5M	\$2.2M	\$11.9M
PhD	\$2.3M	\$4.8M	\$1.1M	\$5.5M
Total	\$26.4M	\$50.6M	\$14.5M	\$96.3M