

SAMPLE SUPER STORE REPORTS

74.92K

Sum of Sales

1203

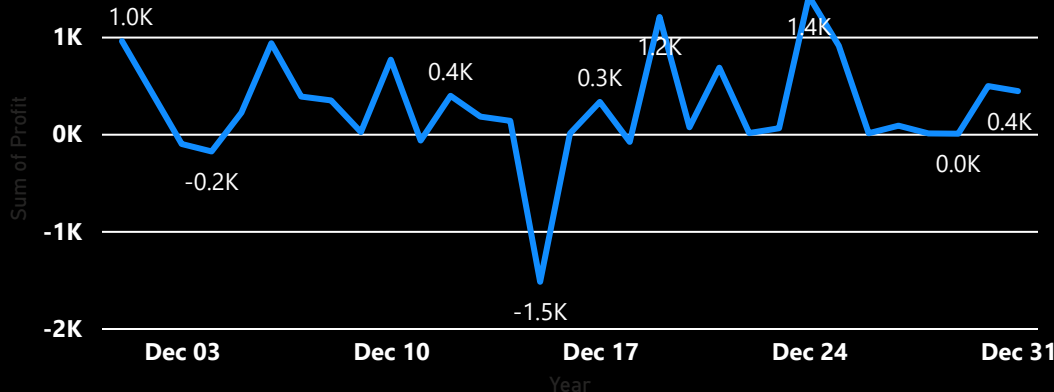
Sum of Quantity

8.02K

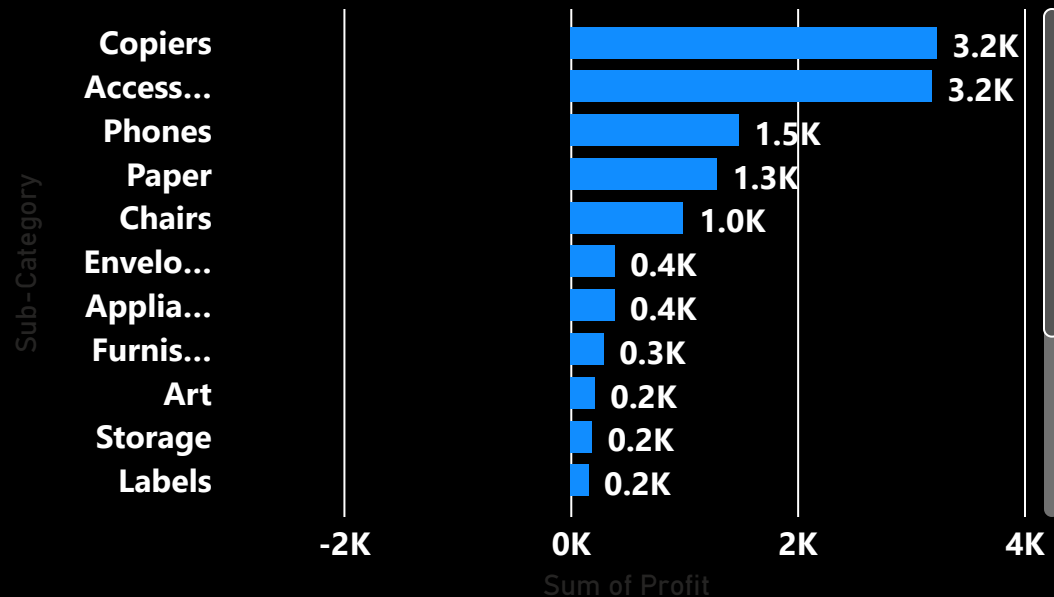
Sum of Profit

Sub-Category	Central	East	South	West
Accessories	1,377.28	7,069.96	230.29	3,241.39
Appliances	53.09	1,297.66	383.53	414.12
Art	146.00	106.41	104.38	555.25
Binders	335.19	970.44	2,537.18	969.40
Bookcases	1,052.44	449.57	131.10	1,019.13
Chairs	1,671.04	2,311.25	381.34	5,913.36
Copiers	5,899.91	799.98		1,199.96
Envelopes	125.55	37.81	188.67	566.32
Fasteners	8.53	27.78		57.74
Furnishings	336.57	1,028.02	433.66	732.35
Labels	2.61	35.78	235.96	67.43
Machines	600.53	2,762.32		2,548.56
Paper	847.93	1,104.77	36.29	977.90
Phones	2,967.76	3,336.57	573.67	3,023.85
Storage	505.34	680.34	84.19	2,700.06
Supplies	5.89	6.36		25.76
Total	16,737.60	24,678.77	5,320.28	28,182.87

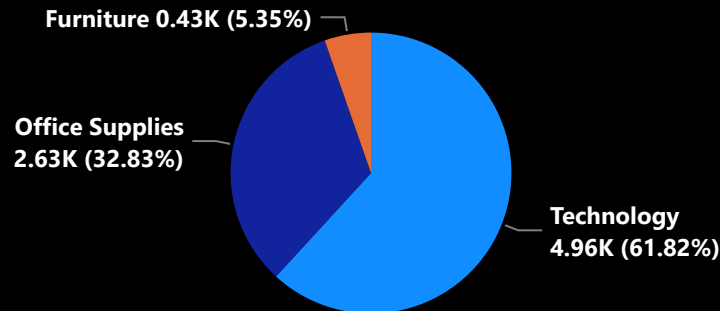
Profit by Year and Quarter



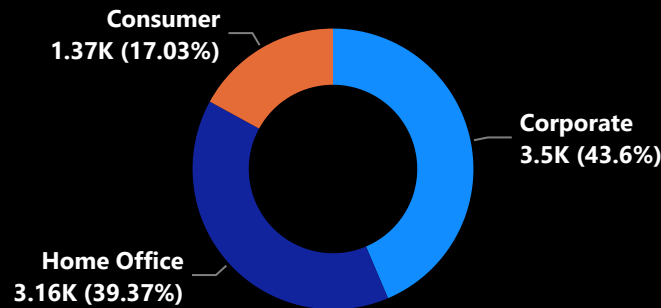
Profit by Sub-Category



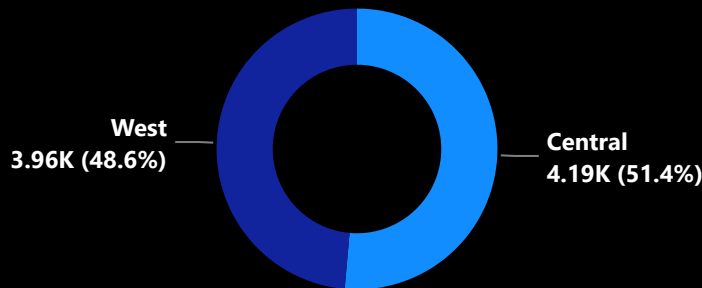
Profit by Category



Profit by Segments



Profit by Region



- ☐ Accessories
- ☐ Appliances
- ☐ Art
- ☐ Binders
- ☐ Bookcases
- ☐ Chairs
- ☐ Copiers
- ☐ Envelopes
- ☐ Fasteners
- ☐ Furnishings
- ☐ Labels
- ☐ Machines
- ☐ Paper
- ☐ Phones
- ☐ Storage
- ☐ Supplies
- ☐ Tables