

Credit Card Transaction Report

Revenue
57M

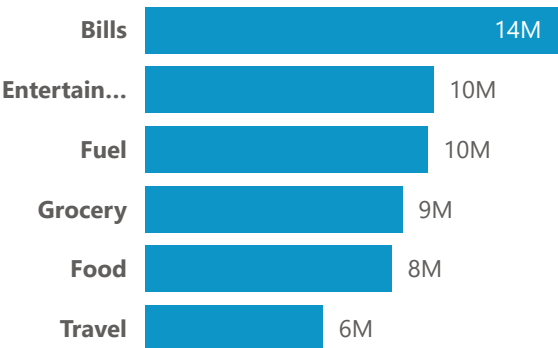
Total Interest
8M

Amount
46M

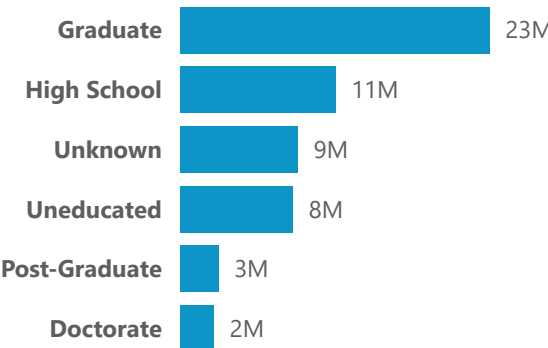
Transactions
656K

Card_Category	Sum of Revenue	Sum of Total_Trans_Amt	Sum of Interest_Earned
Platinum	1135608	953314	161629
Gold	2533682	2091362	384755
Silver	5659109	4647596	821923
Blue	47188612	37840749	6614173
Total	56517011	45533021	7982480

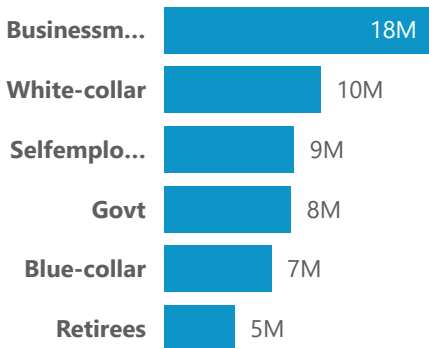
Revenue by Expenditure Type



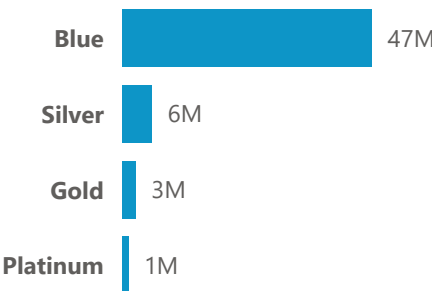
Revenue by Education



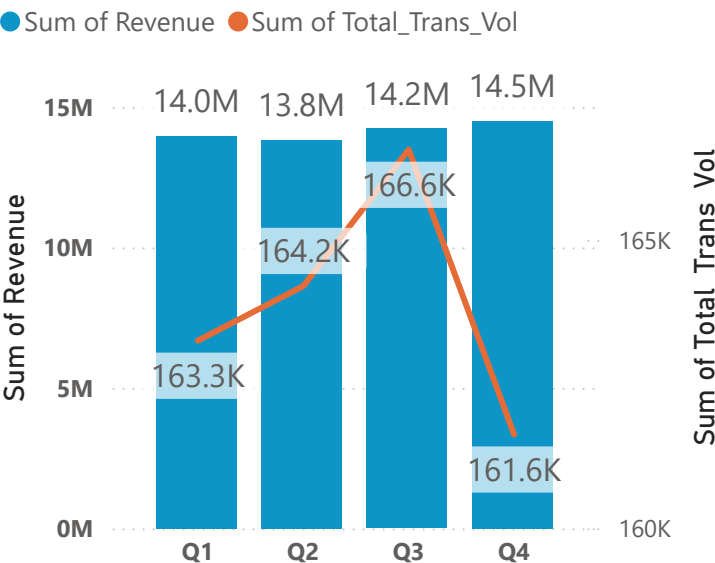
Revenue by Customer Job



Revenue By Card-Category



Qtr. Revenue & Transaction Count



F

M

Gold

Silver

Blue

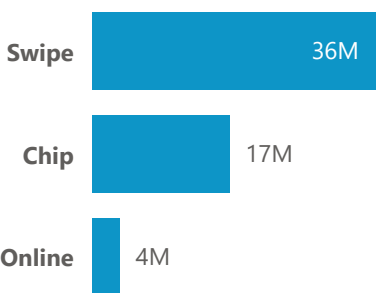
Platinum

Low

Med

High

Revenue by Use Chip



Credit Card Customer Report

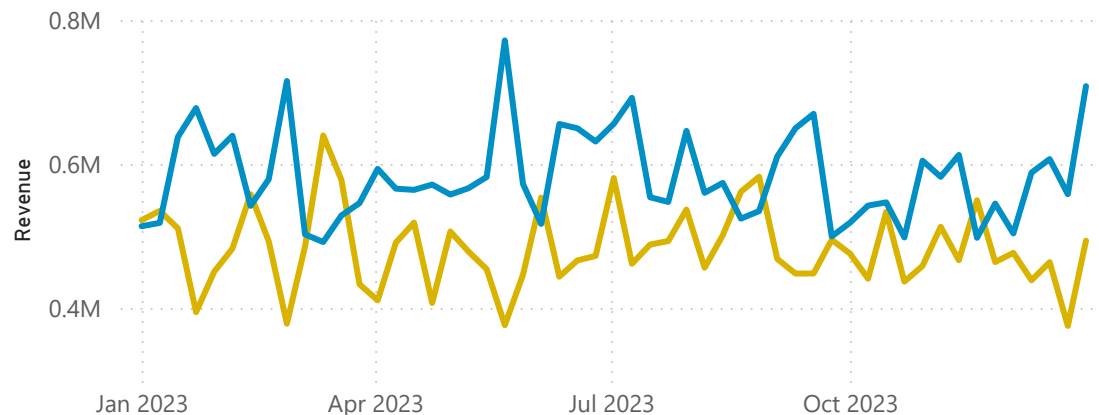
Revenue
57M

Total Interest
8M

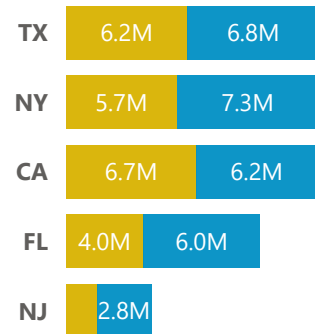
Total Income
588M

CSS
3.19

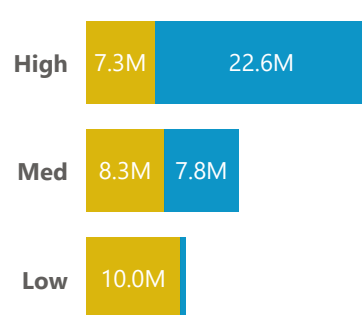
Revenue by Week



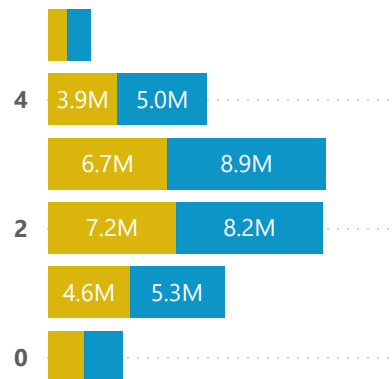
Top 5 States



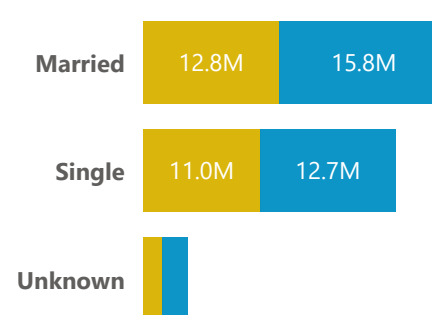
Salary Group



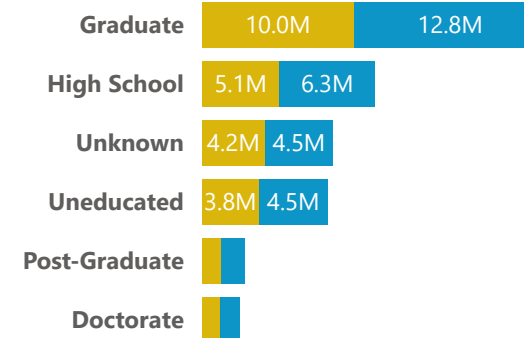
Dependent Count



Marital Status



Education Level



Q4

Q3

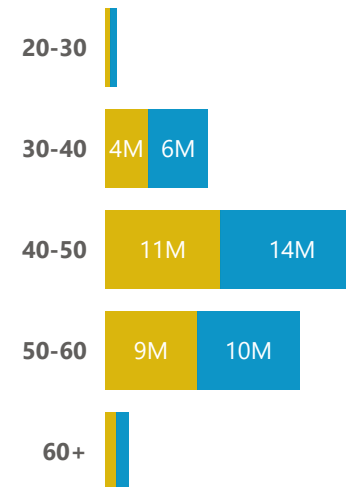
Q2

Q1

Week_Start_Date

All

Age Group



M

F

Low

Med

High

31M

26M

Gold

Silver

Blue

Platinum

Customer_Job	Revenue	Total_Trans_Amt	Sum of Income
Businessman	17697472	14538883	190350431
White-collar	10283124	8359688	105618475
Selfemployeed	8542826	6640301	77659931
Govt	8335534	6701573	90834727
Blue-collar	7040606	5602930	73516911
Retirees	4617448	3689646	49619308
Total	56517011	45533021	587599783