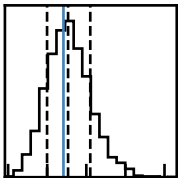
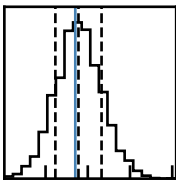
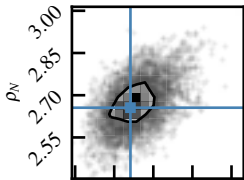


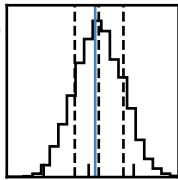
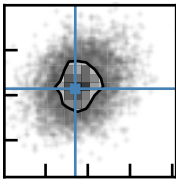
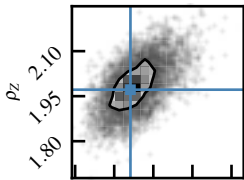
$$\eta^2 = 0.44^{+0.05}_{-0.04}$$



$$\rho_N = 2.67^{+0.08}_{-0.08}$$



$$\rho_Z = 1.98^{+0.08}_{-0.08}$$



0.32 0.40 0.48 0.56 0.64
 η^2

2.55 2.70 2.85 3.00
 ρ_N

1.80 1.95 2.10
 ρ_Z