



Overall Performance

Total Students

50

Total Teachers

5

Total Subjects

8

Total Nationality

11

Avg Score

70.47

Total Assessments

44K

% Students Passed

80%

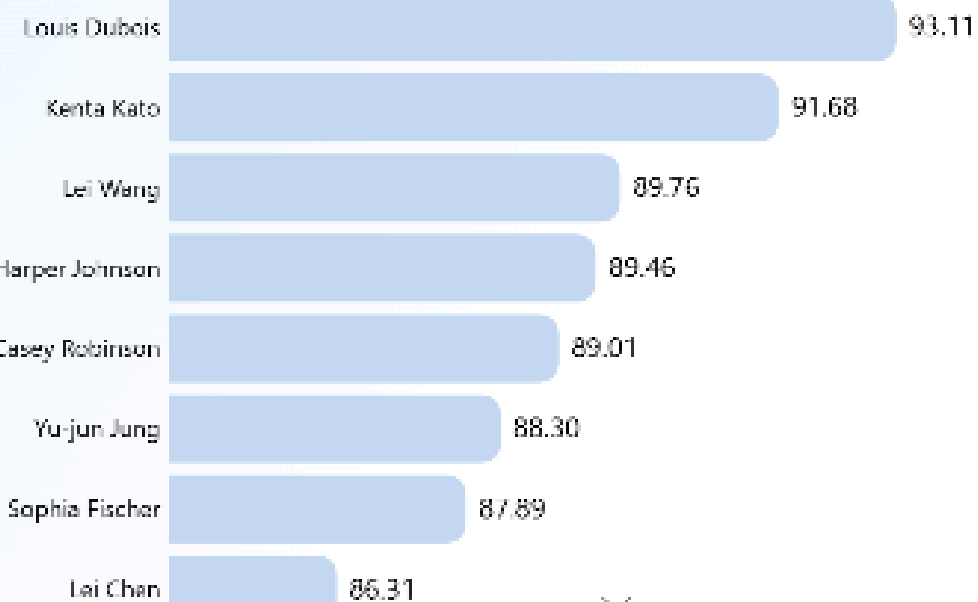
Avg Weighted Score

16.02

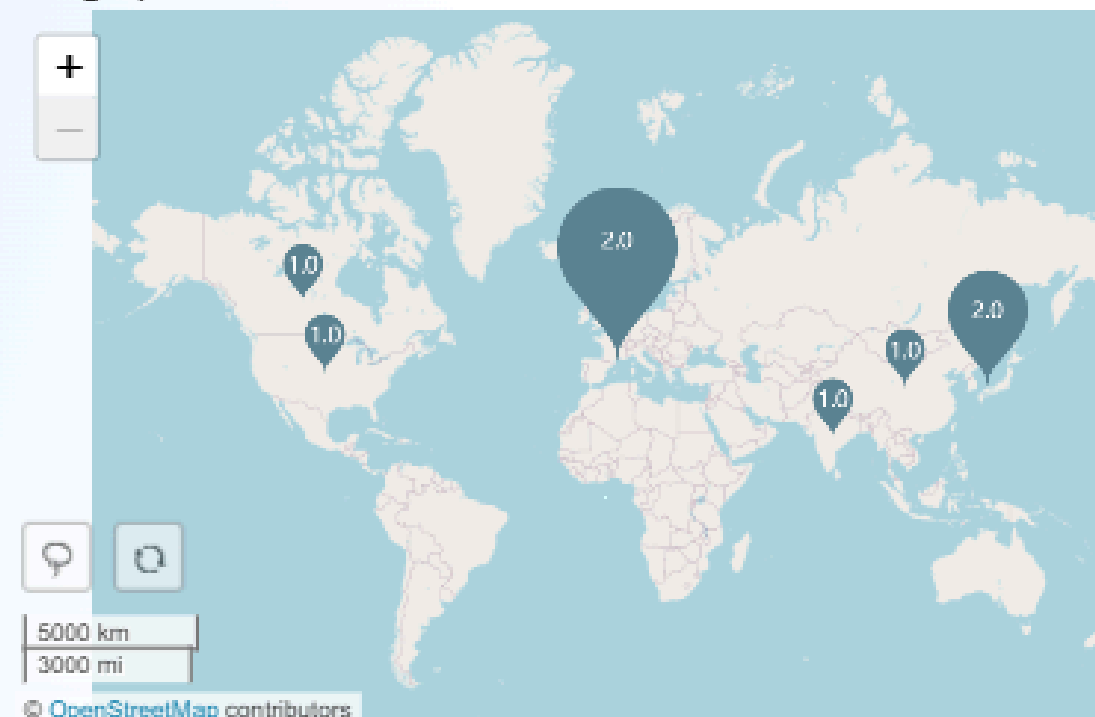
Top Performing Students

Back Zoom-out

Lin ?



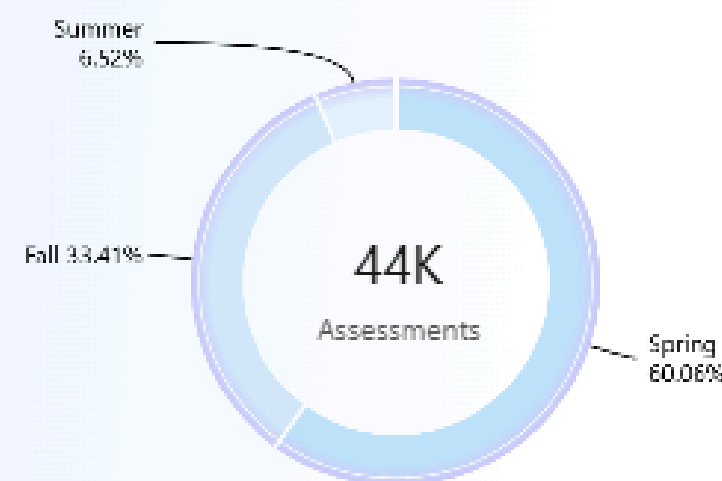
Geographical location of Students



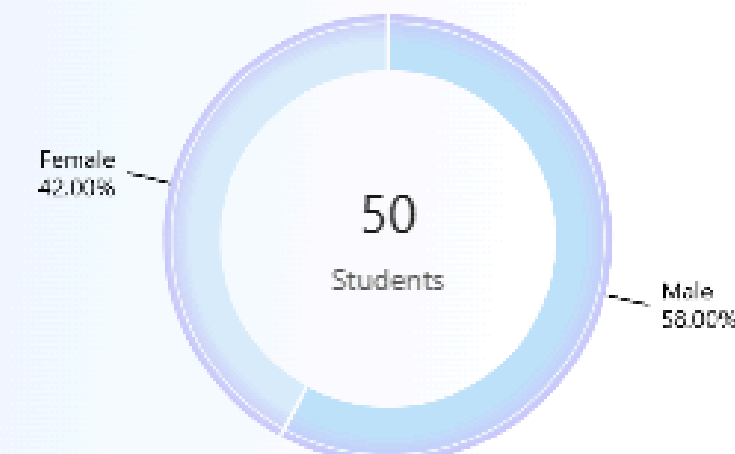
Overall Average Score by Students and Teachers

FullName	Dr. David Brown	Dr. Sarah Mitchell	Prof. Emma Wilson	Prof. Lisa Davis	Prof. Michael Thompson	Total
Yu-jun Jung	90.39	82.60	93.74	89.99	86.68	88.30
Yui Kato	47.22	60.49	59.19	53.12	58.74	57.15
William Williams	54.43	63.86	53.30	63.83	61.22	59.38
William Johnson	57.87	57.82	62.05	55.10	54.83	57.80
Wei Liu	45.40	49.78	46.66	54.65	48.97	48.86
So-yeon Lee	84.52	72.74	74.03	77.26	74.12	75.44
Sophia Fischer	93.50	87.33	85.94	86.77	88.14	87.89
Seo-jun Kim	79.68	82.14	81.96	80.04	84.01	81.99
Satoshi Tanaka	85.50	78.78	70.24	68.34	81.21	76.79
River Martinez	51.45	42.01	57.26	58.14	51.03	51.27
Total	70.51	70.04	71.10	69.13	70.91	70.47

Total Assessments by Semester, Subject and Grade



Total Students by Gender, Age and Nationality






Filter



Student Performance

Search by ID

STU001



Leon Schmidt

Student ID: STU001

Gender: Male

Age: 18

Nationality: German

Grade Level: Year 3

Total Students

50

Total Subjects

8

Total Nationality

11

Avg Score

70.47

Total Assessments

44K

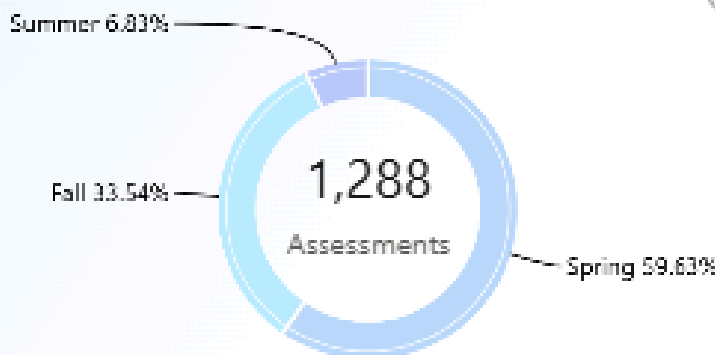
% Students Passed

80%

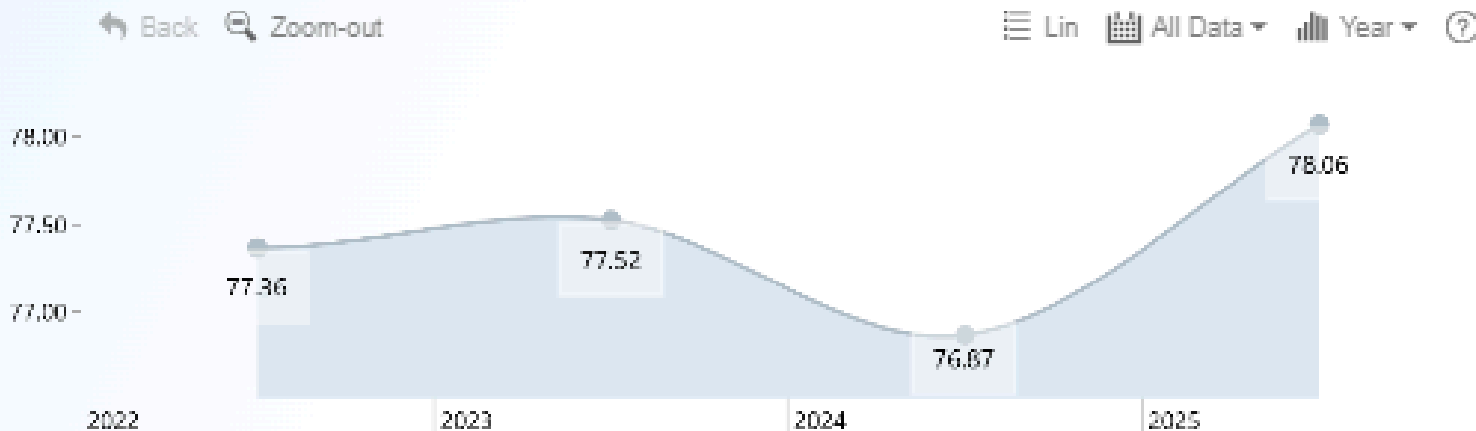
Avg Weighted Score

16.02

Total Assessments by Semester and Subject



Average Student Score by Time



Student Evaluation Summary

Date	SubjectName	AssessmentName	Category	Score	Teacher's Name	Performance
05/09/2022	Art & Design	Practice Test	Formative	70.50	Prof. Emma Wilson	Good
05/09/2022	Computer Science	Practice Test	Formative	83.10	Prof. Michael Thompson	Good
05/09/2022	English Language Arts	Practice Test	Formative	64.00	Prof. Michael Thompson	Average
05/09/2022	Foreign Language	Practice Test	Formative	76.90	Dr. Sarah Mitchell	Good
05/09/2022	History	Practice Test	Formative	80.20	Dr. David Brown	Good
05/09/2022	Mathematics	Practice Test	Formative	83.60	Dr. Sarah Mitchell	Good
05/09/2022	Physical Education	Practice Test	Formative	76.10	Prof. Lisa Davis	Good
05/09/2022	Science	Practice Test	Formative	76.40	Prof. Emma Wilson	Good
12/09/2022	Mathematics	Homework Review	Formative	70.30	Dr. Sarah Mitchell	Good
12/09/2022	Art & Design	Practice Test	Formative	100.00	Prof. Emma Wilson	Excellent
12/09/2022	Computer Science	Practice Test	Formative	71.00	Prof. Michael Thompson	Good




Filter



Teacher's Performance

Search by ID

TCH001



Dr. Sarah Mitchell

Teachers ID: TCH001

Gender: Female

Department: STEM

Subject: Mathematics

Experience (Y): 12

Total Students

50

Total Teachers

5

Total Subjects

8

Avg Score

70.47

Total Department

8

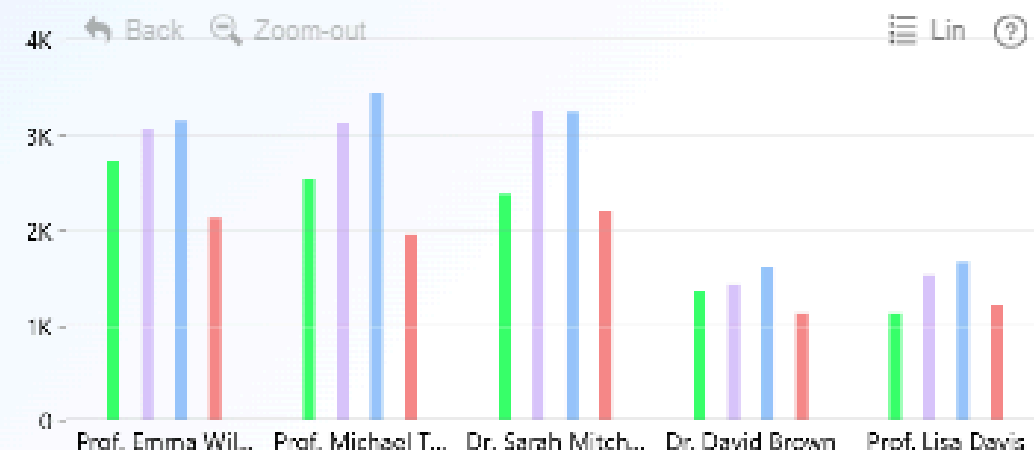
Avg Weighted Score

16.02

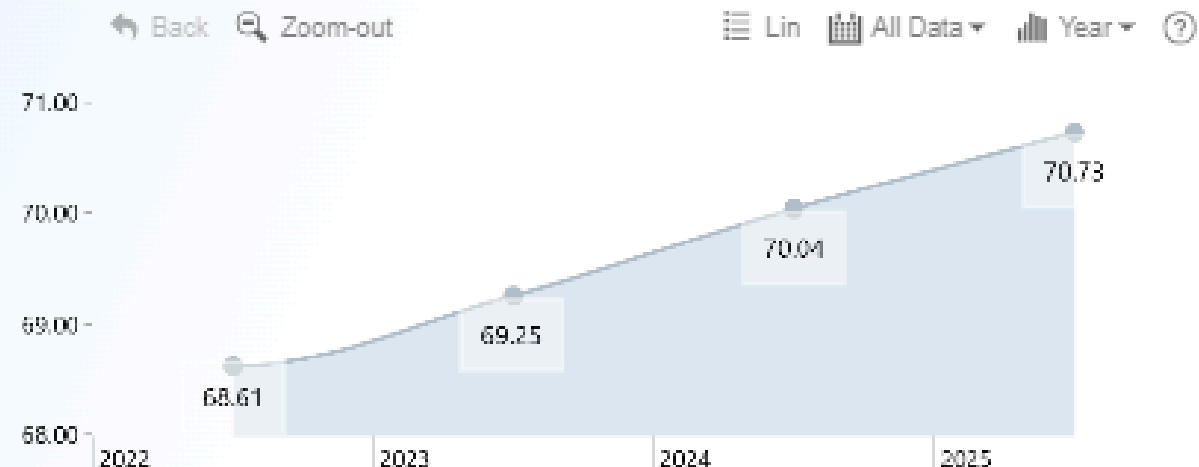
% Students Passed

80%

Student Grades by Teacher



Average Student Score by Teacher and Time



Teacher Evaluation Summary

Date	Student Name	Assessment Name	Category	Score	Performance	FinalGrade
15/07/2025	Alice Martin	Group Problem Solving	Formative	60.70	Average	C
15/07/2025	Ava Jones	Group Problem Solving	Formative	100.00	Excellent	A
15/07/2025	Ben Becker	Group Problem Solving	Formative	54.50	Weak	F
15/07/2025	Casey Anderson	Group Problem Solving	Formative	37.90	Weak	F
15/07/2025	Casey Robinson	Group Problem Solving	Formative	91.00	Excellent	A
15/07/2025	Chloe Johnson	Group Problem Solving	Formative	88.20	Excellent	A
15/07/2025	George Taylor	Group Problem Solving	Formative	68.20	Average	C
15/07/2025	Henry Jones	Group Problem Solving	Formative	48.20	Weak	F
15/07/2025	Isabella Martinez	Group Problem Solving	Formative	78.10	Good	B
15/07/2025	Ivy Roberts	Group Problem Solving	Formative	85.80	Excellent	A