

# BANK LOAN REPORT | SUMMARY

SUMMERY

PROPERTIES

Details

STATE

All

GRADE

All

PURPOSE

All

Total Loan Applications

38.6K

MTD

MOM

4.3K

6.9 %

Total Funded Amount

\$435.8M

MTD

MOM

\$54.0M

13.0 %

Total Amount Received

473.1M

MTD

MOM

58.1M

15.8 %

AVG Interest Rate

11.4 %

MTD

MOM

11.6 %

5.1 %

Avg DTI

11.9 %

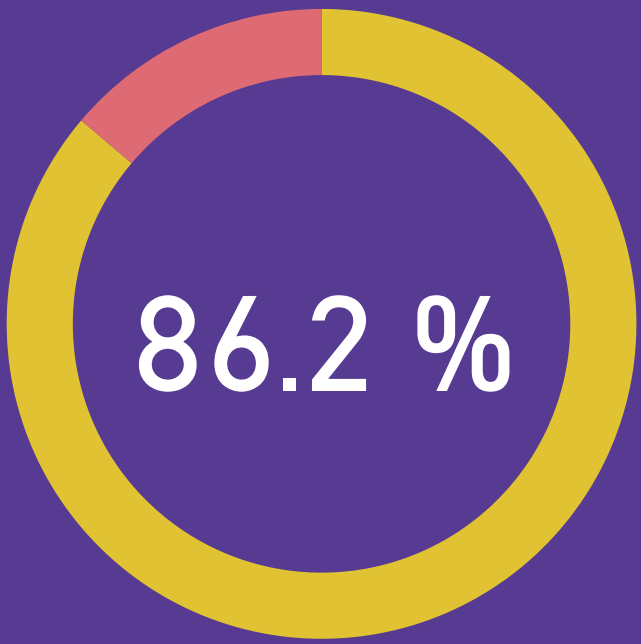
MTD

MOM

12.3 %

3.1 %

Good Loan Issued



Good Loan Recieved Amount

436M

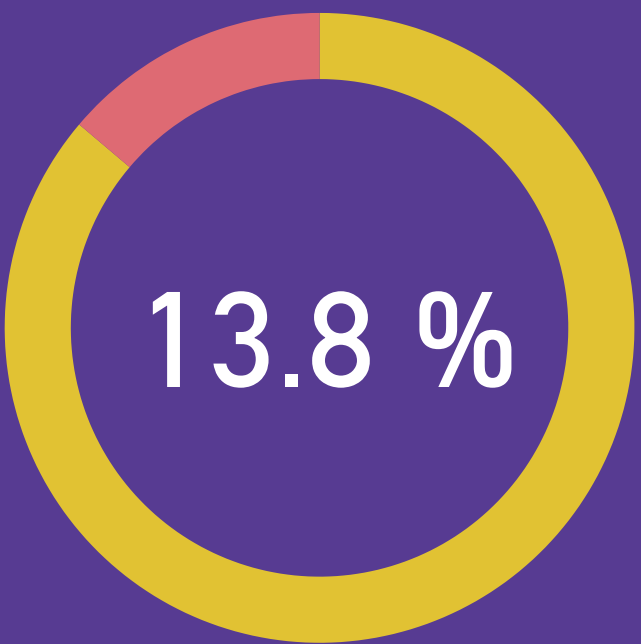
Good Loan Funded Amount

370M

Good Loan application

33K

Bad Loan Issued



Bad Loan Application

5K

Bad Loan Funded Amount

66M

Bad Loan Recieved Amount

37M

Good Loan Issued

loan_status	Total Loan Applications	Total Funded Loan	Total Amount Recieved	MTD Loan Applications	MTD Funded Amount	Avg Interest Rate	Avg DTI
Charged Off	5333	\$65,532,225	37284763	649	\$8,732,775	13.2 %	12.38 %
Current	1098	\$18,866,500	24199914	213	\$3,946,625	14.7 %	13.34 %
Fully Paid	32145	\$351,358,350	411586256	3452	\$41,302,025	11.0 %	11.79 %
Total	38576	\$435,757,075	473070933	4314	\$53,981,425	11.4 %	11.91 %

# BANK LOAN REPORT | SUMMARY

SUMMARY

PROPERTIES

Details

STATE

All



GRADE

All



Good Vs Bad Loan

All



Select Measure

Total Loan Applicat...



Total Loan Applications

38.6K

MTD

MOM

4.3K

6.9 %

Total Funded Amount

\$435.8M

MTD

MOM

\$54.0M

13.0 %

Total Amount Received

473.1M

MTD

MOM

58.1M

15.8 %

AVG Interest Rate

11.4 %

MTD

MOM

11.6 %

5.1 %

Avg DTI

11.9 %

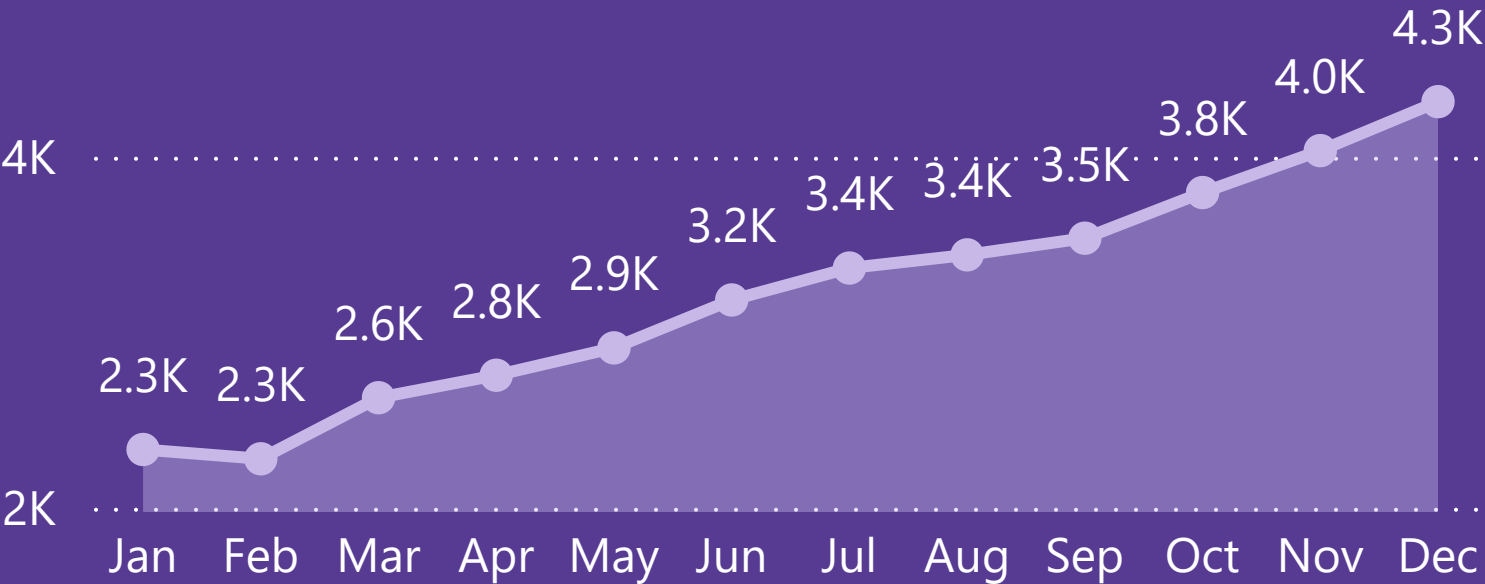
MTD

MOM

12.3 %

3.1 %

Total Loan Applications by Month



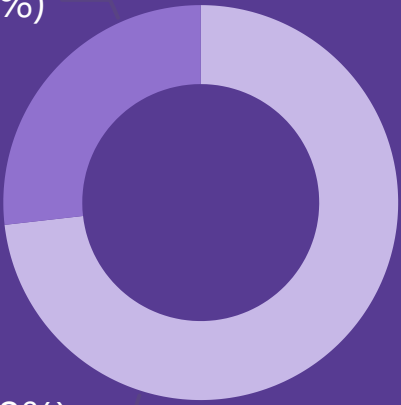
Total Loan Applications by state



Total Loan Applications by Term

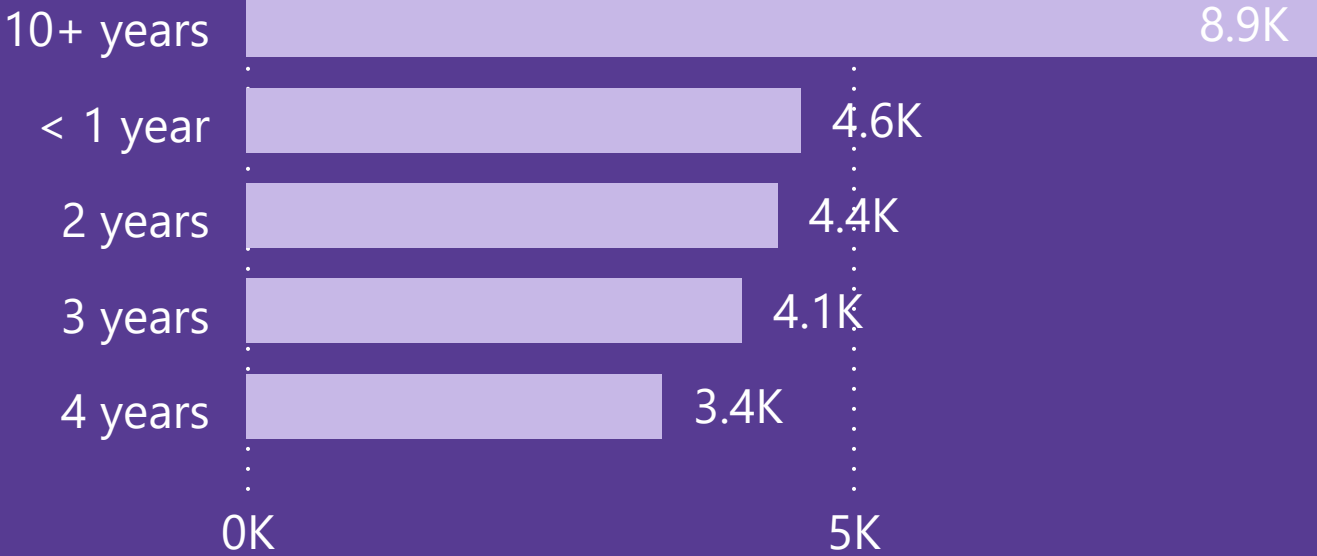
36 months 60 months

10K (26.8%)




28K (73.2%)

Total Loan Applications by Employee Length



Total Loan Applications by purpose



Total Loan Applications by Home ownership

RENT

18K

MORTGAGE

17K

# BANK LOAN REPORT | SUMMARY

SUMMERY

PROPERTIES

Details

State

All

Grade

All

Good Vs Bad Loan

All

Select Measure

Total Loan Applicat...

Total Loan Applications

38.6K

MTD

MOM

4.3K

6.9 %

Total Funded Amount

\$435.8M

MTD

MOM

\$54.0M

13.0 %

Total Amount Received

473.1M

MTD

MOM

58.1M

15.8 %

AVG Interest Rate

11.4 %

MTD

MOM

11.6 %

5.1 %

Avg DTI

11.9 %

MTD

MOM

12.3 %

3.1 %

Id	Purpose	Home Ownership	Grade	Issue date	Total Funded Loan	Sum of interest rate	Sum of installment	Total Amount Recieved
1068350	car	MORTGAGE	A	Friday, January 01, 2021	\$3,500	603	10653	3835
1072053	car	RENT	E	Friday, January 01, 2021	\$3,000	1864	10943	3939
1069243	car	RENT	C	Tuesday, January 05, 2021	\$12,000	1596	42165	3522
178977	small business	MORTGAGE	B	Friday, January 08, 2021	\$25,000	964	80247	7222
190846	home improvement	RENT	E	Friday, January 08, 2021	\$25,000	1375	85141	7662
191730	Debt consolidation	RENT	E	Friday, January 08, 2021	\$20,000	1438	68725	24741
192299	other	RENT	D	Friday, January 08, 2021	\$16,000	128	53757	19362
192311	Debt consolidation	RENT	B	Friday, January 08, 2021	\$10,000	964	32099	10995
192616	Debt consolidation	MORTGAGE	B	Friday, January 08, 2021	\$12,000	996	38699	13865
193452	small business	RENT	A	Friday, January 08, 2021	\$10,000	838	31512	11344
193586	major purchase	RENT	C	Friday, January 08, 2021	\$9,000	1059	29291	10545
193630	Debt consolidation	RENT	A	Friday, January 08, 2021	\$4,000	807	12548	4443
194565	Debt consolidation	RENT	B	Friday, January 08, 2021	\$12,000	933	38345	13801
194762	Debt consolidation	RENT	E	Friday, January 08, 2021	\$15,450	1343	52378	17924
195618	other	MORTGAGE	D	Friday, January 08, 2021	\$6,000	1217	19978	7104
195655	Debt consolidation	OWN	B	Friday, January 08, 2021	\$18,000	933	57517	20706
196027	Debt consolidation	RENT	B	Friday, January 08, 2021	\$3,000	901	9542	3433
196148	Debt consolidation	RENT	B	Friday, January 08, 2021	\$15,000	901	47707	17164
196380	car	RENT	A	Friday, January 08, 2021	\$11,000	807	34506	12247
196428	other	RENT	C	Friday, January 08, 2021	\$4,725	1122	15519	3793
196521	home improvement	RENT	B	Friday, January 08, 2021	\$20,000	996	64497	21710