



ADMINISTRATIVE SETUP OF BET@ COSTRUCTION

BAORD OF DIRECTORS

CHIEF EXECUTIVE OFFICER



ASONGNA GIDEON ESOH

TECHNICAL DIRECTOR




ASONGNA GIDEON ESOH

CHIEF ACCOUNTANT



CHE MARIE LESLIAN BIH

CHIEF ELECTRICIAN



CHENWI NULBERT

CHIEF CIVIL ENGINEER



DIANGHA MALCOM

MECHANICAL ENGINEER



ROSE CHUBA

CHIEF ARCHITECT



FONJO DESMOND

ACOUSTICAL ENGINEER



AMBE BOLDWIN

SAFETY MANAGER



ELIOT FON NKWENTI

FINANCIAL SECTARY



MRS SHERIFA

ELECTRICAL ENGINEER



BENDICT BANYE

GEOTECHNICAL ENGINEER



CHE AZINWI NEBA

CHIEF SURVEYOR



MULUH BRANDON

HIGHWAY ENGINEER



SOKAMTE NEBRASKA

STRUCTURAL ENGINEER



TANUE TAMACHAMBI BLESS

MECHANICAL ENGINEER



NKWETISAMA FARIDA

QUALITY CONTROL ENGINEER



NGWA EMMANUEL SUH

ELECTRICAL ENGINEER



PEN CHANTAL NEH

GEOTECHNICIAN



LEMNSA CHRISPINA

SURVEYOR



FOPENANU JERCY

STRUCTURAL ENGINEER



NEBA RODRIQUE

CHIEF CIVIL TECHNICIAN




MR EDWIN

CHIEF IRON BENDER




ALUSOMBOM YANICK

INTERIOR DESIGNER



RUQAYATU HABU

ARCHITECT



AKUMA SOLOMARK

ARCHITECT



NGWA EMLINE

ARCHITECT



SUH VHIEWDICK

INTERIOR DESIGNER



FEKEH BORIS

WASTE MANAGEMENT AND BIOGAS ENGINEER



AMBE LAURYN-HILL