

Survey Overview

Quick Overview dashboard of all Surveys

Survey Overview

Surveys

11

Collectors

11

Responses

2.02K

Partial Responses

0

Avg Time Taken (mins)

12.52

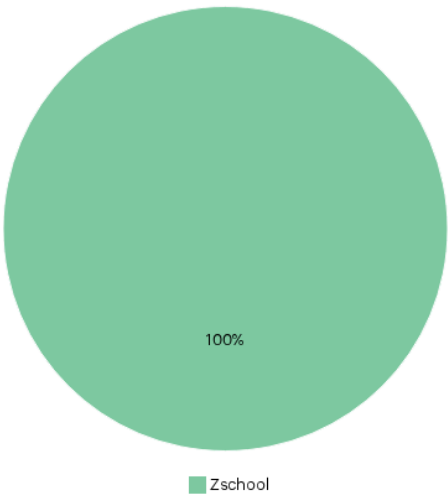
Survey Completion Rate

100.00%

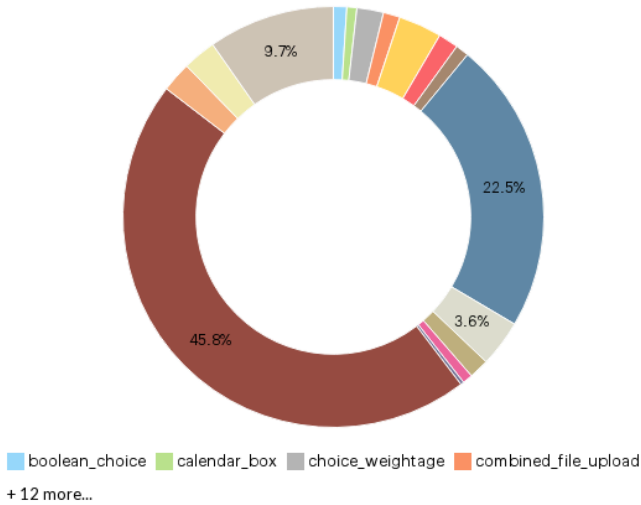
Survey Summary

Survey	Survey Created Date	Pages	Questions	Respondents	Survey Completion Rate	Avg Time taken to complete (mins)
AI Ethics - Advisor Survey	Jun 20, 2025	1	8	16	<div></div> 100.0%	194.99
Chief Advisor Meeting Follow-up Survey	Mar 25, 2025	1	8	8	<div></div> 100.0%	2.09
Conference Materials Order Form	Apr 29, 2025	1	13	11	<div></div> 100.0%	2.78
Course Reviewer Worksheet	Apr 03, 2025	1	55	104	<div></div> 100.0%	48.97
	Jun 30, 2025	1	50	96	<div></div> 100.0%	92.35
Post-Conference Staff Feedback Survey	Aug 18, 2025	1	21	32	<div></div> 100.0%	51.69
University Advisor Application	Oct 17, 2024	1	8	190	<div></div> 100.0%	14.39
University Advisory Board Opportunity	Dec 02, 2024	1	3	1286	<div></div> 100.0%	1.93
Women in Leadership PILLARS Assessment	Jun 04, 2025	1	102	60	<div></div> 100.0%	9.91
	Aug 14, 2025	1	66	4	<div></div> 100.0%	0.73
	Aug 27, 2025	1	57	218	<div></div> 100.0%	3.50

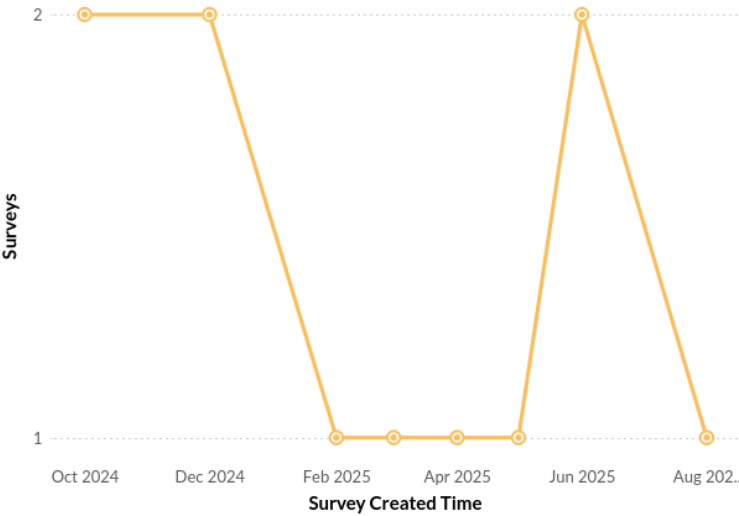
Surveys by Department



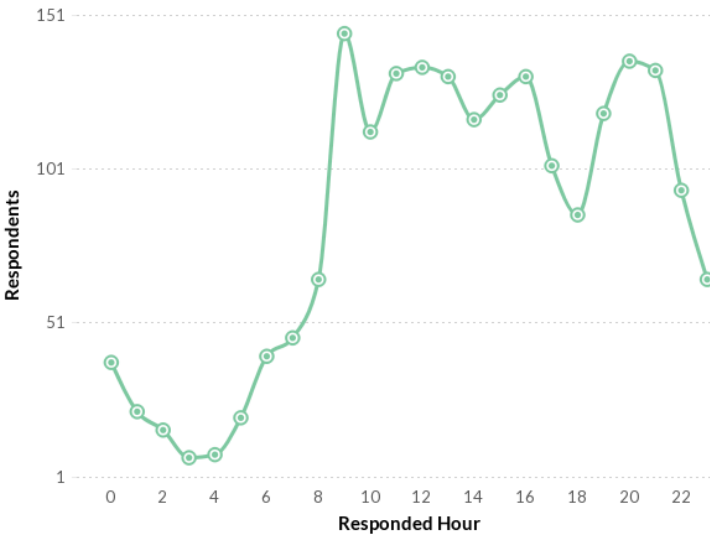
Question Type Distribution



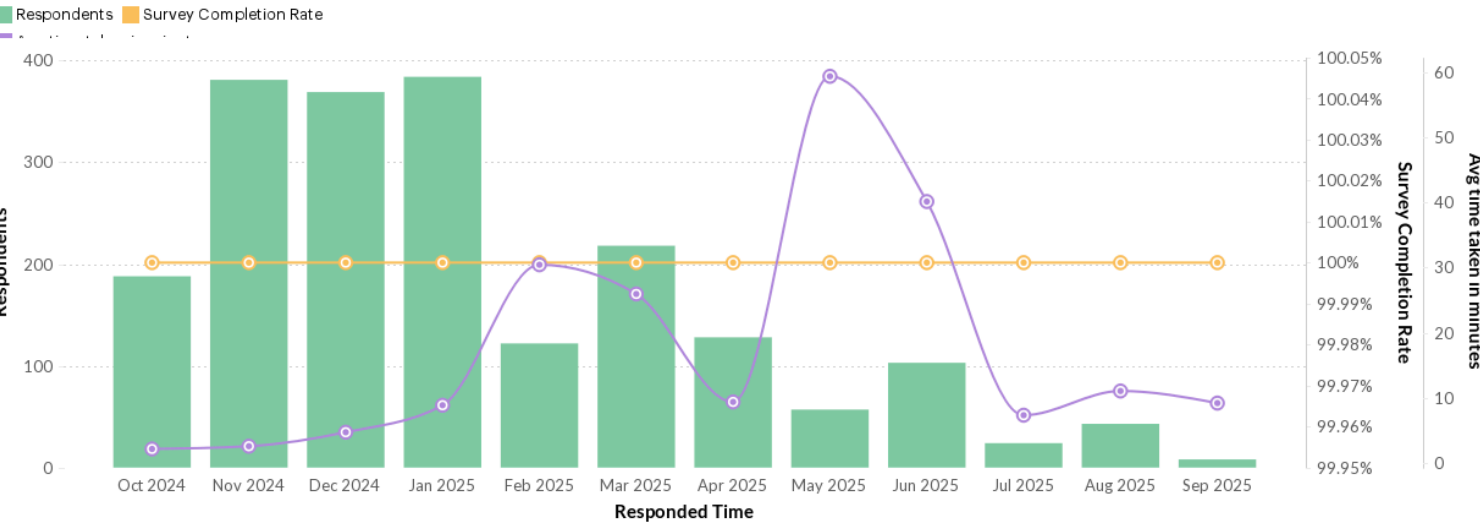
Survey Creation Trend



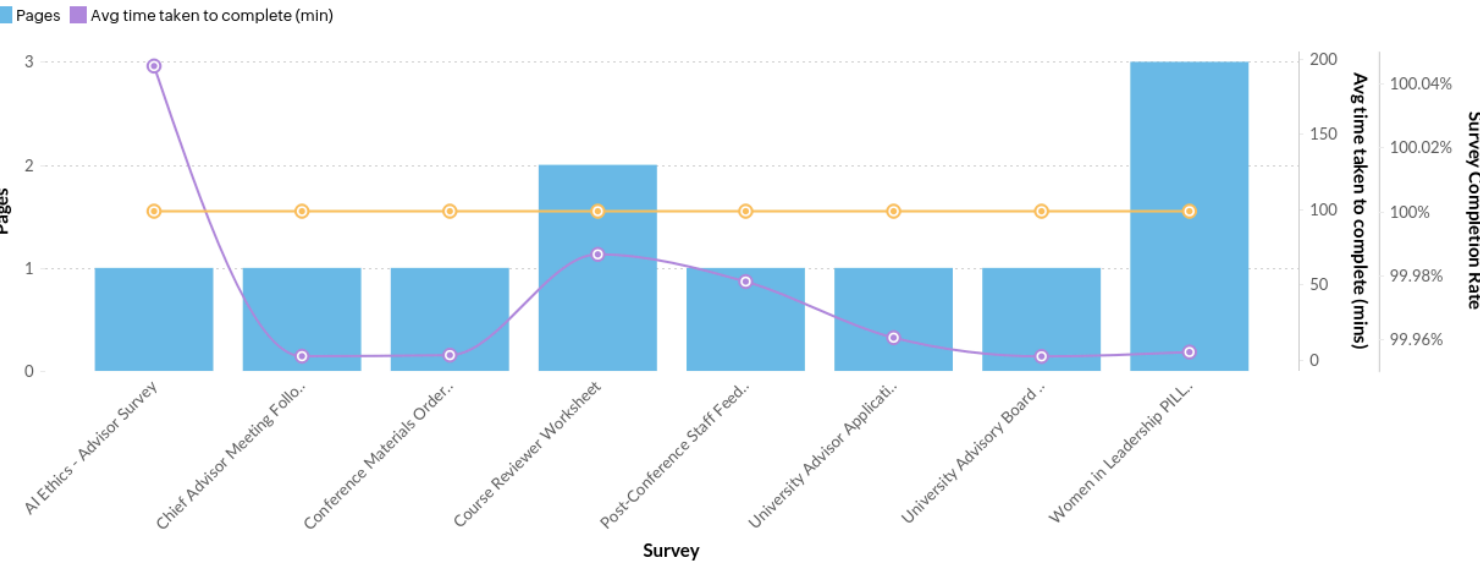
Survey Response Density



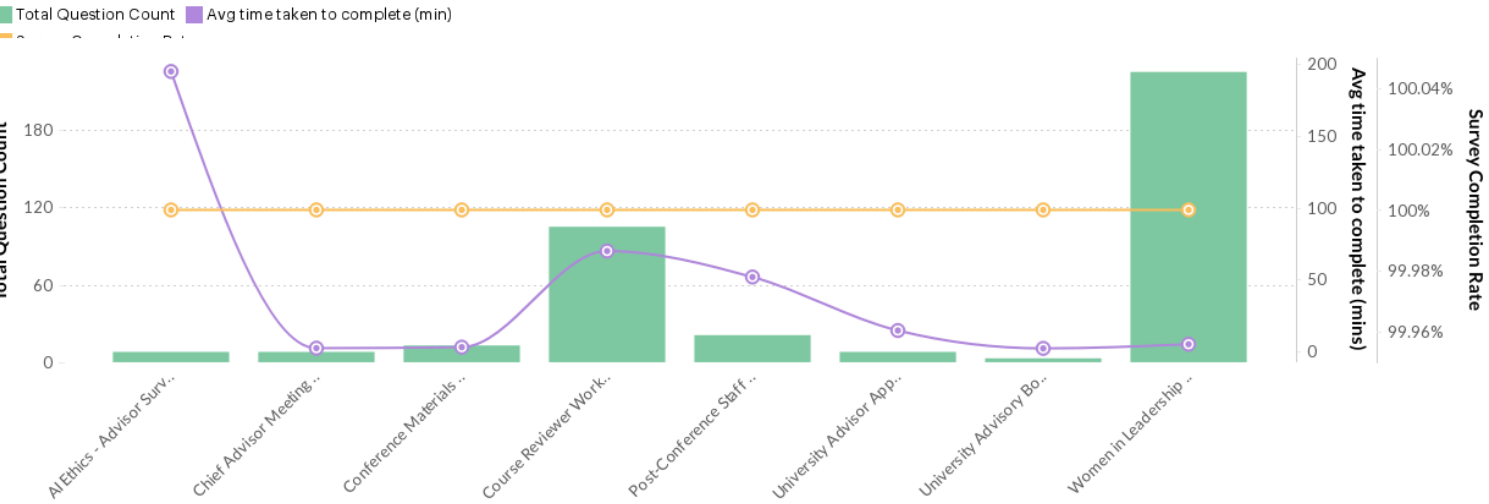
Respondents Over Time



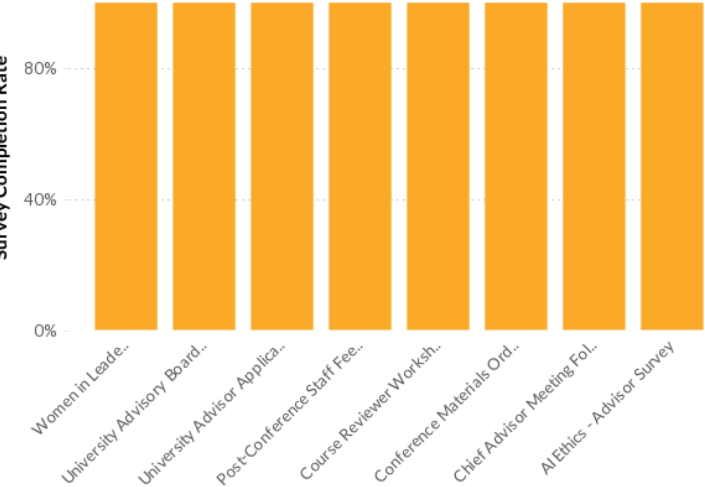
Pages count vs Completion Rate by Survey



Questions count vs Completion Rate by Survey



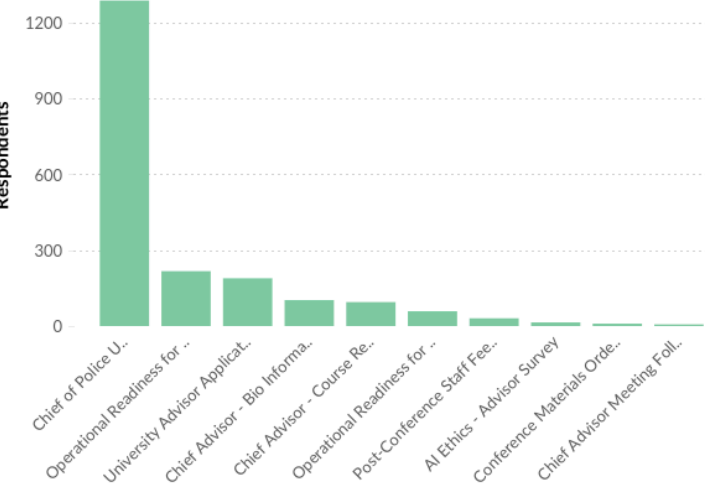
Top 10 Surveys by Completion Rate



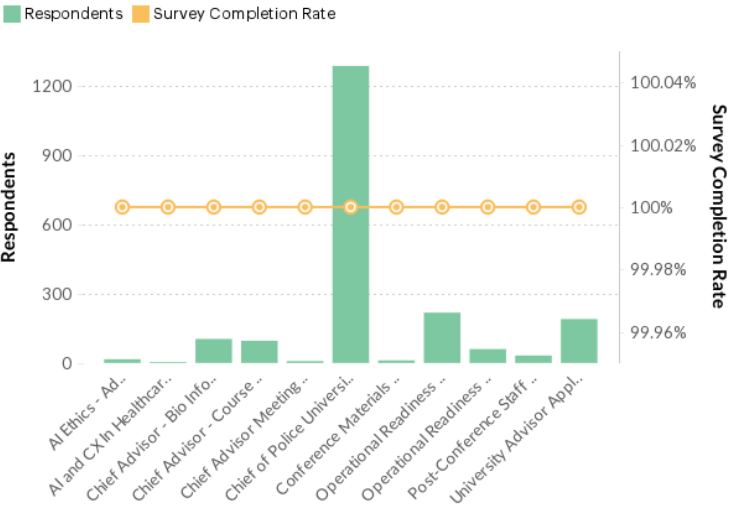
Top 10 Surveys by Respondents

Survey	Respondents
University Advisory Board Opportunity	1286
Women in Leadership PILLARS Assessment	282
Course Reviewer Worksheet	200
University Advisor Application	190
Post-Conference Staff Feedback Survey	32
AI Ethics - Advisor Survey	16
Conference Materials Order Form	11
Chief Advisor Meeting Follow-up Survey	8
Grand Count	2025

Top 10 Collectors by Respondents



Respondents by Collectors



Respondents and Avg Time Taken to Complete by Surveys

