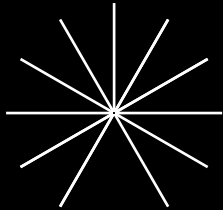
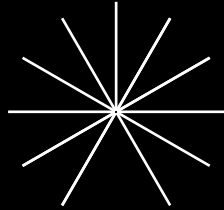


CEM 3340 VCO

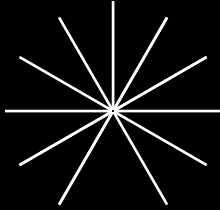
Coarse



Fine



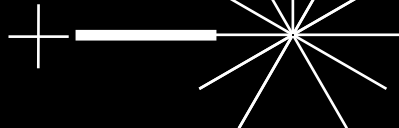
Initial PWM



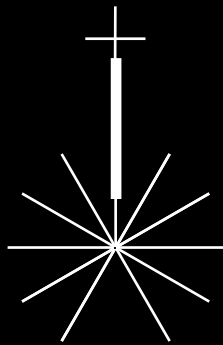
1 V/Octave



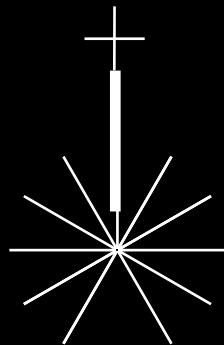
PWM CV



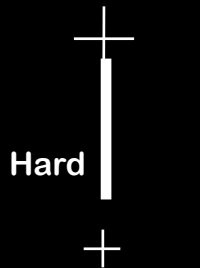
Lin FM



Exp FM

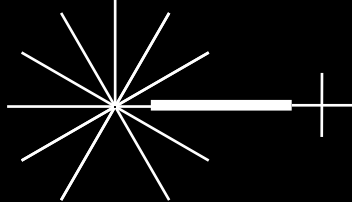


Sync



Soft

Pulse/Sub



Harm		
Polarity	5	Octave
-	5	-1
+	8	-2

Triangle



Saw



Sine



Thomas Henry VCO Maximus
John Ellinger, July 2017