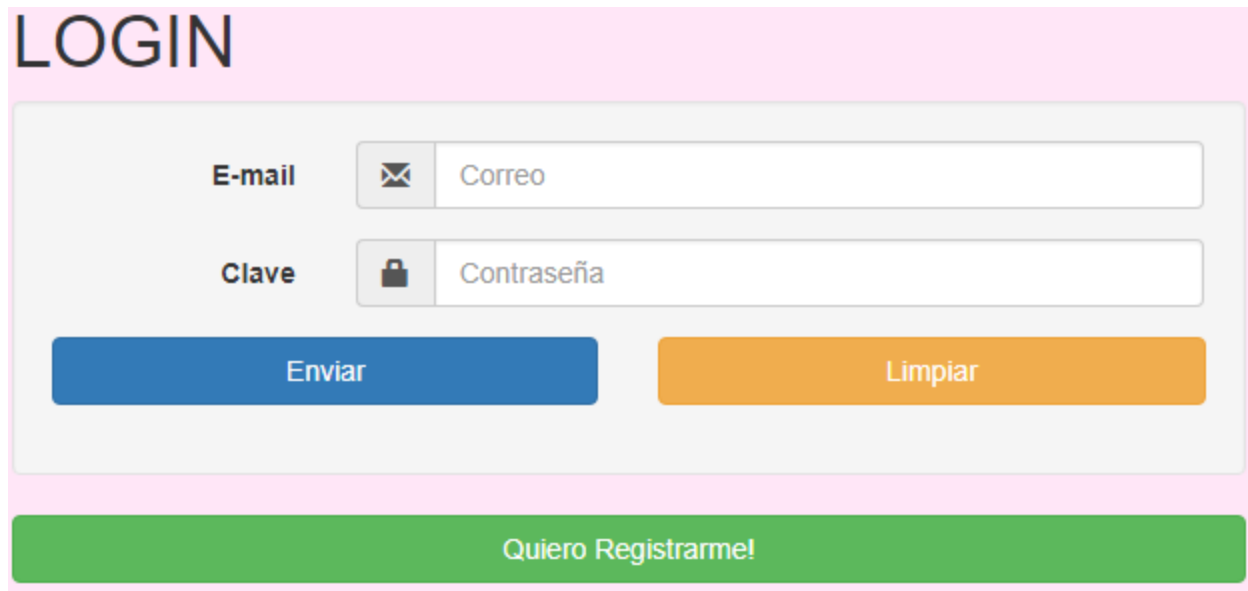


Parte 04

Tanto el *login.html* como *registro.html*, tendrán comportamientos responsive de acuerdo a las siguientes imágenes:



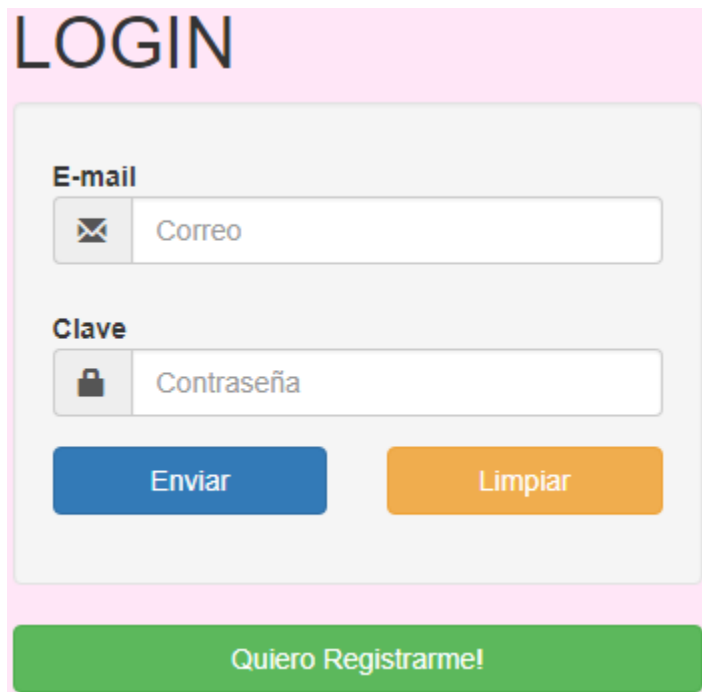
LOGIN

E-mail

Clave

This image shows a login form for a PC screen. It has a pink header with the word "LOGIN" in large, bold, black letters. Below the header is a light gray box containing the form fields. There are two input fields: "E-mail" with a placeholder "Correo" and "Clave" (password) with a placeholder "Contraseña". Each field has a small icon (an envelope for email and a padlock for password) to its left. Below the input fields are two buttons: a blue "Enviar" button and an orange "Limpiar" button. At the bottom of the form is a green button that says "Quiero Registrarme!".

Tamaño PC.



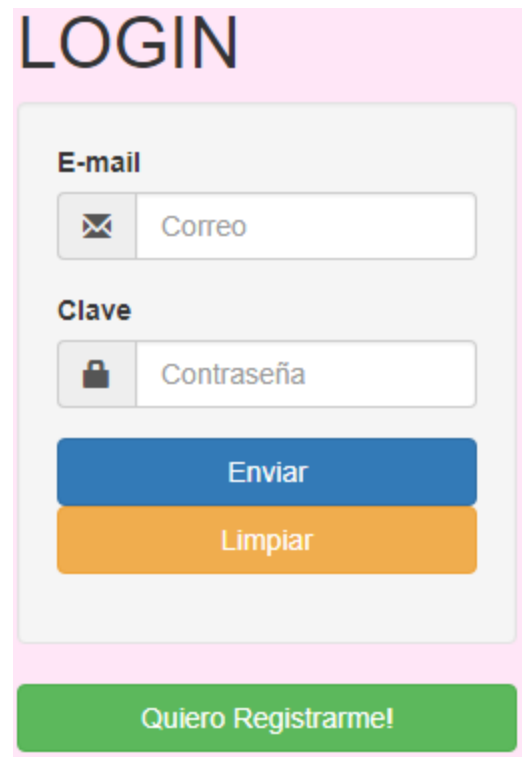
LOGIN

E-mail

Clave

This image shows a login form for a tablet screen. The layout is similar to the PC version, but the "Enviar" and "Limpiar" buttons are now stacked vertically instead of side-by-side. The "Quiero Registrarme!" button remains at the bottom.

Tamaño Tablet.



LOGIN


E-mail

Clave

This image shows a login form for a cellular screen. The layout is similar to the tablet version, but the "Enviar" and "Limpiar" buttons are now stacked vertically. The "Quiero Registrarme!" button remains at the bottom.

Tamaño celular.

REGISTRO

E-mail	<input type="text" value="E-mail"/>
Nombre	<input type="text" value="Nombre"/>
Perfil	<input type="text" value="Empleado"/>
Foto	<input type="text" value="Seleccionar archivo"/> <input type="text" value="Nin...ado"/>
Pre View	
Clave	<input type="text" value="Clave"/>
Confirmar	<input type="text" value="Repita la clave"/>
<input type="button" value="Enviar"/> <input type="button" value="Limpiar"/>	

Tamaño PC.

REGISTRO

E-mail


Nombre

Perfil

Foto

 Ning...ado

Pre View



Clave

Confirmar

Enviar

Limpiar

REGISTRO


E-mail

Nombre

Perfil

Foto

Pre View



Clave

Confirmar

Enviar

Limpiar

Tamaño Tablet.

Tamaño celular.