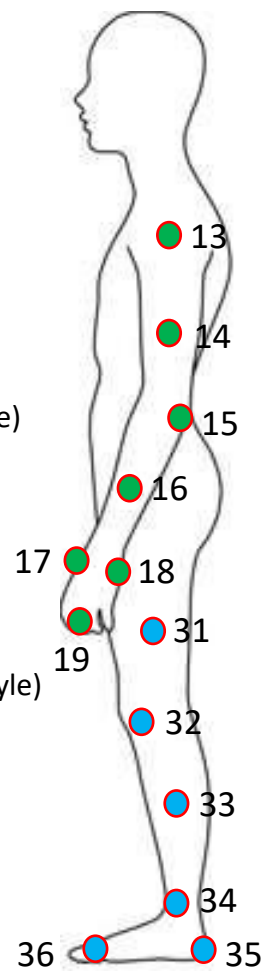
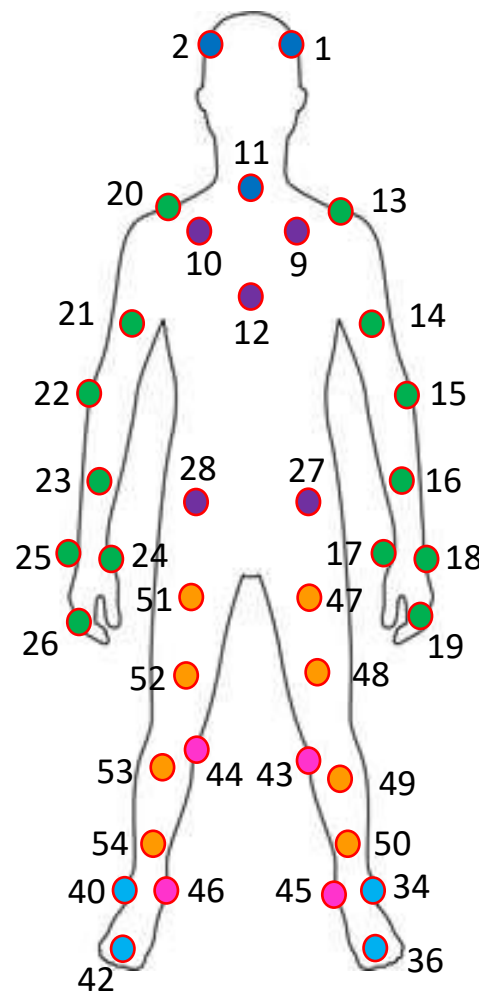


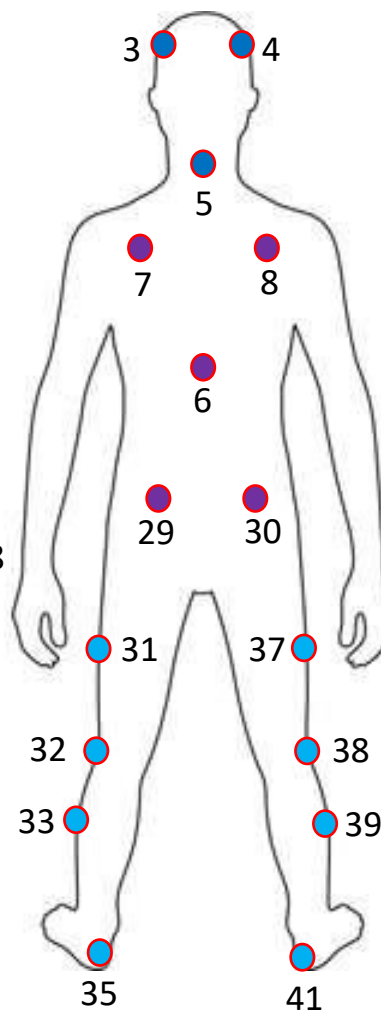
1. LFHD - left forehead
2. RFHD - right forehead
3. LBHD - left back side head
4. RBHD - right back side head
5. C7 - cervical vertebra 7
6. T10 - thoracic vertebra (T11)
7. LTSC - left scapula
8. RBAK - right scapula
9. LTCL - left clavicle
10. RTCL - right clavicle
11. CLAV - clavicle (Incisure iugularis)
12. STRN - sternum (porx. Xiphoideus)
13. LSHO - left shoulder (acromion)
14. LUPA - left upper arm
15. LELB - left elbow (lateral humeral condyle)
16. LFRM - left forearm
17. LWRA - left wrist thumb side
18. LWRB - left wrist B
19. LFIN - left finger (metacarpus 3)
20. RSHO - right shoulder (acromion)
21. RUPA - right upper arm
22. RELB - right elbow (lateral humeral condyle)
23. RFRM - right forearm
24. RWRA - right wrist thumb side
25. RWRB - right wrist B
26. RFIN - right finger (metacarpus 3)



lateral



anterior



posterior

27. LASI - left anterior superior iliac (SIAS)
28. RASI - right anterior superior iliac (SIAS)
29. LPSI - left posterior superior iliac (SIPS)
30. RPSI - right posterior superior iliac (SIPS)
31. LTHI - left thigh (length trochanter maleollus)
32. LKNE - left knee (condylus lateralis)
33. LTIB - left tibia (length trochanter maleollus)
34. LANK - left ankle (maleollus)
35. LHEE - left heel (sam high as metatarsus)
36. LTOE - left toe (metatarsus 2)
37. RTHI - right thigh (length trochanter maleollus)
38. RKNE - right knee (condylus lateralis)
39. RTIB - right tibia (length trochanter maleollus)
40. RANK - right ankle (maleollus)
41. RHEE - right heel (sam high as metatarsus)
42. RTOE - right toe (metatarsus 2)
43. LKNM - left knee medial
44. RKNM - right knee medial
45. LMED - left ankle medial
46. RMED - right ankle medial
47. LTHAP - left upper thigh anterior
48. LTAD - left lower thigh anterior
49. LTIAP - left upper tibia
50. LTIAD - left lower tibia
51. RTHAP - right upper thigh anterior
52. RTAD - right lower thigh anterior
53. RTIAP - right upper tibia
54. RTIAD - right lower tibia