

Home

Loan Analysis

Deposit Analysis

Summary

Joining Year

2012

2013

2014

2015

2016

2017

2018

2019

2020

2021



Total Client

2.94K



Total Loan

\$4.38bn



Total Deposit

\$3.77bn



Total CC Amount

\$13.84M



Saving Amount

\$864.97M



Total Income

\$513.92M



Gender

Female

Male

Banking Dashboard

[Home](#)[Loan Analysis](#)[Deposit Analysis](#)[Summary](#)

Joining Year

[2012](#)[2013](#)[2014](#)[2015](#)[2016](#)[2017](#)[2018](#)[2019](#)[2020](#)[2021](#)

Banking Relationship

[Commercial](#)[Institutional](#)[Private Bank](#)[Retail](#)

Gender

[Female](#)[Male](#)

Institutional Advisor

[All](#)

Bank Loan

1.77bn

Total Loan

\$4.38bn

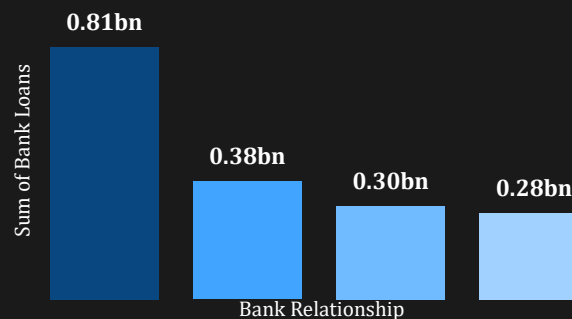
Business Lending

2.60bn


CC Balance

9.53M

Bank Loans by BR



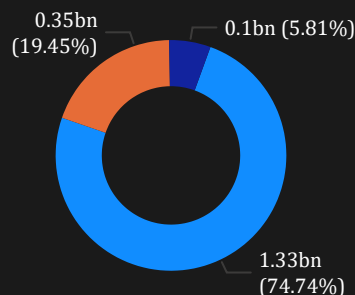
Sum of Bank Loans by Occupation



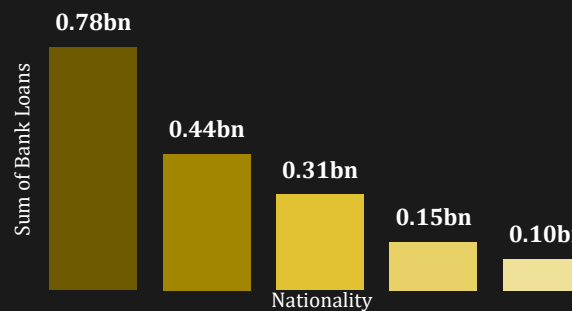
Bank Loans by Income Band

Income Band

- High
- Med
- Low



Bank Loans by Nationality



[Home](#)[Loan Analysis](#)[Deposit Analysis](#)[Summary](#)

Joining Year

[2012](#)[2013](#)[2014](#)[2015](#)[2016](#)[2017](#)[2018](#)[2019](#)[2020](#)[2021](#)

Banking Relationship

[Commercial](#)[Institutional](#)[Private Bank](#)[Retail](#)

Gender

[Female](#)[Male](#)

Institutional Advisor

[All](#)

Total Deposit

\$3.77bn

Bank Deposit

2.01bn

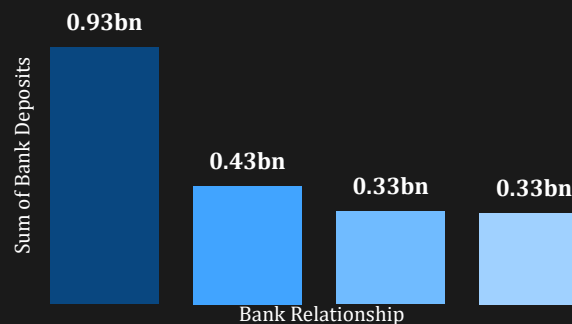
Saving Acnt Amnt

698.73M

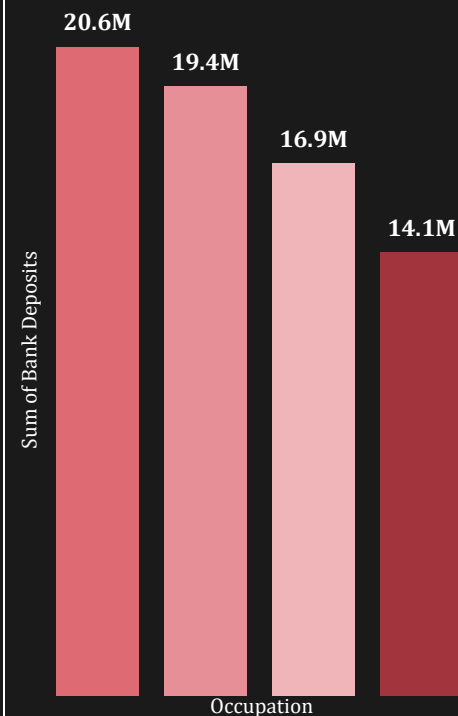
Checking Act Amt

963.28M

Bank Deposit by BR



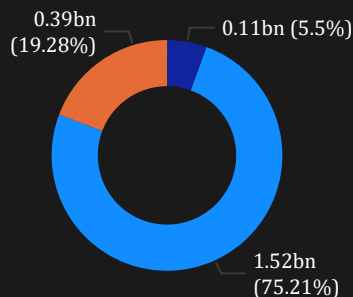
Bank Deposit by Occupation



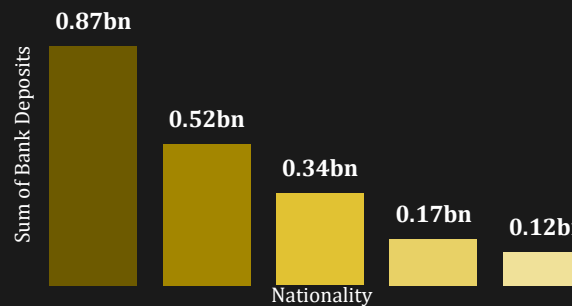
Bank Deposit by Income Band

Income Band

- High
- Med
- Low



Bank Deposit by Nationality



[Home](#)[Loan Analysis](#)[Deposit Analysis](#)[Summary](#)

Joining Year

2012

2013

2014

2015

2016

2017

2018


2019

2020

2021

Total Client

2.94K



Total Loan

\$4.38bn



Total Deposit

\$3.77bn



Total CC Amount

\$13.84M



Saving Amount

\$864.97M



Total Income

\$513.92M



Business Lending

2.60bn



Foreign Currency Account

89.65M



Checking Accounts

963.28M

