

Dashboard

Details

# Sales Dashboard - Monthly

Year, Month

Multiple selections

80.79K

Sum of Sales

7,276

Sum of Profit

17.2%

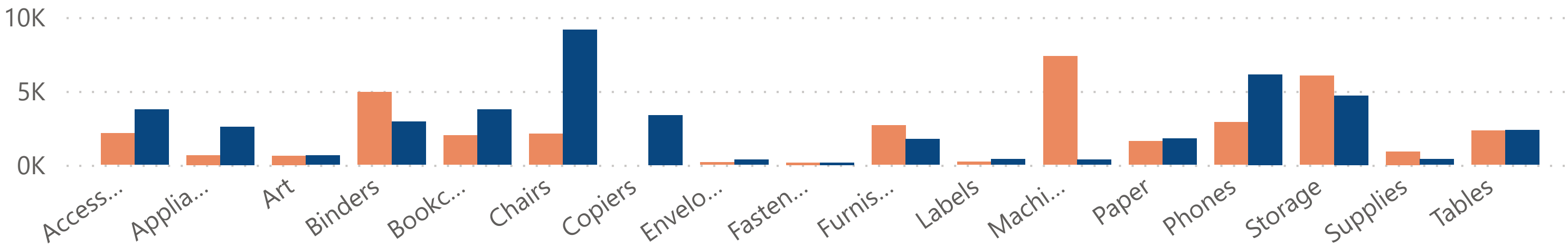
Average of Discount

1620

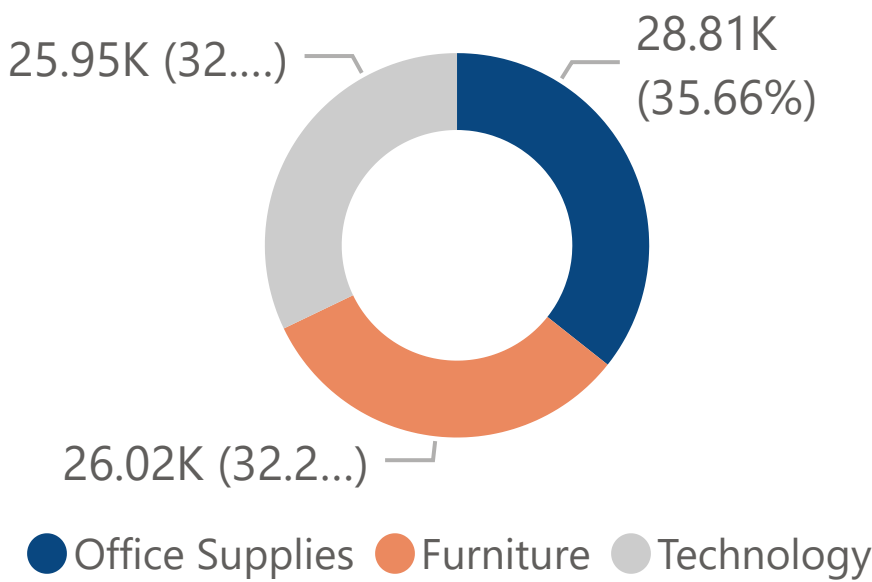
Sum of Quantity

Sum of Sales by Sub-Category and Month

Month April May

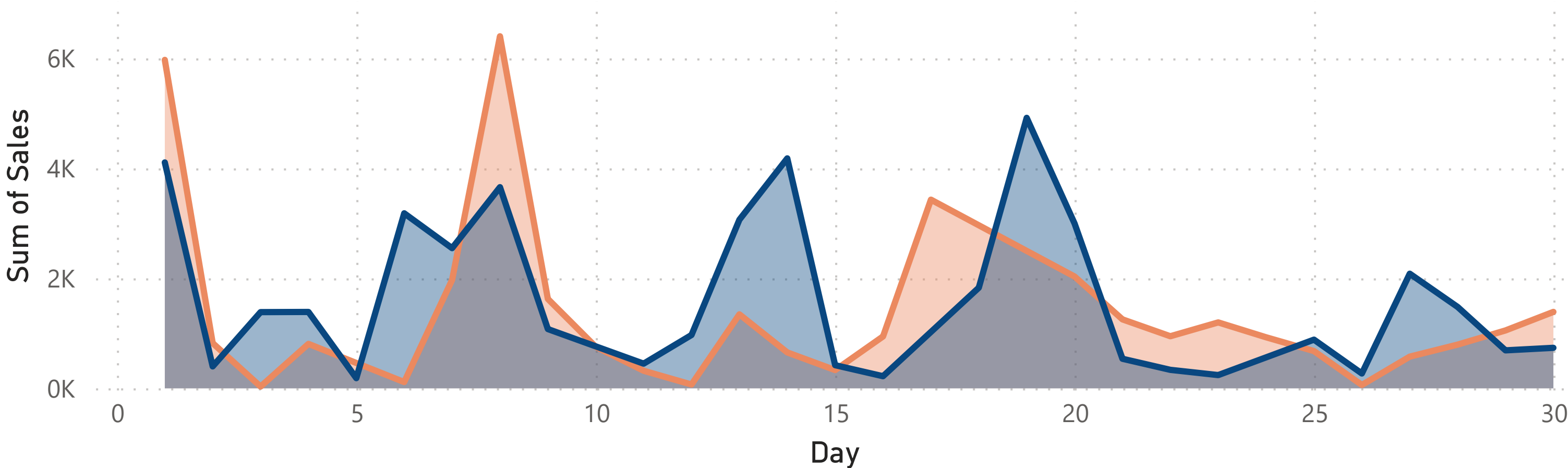


Sum of Sales by Category



Sum of Sales by Day and Month

Month April May



Customer Name	Sum of Sales
Brian Moss	2,229.20
Caroline Jumper	3,740.50
Christopher Schild	1,735.90
Denise Monton	2,747.30
Karen Ferguson	2,633.60
Nick Crebassa	5,282.70
Penelope Sewall	3,377.00
Rick Wilson	2,049.50
Shahid Collister	2,361.50
Sharelle Roach	2,613.30
Total	28,770.50