

\$23 955
Profit

5615
Quantity

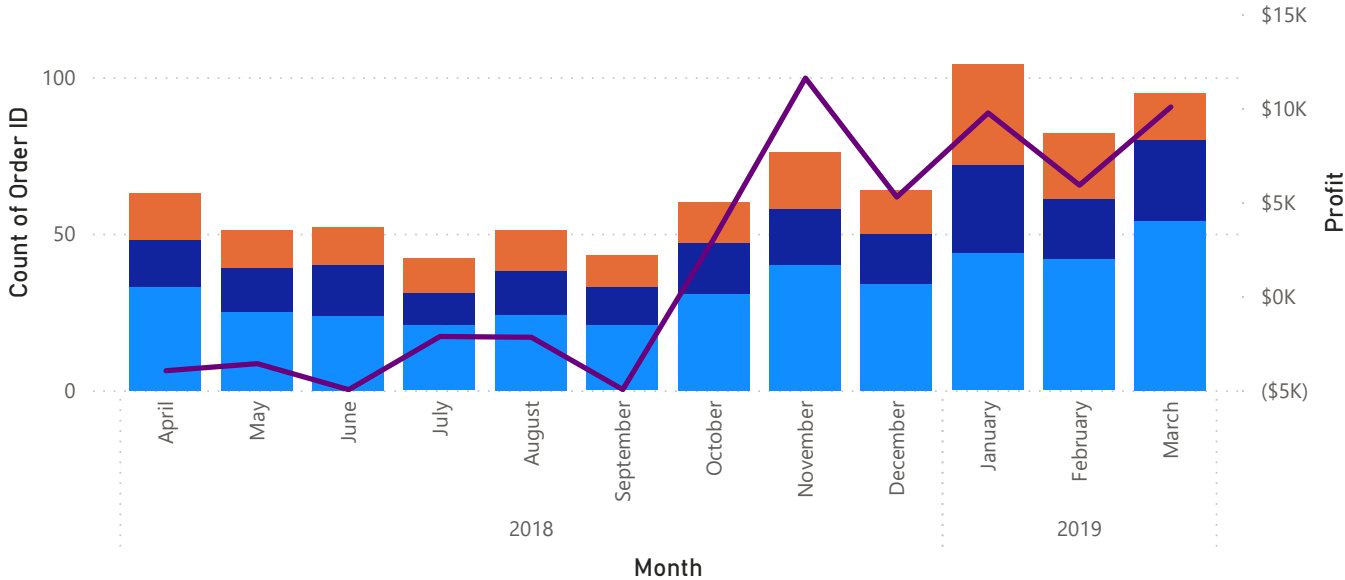
500
of Orders

2018-04-01

2019-03-31

Orders vs. Profit by Category

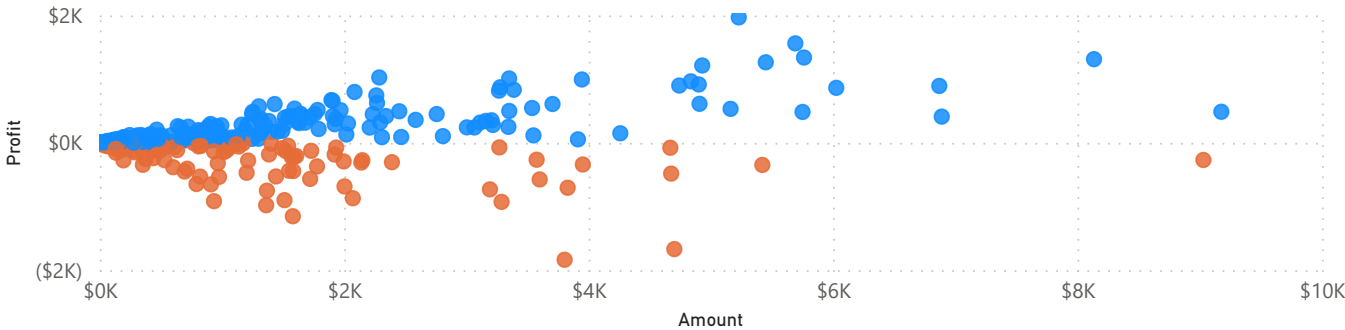
Category Clothing Electronics Furniture Profit



Profit by Sub Category

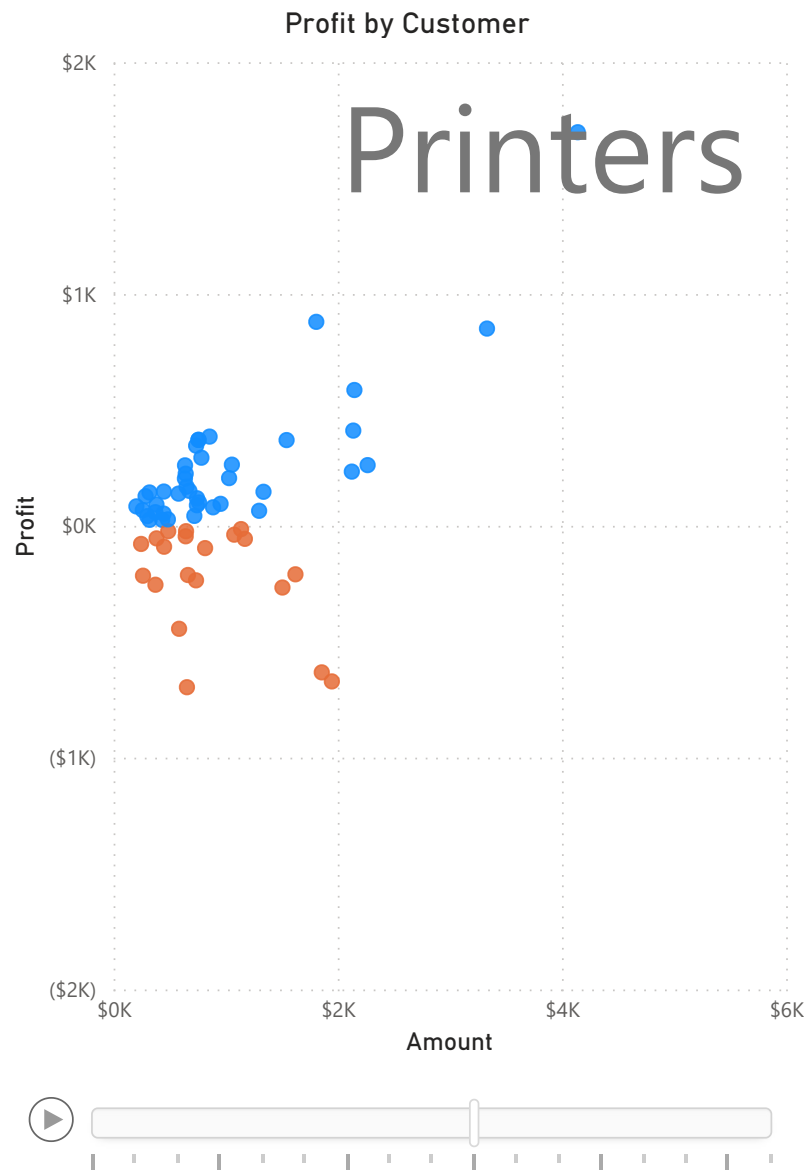
Sub-Category	Clothing	Electronics	Furniture	Total
Accessories		\$3 559		\$3 559
Bookcases			\$4 888	\$4 888
Chairs			\$577	\$577
Electronic Games		(\$1 236)		(\$1 236)
Furnishings			\$844	\$844
Hankerchief	\$2 098			\$2 098
Kurti	\$181			\$181
Leggings	\$260			\$260
Phones		\$2 207		\$2 207
Printers		\$5 964		\$5 964
Saree	\$352			\$352
Shirt	\$1 131			\$1 131
Skirt	\$235			\$235
Stole	\$2 559			\$2 559
Tables			(\$4 011)	(\$4 011)
Trousers	\$2 847			\$2 847
T-shirt	\$1 500			\$1 500
Total	\$11 163	\$10 494	\$2 298	\$23 955

Profit by Customer



Amount and Profit by State

Madhya Pradesh	Delhi	Pun...	Ka...	W...	Ke...
	Uttar Pradesh				
Maharashtra		Andhra ...	Jam...	Ha...	
	Rajasthan	Bihar	Him...	Ta...	
	Gujarat	Nagaland	Goa	Si...	



Key influencers Top segments

What influences Amount to ?

