

Customer Names	total sales	total cost
Medline	\$4,081,486	\$2,574,816
Pure Group	\$3,821,593	\$2,419,075
OUR Ltd	\$3,676,035	\$2,277,666
Eminence Corp	\$3,643,427	\$2,310,490
Apotheca, Ltd	\$3,608,493	\$2,270,726
Apollo Ltd	\$3,600,359	\$2,207,952
OHTA'S Corp	\$3,533,801	\$2,178,284
Ole Group	\$3,462,882	\$2,235,526
Victory Ltd	\$3,407,814	\$2,144,092
Ohio	\$3,347,682	\$2,029,329
Linde	\$3,314,611	\$2,028,052
ETUDE Ltd	\$3,288,018	\$1,973,285
Ei	\$3,273,654	\$2,012,117
Nipro	\$3,216,771	\$2,029,339
Prasco Group	\$3,215,933	\$1,984,497
Elorac, Corp	\$3,209,957	\$2,064,194
Fenwal, Corp	\$3,201,253	\$2,005,651
Sundial	\$3,195,779	\$1,985,897
O.E. Ltd	\$3,188,148	\$1,986,354
21st Ltd	\$3,170,112	\$2,101,790
Weimei Corp	\$3,164,785	\$1,951,824
E. Ltd	\$3,158,192	\$2,019,699
Rochester Ltd	\$3,039,904	\$1,824,795
Exact-Rx, Corp	\$3,033,271	\$1,888,891
Llorens Ltd	\$3,003,623	\$1,826,085
Qualitest	\$3,002,498	\$1,955,126
Trigen	\$2,994,230	\$1,889,421
Procter Corp	\$2,974,210	\$1,817,077
Bare	\$2,973,574	\$1,912,108
Burt's Corp	\$2,954,888	\$1,878,592
Select	\$2,940,771	\$1,867,996
U.S. Ltd	\$2,938,131	\$1,858,283
Capweld	\$2,907,157	\$1,814,675
AuroMedics Corp	\$2,881,067	\$1,797,349
Total	\$154,573,141	\$96,783,998

profit

Transactions

Total customers

Product Name

☐ (Blank)

☐ Assitus

☐ Brimmer

☐ Carvetures

☐ Channels

☐ Denycons

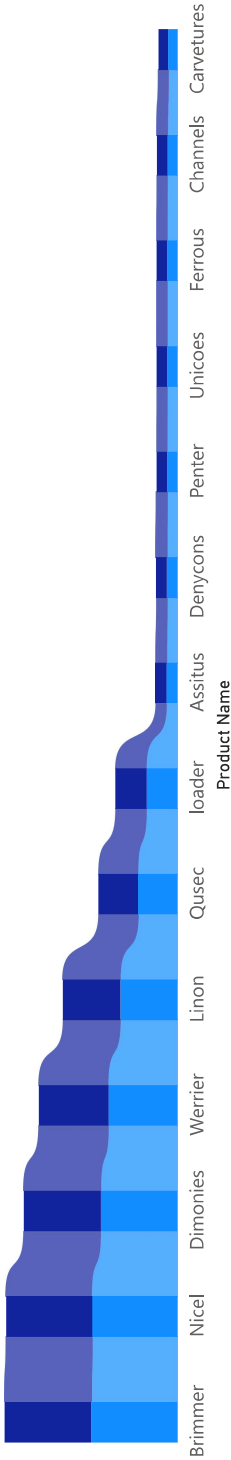
\$58M

7991

50

LY sales and total sales by Product Name

LY sales total sales



total sales by Product Name

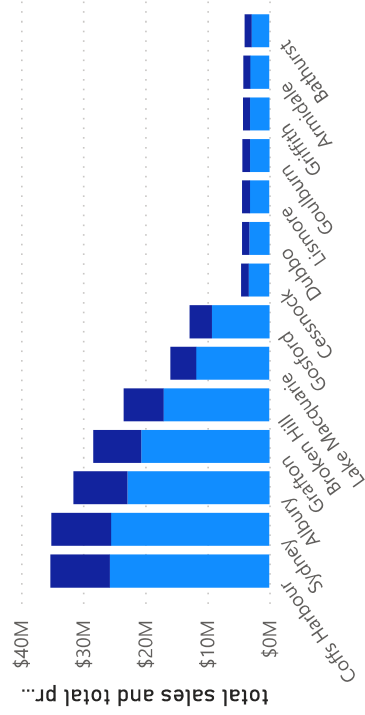
Product Name

- Brimmer
- Nicel
- Dimonies
- Werrier
- Linon
- Qusec
- loader
- Assitus
- Denycons



total sales and total profit by City

total sales total profit

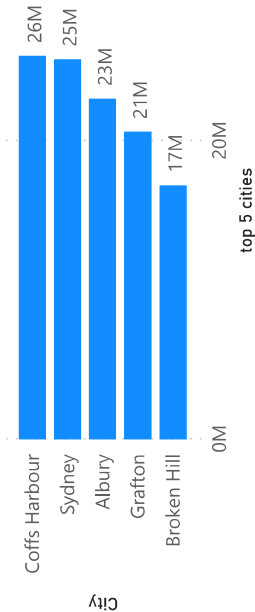


City

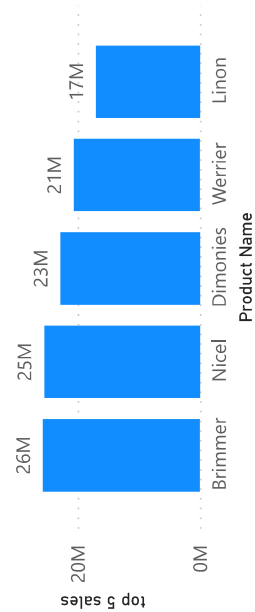
top 5 sales by customers

Customer Names	top 5 customers sales
Medline	4,081,485.90
Pure Group	3,821,592.90
OUR Ltd	3,676,035.40
Eminence Corp	3,643,426.50
Apotheca, Ltd	3,608,492.70
Total	18,831,033.40

top 5 sales by cities



top 5 sales by Product Name



profit percentage by year

