

F

E

D

C

B

A

4

3

2

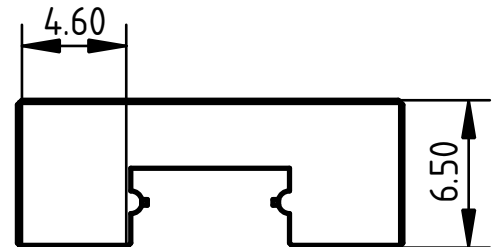
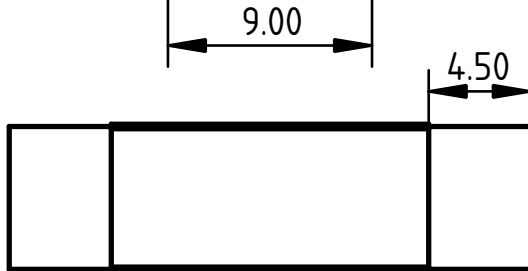
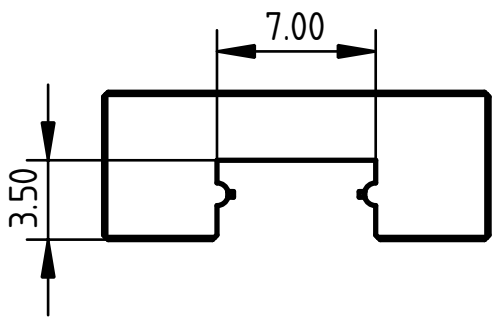
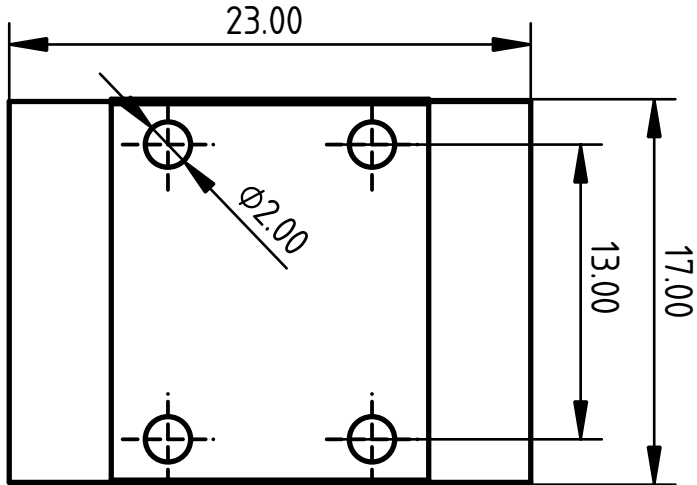
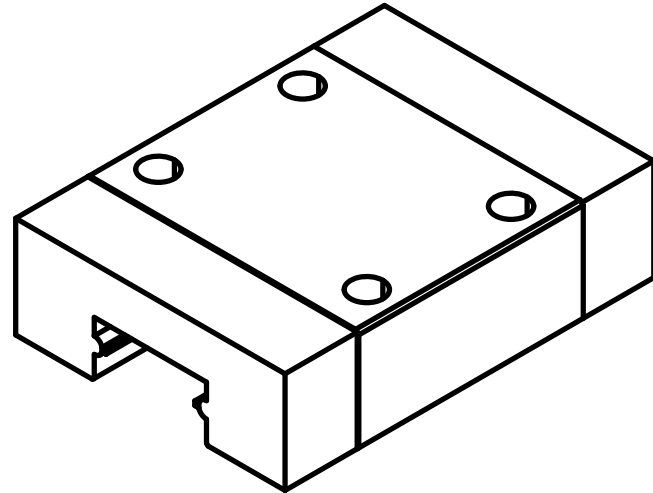
1

4

3

2

1



NOTES, UNLESS SPECIFIED OTHERWISE

1. ALL UNITS ARE IN MM

3:1

Author: LUCIENNE SWART	Legal owner: MICRO ROBOTICS	Scale: 1:3	Sheet: 01
Appr.:		Toler.: +/- 1.5%	Size: A4
TITLE: MGN7 BLOCK		Part material: PM	
		Part number: MGN7-2C-600-440C	
		Drawing no.: 01	
Document type: Mechanical assembly drawing		Date: 2021/08/19	Revision: REV 01
(R) DO NOT DUPLICATE THIS DRAWING TO THIRD PARTIES WITHOUT OWNER'S PERMISSION !			

F

E

D