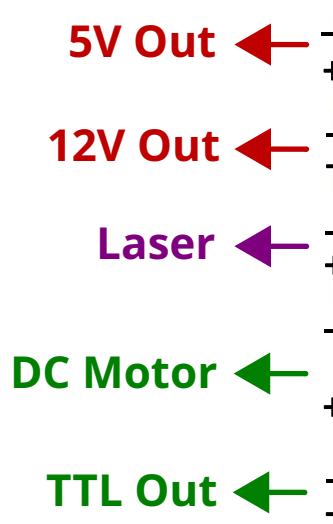


MKS DLC GBRL V2 Board Layout


Stepper Motor Outputs



Extended Pins



5V GND D9	X	End Stop
5V GND D10	Y	End Stop
5V GND D12	Z	End Stop
5V GND A0		Ext Port Reserved
5V GND A5		Servo

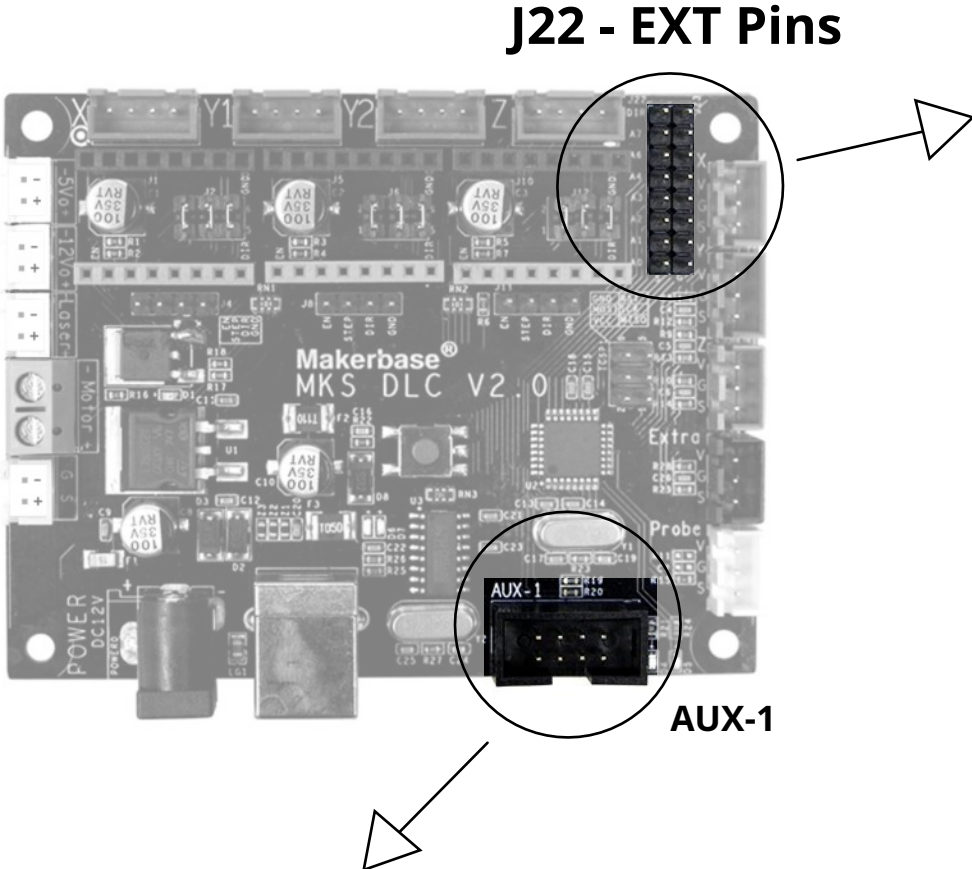


POWER
DC12V

USB

AUX-1

MKS DLC GBRL V2 Board Layout



J22 - EXT Pins

J22 - Extended Pins

A7	■	■	GND
A6	■	■	GND
A5	■	■	GND
A4	■	■	GND
A3	■	■	GND
A2	■	■	GND
A1	■	■	GND
A0	■	■	GND

AUX-1

5V	GND	TX	RX	TX - D1
5V	GND	NC	NC	RX - D0