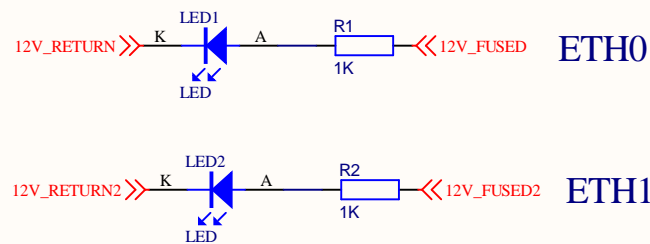
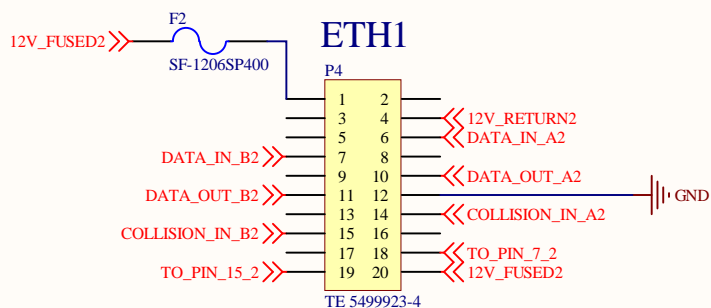
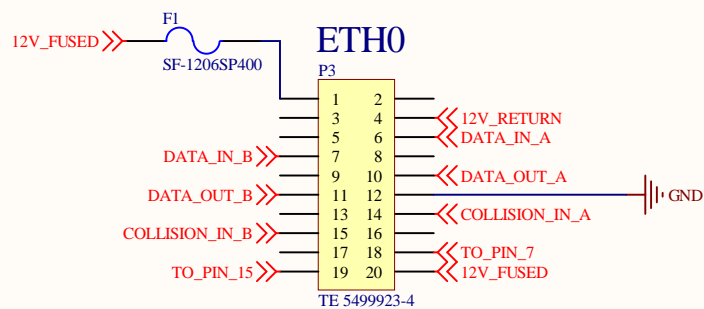
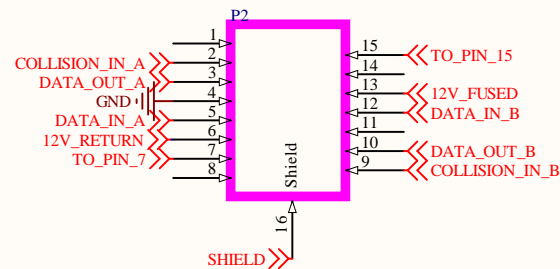
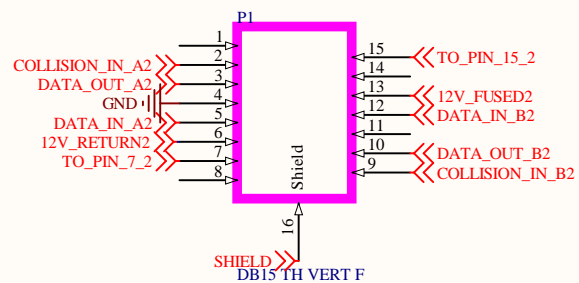
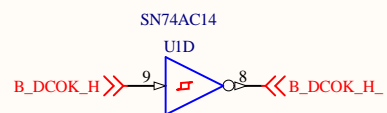


Title		
Size	Number	Revision
A4		
Date:	21/04/20	Sheet of
File:	D:\GoogleDrive\...\DHQ11.SchDoc	Drawn By:

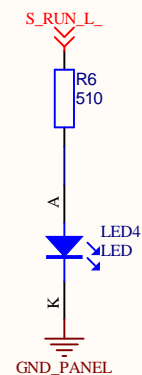
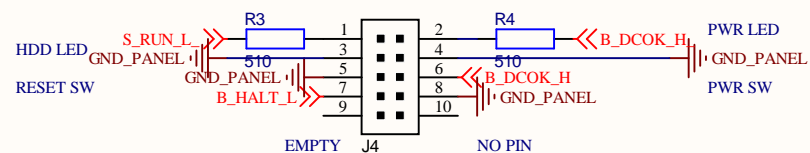


Title		
Size A4	Number	Revision
Date:	21/04/20	Sheet of
File:	D:\GoogleDrive\...\Ethernet.SchDoc	Drawn By:



Pinout diagram for J3 connector:

Pin	Signal
1	12V_BPOK
2	BEVENT_L
3	S_RUN_L
4	GND_PANEL
5	GND_PANEL
6	GND_PANEL
7	5V_PANEL
8	5V_PANEL
9	B_HALT_L
10	B_DCOK_H



Title		
Size A4	Number	Revision
Date:	21/04/20	Sheet of
File:	D:\GoogleDrive\...\J2 Control Panel.SchDoc	Drawn By: