



SPACEX FALCO-9 CAPSTONE PROJECT

Oluwuyi Olumide

3rd January, 2024

OUTLINE



- Executive Summary
- Introduction
- Methodology
- Results
 - Visualization – Charts
 - Dashboard
- Discussion
 - Findings & Implications
- Conclusion
- Appendix

EXECUTIVE SUMMARY



- Data Collection
- Data Wrangling – done with
 - Pandas
 - Numpy
- Exploratory Data Analysis.
 - . SQL
- Visualization.
- Predictive Analysis with Machine Learning.

INTRODUCTION



- **Space-X Goal**

- Sending spacecraft to the international space station.
- Providing satellite internet to the whole world with Starlink technology.
- Taking people and cargo into space and contributing to space exploration.

FALCON 9 ROCKETS

The SpaceX logo is displayed in white text on a black rectangular background. The word "SPACE" is in a standard sans-serif font, and the "X" is stylized with a thin, curved line extending from its top right corner.

- Falcon 9 is a two-stage reusable rocket developed and manufactured by SpaceX, a private aerospace company founded by Elon Musk. Here are some key features and missions of Falcon 9 rockets
 - Reusability: One of the notable features of Falcon 9 is its reusability. The first stage of the rocket is designed to return to Earth after launch, landing vertically either on land (at SpaceX's landing zones) or on an autonomous drone ship in the ocean. This reusability significantly reduces the cost of space launches.
 - Payload Capacity: Falcon 9 is capable of delivering a variety of payloads to orbit, including satellites, cargo resupply missions to the International Space Station (ISS), and even crewed missions. It has a payload capacity of up to 22,800 kilograms (50,300 pounds) to low Earth orbit (LEO) and up to 8,300 kilograms (18,300 pounds) to geostationary transfer orbit (GTO).

- Starlink: Falcon 9 plays a crucial role in SpaceX's ambitious Starlink project, which aims to provide global broadband internet coverage from a network of thousands of small satellites in low Earth orbit. Falcon 9 launches numerous batches of Starlink satellites to gradually build up the constellation.
- Satellite Deployment: Falcon 9 is frequently used to deploy satellites for commercial customers, government agencies, and scientific research. It offers the flexibility to deliver satellites into different orbits, such as LEO, GTO, and sun-synchronous orbit (SSO).

METHODOLOGY



- Data Collection through Web-Scrapping from Spacx API
- Performed Exploratory Data Analysis (EDA) and Visualization with Structure Queried Language (SQL), Folium, Plotly.
- Performed Predictive Analysis with Machine Learning using
 - Logistic Regression
 - K- Nearest
 - Decision Tree
 - Support Vector Machine

RESULTS

- Data Collection

Api:

spacex_url="https://api.spacexdata.com/v4/launches/past"

Web page:

"https://en.wikipedia.org/w/index.php?title=List_of_Falcon_9_and_Falcon_Heavy_launches&oldid=1027686922"

RESULTS

FlightNumber	Date	BoosterVersion	PayloadMass	Orbit	LaunchSite	Outcome	Flights	GridFins	Reused	Legs	LandingPad	Block	ReusedCount	Serial	Longitude	Latitude
4	2010-06-04	Falcon 9	NaN	LEO	CCSFS SLC 40	None	1	False	False	False	None	1.0	0	B0003	-80.577366	28.56184
5	2012-05-22	Falcon 9	525.0	LEO	CCSFS SLC 40	None	1	False	False	False	None	1.0	0	B0005	-80.577366	28.56184
6	2013-03-01	Falcon 9	677.0	ISS	CCSFS SLC 40	None	1	False	False	False	None	1.0	0	B0007	-80.577366	28.56184
7	2013-09-29	Falcon 9	500.0	PO	VAFB SLC 4E	False	1	False	False	False	None	1.0	0	B1003	-120.610829	34.63204
8	2013-12-03	Falcon 9	3170.0	GTO	CCSFS SLC 40	None	1	False	False	False	None	1.0	0	B1004	-80.577366	28.56184
--	--	--	--	--	--	--	--	--	--	--	--	--	--	--	--	--
89	2020-09-03	Falcon 9	15600.0	VLEO	KSC LC 39A	True	2	True	True	True	5e9e3032383ecb6bb234e7ca	5.0	12	B1060	-80.603956	28.60804
90	2020-10-06	Falcon 9	15600.0	VLEO	KSC LC 39A	True	3	True	True	True	5e9e3032383ecb6bb234e7ca	5.0	13	B1058	-80.603956	28.60804
91	2020-10-18	Falcon 9	15600.0	VLEO	KSC LC 39A	True	6	True	True	True	5e9e3032383ecb6bb234e7ca	5.0	12	B1051	-80.603956	28.60804
92	2020-10-24	Falcon 9	15600.0	VLEO	CCSFS SLC 40	True	3	True	True	True	5e9e3033383ecb6b9e534e7cc	5.0	12	B1060	-80.577366	28.56184
93	2020-11-05	Falcon 9	3681.0	ME0	CCSFS SLC 40	True	1	True	False	True	5e9e3032383ecb6bb234e7ca	5.0	8	B1062	-80.577366	28.56184

90 rows x 17 columns

Data Collection - SpaceX API

- Request and parse the SpaceX launch data using the GET request Filter the dataframe to only include Falcon 9 launches

Web Scrapping - Wikipedia

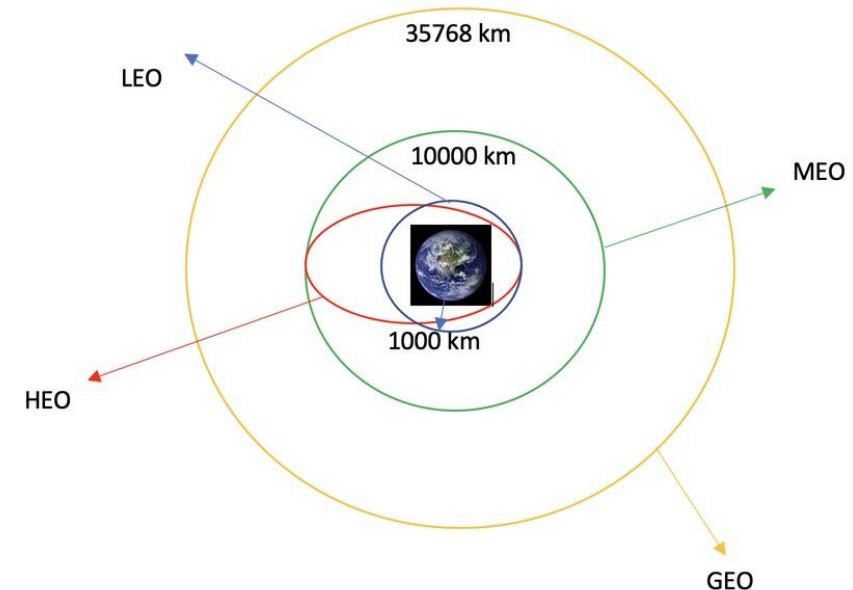
Web scraping Falcon 9 and Falcon Heavy Launches Records from Wikipedia

- Request the Falcon9 Launch Wiki page from its URL
- Extract all column/variable names from the HTML table header Create a data frame by parsing the launch HTML tables

RESULTS

Data Wrangling

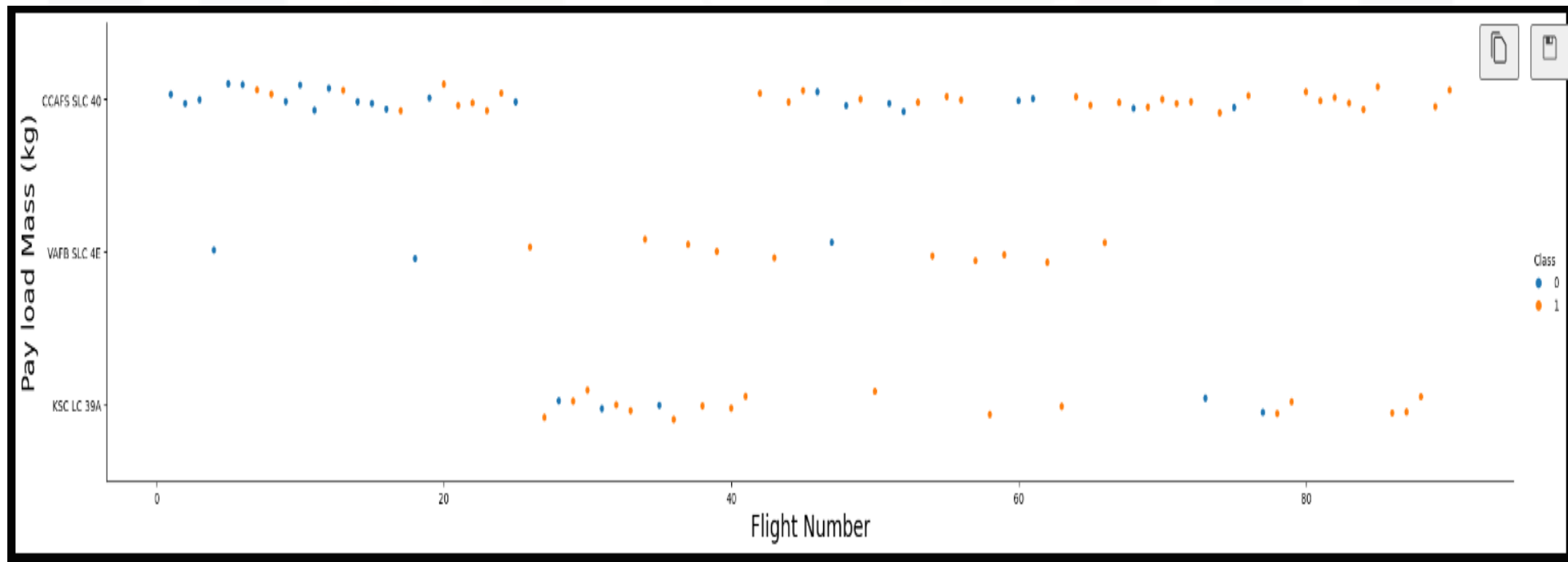
- Calculate the number of launches on each site Calculate the number and occurrence of each orbit
- Calculate the number and occurrence of mission outcome per orbit type Create a landing outcome label from Outcome column



RESULTS

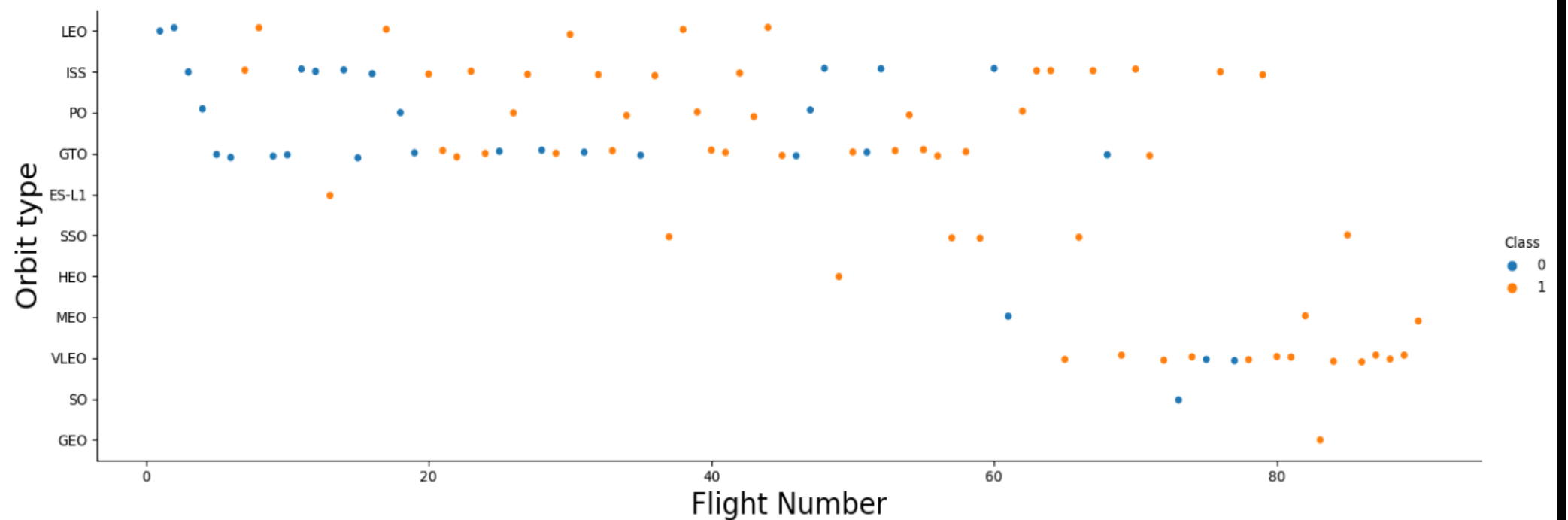
EDA done with Data Visualization

- Scatter Plot showing the Flight Number and Payload Massa



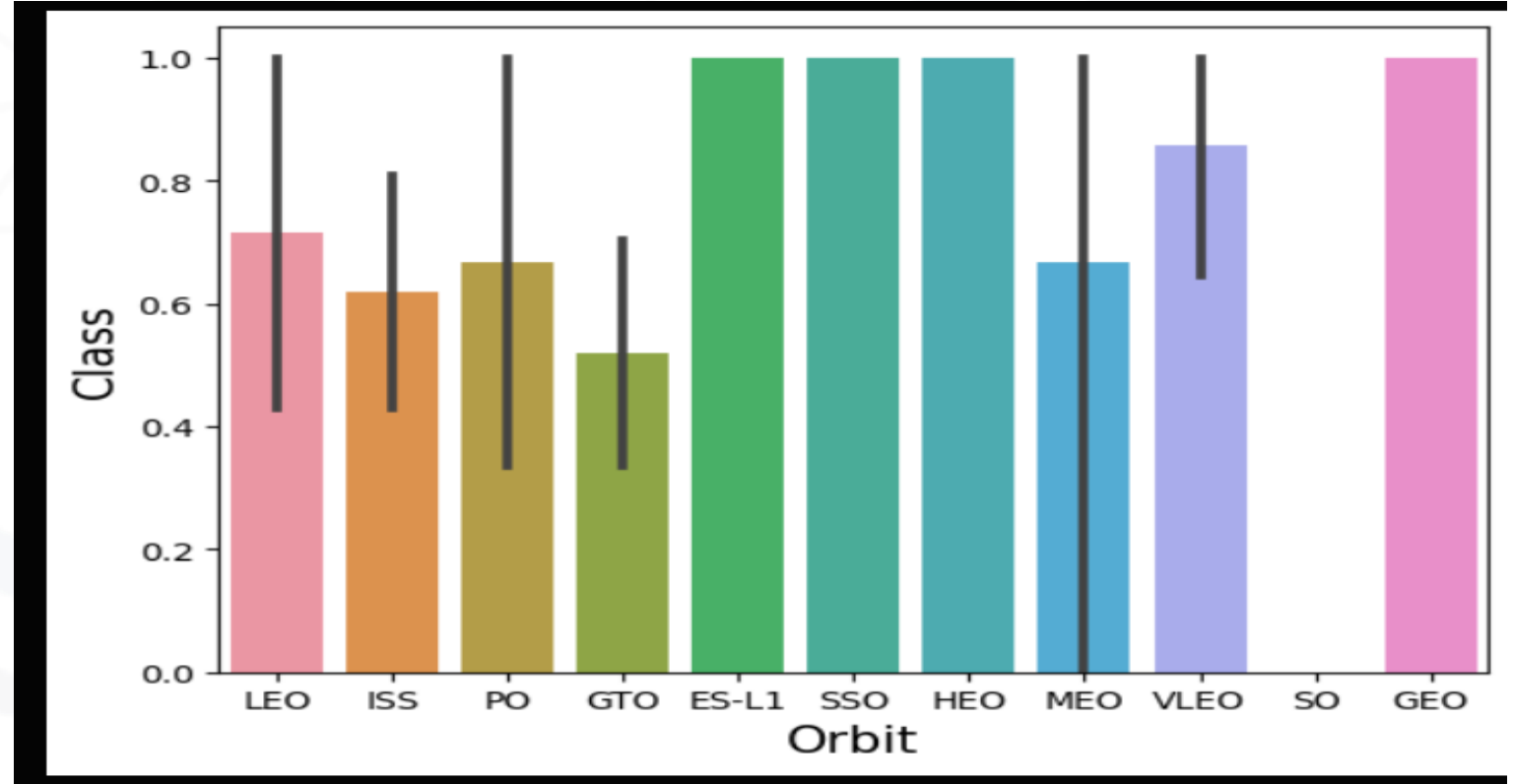
RESULTS

. Scatter Plot showing the relationship between Flight Number and Orbit Type



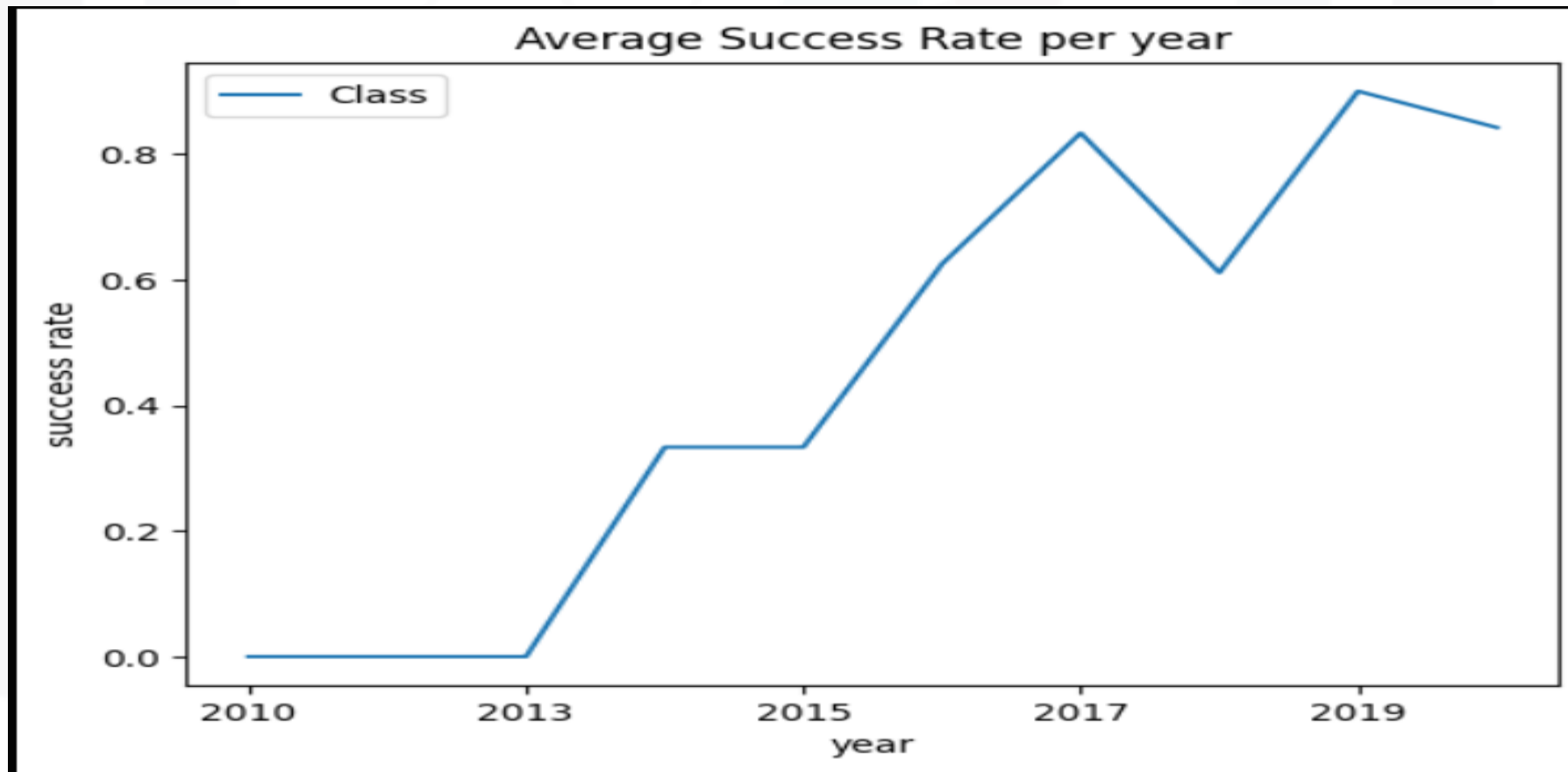
RESULTS

- Bar Chart showing the Classes of Each Orbit.



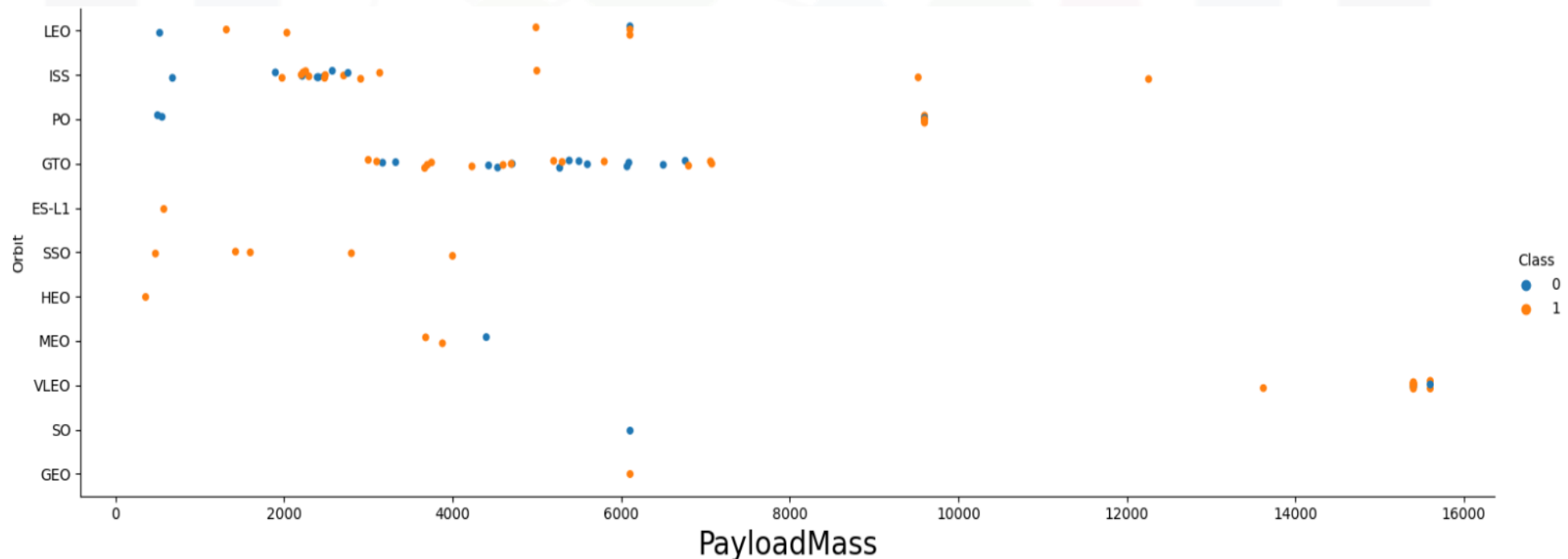
RESULTS

- A Line Plot showing the Average Success rate per year



RESULTS

- Scatter Plot showing the different Payload Masses of each Orbit



RESULTS

EDA with SQL

- Display the names of the unique launch sites in the space mission Display 5 records where launch sites begin with the string 'CCA' Display the total payload mass carried by boosters launched by NASA (CRS)
 - Display average payload mass carried by booster version F9 v1.1
 - List the date when the first successful landing outcome in ground pad was achieved.
 - List the names of the boosters which have success in drone ship and
 - have payload mass greater than 4000 but less than 6000
 - List the total number of successful and failure mission outcomes
- List the names of the booster_versions which have carried the maximum payload mass. Use a subquery
- List the records which will display the month names, failure landing_outcomes in drone ship ,booster versions, launch_site for the months in year 2015
- Rank the count of successful landing_outcomes between the date 04- 06-2010 and 20-03-2017 in descending order.

Display the names of the unique launch sites in the space mission

```
***  
Launch_Site  
CCAFS LC-40  
VAFB SLC-4E  
KSC LC-39A  
CCAFS SLC-40
```

Display 5 records where launch sites begin with the string 'CCA'

Date	Time (UTC)	Booster_Version	Launch_Site	Payload	PAYLOAD_MASS_KG_	Orbit	Customer	Mission_Outcome	Landing_Outcome
2010-06-04	18:45:00	F9 v1.0 B0003	CCAFS LC-40	Dragon Spacecraft Qualification Unit	0	LEO	SpaceX	Success	Failure (parachute)
2010-12-08	15:43:00	F9 v1.0 B0004	CCAFS LC-40	Dragon demo flight C1, two CubeSats, barrel of Brouere cheese	0	LEO (ISS)	NASA (COTS) NRO	Success	Failure (parachute)
2012-05-22	7:44:00	F9 v1.0 B0005	CCAFS LC-40	Dragon demo flight C2	525	LEO (ISS)	NASA (COTS)	Success	No attempt
2012-10-08	0:35:00	F9 v1.0 B0006	CCAFS LC-40	SpaceX CRS-1	500	LEO (ISS)	NASA (CRS)	Success	No attempt
2013-03-01	15:10:00	F9 v1.0 B0007	CCAFS LC-40	SpaceX CRS-2	677	LEO (ISS)	NASA (CRS)	Success	No attempt

Display the total payload mass carried by boosters launched by NASA (CRS)

Customer	Total_NASA_CRS_mass
NASA (CRS)	45596

Display average payload mass carried by booster version F9 v1.1

```
[24]  
... * sqlite:///my\_data1.db  
Done.  
... avg_Booster_versionF9_v1_1  
2928.4
```

List the date when the first successful landing outcome in ground pad was achieved.

```
.. * sqlite:///my\_data1.db
```

```
Done.
```

```
..
```

Mission_Outcome	FIRST SUCCESSFUL LANDING DATE
Success	2015-12-22
Success (payload status unclear)	2018-01-08

List the names of the boosters which have success in drone ship and have payload mass greater than 4000 but less than 6000

```
Booster_Version  Landing_Outcome  PAYLOAD_MASS_KG_
F9 FT B1022      Success (drone ship)  4696
F9 FT B1026      Success (drone ship)  4600
F9 FT B1021.2    Success (drone ship)  5300
F9 FT B1031.2    Success (drone ship)  5200
```


List the total number of successful and failure mission outcomes

done.

Mission_Outcome	Total (Success or failure)
Failure (in flight)	1
Success	98
Success	1
Success (payload status unclear)	1

List the names of the booster_versions which have carried the maximum payload mass. Use a subquery

Booster_Version	Landing_Outcome	PAYLOAD_MASS_KG_
F9 B5 B1048.4	Success	15600
F9 B5 B1049.4	Success	15600
F9 B5 B1051.3	Success	15600
F9 B5 B1056.4	Failure	15600
F9 B5 B1048.5	Failure	15600
F9 B5 B1051.4	Success	15600
F9 B5 B1049.5	Success	15600
F9 B5 B1060.2	Success	15600
F9 B5 B1058.3	Success	15600
F9 B5 B1051.6	Success	15600
F9 B5 B1060.3	Success	15600
F9 B5 B1049.7	Success	15600

List the records which will display the month names, failure landing_outcomes in drone ship ,booster versions, launch_site for the months in year 2015.

```
... * sqlite:///my\_data1.db
Done.

... 
```

Date	Booster_Version	Launch_Site	Landing_Outcome
2015-01-10	F9 v1.1 B1012	CCAFS LC-40	Failure (drone ship)
2015-04-14	F9 v1.1 B1015	CCAFS LC-40	Failure (drone ship)

Rank the count of successful landing outcomes between the date 04-06-2010 and 20-03-2017 in descending order.

```
[33] Python
... * sqlite:///my\_data1.db
Done.

... 
```

Landing_Outcome	Total Count
Success (ground pad)	3
Failure (drone ship)	5

Cell 1 of 37 Go Live tabnine starter

Interactive Visual Analytics with Folium

- Mark all launch sites on a map
- Mark the success/failed launches for each site on the map
- Calculate the distances between a launch site to its proximities



MACHINE LEARNING PREDICTIVE ANALYSIS

- Create a NumPy array from the column Class in data, by applying the method `to_numpy()` then assign it to the variable Y, make sure the output is a Pandas series (only one bracket `df['name of column']`).
- Standardize the data in X then reassign it to the variable X using the transform provided below.
- Use the function `train_test_split` to split the data X and Y into training and test data. Set the parameter `test_size` to 0.2 and `random_state` to 2.
- The training data and test data should be assigned to the following labels.
- Create a logistic regression object then create a `GridSearchCV` object `logreg_cv` with `cv = 10`. Fit the object to find the best parameters from the dictionary parameters.

- We output the GridSearchCV object for logistic regression. We display the best parameters using the data attribute `best_params_` and the accuracy on the validation data using the data attribute `best_score_`.

We output the `GridSearchCV` object for logistic regression. We display the best parameters using the data attribute `best_params_` and the accuracy on the validation data using the data attribute `best_score_`.

```
print("tuned hyperparameters (best parameters) ",logreg_cv.best_params_)  
print("accuracy :",logreg_cv.best_score_)
```

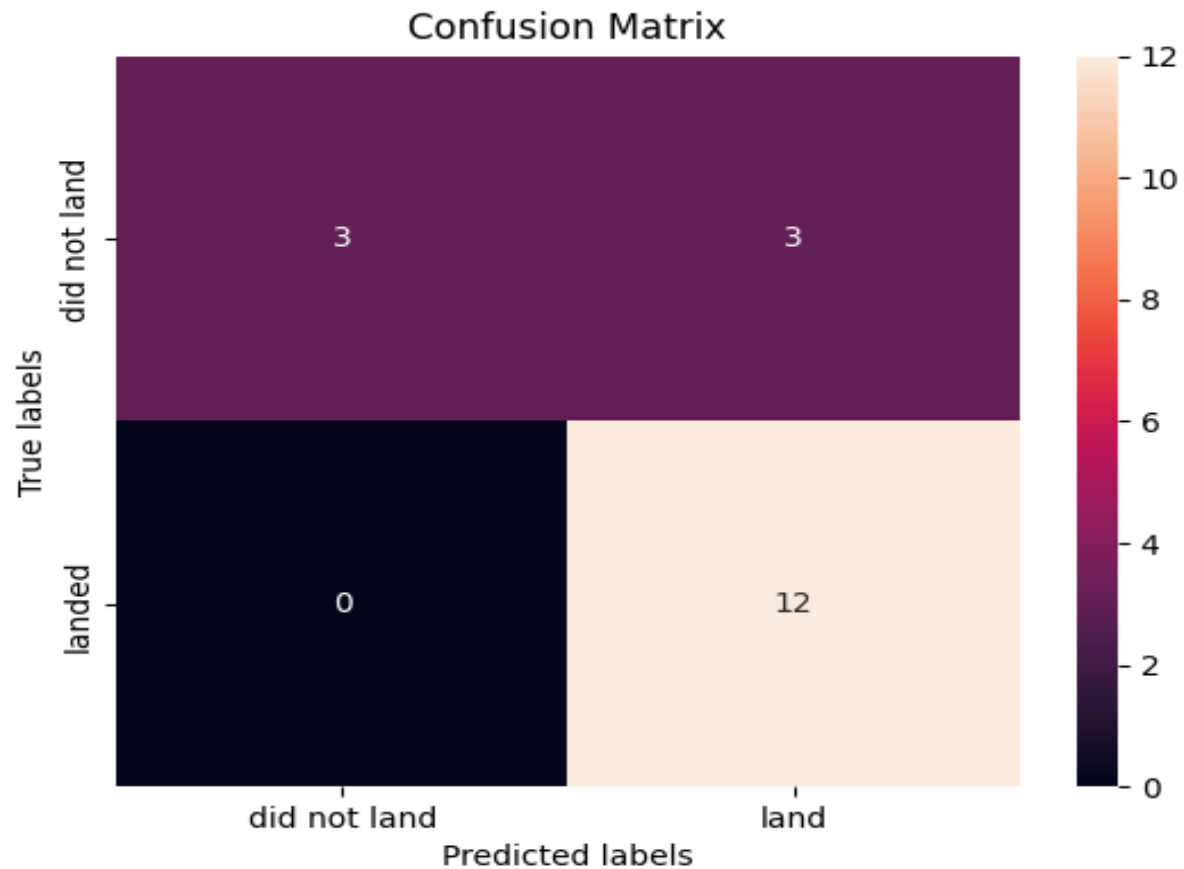
✓ 0.0s

Python

```
tuned hyperparameters (best parameters) {'C': 0.01, 'penalty': 'l2', 'solver': 'lbfgs'}  
accuracy : 0.8464285714285713
```

- Calculate the accuracy on the test data using the method score: **0.8333333333333334**

CONFUSION-MATRIX



-
- Create a support vector machine object then create a GridSearchCV object `svm_cv` with `cv - 10`. Fit the object to find the best parameters from the dictionary parameters.
 - **Accuracy: 0.8482142857142856**
 - Calculate the accuracy on the test data using the method score:
 - **Accuracy: 0.8333333333333334**

-
- Create a decision tree classifier object then create a GridSearchCV object `tree_cv` with `cv = 10`. Fit the object to find the best parameters from the dictionary parameters
 - **Accuracy: 0.8714285714285713**
 - Calculate the accuracy of `tree_cv` on the test data using the method `score`:
 - **Accuracy: 0.8333333333333333**

-
- Create a k nearest neighbors object then create a GridSearchCV object knn_cv with cv = 10. Fit the object to find the best parameters from the dictionary parameters

- **Accuracy: 0.8482142857142858**

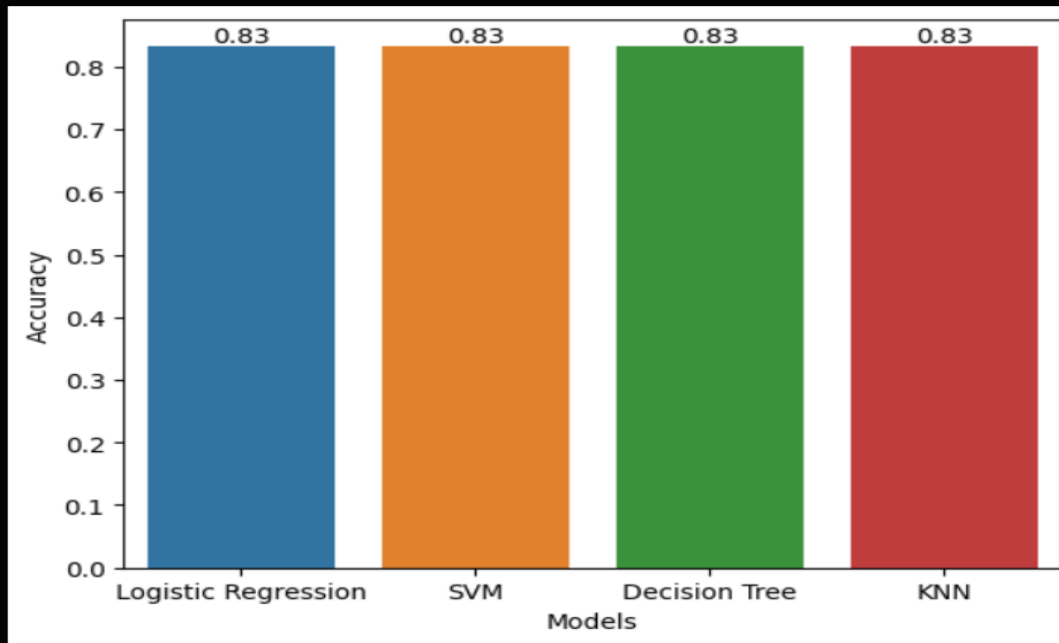
- Calculate the accuracy on the test data using the method score:

- **Accuracy: 0.8333333333333334**

Bar-Plot Showing the Accuracy of The Algorithms


```
# plot the barchart  
ax = sns.barplot(x = 'Models', y = 'Accuracy', data = df)  
ax.bar_label(ax.containers[0], fmt='%.2f')  
plt.show()
```

✓ 0.3s



Conclusion Form the Machine-Learning Algorithm

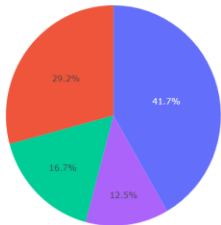
- **"Practically all these algorithms give the same result"**



DASHBOARD

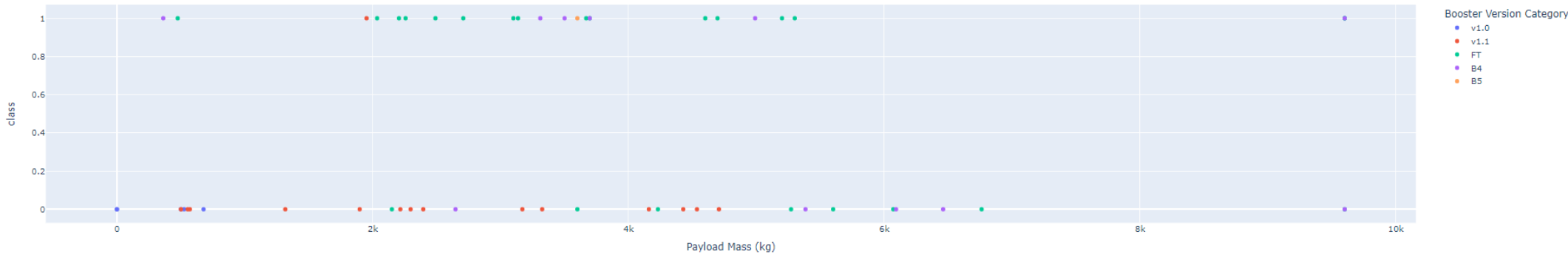
SpaceX Launch Records Dashboard

ALL



KSC LC-39A
CCAFS LC-40
VAFB SLC-4E
CCAFS SLC-40

Payload range (Kg):



CONCLUSION

- There is a correlation between launch site and success rate Payload mass is also associated with the success rate.: the more massive the payload, the less likely the first stage will return
- For orbit type, SO has the least success rate while ES-L1, GEO, HEO and SSO have the highest success rate According to the yearly trend
- There has been an increase in the success rate since 2013 kept increasing till 2020 • With best parameter provided, decision tree classifier used in prediction yielded the highest accuracy of 84% .

THE END

Done By
Oluwuyi Olumide

The SpaceX logo is displayed in white on a black rectangular background. The word "SPACEX" is in a bold, sans-serif font, with a stylized white swoosh trailing from the end of the "X".