

Nama : miftah achmanda

Modul : 3

Nim : 1301204169

Kelas : IF4402

### 3.1.1. Cara Menyisipkan CSS

#### 1. ksternal

```
Welcome  mod3.html X # mod3.css
mod3.html > html > head > link
1  <!DOCTYPE html>
2  <html lang="en">
3  <head>
4      <meta charset="UTF-8">
5      <meta http-equiv="X-UA-Compatible" content="IE=edge">
6      <meta name="viewport" content="width=device-width, initial-scale=1.0">
7      <title>miftah achmanda</title>
8      <link rel="stylesheet" type="text/css" href="mod3.css">
9  </head>
10 <body>
11     <h1>welcome !</h1>
12     <p>miftah achmanda - 1301204169</p>
13
14 </body>
15 </html>
```

```
Welcome  mod3.html  # mod3.css X
# mod3.css > h1
1  body {
2      background-color: rgb(87, 255, 9);
3  }
4  h1 {
5      color: rgb(228, 154, 18);
6      margin-left: 20px;
7  }
8
```

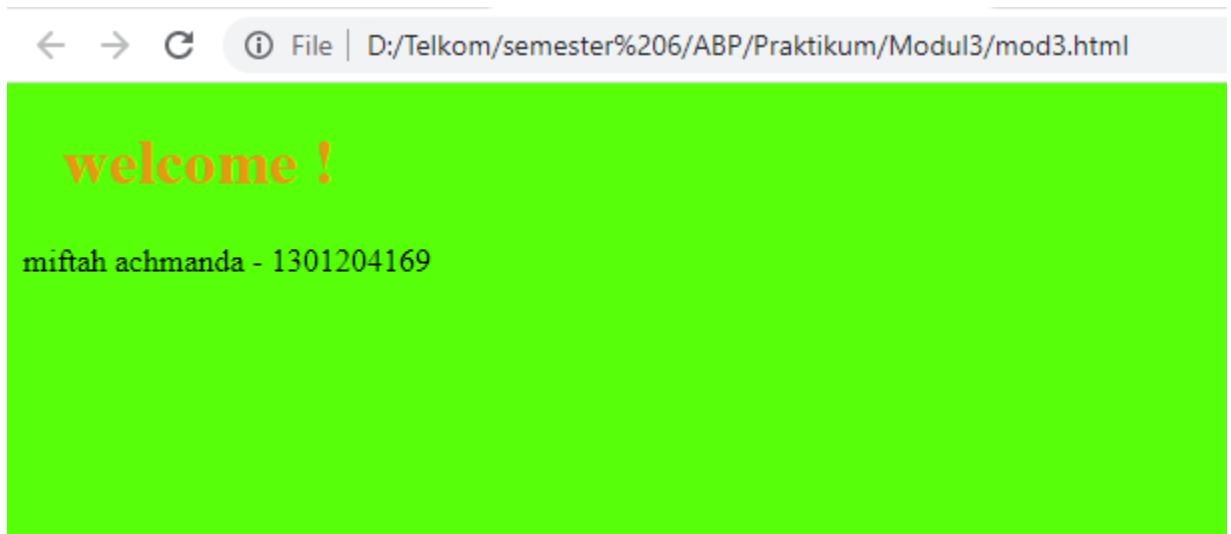
Hasil :



## 2. Internal Style Sheet

```
mod3.html > html > head > style > h1
1  <!DOCTYPE html>
2  <html lang="en">
3  <head>
4      <meta charset="UTF-8">
5      <meta http-equiv="X-UA-Compatible" content="IE=edge">
6      <meta name="viewport" content="width=device-width, initial-scale=1.0">
7      <title>miftah achmanda</title>
8      <link rel="stylesheet" type="text/css" href="mod3.css">
9      <style>
10         body {
11             background-color: rgb(87, 255, 9);
12         }
13         h1 {
14             color: rgb(228, 154, 18);
15             margin-left: 20px;
16         }
17     </style>
18 </head>
19 <body>
20     <h1>welcome !</h1>
21     <p>miftah achmanda - 1301204169</p>
22
23 </body>
24 </html>
```

Hasil :



### 3. Inline Style

```
mod3.html > html
1  <!DOCTYPE html>
2  <html lang="en">
3  <head>
4      <meta charset="UTF-8">
5      <meta http-equiv="X-UA-Compatible" content="IE=edge">
6      <meta name="viewport" content="width=device-width, initial-scale=1.0">
7      <title>miftah achmanda</title>
8      <link rel="stylesheet" type="text/css" href="mod3.css">
9      <!--<style>
10         |   body {
11         |       background-color: rgb(87, 255, 9);
12         |   }
13         |   h1 {
14         |       color: rgb(228, 154, 18);
15         |       margin-left: 20px;
16         |   }
17         | </style>-->
18  </head>
19  <body style="background-color: aqua;">
20      <h1>welcome Miftah !</h1>
21      <p>miftah achmanda - 1301204169</p>
22      <h1 style="color: rgb(9, 61, 78); font-size:45px;">Belajar CSS</h1>
23  </body>
24  </html>
```

Hasil :



### 3.1.2. Selector

```
mod3.html > html
1  <!DOCTYPE html>
2  <html lang="en">
3  <head>
4      <meta charset="UTF-8">
5      <meta http-equiv="X-UA-Compatible" content="IE=edge">
6      <meta name="viewport" content="width=device-width, initial-scale=1.0">
7      <title>miftah achmanda</title>
8      <link rel="stylesheet" type="text/css" href="mod3.css">
9      <!--<style>
10         |   body {
11         |   background-color: rgb(87, 255, 9);
12         |   }
13         |   h1 {
14         |   color: rgb(228, 154, 18);
15         |   margin-left: 20px;
16         |   }
17         |   </style>-->
18  </head>
19  <body >
20      <h1>welcome Miftah !</h1>
21      <p>miftah achmanda - 1301204169</p>
22      <h2>Belajar CSS</h2>
23
24  </body>
25  </html>
```

```


# mod3.css > ...
1  body {
2      background-color: rgb(166, 152, 201);
3  }
4  h1 {
5      text-align: center;
6      color: rgb(85, 48, 153);
7      margin-left: 20px;
8  }
9  /*Selector dengan Elemen HTML*/ p {
10     text-align: center; color: rgb(48, 67, 131);
11 }
12

```

Hasil :



### 3.2. Font Properties

<> mod3.html >  html

```
1  <!DOCTYPE html>
2  <html lang="en">
3  <head>
4      <meta charset="UTF-8">
5      <meta http-equiv="X-UA-Compatible" content="IE=edge">
6      <meta name="viewport" content="width=device-width, initial-scale=1.0">
7      <title>miftah achmanda</title>
8      <link rel="stylesheet" type="text/css" href="mod3.css">
9      <!--<style>
10         body {
11             background-color: rgb(87, 255, 9);
12         }
13         h1 {
14             color: rgb(228, 154, 18);
15             margin-left: 20px;
16         }
17     </style>-->
18 </head>
19 <body >
20     <h1>welcome Miftah !</h1>
21     <p>miftah achmanda - 1301204169</p>
22     <h2>Belajar CSS</h2>
23
24 </body>
25 </html>
```

```
VS Welcome  mod3.html  # mod3.css X
# mod3.css > h2
1  body {
2      font-family :Georgia, 'Times New Roman', Times, serif;
3      background-color: rgb(166, 152, 201);
4  }
5  h1 {
6      text-align: center;
7      color: rgb(85, 48, 153);
8      margin-left: 20px;
9  }
10 /*Selector dengan Elemen HTML*/
11 p {
12     text-align: center; color: rgb(48, 67, 131);
13     margin-left: 20px;
14     font-size : 30px;
15     font-weight : bold;
16 }
17
18 h2 {
19
20     margin-left: 20px;
21     font-style : italic;
22 }
23
```

Hasil :



### 3.3. List Properties

```
mod3.html > html > body > ol > li > ol
23 <h3>List of Drama</h3>
24 <ol type="1">
25 <li>korea
26 <ul type="circle">
27 | <li>Start Up</li>
28 </ul>
29 <ul type="circle">
30 | <li>Vagabond</li>
31 </ul>
32 <ul type="circle">
33 | <li>Island</li>
34 </ul>
35 <ul type="circle">
36 | <li>Sh**ting Star</li>
37 </ul>
38 </li>
39 <li>indonesia
40 <ol type="i">
41 | <li>Marmut Merah jambu</li>
42 </ol>
43 <ol type="i">
44 | <li>Ratu-Ratu Drama</li>
45 </ol>
46 <ol type="i">
47 | <li>Layangan Putus</li>
48 </ol>
49 <ol type="i">
50 | <li>Weddig Agreement</li>
51 </ol>
52 </li>
53 </ol>
```



```
Welcome mod3.html # mod3.css X
# mod3.css > ul
6   text-align: center;
7   color: rgb(85, 48, 153);
8   margin-left: 20px;
9   }
10  /*Selector dengan Elemen HTML*/
11  p {
12      text-align: center; color: rgb(48, 67, 131);
13      margin-left: 20px;
14      font-size : 30px;
15      font-weight : bold;
16  }
17  h2 {
18      margin-left: 20px;
19      font-style : italic;
20  }
21  ol{
22      background-color: rgb(84, 175, 206);
23      list-style-position: inside;
24  }
25  ul{
26      list-style-type: circle;
27      list-style-position: inside;
28  }
```

Hasil :



### 3.4 alignment text

```
Welcome mod3.html X # mod3.css
mod3.html > html > body > ol > li > ol
18 </head>
19 <body >
20 <h1>welcome Miftah !</h1>
21 <p>miftah achmanda - 1301204169</p>
22 <h2>Belajar CSS</h2>
23 <h3>List of Drama</h3>
24 <ol type="1">
25 <li>korea
26 <ul type="circle">
27 <li>Start Up</li>
28 </ul>
29 <ul type="circle">
30 <li>Vagabond</li>
31 </ul>
32 <ul type="circle">
33 <li>Island</li>
34 </ul>
35 <ul type="circle">
36 <li>Sh**ting Star</li>
37 </ul>
38 </li>
39 <li>indonesia
40 <ol type="i">
41 <li>Marmut Merah jambu</li>
42 </ol>
43 <ol type="i">
44 <li>Ratu-Ratu Drama</li>
45 </ol>
46 <ol type="i">
47 <li>Layangan Putus</li>
48 </ol>
49 <ol type="i">
50 <li>Wedding Agreement</li>
```

```
Welcome mod3.html # mod3.css X
# mod3.css > h2
1 body {
2     font-family :Georgia, 'Times New Roman', Times, serif;
3     background-color: ■ rgb(166, 152, 201);
4 }
5 h1 {
6     text-align: center;
7     color: ■ rgb(85, 48, 153);
8     margin-left: 20px;
9 }
10 /*Selector dengan Elemen HTML*/
11 p {
12     text-align: center; color: ■ rgb(48, 67, 131);
13     margin-left: 20px;
14     font-size : 30px;
15     font-weight : bold;
16 }
17 }
18 h2 {
19     text-align: left;
20     margin-left: 20px;
21     font-style : italic;
22 }
23 ol{
24     background-color: ■ rgb(84, 175, 206);
25     list-style-position:inside;
26 }
27 ul{
28     list-style-type:circle;
29     list-style-position:inside;
30 }
31
```

Hasil



### 3.5 Color

```
Welcome  mod3.html X # mod3.css
mod3.html > html > body > ol > li > ol

19 <body >
20   <h1>welcome Miftah !</h1>
21   <p>miftah achmanda - 1301204169</p>
22   <h2>Belajar CSS</h2>
23   <h3>List of Drama</h3>
24   <ol type="1">
25     <li>korea
26       <ul type="circle">
27         <li>Start Up</li>
28       </ul>
29       <ul type="circle">
30         <li>Vagabond</li>
31       </ul>
32       <ul type="circle">
33         <li>Island</li>
34       </ul>
35       <ul type="circle">
36         <li>Sh**ting Star</li>
37       </ul>
38     </li>
39     <li>indonesia
40       <ol type="i">
41         <li>Marmut Merah jambu</li>
42       </ol>
43       <ol type="i">
44         <li>Ratu-Ratu Drama</li>
45       </ol>
46       <ol type="i">
47         <li>Layangan Putus</li>
48       </ol>
49       <ol type="i">
50         <li>Weddig Agreement</li>
```

```

Welcome  mod3.html  # mod3.css X
# mod3.css > h2
1  body {
2      font-family :Georgia, 'Times New Roman', Times, serif;
3      background-color: rgb(166, 152, 201);
4  }
5  h1 {
6      text-align: center;
7      color: rgb(85, 48, 153);
8      margin-left: 20px;
9  }
10 /*Selector dengan Elemen HTML*/
11
```

Hasil :



### 3.6. Span & Div

```

4  <div class=" foot">
5      <h1> content of <span class="mark"> modul 3 css</span></h1>
6  </div>
7  </body>
```

```

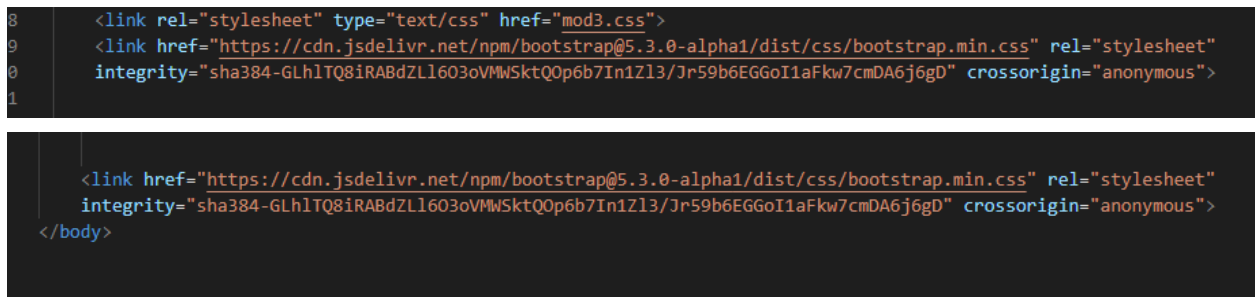
.foot{
    background-color: rgb(72, 69, 233);
    font-style : italic;
}
.mark{
    background-color: rgb(17, 9, 131);
    font-style:italic; list-style-position:inside
    font-weight:bold;}
```

Hasil :

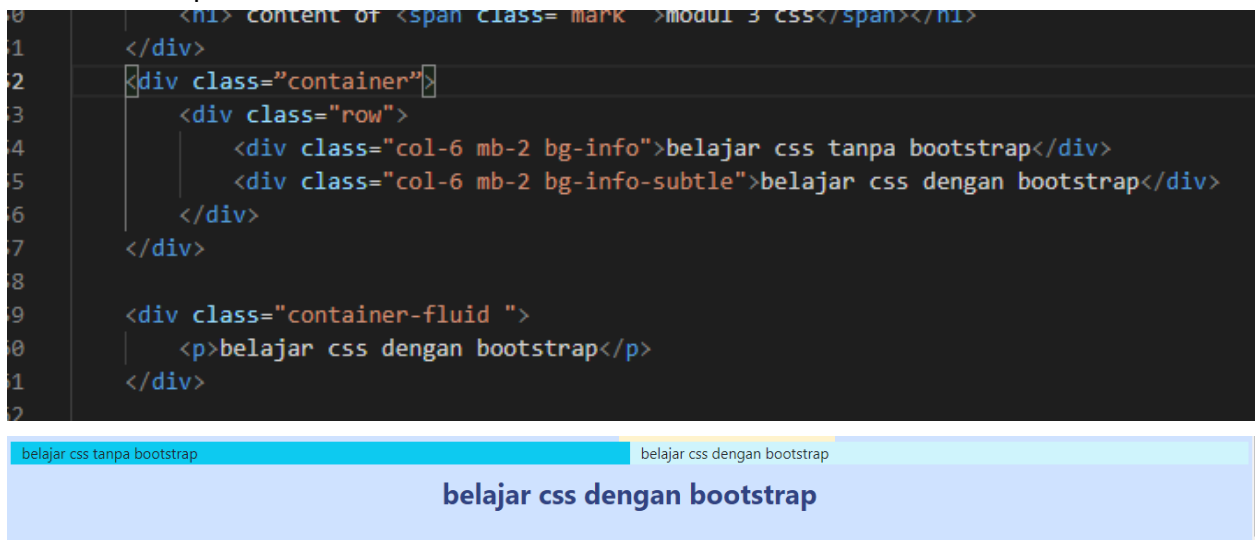


### 3.7.1. Pemasangan Bootstrap

Memanggil Bootstrap CDN (Content Delivery Network)



### 3.7.2. Bootstrap Container



### 3.7.3. Bootstrap Grid

```
</div>
<div class="container">
  <div class="row">
    <div class="col-6 mb-2 bg-info">belajar css bootstrap</div>
    <div class="col-6 mb-2 bg-info-subtle">belajar css dengan bootstrap</div>
  </div>
</div>
```

belajar css bootstrap

belajar css dengan bootstrap

### 3.7.4. Text Style

```
</head>
<body class="p-3 mb-2 bg-primary-subtle text-emphasis-primary">
  <h1>welcome Miftah !</h1>
```

```
<div class="container-fluid text-capitalize ">
```

Belajar Css Dengan Bootstrap

### 3.7.5. Bootstrap Table, Image, & Button

#### 1. Bootstrap Table

```
<table class="table table-hover bg-info-subtle">
  <thead>
    <tr>
      <th scope="col">#</th>
      <th scope="col">Nama aktor</th>
      <th scope="col">negara</th>
      <th scope="col">umur</th>
    </tr>
  </thead>
  <tbody>
    <tr>
      <th scope="row">1</th>
      <td>kim nam gil</td>
      <td>korea</td>
      <td>42 th</td>
    </tr>
    <tr>
      <th scope="row">2</th>
      <td>Reza Rahadian</td>
      <td>indonesia</td>
      <td>36</td>
    </tr>
    <tr>
      <th scope="row">3</th>
      <td>Tom Holland</td>
      <td>united kingdom</td>
      <td>26 th</td>
    </tr>
  </tbody>
</table>
```

#	Nama aktor	negara	umur
1	kim nam gil	korea	42 th
2	Reza Rahadian	indonesia	36
3	Tom Holland	united kingdom	26 th



## 2. Bootstrap image

```
96 <div class="container">
97   <h2>Gambar aktor</h2>
98   
100  
102  
104 </div>
105
106
```

### Gambar aktor



## 3. Bootstrap button

```
<div class="col-lg-6 col-md-8 mx-auto">
  <h1 class="fw-light">Cari Aktor & Drama Favoritmu!</h1>
  <p class="lead text-muted">cari aktor dan drama favoritmu disini, kamu dapat menemukan aktor dan drama favoritmu disini</p>
  <p>
    <a href="#" class="btn btn-primary my-2">Main call to action</a>
    <a href="#" class="btn btn-secondary my-2">Secondary action</a>
  </p>
</div>
```

## Cari Aktor & Drama Favoritmu!

cari aktor dan drama favoritmu disini, kamu dapat menemukan aktor dan drama favoritmu disini

Main call to action

Secondary action

### 3.7.6. Bootstrap Form

```
<div class="container">
  <h3>Subscribe Now!</h3>
  <form class="form-horizontal" action="/action_page.php">
    <div class="form-group">
      <label class="control-label col-sm-2" for="email">email:</label>
      <div class="col-sm-10">
        <input type="text" class="form-control" id="email" placeholder="Enter email" name="email">
      </div>
    </div>
    <div class="form-group">
      <label class="control-label col-sm-2" for="nama">nama:</label>
      <div class="col-sm-10">
        <input type="password" class="form-control" id="nama" placeholder="Enter name" name="nama">
      </div>
    </div>
    <div class="form-group">
      <div class="col-sm-offset-2 col-sm-10">
        <button type="submit" class="btn btn-primary">Submit</button>
      </div>
    </div>
  </form>
</div>
```

#### Subscribe Now!

email:

nama: