



Filter Menu

Fiscal Years

1946

2025

Transactio...

Obligations



3 626bn

Constant Dollar Amount

213 607

Qty of Activities

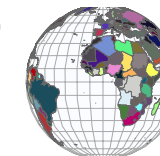
252

Number of Countries

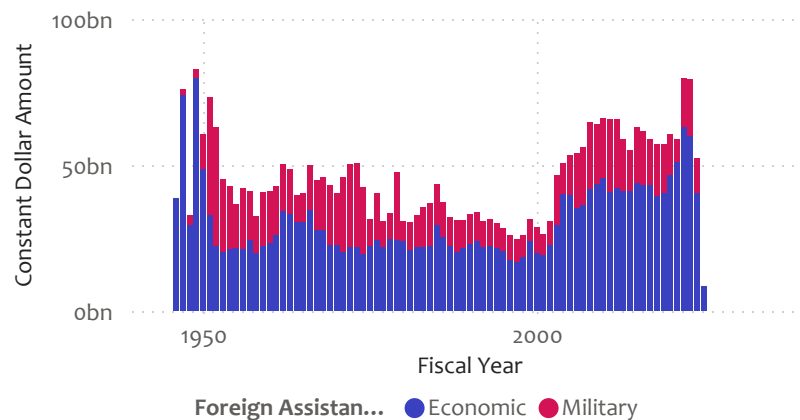
79

Years

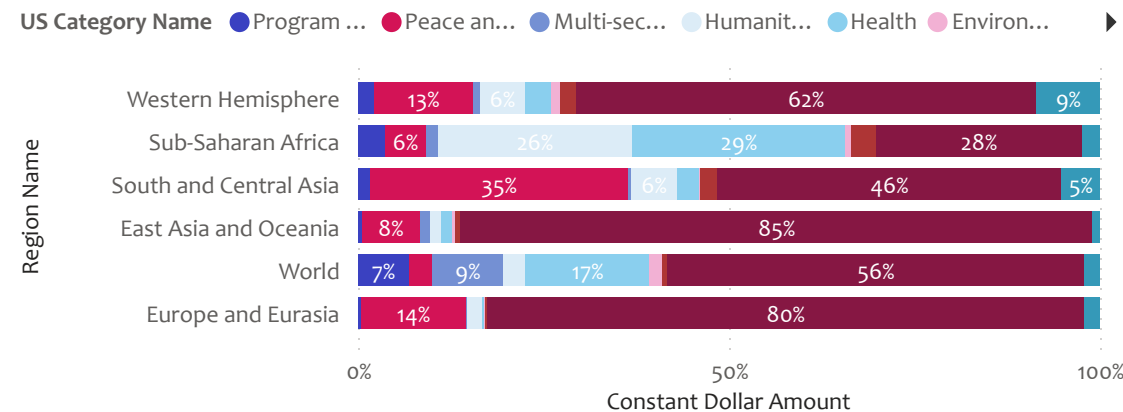
World



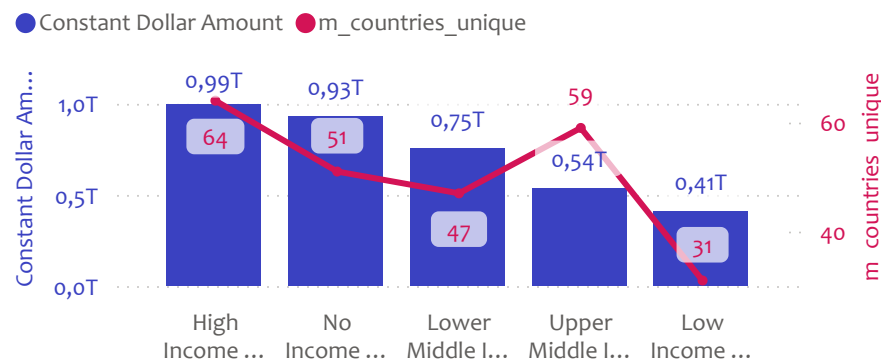
Foreign Assistance Dynamics



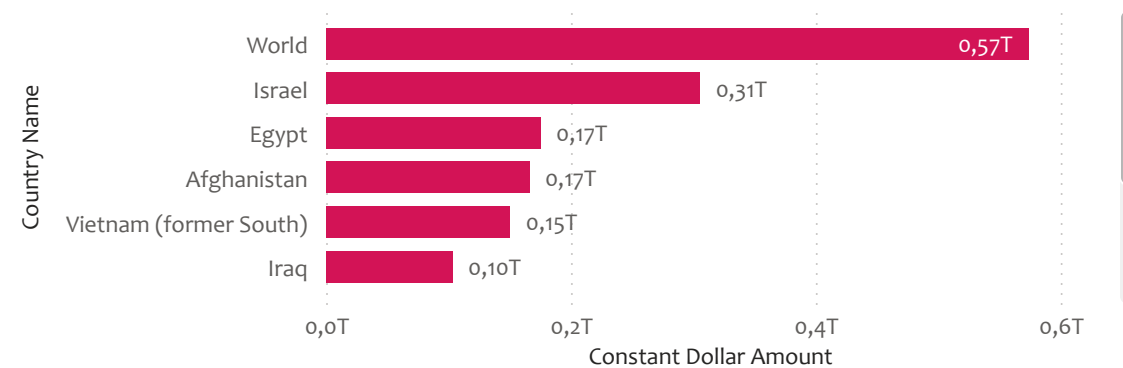
Regions vs US Category Aid



Income Groups vs # Countries



TOP-10 country-recipients



Filter Menu

century, c...

^

20

20_4

20_5

20_6

20_7

20_8

20_9



Constant Dollar Amount by Region Name and Income Group Name





USAID
FROM THE AMERICAN PEOPLE

Filter Menu

Please choose a
us category and
a century/decade
parameters



Please open "Home - Transform
Data - Edit Parameters" window

Please choose a us_category_param and
century_decade_param from provided
lists

Apply changes

Cohorts	Total_sum	# count ries	0	1	2	3	4	5	6	7
▲										
20_4	1 479 795M	63	537 484M	330 690M	217 984M	166 658M	134 863M	58 333M	21 000M	12 783M
20_5	453 179M	53	75 757M	172 638M	68 654M	54 135M	35 621M	19 691M	20 509M	6 174M
20_6	27 669M	22	3 608M	4 783M	7 462M	4 594M	3 019M	2 558M	1 644M	0M
20_7	20 205M	11	9 220M	5 999M	2 287M	1 339M	1 077M	283M	0M	0M
20_8	4 476M	9	1 560M	1 401M	1 129M	361M	26M	0M	0M	0M
20_9	80 465M	47	25 871M	16 036M	4 181M	34 378M	0M	0M	0M	0M
21_0	2 128M	20	703M	1 165M	259M	0M	0M	0M	0M	0M
21_1	685M	14	637M	48M	0M	0M	0M	0M	0M	0M
21_2	4M	3	4M	0M	0M	0M	0M	0M	0M	0M
Total	2 068 606M	242	654 844M	532 760M	301 956M	261 464M	174 606M	80 866M	43 153M	18 956M

Filter Menu

Fiscal Years

1946

2025

Transaction...

Obligations



Int. Category

Other

Int. Sector

Other Multisector

Int. Purpose

Multisector aid

Country Name

Israel

Fiscal Year

Constant Dollar Amount
3 625 948 391 219,00

Other

2 003 126 087 710,00

Governance

901 428 273 842,00

Health and Population

248 282 937 217,00

Humanitarian

212 833 038 531,00

Administrative Costs

71 050 704 137,00

Infrastructure

51 820 563 167,00

Commodity Assistance

37 875 281 924,00

Economic Growth

33 838 792 241,00

Other Multisector

1 905 342 263 837,00

Unallocated/ Unspecified

54 824 869 779,00

General Environmental...

25 575 675 504,00

General Budget Support

16 565 858 075,00

Action Relating To Debt

817 420 515,00

Multisector aid

1 901 735 548 325,00

Multisector education/...

1 423 347 709,00

Rural development

835 448 819,00

Research/scientific inst...

654 905 912,00

Urban development an...

381 399 716,00

Disaster Risk Reduction

168 991 288,00

Food security policy an...

139 680 643,00

Household food securi...

2 941 425,00

World

306 976 374 553,00

Vietnam (former South)

150 241 674 706,00

United Kingdom

91 033 579 914,00

Korea, Republic of

85 829 740 760,00

Israel

81 860 456 168,00

France

81 486 104 442,00

India

79 030 557 547,00

Egypt

69 045 072 905,00

1979

5 460 014 261,00

1985

4 694 194 508,00

1986

4 469 386 461,00

1976

4 183 282 581,00

1991

3 694 249 959,00

1977

2 938 868 916,00

1978

2 938 735 969,00

1987

2 763 327 674,00

Filter Menu

Fiscal Years

2000

2025

Transaction...

Obligations



us_category_n... x

Peace and Security

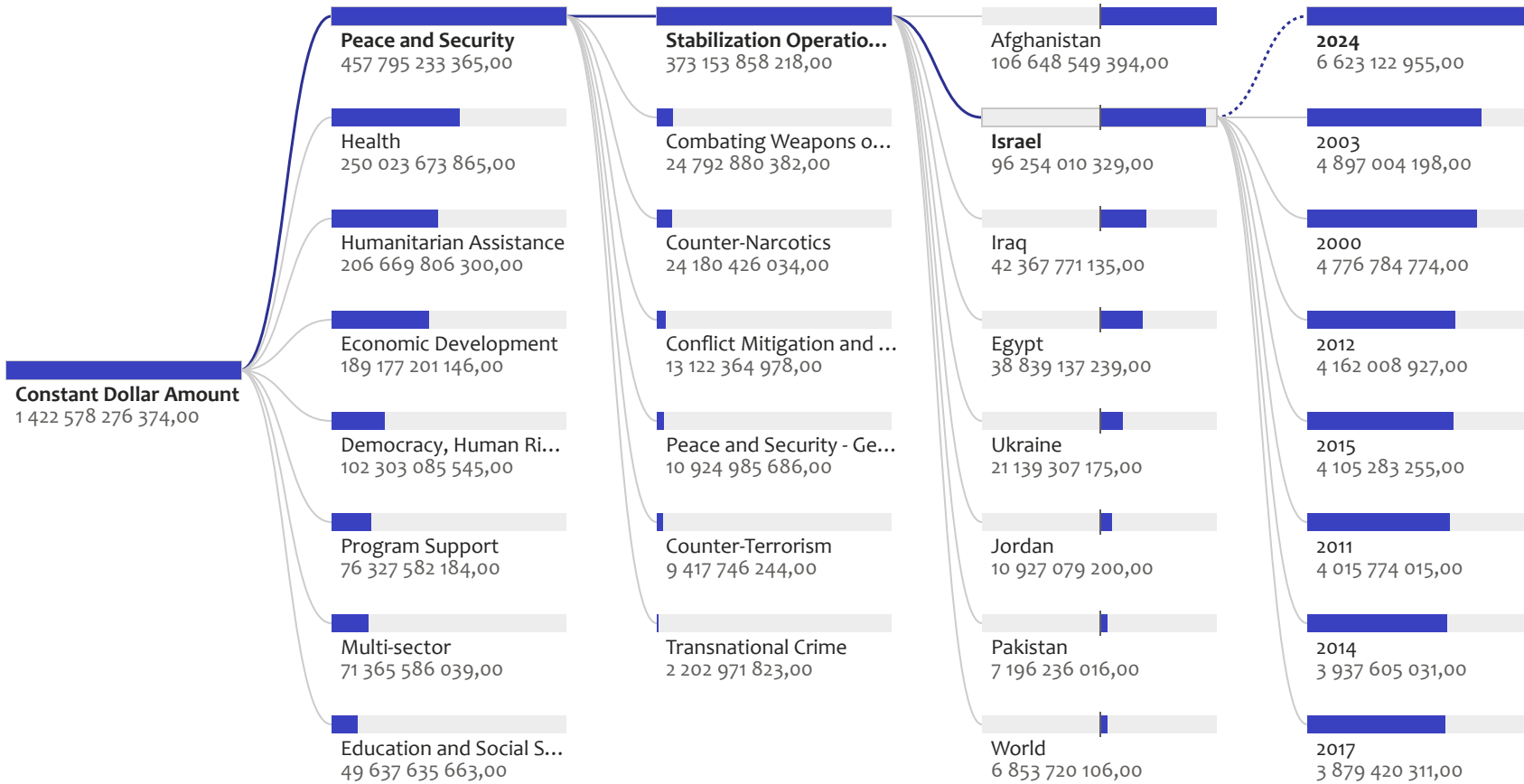
us_sector_name x

Stabilization Operatio...

Country Name x

Israel

Fiscal Year x





USAID
FROM THE AMERICAN PEOPLE

Filter Menu

Country

Brazil ×

Fiscal Years

1946

2025

Transactio...

Obligations

Brazil

Country Name

Western Hemisphere

Region Name

Upper Middle Income Country

Income Group Name



Upgrade

Country Name

c



24 451 088 420

Constant Dollar Amount

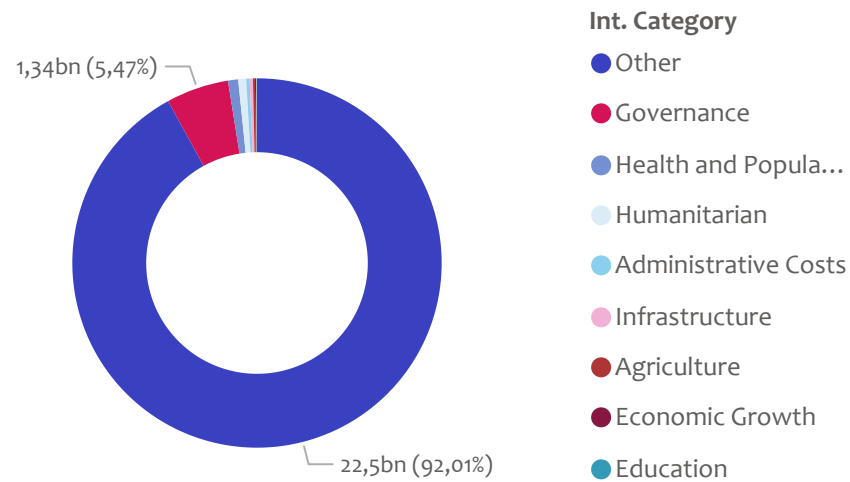
9,92%

Country to Region Share

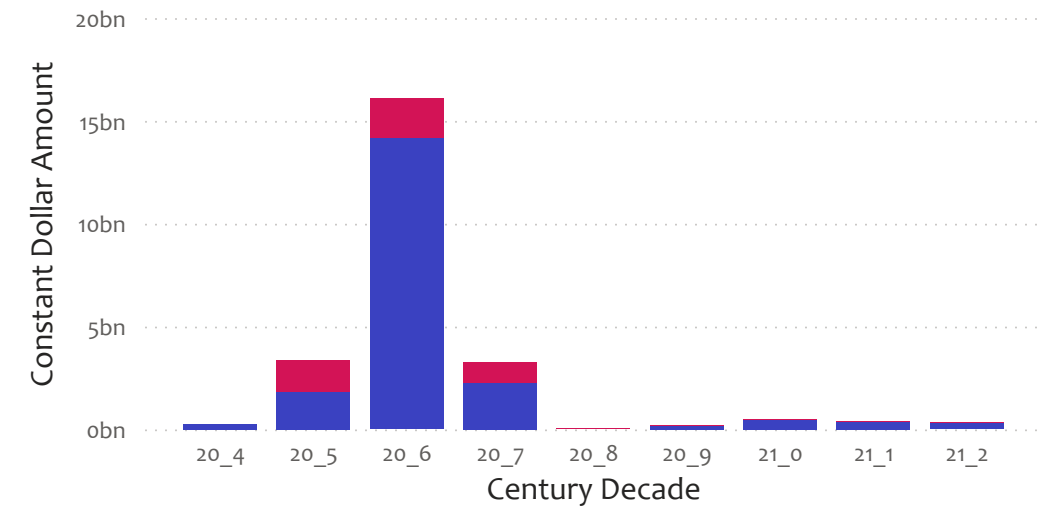
1537

Qty of Activities

Constant Dollar Amount by Int. Category



Foreign Assistance ... ● Economic ● Military





USAID
FROM THE AMERICAN PEOPLE

Filter Menu

Country

Spain

Fiscal Years

1946

2025

Transaction...

Obligations

Spain

Country Name

Europe and Eurasia

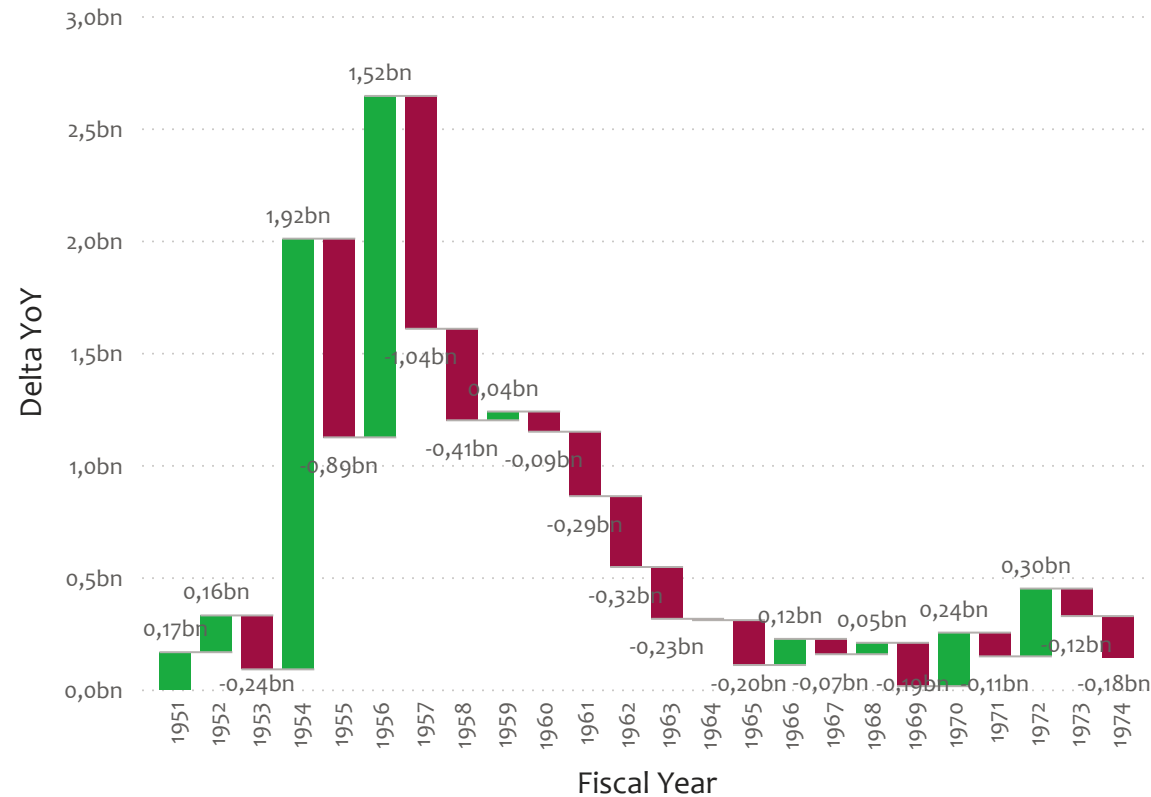
Region Name

High Income Country

Income Group Name

Delta YoY by Fiscal Year

● Increase ● Decrease ● Total



Fiscal Year	Constant Dollar Amount	Delta YoY	Percent Delta YoY
1954	2 007 863 010,00	↑ 1 918 853 635,00	2 155,79
1956	2 643 836 369,00	↑ 1 521 228 970,00	135,51
1983	1 068 727 102,00	↑ 666 509 275,00	165,71
1977	568 742 430,00	↑ 566 181 377,00	22 107,37
1972	448 925 170,00	↑ 302 071 438,00	205,70
1970	252 763 237,00	↑ 238 652 751,00	1 691,31
1951	165 453 428,00	↑ 165 453 428,00	
1952	329 219 091,00	↑ 163 765 663,00	98,98
1966	224 688 490,00	↑ 116 417 063,00	107,52
1979	589 369 756,00	↑ 63 281 089,00	12,03
1968	207 301 625,00	↑ 50 924 049,00	32,56
1959	1 237 741 772,00	↑ 39 147 658,00	3,27
1982	402 217 827,00	↑ 20 924 530,00	5,49
2010	22 283 505,00	↑ 18 910 551,00	560,65
2007	3 621 111,00	↑ 3 603 654,00	20 643,03
2009	3 372 954,00	↑ 3 359 084,00	24 218,34
Total	22 902 943 983,00		

Filter Menu

Country

Brazil

×

▼

Fiscal Years

1946

2025

○

○

Transactio...

Obligations

▼

Brazil

Country Name

Western Hemisphere

Region Name

Upper Middle Income Country

Income Group Name

Constant Dollar Amount by US Category and Decade												
US Category Name	Century Decade										Total	<div><div></div><div>16.1B</div><div>12.9B</div><div>9.7B</div><div>6.5B</div><div>3.2B</div><div>361.7K</div></div>
	20_4	20_5	20_6	20_7	20_8	20_9	21_0	21_1	21_2			
	Democracy, Hum...	(Blank)	(Blank)	(Blank)	(Blank)	5.6M	24.3M	20.7M	15.7M	7.5M	73.8M	
	Economic Devel...	253.0M	3.3B	16.1B	2.3B	34.4M	129.5M	109.7M	81.3M	72.1M	22.4B	
	Education and ...	(Blank)	(Blank)	(Blank)	(Blank)	(Blank)	(Blank)	27.4M	2.5M	2.7M	32.6M	
	Environment	(Blank)	(Blank)	(Blank)	(Blank)	(Blank)	(Blank)	91.4M	96.1M	25.8M	213.2M	
	Health	(Blank)	(Blank)	(Blank)	(Blank)	(Blank)	1.2M	97.2M	46.7M	55.2M	200.3M	
	Humanitarian A...	(Blank)	(Blank)	(Blank)	(Blank)	(Blank)	7.3M	3.1M	53.8M	128.8M	192.9M	
	Multi-sector	(Blank)	(Blank)	(Blank)	(Blank)	(Blank)	2.7M	1.9M	1.4M	602.2K	6.7M	
	Peace and Secu...	(Blank)	(Blank)	(Blank)	956.8M	361.7K	26.5M	136.0M	59.1M	19.7M	1.2B	
	Program Supp...	(Blank)	(Blank)	(Blank)	(Blank)	(Blank)	(Blank)	21.4M	46.1M	20.5M	88.0M	
Total	253.0M	3.3B	16.1B	3.3B	40.4M	191.6M	508.8M	402.5M	332.9M			



USAID
FROM THE AMERICAN PEOPLE

Spain

Country Name

Europe and Eurasia

Region Name

High Income Country

Income Group Name

Filter Menu

Country

Spain ×

Fiscal Years

1946

2025



Transactio...

Obligations

Constant Dollar Amount by US Category Name and US Sector Name

Economic Development

Peace and Security

US Category Name

● Economic Development

● Peace and Security

● Environment

● Multi-sector

● Humanitarian Assistance

● Democracy, Human Rights, and Governance

● Health

● Program Support

Macroeconomic Foundation for Growth 15,54bn

Stabilization Operations an...