

Norway

**Elisabeth Ivarsflaten, Coordinator, University of Bergen
, Scientific team, University of Bergen and UNI Research Rokkan Centre**

Norwegian Citizen Panel 2017

Study Documentation

May 12, 2017

Metadata Production

Metadata Producer(s)	Asle Høgestøl , ideas2evidence , Coordinator Øivind Skjervheim , ideas2evidence , Coordinator Olav Bjørnbekk , ideas2evidence , Project team member Jostein Ryssevik , ideas2evidence , Quality assurance
Production Date	May 8, 2017
Identification	NMP-17-1

Table of Contents

Overview.....	4
Scope & Coverage.....	4
Producers & Sponsors.....	4
Sampling.....	4
Data Collection.....	5
Files Description.....	7
Norwegian Citizen Panel - wave 8.....	7
Variables List.....	8
Norwegian Citizen Panel - wave 8.....	8
Variables Description.....	44
Norwegian Citizen Panel - wave 8.....	45

Norwegian Citizen Panel 2017

Overview

Identification	NMP-17-1
-----------------------	----------

Abstract

The Norwegian Citizen Panel is a platform for internet surveys of public opinion in important areas of society and politics in Norway. Participants are randomly recruited from the Norwegian population register, and they are encouraged to participate over time. The panel was fielded for the first time the fall of 2013 and as of 2017 the survey is carried out three times a year. The University of Bergen owns and is responsible for the Citizen panel. The company Ideas 2 Evidence recruits respondents, produces the survey, and provides documentation of the data. Data is stored and shared by the Norwegian Social Science Data services (NSD). The Norwegian Citizen Panel welcomes research proposals for survey content. More information about calls and other updates is available at www.medborger.uib.no <<http://www.medborger.uib.no>>

Unit of Analysis	Individuals
-------------------------	-------------

Scope & Coverage

<u>Countries</u>	Norway
-------------------------	--------

Geographic Coverage

National geographic coverage. Counties as geographic coding.

Universe

Norwegian Citizens above the age of 18.

Producers & Sponsors

Primary Investigator(s)	Elisabeth Ivarsflaten, Coordinator, University of Bergen , Scientific team, University of Bergen and UNI Research Rokkan Centre
Other Producer(s)	Asle Høgestøl , ideas2evidence , Coordinator Øivind Skjervheim , ideas2evidence , Coordinator Olav Bjørnbekk , ideas2evidence , Project team member Jostein Ryssevik , ideas2evidence , Quality assurance

Sampling

Sampling Procedure

Members of the Norwegian Citizen Panel have been recruited in three waves, wave 1, wave 3 and wave 8. In wave 1, 4.870 panel members were recruited (see documentation from wave 1). In wave 3, 5.623 members were recruited (see documentation from wave 3). In wave 8, 4245 new members were recruited.

In wave 1 and 3 a gross sample of 25 000 individuals was randomly drawn from the Norwegian National Population Registry. The sampling procedure of wave 8 equals that of wave 1 and 3, but with a gross sample of 22 000 individuals.

This National Population Registry includes everyone born in Norway as well as former and current inhabitants. The Norwegian Tax Administration is responsible for the register, but the administration is partly outsourced to the private IT-company Evry. Evry drew the sample on behalf of the Citizen Panel after the necessary permissions were acquired from the Norwegian Tax Administration.

22 000 individuals over the age of 18 were randomly drawn from the register. The extracted data was a) last name, b) first name, c) address, d) gender, and e) age. The sample excluded people with no current home address in Norway.

Weighting

To compensate for the observed bias, a set of weights has been calculated. The weights equal the relation between a given strata in the population and the total population, divided by the relation between a given strata in the net sample and the total net sample. This procedure returns values around 1, but above 0. Respondents who are underrepresented will receive a weight above 1 and respondents who are overrepresented a weight below 1. The weights of the different strata are listed in the documentation report (table 8 in the appendix).

When calculating the weights, the information regarding the respondent's geographical location, gender and age are based on registry data. These attributes were included in the sample file we received from the Norwegian Population Register. Information regarding the level of education is provided by the respondents when answering the questionnaire. Approximately 9 percent of the net sample did not answer this question. Because of this, two different weights have been calculated:

- Weight 1 based on demographic variables (age, gender and geography)
- Weight 2 combining the demographic variables with education. Respondents with missing data on the education variable are only weighted on demography (the education component of the weight is set to 1 in these cases).

When applied, both weights will provide a weighted N equal to the number of cases in the dataset.

We will strongly recommend using weight 2 in any statistical analysis, as this weight provides the most accurate compensation for the various sources of bias in the net sample.

Data Collection

Data Collection Mode	<p>The survey is based on a online questionnaire with postal recruitment.</p> <p>New panel members were recruited in multiple steps.</p> <p>First, letters were sent to everyone in the sample. The letters contained the following information: a) a description of the project, b) the Citizen Panel's policy on privacy and measures taken to protect the anonymity of the participants, c) the time-frame of the project, d) the participants' rights to opt of the panel at any time in the future, e) contact information for the people responsible for the project, f) a unique log-in id and the web address to the panel's web site and g) the estimated time required to complete the survey (20 minutes).</p> <p>In order to maximize the response rate, an incentive in the form of a travel gift card is included in the project. The value of the gift card is 25 000 NOK. To enter the lottery respondents were required to join the panel and provide their email addresses. Respondents were asked to register on the panel's web site and log into the survey using the unique ID-code provided in their personal letter. Information on the lottery was included in all correspondence with respondents.</p> <p>The letter was posted 06th of March 2017.</p> <p>A reminder post card was sent on the 16th of March 2017 to those respondents who a) had not logged into the survey, or b) had neither completed the survey nor provided their email address. Respondents were encouraged to join the panel, with reference to the invitation letter. The unique log-in ID provided in the original letter was also included in the post card.</p> <p>Thereafter, respondent that had not responded to the survey received a text message 30th of March 2017. The log-in ID was given in the text message. Respondents without a registered phone number received a second post card reminder. The post cards were sent out on the 28th of March 2017.</p> <p>Data collection among existing panel members was conducted in parallel with the recruitment of, and data collection among, new members. They received an invitation to survey to their e-mail account on the 07th of March 2017. The first and second reminders were also sent to their e-mail account, on the 10th and 16th of March respectively.</p>
-----------------------------	---

Existing panel members with registered phone number also received a reminder as a text message. Panel members without registered phone number received the reminder as an email. These last reminders were sent out on the 21st of March 2017

Depositor(s)	
---------------------	--

Files Description

Dataset contains 1 file(s)

Norwegian Citizen Panel - wave 8	
# Cases	8613
# Variable(s)	590

Variables List

Dataset contains 590 variable(s)

File Norwegian Citizen Panel - wave 8							
#	Name	Label	Type	Format	Valid	Invalid	Question
1	responseid	responseid	discrete	numeric-12.0	8612	1	-
2	r8interv ..	Date of when the respondent first opened the questionnaire.	discrete	character-11	8612	-	-
3	r8interv ..	Date of when the respondentn completed the questionnaire.	discrete	character-11	-	-	-
4	r8u	Thematical sub-group from wave 1-7. New thematical sub-groups are defined in wave 8. These are defined in variable R8v.	discrete	numeric-12.0	4435	4178	-
5	r8rekrut ..	The wave the respondent was recruited.	discrete	numeric-12.0	8612	1	-
6	r8frflyk ..	Background variabel for R8FRflykt. Variable equals 1 if respondent is asked r6friiv1_1.	discrete	numeric-12.0	8612	1	-
7	r8km4_b ..	Background variabel for R8KM4b. Variable equals 1 if respondent is asked r7dvh_1.	discrete	numeric-12.0	8612	1	-
8	r8km5_fi ..	Background variabel for R8KM5. Variable equals 1 if respondent is asked R7KM5.	discrete	numeric-12.0	8612	1	-
9	r8browse ..	Browertype used by respondent to complete the questionnaire	discrete	character-16	8612	0	-
10	r8browse ..	Browser version used by respondent to complete the questionnaire	discrete	character-4	8612	0	-
11	r8mobil	Determines if the respondents uses smart phone to answer the questionnaire	discrete	numeric-12.0	8612	1	-
12	r8opplos ..	Screen resolution of the applied device used to complete the questionnaire	discrete	character-8	8612	0	-
13	r8enhets ..	Determines respondents device type used to complete the questionnaire	discrete	numeric-12.0	8612	1	-
14	r8advanc ..	Determine whether the respondent's browser supports Advanced WI Features that require client side scripts, such as sliders, drag-n-drop ranking, images instead of radio-buttons/ check-boxes etc.	discrete	character-5	8612	0	-
15	r8v	[The questionnaire is roughly divided into four groups. The respondents only answer	discrete	numeric-12.0	8612	1	-

File Norwegian Citizen Panel - wave 8							
#	Name	Label	Type	Format	Valid	Invalid	Question
		questions connected to one of these four groups. This variable randomizes all respondents (new and old) into one of these four thematic groups.]					
16	r8k1	Interest in politics	discrete	numeric-12.0	8612	1	In general, how interested are you in politics?
17	r8k204	Would vote for following party at parliamentary election tomorrow	discrete	numeric-12.0	8612	1	Which party would you vote for if there were a parliamentary election tomorrow?
18	r8k204_1..	Would vote for following party at parliamentary election tomorrow, other [anonymized]	discrete	character-21	0	-	Which party would you vote for if there were a parliamentary election tomorrow?
19	r8k8_1	Self-placement on political scale	discrete	numeric-12.0	8612	1	Where would you place yourself on such a scale?
20	r8km1	Thoughts when you hear/read the words "global warming" [anonymized]	discrete	character-54	0	-	What do you think when you hear or read the words "global warming"?
21	r8k13	How much the political system in Norway allows you to have a say in what the government does	discrete	numeric-12.0	8612	1	How much would you say the political system in Norway allows people like you to have a say in what the government does?
22	r8k14	Statement: Sometimes politics is so complicated that I do not understand what it's about	discrete	numeric-12.0	8612	1	Sometimes politics is so complicated that people like me do not understand what it's about.
23	r8k10	Perception of the economic situation in Norway	discrete	numeric-12.0	8612	1	How do you perceive the current economic situation to be in Norway?
24	r8tilfre..	Satisfied with: The government in Norway	discrete	numeric-12.0	8612	1	How satisfied are you with the present government in Norway?
25	r8tilfre..	Satisfied with: How democracy works in Norway	discrete	numeric-12.0	8612	1	How satisfied are you with the way in which democracy works in Norway?
26	r8k15	Can most people be trusted?	discrete	numeric-12.0	8612	1	Would you say that most people in general can be trusted, or do you think that one cannot be careful enough when dealing with others?
27	r8straff	Assertion: Violent crimes should be punished more severely	discrete	numeric-12.0	8612	1	Violent crimes should be punished far more severely than at present.
28	r8vekst	Assertion: Economic growth should be safeguarded through the development of industry, even if it conflicts with environmental interests	discrete	numeric-12.0	8612	1	Economic growth should be safeguarded through the development of industry, even if it comes into conflict with environmental interests.
29	r8storstat	Assertion: Government should contribute to reducing income differences	discrete	numeric-12.0	8612	1	The government should contribute to reducing income differences in society.
30	r8egenin..	Assertion: People should work hard through own efforts without counting on help	discrete	numeric-12.0	8612	1	People should work hard to get ahead through their own efforts without counting on help from others.

File Norwegian Citizen Panel - wave 8

#	Name	Label	Type	Format	Valid	Invalid	Question
31	r8parlik ..	Assertion: Heterosexual and homosexual couples should have equal rights	discrete	numeric-12.0	8612	1	Heterosexual and homosexual couples should have equal rights.
32	r8euint	Assertion: European integration through the EU gone too far	discrete	numeric-12.0	8612	1	European integration through the EU has gone too far.
33	r8innvan ..	Assertion: Immigration a threat to Norwegian culture	discrete	numeric-12.0	8612	1	Immigration poses a serious threat to Norwegian culture.
34	r8bekym ..	[Randomly chooses if R8BEKYM_comment should be asked to the respondent.]	discrete	numeric-12.0	8612	1	-
35	r8bekym	Concern about climate change	discrete	numeric-12.0	8612	1	How concerned are you about climate change?
36	r8bekym ..	Comments to concern about climate change [anonymized]	discrete	character-53	0	-	If you have any comments, please write them here.
37	r8fr1 fr ..	Volunteering: Art and culture, band and choir	discrete	numeric-12.0	8612	1	Art and culture, band and choir
38	r8fr1 fr ..	Volunteering: Athletics and sport	discrete	numeric-12.0	8612	1	Athletics and sport
39	r8fr1 fr ..	Volunteering: Hobbies, recreation, outdoor activity	discrete	numeric-12.0	8612	1	Hobbies, recreation, outdoor activity
40	r8fr1 fr ..	Volunteering: Education, training and research	discrete	numeric-12.0	8612	1	Education, training and research
41	r8fr1 fr ..	Volunteering: Health, nursing and rescue work	discrete	numeric-12.0	8612	1	Health, nursing and rescue work
42	r8fr1 fr ..	Volunteering: Social services and substance abuse care	discrete	numeric-12.0	8612	1	Social services and substance abuse care
43	r8fr1 fr ..	Volunteering: Nature, environmental and animal protection	discrete	numeric-12.0	8612	1	Nature, environmental and animal protection
44	r8fr1 fr ..	Volunteering: Residents' associations, community associations and local neighbourhood	discrete	numeric-12.0	8612	1	Residents' associations, community associations and local neighbourhood
45	r8fr1 fr ..	Volunteering: Housing co-operatives and housing associations	discrete	numeric-12.0	8612	1	Housing co-operatives and housing associations
46	r8fr1 fr ..	Volunteering: Rights, support and advocacy work	discrete	numeric-12.0	8612	1	Rights, support and advocacy work
47	r8fr1 fr ..	Volunteering: Political parties	discrete	numeric-12.0	8612	1	Political parties
48	r8fr1 fr ..	Volunteering: International exchange, emergency help, assistance and human rights work	discrete	numeric-12.0	8612	1	International exchange, emergency help, assistance and human rights work
49	r8fr1 fr ..	Volunteering: Vocational, industry and trade unions and associations	discrete	numeric-12.0	8612	1	Vocational, industry and trade unions and associations
50	r8fr1 fr ..	Volunteering: Religion and beliefs including the Church of Norway	discrete	numeric-12.0	8612	1	Religion and beliefs including the Church of Norway

File Norwegian Citizen Panel - wave 8							
#	Name	Label	Type	Format	Valid	Invalid	Question
51	r8fr1_fr..	Volunteering: Immigrant organisations	discrete	numeric-12.0	8612	1	Immigrant organisations
52	r8fr1_fr..	Volunteering: Other, specify	discrete	numeric-12.0	8612	1	Other, specify
53	r8fr1_fr..	Volunteering: Other, specify [anonymized]	discrete	character-52	0	-	Other, specify
54	r8fr1_fr..	No, not volunteering	discrete	numeric-12.0	8612	1	No
55	r8fr1_fr..	[Background variable. Variabel =1 if respondent has carried out volunteer work (R8FR1_friv).]	discrete	numeric-12.0	2220	6393	-
56	r8frtidaar	Time spent on voluntary work an average week	discrete	numeric-12.0	8612	1	How much time do you ordinarily spend on voluntary work in an average week?
57	r8frfriv..	Has during the past 4 weeks carried out voluntary work	discrete	numeric-12.0	8612	1	Have you during the past 4 weeks carried out voluntary work?
58	r8frfriv..	Has during the past 4 weeks carried out voluntary work on Sundays	discrete	numeric-12.0	8612	1	Have you during the past 4 weeks carried out voluntary work on Sundays?
59	r8frfriv..	How many Sundays you have carried out voluntary work during the last 4 weeks	discrete	numeric-12.0	8612	1	On how many Sundays have you carried out voluntary work during the last 4 weeks?
60	r8frfriv..	Hours of voluntary work carried out on an average Sunday during the last 4 weeks	discrete	numeric-12.0	8612	1	Over the last 4 weeks, about how many hours of voluntary work have you carried out on an average Sunday?
61	r8frutsa..	Statement volunteering: Get involved in initiatives, but seldom in regular meetings	discrete	numeric-12.0	8612	1	I will gladly get involved in specific initiatives started up by the organisation(s), but I am seldom able to participate in regular meetings
62	r8frutsa..	Statement volunteering: More content with myself	discrete	numeric-12.0	8612	1	As a volunteer I am more content with myself
63	r8frutsa..	Statement volunteering: Feel important	discrete	numeric-12.0	8612	1	I feel important when I am working as a volunteer
64	r8fr1med..	Member of organisation within: Arts and culture, bands and choirs	discrete	numeric-12.0	8612	1	Arts and culture, bands and choirs
65	r8fr1med..	Member of organisation within: Athletics and sport	discrete	numeric-12.0	8612	1	Athletics and sport
66	r8fr1med..	Member of organisation within: Hobbies, leisure activities, outdoor activities	discrete	numeric-12.0	8612	1	Hobbies, leisure activities, outdoor activities
67	r8fr1med..	Member of organisation within: Education, training and research	discrete	numeric-12.0	8612	1	Education, training and research
68	r8fr1med..	Member of organisation within: Health, care and rescue work	discrete	numeric-12.0	8612	1	Health, care and rescue work
69	r8fr1med..	Member of organisation within: Social services and substance abuse	discrete	numeric-12.0	8612	1	Social services and substance abuse
70	r8fr1med..	Member of organisation within: Nature, environment and animal protection	discrete	numeric-12.0	8612	1	Nature, environment and animal protection

File Norwegian Citizen Panel - wave 8							
#	Name	Label	Type	Format	Valid	Invalid	Question
71	r8fr1med..	Member of organisation within: Neighbourhood associations, special interest groups and local community	discrete	numeric-12.0	8612	1	Neighbourhood associations, special interest groups and local community
72	r8fr1med..	Member of organisation within: Housing cooperatives and housing associations	discrete	numeric-12.0	8612	1	Housing cooperatives and housing associations
73	r8fr1med..	Member of organisation within: Civil liberties, support work and advocacy work	discrete	numeric-12.0	8612	1	Civil liberties, support work and advocacy work
74	r8fr1med..	Member of organisation within: Political parties	discrete	numeric-12.0	8612	1	Political parties
75	r8fr1med..	Member of organisation within: International exchanges, emergency relief, aid and human rights work	discrete	numeric-12.0	8612	1	International exchanges, emergency relief, aid and human rights work
76	r8fr1med..	Member of organisation within: Professional associations, industry associations and trade unions	discrete	numeric-12.0	8612	1	Professional associations, industry associations and trade unions
77	r8fr1med..	Member of organisation within: Religion and spirituality including the Norwegian church	discrete	numeric-12.0	8612	1	Religion and spirituality including the Norwegian church
78	r8fr1med..	Member of organisation within: Immigrant organisations	discrete	numeric-12.0	8612	1	Immigrant organisations
79	r8fr1med..	Member of organisation within: [Other]	discrete	numeric-12.0	8612	1	Other [^f('R8FR1_friv_15_other')^]]
80	r8frtida..	Time spent participating in member activities in a voluntary organisation the last year	discrete	numeric-12.0	8612	1	If you think about the last year as a whole, roughly how much time did you spend participating in member activities in a voluntary organisation?
81	r8fr1ver..	Position of trust within: Arts and culture, bands and choirs	discrete	numeric-12.0	8612	1	Arts and culture, bands and choirs
82	r8fr1ver..	Position of trust within: Athletics and sport	discrete	numeric-12.0	8612	1	Athletics and sport
83	r8fr1ver..	Position of trust within: Hobbies, leisure activities, outdoor activities	discrete	numeric-12.0	8612	1	Hobbies, leisure activities, outdoor activities
84	r8fr1ver..	Position of trust within: Education, training and research	discrete	numeric-12.0	8612	1	Education, training and research
85	r8fr1ver..	Position of trust within: Health, care and rescue work	discrete	numeric-12.0	8612	1	Health, care and rescue work
86	r8fr1ver..	Position of trust within: Social services and substance abuse	discrete	numeric-12.0	8612	1	Social services and substance abuse
87	r8fr1ver..	Position of trust within: Nature, environment and animal protection	discrete	numeric-12.0	8612	1	Nature, environment and animal protection
88	r8fr1ver..	Position of trust within: Neighbourhood associations,	discrete	numeric-12.0	8612	1	Neighbourhood associations, special interest groups and local community

File Norwegian Citizen Panel - wave 8

#	Name	Label	Type	Format	Valid	Invalid	Question
		special interest groups and local community					
89	r8fr1ver ..	Position of trust within: Housing cooperatives and housing associations	discrete	numeric-12.0	8612	1	Housing cooperatives and housing associations
90	r8fr1ver ..	Position of trust within: Civil liberties, support work and advocacy work	discrete	numeric-12.0	8612	1	Civil liberties, support work and advocacy work
91	r8fr1ver ..	Position of trust within: Political parties	discrete	numeric-12.0	8612	1	Political parties
92	r8fr1ver ..	Position of trust within: International exchanges, emergency relief, aid and human rights work	discrete	numeric-12.0	8612	1	International exchanges, emergency relief, aid and human rights work
93	r8fr1ver ..	Position of trust within: Professional associations, industry associations and trade unions	discrete	numeric-12.0	8612	1	Professional associations, industry associations and trade unions
94	r8fr1ver ..	Position of trust within: Religion and spirituality including the Norwegian church	discrete	numeric-12.0	8612	1	Religion and spirituality including the Norwegian church
95	r8fr1ver ..	Position of trust within: Immigrant organisations	discrete	numeric-12.0	8612	1	Immigrant organisations
96	r8fr1ver ..	Position of trust within: [Other]	discrete	numeric-12.0	8612	1	Other ['(R8FR1_friv_15_other)']
97	r8frflyk ..	Contribution refugee situation: Donation	discrete	numeric-12.0	8612	1	Donation (e.g. money/clothing/equipment)
98	r8frflyk ..	Contribution refugee situation: Physical contribution	discrete	numeric-12.0	8612	1	Physical contribution (e.g. given out food/clothing/equipment directly to refugees)
99	r8frflyk ..	Contribution refugee situation: Administrative contribution	discrete	numeric-12.0	8612	1	Administrative contribution (e.g. coordinated action/information work)
100	r8frflyk ..	Contribution refugee situation: Other form of contribution	discrete	numeric-12.0	8612	1	Other form of contribution; specify:
101	r8frflyk ..	Contribution refugee situation: Other form of contribution [anonymized]	discrete	character-52	0	-	Other form of contribution; specify:
102	r8frflyk ..	Contribution refugee situation: No, none of these	discrete	numeric-12.0	8612	1	No, none of these
103	r8frflyk ..	What kind of contribution: Gave money	discrete	numeric-12.0	8612	1	Gave money
104	r8frflyk ..	What kind of contribution: Gave clothing/equipment/ food	discrete	numeric-12.0	8612	1	Gave clothing/equipment/food
105	r8frflyk ..	What kind of contribution: Gave out clothing/equipment/ food directly to refugees	discrete	numeric-12.0	8612	1	Gave out clothing/equipment/food directly to refugees
106	r8frflyk ..	What kind of contribution: Acted as a refugee guide	discrete	numeric-12.0	8612	1	Acted as a refugee guide

File Norwegian Citizen Panel - wave 8

#	Name	Label	Type	Format	Valid	Invalid	Question
107	r8frflyk ..	What kind of contribution: Acted as visiting friend/ social contact	discrete	numeric-12.0	8612	1	Acted as visiting friend/social contact
108	r8frflyk ..	What kind of contribution: Helped with homework/ lessons	discrete	numeric-12.0	8612	1	Helped with homework/lessons
109	r8frflyk ..	What kind of contribution: Organised gatherings	discrete	numeric-12.0	8612	1	Organised gatherings
110	r8frflyk ..	What kind of contribution: Helped with teaching Norwegian/other teaching	discrete	numeric-12.0	8612	1	Helped with teaching Norwegian/other teaching
111	r8frflyk ..	What kind of contribution: Helped with organisation and activities	discrete	numeric-12.0	8612	1	Helped with organisation and activities (e.g. at asylum seekers' centre)
112	r8frflyk ..	What kind of contribution: Housed refugees at home	discrete	numeric-12.0	8612	1	Housed refugees at home
113	r8frflyk ..	What kind of contribution: Administered/coordinated volunteers	discrete	numeric-12.0	8612	1	Administered/coordinated volunteers
114	r8frflyk ..	What kind of contribution: Information work	discrete	numeric-12.0	8612	1	Information work
115	r8frflyk ..	What kind of contribution: Editing/moderating websites	discrete	numeric-12.0	8612	1	Editing/moderating websites (inc. social media)
116	r8frflyk ..	What kind of contribution: Other	discrete	numeric-12.0	8612	1	Other, specify:
117	r8frflyk ..	What kind of contribution: Other [anonymized]	discrete	character-52	0	-	Other, specify:
118	r8frflyk ..	Voluntary work for whom, refugee situation: Traditional voluntary organisation	discrete	numeric-12.0	8612	1	A traditional voluntary organisation (e.g. Red Cross, Norwegian People's Aid)
119	r8frflyk ..	Voluntary work for whom, refugee situation: Newly- formed initiative/organisation	discrete	numeric-12.0	8612	1	A newly-formed initiative/organisation (e.g. Refugees Welcome to Norway, Drop in the Ocean)
120	r8frflyk ..	Voluntary work for whom, refugee situation: Public body	discrete	numeric-12.0	8612	1	A public body (municipality, agency etc.)
121	r8frflyk ..	Voluntary work for whom, refugee situation: Private body	discrete	numeric-12.0	8612	1	A private body
122	r8frflyk ..	Voluntary work for whom, refugee situation: Asylum seekers' centre	discrete	numeric-12.0	8612	1	An asylum seekers' centre (public or private)
123	r8frflyk ..	Voluntary work for whom, refugee situation: Own initiative/together with friends and family	discrete	numeric-12.0	8612	1	Organised work on own initiative/ together with friends and family
124	r8frflyk ..	Voluntary work for whom, refugee situation: Other	discrete	numeric-12.0	8612	1	Other, specify:
125	r8frflyk ..	Voluntary work for whom, refugee situation: Other [anonymized]	discrete	character-21	0	-	Other, specify:

File Norwegian Citizen Panel - wave 8							
#	Name	Label	Type	Format	Valid	Invalid	Question
126	r8frflyk ..	How did you become a volunteer: Invited by organisation	discrete	numeric-12.0	8612	1	Was invited by an organisation
127	r8frflyk ..	How did you become a volunteer: Invited via Facebook group	discrete	numeric-12.0	8612	1	Was invited via a Facebook group; specify which group:
128	r8frflyk ..	How did you become a volunteer: Invited via Facebook group [anonymized]	discrete	character-26	0	-	Was invited via a Facebook group; specify which group:
129	r8frflyk ..	How did you become a volunteer: Invited via the municipality	discrete	numeric-12.0	8612	1	Was invited via the municipality in which I live
130	r8frflyk ..	How did you become a volunteer: Invited via asylum seekers' centre	discrete	numeric-12.0	8612	1	Was invited via an asylum seekers' centre
131	r8frflyk ..	How did you become a volunteer: Invited via private company	discrete	numeric-12.0	8612	1	Was invited via a private company
132	r8frflyk ..	How did you become a volunteer: Invited by own workplace/place of study	discrete	numeric-12.0	8612	1	Was invited by my own workplace/place of study
133	r8frflyk ..	How did you become a volunteer: Invited by close friends	discrete	numeric-12.0	8612	1	Was invited by close friends
134	r8frflyk ..	How did you become a volunteer: Invited by acquaintances	discrete	numeric-12.0	8612	1	Was invited by acquaintances
135	r8frflyk ..	How did you become a volunteer: Invited by other persons	discrete	numeric-12.0	8612	1	Was invited by other persons
136	r8frflyk ..	How did you become a volunteer: Own initiative	discrete	numeric-12.0	8612	1	Took the initiative myself
137	r8frflyk ..	How did you become a volunteer: Other	discrete	numeric-12.0	8612	1	Other, specify:
138	r8frflyk ..	How did you become a volunteer: Other [anonymized]	discrete	character-28	0	-	Other, specify:
139	r8frflyk ..	How did you find out about the possibility to contribute to the refugee situation as a volunteer: Coverage in media	discrete	numeric-12.0	8612	1	Advertising or coverage in newspapers, online newspapers, TV or radio
140	r8frflyk ..	How did you find out about the possibility to contribute to the refugee situation as a volunteer: By e-mail	discrete	numeric-12.0	8612	1	By e-mail
141	r8frflyk ..	How did you find out about the possibility to contribute to the refugee situation as a volunteer: On Facebook	discrete	numeric-12.0	8612	1	On Facebook
142	r8frflyk ..	How did you find out about the possibility to contribute to the refugee situation as a volunteer: On other social media (e. g. Twitter)	discrete	numeric-12.0	8612	1	On other social media (e. g. Twitter)

File Norwegian Citizen Panel - wave 8

#	Name	Label	Type	Format	Valid	Invalid	Question
143	r8frflyk ..	How did you find out about the possibility to contribute to the refugee situation as a volunteer: By SMS	discrete	numeric-12.0	8612	1	By SMS text
144	r8frflyk ..	How did you find out about the possibility to contribute to the refugee situation as a volunteer: By telephone	discrete	numeric-12.0	8612	1	By telephone
145	r8frflyk ..	How did you find out about the possibility to contribute to the refugee situation as a volunteer: By face-to-face contact	discrete	numeric-12.0	8612	1	By face-to-face contact
146	r8frflyk ..	How did you find out about the possibility to contribute to the refugee situation as a volunteer: Other places	discrete	numeric-12.0	8612	1	Other places, specify:
147	r8frflyk ..	How did you find out about the possibility to contribute to the refugee situation as a volunteer: Other places [anonymized]	discrete	character-30	0	-	Other places, specify:
148	r8frfb	How often do you use Facebook?	discrete	numeric-12.0	8612	1	How often do you use Facebook?
149	r8frfb_2	Your Facebook network consists mainly of people who	discrete	numeric-12.0	8612	1	Does your Facebook network consist mainly of people who...
150	r8frfb_3	Amount of political content you see on Facebook	discrete	numeric-12.0	8612	1	How much of the content you see on Facebook is connected to politics?
151	r8frfb_4	Likes being exposed to political viewpoints/content on Facebook	discrete	numeric-12.0	8612	1	How much do you like being exposed to political viewpoints and content on Facebook?
152	r8frfb_5	How often do you disagree with political viewpoints/ content you see on Facebook?	discrete	numeric-12.0	8612	1	How often do you disagree with political viewpoints and content that you see on Facebook?
153	r8frfb_6	Are discussions about politics on Facebook more/less conflict-ridden than similar discussions elsewhere?	discrete	numeric-12.0	8612	1	Do you see discussions about society and politics on Facebook as more, similarly or less conflict-ridden than similar discussions elsewhere?
154	r8frfb_7	To what extent do you follow Facebook groups you mostly disagree with politically?	discrete	numeric-12.0	8612	1	To what extent do you follow Facebook pages/groups that you mostly disagree with politically?
155	r8frfb_8	How often changed technical settings in order to see less posts/block/remove people on Facebook because of political disagreement?	discrete	numeric-12.0	8612	1	How often have you changed the technical settings in order to see less posts, block or remove people from your friend list on Facebook because they post political content that you disagree with?
156	r8frfbek ..	[Randomizes if v=1. Randomly chosen text that is appended to R8FRbeks.]	discrete	numeric-12.0	1740	6873	-
157	r8frfbeks	Degree of trust in facts on Facebook posted by media institution	discrete	numeric-12.0	8612	1	Generally thinking, how much trust do you have in the facts you see

File Norwegian Citizen Panel - wave 8

#	Name	Label	Type	Format	Valid	Invalid	Question
							on Facebook that are posted by [R8FRfbeks_ran]?
158	r8pad10_..	[Randomizes if v=1. Randomly chooses between R8PAD10_BN, R8PAD10_JN, R8PAD10_BA and R8PAD10_JA.]	discrete	numeric-12.0	2208	6405	-
159	r8pad10_..	Evaluate choice, distribution of NOK 2000: Give NOK 0	discrete	numeric-12.0	8612	1	Give nothing to participant B (NOK 2000 to A, NOK 0 to B)
160	r8pad10_..	Evaluate choice, distribution of NOK 2000: Give NOK 500	discrete	numeric-12.0	8612	1	Give NOK 500 to participant B (NOK 1,500 to A, NOK 500 to B)
161	r8pad10_..	Evaluate choice, distribution of NOK 2000: Give NOK 1000	discrete	numeric-12.0	8612	1	Give NOK 1,000 to participant B (NOK 1,000 to A, NOK 1,000 to B)
162	r8pad10_..	Evaluate choice, distribution of NOK 2000: Give NOK 1500	discrete	numeric-12.0	8612	1	Give NOK 1,500 to participant B (NOK 500 to A, NOK 1,500 to B)
163	r8pad10_..	Evaluate choice, distribution of NOK 2000: Give NOK 2000	discrete	numeric-12.0	8612	1	Give everything to participant B (NOK 0 to A, NOK 2,000 to B)
164	r8pad10_..	Evaluate choice, distribution of NOK 2000: Take NOK 0	discrete	numeric-12.0	8612	1	Take nothing from participant A (NOK 2,000 to A, NOK 0 to B)
165	r8pad10_..	Evaluate choice, distribution of NOK 2000: Take NOK 500	discrete	numeric-12.0	8612	1	Take NOK 500 from participant A (NOK 1,500 to A, NOK 500 to B)
166	r8pad10_..	Evaluate choice, distribution of NOK 2000: Take NOK 1000	discrete	numeric-12.0	8612	1	Take NOK 1,000 from participant A (NOK 1,000 to A, NOK 1,000 to B)
167	r8pad10_..	Evaluate choice, distribution of NOK 2000: Take NOK 1500	discrete	numeric-12.0	8612	1	NOK 1,500 from participant A (NOK 500 to A, NOK 1,500 to B)
168	r8pad10_..	Evaluate choice, distribution of NOK 2000: Take NOK 2000	discrete	numeric-12.0	8612	1	Take everything from participant A (NOK 0 to A, NOK 2,000 to B)
169	r8pad10_ba	Distribution of NOK 2000: I choose to give...	discrete	numeric-12.0	8612	1	I choose to give...
170	r8pad10_ja	Distribution of NOK 2000: I choose to take...	discrete	numeric-12.0	8612	1	I choose to take...
171	r8pad1_1	Government most likely after this year's parliamentary election: The Christian Democrats	discrete	numeric-12.0	8612	1	The Christian Democrats
172	r8pad1_2	Government most likely after this year's parliamentary election: The Conservative Party	discrete	numeric-12.0	8612	1	The Conservative Party
173	r8pad1_3	Government most likely after this year's parliamentary election: The Progress Party	discrete	numeric-12.0	8612	1	The Progress Party
174	r8pad1_4	Government most likely after this year's parliamentary election: The Liberal Party	discrete	numeric-12.0	8612	1	The Liberal Party

File Norwegian Citizen Panel - wave 8

#	Name	Label	Type	Format	Valid	Invalid	Question
175	r8pad1_5	Government most likely after this year's parliamentary election: The Socialist Left Party	discrete	numeric-12.0	8612	1	The Socialist Left Party
176	r8pad1_6	Government most likely after this year's parliamentary election: The Centre Party	discrete	numeric-12.0	8612	1	The Centre Party
177	r8pad1_7	Government most likely after this year's parliamentary election: The Green Party	discrete	numeric-12.0	8612	1	The Green Party
178	r8pad1_8	Government most likely after this year's parliamentary election: The Labour Party	discrete	numeric-12.0	8612	1	The Labour Party
179	r8pad1_9	Government most likely after this year's parliamentary election: The Red Party	discrete	numeric-12.0	8612	1	The Red Party
180	r8pad1_10	Government most likely after this year's parliamentary election: Other	discrete	numeric-12.0	8612	1	Other:
181	r8pad1_1..	Government most likely after this year's parliamentary election: Other [anonymized]	discrete	character-50	0	-	Other:
182	r8km2_co..	[Randomizes if v=2 or v=3. Randomly chooses if R8KM2_comment should be asked to the respondent.]	discrete	numeric-12.0	4244	4369	-
183	r8km2_an..	[Randomizes if v=2 or v=3. Randomizes the answerlist of R8KM2. 1= not changing -> due to human action. 2= due to human action -> not changing.]	discrete	numeric-12.0	4244	4369	-
184	r8km2	Which statement best describes your view on climate change?	discrete	numeric-12.0	8612	1	Based on what you know, which of the following statements best describes your view on climate change?
185	r8km2_co..	Comments on your view on climate change [anonymized]	discrete	character-55	0	-	If you have any comments, please write them here.
186	r8km3_ran	[Randomizes if v=2. Randomly chooses R8KM3_a or R8KM3_b to ask the respondent.]	discrete	numeric-12.0	2128	6485	-
187	r8km3_co..	[Randomizes if v=2. Randomly chooses if R8KM3_comment should be asked to the respondent.]	discrete	numeric-12.0	2128	6485	-
188	r8km3_a	Party with the best climate policy	discrete	numeric-12.0	8612	1	Which party has the best climate policy?
189	r8km3_a..	Party with the best climate policy, other [anonymized]	discrete	character-24	0	-	Which party has the best climate policy?
190	r8km3_b	Party with the best environmental policy	discrete	numeric-12.0	8612	1	Which party has the best environmental policy?
191	r8km3_b..	Party with the best environmental policy, other [anonymized]	discrete	character-8	0	-	Which party has the best environmental policy?

File Norwegian Citizen Panel - wave 8

#	Name	Label	Type	Format	Valid	Invalid	Question
192	r8km3_co_.	Comments to party with the best climate/environmental policy [anonymized]	discrete	character-53	0	-	If you have any comments, please write them here.
193	r8km4_ran	[Randomizes if v=2 og R8KM4_b_filter=0. Randomly chooses R8KM4_a or R8KM4_b to ask the respondent. Randomizes only if the respondent has not answered on a similar question in previous waves.]	discrete	numeric-12.0	1282	7331	-
194	r8km4_a	Statement closest to your view: Should/should not be drilling for oil/gas off Lofoten/Vesterålen	discrete	numeric-12.0	8612	1	Which statement comes closest to your view:
195	r8km4_b	Statement: We should not allow oil and gas extraction in the Lofoten and Vesterålen areas	discrete	numeric-12.0	8612	1	To what extent do you agree/disagree with this?
196	r8km5_1	Statement: Technological innovations will resolve the climate problems	discrete	numeric-12.0	8612	1	Technological innovations will resolve the climate problems.
197	r8km5_2	Statement: Citizens of rich countries should cut their consumption	discrete	numeric-12.0	8612	1	The citizens of rich countries like Norway should cut their consumption as part of the solution to the climate challenge.
198	r8km7_ran	[Randomizes if v=2. Randomly chooses R8KM7_a or R8KM7_b to ask the respondent.]	discrete	numeric-12.0	2122	6491	-
199	r8km7_a_1	Rating environmental measures, from easiest to hardest to implement: Public transport instead of private cars	discrete	numeric-12.0	8612	1	Utilising public transport instead of private cars
200	r8km7_a_2	Rating environmental measures, from easiest to hardest to implement: Reducing holiday travel by plane	discrete	numeric-12.0	8612	1	Reducing holiday travel by plane
201	r8km7_a_3	Rating environmental measures, from easiest to hardest to implement: Eating less meat	discrete	numeric-12.0	8612	1	Eating less meat
202	r8km7_a_4	Rating environmental measures, from easiest to hardest to implement: Buying fewer goods	discrete	numeric-12.0	8612	1	Buying fewer goods than before
203	r8km7_a_5	Rating environmental measures, from easiest to hardest to implement: Buying energy efficient appliances	discrete	numeric-12.0	8612	1	Buying energy efficient appliances (e.g. white goods, heaters) despite there being cheaper alternatives
204	r8km7_a_6	Rating environmental measures, from easiest to hardest to implement: Buying	discrete	numeric-12.0	8612	1	Buying things that will last a long time/ can be reused

File Norwegian Citizen Panel - wave 8

#	Name	Label	Type	Format	Valid	Invalid	Question
		things that will last a long time/can be reused					
205	r8km7_a_7	Rating environmental measures, from easiest to hardest to implement: Saving energy	discrete	numeric-12.0	8612	1	Saving energy (e.g. turning down the heating, turning off lights in rooms not in use)
206	r8km7_b_1	Rating environmental measures, from hardest to easiest to implement: Public transport instead of private cars	discrete	numeric-12.0	8612	1	Utilising public transport instead of private cars
207	r8km7_b_2	Rating environmental measures, from hardest to easiest to implement: Reducing holiday travel by plane	discrete	numeric-12.0	8612	1	Reducing holiday travel by plane
208	r8km7_b_3	Rating environmental measures, from hardest to easiest to implement: Eating less meat	discrete	numeric-12.0	8612	1	Eating less meat
209	r8km7_b_4	Rating environmental measures, from hardest to easiest to implement: Buying fewer goods	discrete	numeric-12.0	8612	1	Buying fewer goods than before
210	r8km7_b_5	Rating environmental measures, from hardest to easiest to implement: Buying energy efficient appliances	discrete	numeric-12.0	8612	1	Buying energy efficient appliances (e.g. white goods, heaters) despite there being cheaper alternatives
211	r8km7_b_6	Rating environmental measures, from hardest to easiest to implement: Buying things that will last a long time/can be reused	discrete	numeric-12.0	8612	1	Buying things that will last a long time/can be reused
212	r8km7_b_7	Rating environmental measures, from hardest to easiest to implement: Saving energy	discrete	numeric-12.0	8612	1	Saving energy (e.g. turning down the heating, turning off lights in rooms not in use)
213	r8km7_co_..	Comments to environmental measures [anonymized]	discrete	character-54	0	-	If you have any comments, please write them here.
214	r8km8	To what extent is it possible to prevent harmful climate change?	discrete	numeric-12.0	8612	1	To what extent do you think it is possible to prevent harmful climate change?
215	r8km8_co_..	Comments to climate change [anonymized]	discrete	character-54	0	-	If you have any comments, please write them here.
216	r8km9_co_..	[Randomly chooses if R8KM9_comment should be asked to the respondent.]	continuous	numeric-12.0	2112	6501	-
217	r8km9	How great is the diversity in opinion on climate change that emerges in the media?	discrete	numeric-12.0	8612	1	In your opinion, how great is the diversity in opinion on climate change that emerges in the media?
218	r8km9_co_..	Comments to diversity in opinion on climate change [anonymized]	discrete	character-53	0	-	If you have any comments, please write them here.
219	r8km10_ran	[Randomizes if v=2. Randomly chooses if R8KM10_a, R8KM10_b,	discrete	numeric-12.0	2110	6503	-

File Norwegian Citizen Panel - wave 8

#	Name	Label	Type	Format	Valid	Invalid	Question
		R8KM10_c or R8KM10_d should be asked to the respondent.]					
220	r8km10_a	Thoughts concerning lawsuit against Arctic oil drilling: Oil exploration in violation of the Constitution's environmental provisions, critics argue courts should not decide	discrete	numeric-12.0	8612	1	What do you think about this:
221	r8km10_b	Thoughts concerning lawsuit against Arctic oil drilling: Oil exploration in violation of the Constitution's environmental provisions + excerpts from law, critics argue courts should not decide	discrete	numeric-12.0	8612	1	What do you think about this:
222	r8km10_c	Thoughts concerning lawsuit against Arctic oil drilling: Oil exploration in violation of the Constitution's environmental provisions, critics argue courts should not decide because of power sharing	discrete	numeric-12.0	8612	1	What do you think about this:
223	r8km10_d	Thoughts concerning lawsuit against Arctic oil drilling: Oil exploration in violation of the Constitution's environmental provisions, critics argue courts should not decide, similar proceedings in other countries	discrete	numeric-12.0	8612	1	What do you think about this:
224	r8km10_c..	Comments to lawsuit against Arctic oil drilling [anonymized]	discrete	character-54	0	-	If you have any comments, please write them here.
225	r8skam1	Did you follow the television series SKAM?	discrete	numeric-12.0	8612	1	Did you follow the television series SKAM?
226	r8skam2_1	Usually followed SKAM by: Watched on TV when episodes are sent on Friday nights	discrete	numeric-12.0	8612	1	Watched the episodes on TV when they are sent on Friday nights
227	r8skam2_2	Usually followed SKAM by: Streamed several episodes consecutively from nrk.no	discrete	numeric-12.0	8612	1	Streamed several episodes consecutively from nrk.no
228	r8skam2_3	Usually followed SKAM by: Visited official website	discrete	numeric-12.0	8612	1	Visited the official website (skam.p3.no)
229	r8skam2_4	Usually followed SKAM by: Visited Instagram	discrete	numeric-12.0	8612	1	Visited Instagram
230	r8skam2_5	Usually followed SKAM by: Used mobile phone to watch episode/parts of episode	discrete	numeric-12.0	8612	1	Used a mobile phone to watch episodes or parts of an episode
231	r8skam2_6	Usually followed SKAM by: Read comments on official website	discrete	numeric-12.0	8612	1	Read comments on the official website (skam.p3.no)
232	r8skam2_7	Usually followed SKAM by: Read discussions on other websites/social media	discrete	numeric-12.0	8612	1	Read discussions about SKAM on other websites or in social media

File Norwegian Citizen Panel - wave 8

#	Name	Label	Type	Format	Valid	Invalid	Question
233	r8skam2_8	Usually followed SKAM by: Written comments about SKAM on official website	discrete	numeric-12.0	8612	1	Written comments about SKAM on the official website (skam.p3.no)
234	r8skam2_9	Usually followed SKAM by: Written comments about SKAM on other websites/ social media	discrete	numeric-12.0	8612	1	Written comments about SKAM on other websites or in social media
235	r8skam3	How often do you check the official SKAM website in the middle of a season?	discrete	numeric-12.0	8612	1	How often do you check the official SKAM website when it is in the middle of a season?
236	r8skam4_1	Other than the official websites visited to discuss/ read about SKAM: Facebook	discrete	numeric-12.0	8612	1	Facebook
237	r8skam4_2	Other than the official websites visited to discuss/ read about SKAM: Tumblr	discrete	numeric-12.0	8612	1	Tumblr
238	r8skam4_3	Other than the official websites visited to discuss/ read about SKAM: Reddit	discrete	numeric-12.0	8612	1	Reddit
239	r8skam4_4	Other than the official websites visited to discuss/ read about SKAM: Twitter	discrete	numeric-12.0	8612	1	Twitter
240	r8skam4_5	Other than the official websites visited to discuss/ read about SKAM: Other	discrete	numeric-12.0	8612	1	Other
241	r8skam4_..	Other than the official websites visited to discuss/ read about SKAM: Other [anonymized]	discrete	character-6	0	-	Annet
242	r8skam4_6	Other than the official websites visited to discuss/ read about SKAM: None	discrete	numeric-12.0	8612	1	None
243	r8pad7	Referendum on the merging of municipalities has been held in your municipality the last couple of years	discrete	numeric-12.0	8612	1	Firstly, has a referendum on the merging of municipalities been held in your municipality during the last couple of years?
244	r8pad8	Supporter/opponent of your municipality merging with other municipalities	discrete	numeric-12.0	8612	1	How strong a supporter or opponent are you of the municipality you live in merging with one or more other municipalities?
245	r8pad9_ran	[Randomizes if v=3. Randomly chooses if R8PAD9A_1 or R8PAD9A_2 should be asked to the respondent.]	discrete	numeric-12.0	2108	6505	-
246	r8pad9a_1	Referendum merging of municipalities, acceptable decision: Narrow majority "No", citizen surveys majority "Yes", merger	discrete	numeric-12.0	8612	1	Regardless of your view on the merging of municipalities; to what extent do you think the municipal council's decision in this case would be acceptable?
247	r8pad9a_2	Referendum merging of municipalities, acceptable decision: Narrow majority "Yes", citizen surveys majority "Yes", not merger	discrete	numeric-12.0	8612	1	Regardless of your view on the merging of municipalities; to what extent do you think the municipal council's decision in this case would be acceptable?

File Norwegian Citizen Panel - wave 8

#	Name	Label	Type	Format	Valid	Invalid	Question
248	r8pad2_d..	[Randomizes if v=3. Characteristic 1 for news source 1.]	discrete	character-100	2107	-	-
249	r8pad2_d..	[Randomizes if v=3. Characteristic 2 for news source 1.]	discrete	character-100	2107	-	-
250	r8pad2_d..	[Randomizes if v=3. Characteristic 3 for news source 1.]	discrete	character-100	2107	-	-
251	r8pad2_d..	[Randomizes if v=3. Characteristic 4 for news source 1.]	discrete	character-100	2107	-	-
252	r8pad2_d..	[Randomizes if v=3. Characteristic 5 for news source 1.]	discrete	character-100	2107	-	-
253	r8pad2_d..	[Randomizes if v=3. Characteristic 6 for news source 1.]	discrete	character-100	2107	-	-
254	r8pad2_d..	[Randomizes if v=3. Characteristic 7 for news source 1.]	discrete	character-100	2107	-	-
255	r8pad2_d..	[Randomizes if v=3. Characteristic 8 for news source 1.]	discrete	character-100	2107	-	-
256	r8pad2_d..	[Randomizes if v=3. Characteristic 1 for news source 2.]	discrete	character-100	2107	-	-
257	r8pad2_d..	[Randomizes if v=3. Characteristic 2 for news source 2.]	discrete	character-100	2107	-	-
258	r8pad2_d..	[Randomizes if v=3. Characteristic 3 for news source 2.]	discrete	character-100	2107	-	-
259	r8pad2_d..	[Randomizes if v=3. Characteristic 4 for news source 2.]	discrete	character-100	2107	-	-
260	r8pad2_d..	[Randomizes if v=3. Characteristic 5 for news source 2.]	discrete	character-100	2107	-	-
261	r8pad2_d..	[Randomizes if v=3. Characteristic 6 for news source 2.]	discrete	character-100	2107	-	-
262	r8pad2_d..	[Randomizes if v=3. Characteristic 7 for news source 2.]	discrete	character-100	2107	-	-
263	r8pad2_d..	[Randomizes if v=3. Characteristic 8 for news source 2.]	discrete	character-100	2107	-	-
264	r8pad2_d..	[Randomizes if v=3. Description of characteristic 1 for both news sources.]	discrete	character-100	2107	-	-
265	r8pad2_d..	[Randomizes if v=3. Description of characteristic 2 for both news sources.]	discrete	character-100	2107	-	-

File Norwegian Citizen Panel - wave 8

#	Name	Label	Type	Format	Valid	Invalid	Question
266	r8pad2_d..	[Randomizes if v=3. Description of characteristic 3 for both news sources.]	discrete	character-100	2107	-	-
267	r8pad2_d..	[Randomizes if v=3. Description of characteristic 4 for both news sources.]	discrete	character-100	2107	-	-
268	r8pad2_d..	[Randomizes if v=3. Description of characteristic 5 for both news sources.]	discrete	character-100	2107	-	-
269	r8pad2_d..	[Randomizes if v=3. Description of characteristic 6 for both news sources.]	discrete	character-100	2107	-	-
270	r8pad2_d..	[Randomizes if v=3. Description of characteristic 7 for both news sources.]	discrete	character-100	2107	-	-
271	r8pad2_d..	[Randomizes if v=3. Description of characteristic 8 for both news sources.]	discrete	character-100	2107	-	-
272	r8pad2	Which source is the most reliable? [Conjoint experiment]	discrete	numeric-12.0	8612	1	Let's say you didn't have more information than the above. If you had a choice, which of these two do you think would be the most reliable source to report the news in a complete, accurate and fair manner?
273	r8pad3_ran	[Randomizes if v=2 or v=3. Chooses randomly if the respondent should be asked version 1 (about the person), version 2 (about the cases) or 3 (both).]	discrete	numeric-12.0	4204	4409	-
274	r8pad3_d..	[Randomizes if v=2 or v=3. Characteristic 1 about hypothetical person 1.]	discrete	character-100	2967	-	-
275	r8pad3_d..	[Randomizes if v=2 or v=3. Characteristic 2 about hypothetical person 1.]	discrete	character-100	2970	-	-
276	r8pad3_d..	[Randomizes if v=2 or v=3. Characteristic 3 about hypothetical person 1.]	discrete	character-100	2940	-	-
277	r8pad3_d..	[Randomizes if v=2 or v=3. Characteristic 4 about hypothetical person 1.]	discrete	character-100	2878	-	-
278	r8pad3_d..	[Randomizes if v=2 or v=3. Characteristic 5 about hypothetical person 1.]	discrete	character-100	2990	-	-
279	r8pad3_d..	[Randomizes if v=2 or v=3. Characteristic 6 about hypothetical person 1.]	discrete	character-100	2937	-	-
280	r8pad3_d..	[Randomizes if v=2 or v=3. Characteristic 7 about hypothetical person 1.]	discrete	character-100	2928	-	-
281	r8pad3_d..	[Randomizes if v=2 or v=3. Characteristic 8 about hypothetical person 1.]	discrete	character-100	2936	-	-

File Norwegian Citizen Panel - wave 8

#	Name	Label	Type	Format	Valid	Invalid	Question
282	r8pad3_d..	[Randomizes if v=2 or v=3. Characteristic 9 about hypothetical person 1.]	discrete	character-100	2942	-	-
283	r8pad3_d..	[Randomizes if v=2 or v=3. Characteristic 10 about hypothetical person 1.]	discrete	character-100	2939	-	-
284	r8pad3_d..	[Randomizes if v=2 or v=3. Characteristic 11 about hypothetical person 1.]	discrete	character-100	2957	-	-
285	r8pad3_d..	[Randomizes if v=2 or v=3. Characteristic 1 about hypothetical person 2.]	discrete	character-100	2967	-	-
286	r8pad3_d..	[Randomizes if v=2 or v=3. Characteristic 2 about hypothetical person 2.]	discrete	character-100	2970	-	-
287	r8pad3_d..	[Randomizes if v=2 or v=3. Characteristic 3 about hypothetical person 2.]	discrete	character-100	2940	-	-
288	r8pad3_d..	[Randomizes if v=2 or v=3. Characteristic 4 about hypothetical person 2.]	discrete	character-100	2878	-	-
289	r8pad3_d..	[Randomizes if v=2 or v=3. Characteristic 5 about hypothetical person 2.]	discrete	character-100	2990	-	-
290	r8pad3_d..	[Randomizes if v=2 or v=3. Characteristic 6 about hypothetical person 2.]	discrete	character-100	2937	-	-
291	r8pad3_d..	[Randomizes if v=2 or v=3. Characteristic 7 about hypothetical person 2.]	discrete	character-100	2928	-	-
292	r8pad3_d..	[Randomizes if v=2 or v=3. Characteristic 8 about hypothetical person 2.]	discrete	character-100	2936	-	-
293	r8pad3_d..	[Randomizes if v=2 or v=3. Characteristic 9 about hypothetical person 2.]	discrete	character-100	2942	-	-
294	r8pad3_d..	[Randomizes if v=2 or v=3. Characteristic 10 about hypothetical person 2.]	discrete	character-100	2939	-	-
295	r8pad3_d..	[Randomizes if v=2 or v=3. Characteristic 11 about hypothetical person 2.]	discrete	character-100	2957	-	-
296	r8pad3_d..	[Randomizes if v=2 or v=3. Description of characteristic 1 about hypothetical persons.]	discrete	character-100	2967	-	-
297	r8pad3_d..	[Randomizes if v=2 or v=3. Description of characteristic 2 about hypothetical persons.]	discrete	character-100	2970	-	-
298	r8pad3_d..	[Randomizes if v=2 or v=3. Description of characteristic 3 about hypothetical persons.]	discrete	character-100	2940	-	-

File Norwegian Citizen Panel - wave 8							
#	Name	Label	Type	Format	Valid	Invalid	Question
299	r8pad3_d..	[Randomizes if v=2 or v=3. Description of characteristic 4 about hypothetical persons.]	discrete	character-100	2878	-	-
300	r8pad3_d..	[Randomizes if v=2 or v=3. Description of characteristic 5 about hypothetical persons.]	discrete	character-100	2990	-	-
301	r8pad3_d..	[Randomizes if v=2 or v=3. Description of characteristic 6 about hypothetical persons.]	discrete	character-100	2937	-	-
302	r8pad3_d..	[Randomizes if v=2 or v=3. Description of characteristic 7 about hypothetical persons.]	discrete	character-100	2928	-	-
303	r8pad3_d..	[Randomizes if v=2 or v=3. Description of characteristic 8 about hypothetical persons.]	discrete	character-100	2936	-	-
304	r8pad3_d..	[Randomizes if v=2 or v=3. Description of characteristic 9 about hypothetical persons.]	discrete	character-100	2942	-	-
305	r8pad3_d..	[Randomizes if v=2 or v=3. Description of characteristic 10 about hypothetical persons.]	discrete	character-100	2939	-	-
306	r8pad3_d..	[Randomizes if v=2 or v=3. Description of characteristic 11 about hypothetical persons.]	discrete	character-100	2957	-	-
307	r8pad3_q..	[Randomizes if v=2 or v=3. Randomized question text.]	discrete	character-100	4204	-	-
308	r8pad3a	Experiment on the use of social media: 7 characteristics about the persons who share a news item.	discrete	numeric-12.0	8612	1	[R8PAD3_qTextRan_0]
309	r8pad3b	Experiment on the use of social media: 3 characteristics about the news item that is shared.	discrete	numeric-12.0	8612	1	[R8PAD3_qTextRan_0]
310	r8pad3c	Experiment on the use of social media: 10 characteristics about the person and news item that is shared.	discrete	numeric-12.0	8612	1	[R8PAD3_qTextRan_0]
311	r8pad6_t..	[Background variable. Chooses a text that contains/ lacks information about election turnout, size of majority and result. Contact Sveinung Arnesen or Mikael Johannesson for more information.]	discrete	numeric-12.0	4179	4434	-

File Norwegian Citizen Panel - wave 8

#	Name	Label	Type	Format	Valid	Invalid	Question
312	r8pad6_ran	[Randomizes if v=2 or v=3. Randomly chooses if R8PAD6_1, R8PAD6_2 or R8PAD6_3 should be asked to the respondent.]	discrete	numeric-12.0	4179	4434	-
313	r8pad6_r..	[Randomizes if v=2 or v=3. Randomly chooses the order of the questions in the experiment.]	discrete	numeric-12.0	4179	4434	-
314	r8pad6_p..	Choice to take in refugees next year	discrete	numeric-12.0	8612	1	In such a case, what do you think that the choice should be?
315	r8pad6_1..	Mandate government needs: Taking in more refugees, should government follow result of referendum despite Parliament disagreement? Explanation [anonymized]	discrete	character-54	0	-	Before you indicate your choice on the next page (Yes or No), can you briefly explain why you made your choice?
316	r8pad6_1..	Mandate government needs: Taking in more refugees, should government follow result of referendum despite Parliament disagreement?	discrete	numeric-12.0	8612	1	In such a case, should the government follow the result of the referendum even though the majority in Parliament disagree?
317	r8pad6_1..	Mandate government needs: Taking in more refugees, should government follow result of referendum despite Parliament disagreement?	discrete	numeric-12.0	8612	1	In such a case, should the government follow the result of the referendum even though the majority in Parliament disagree?
318	r8pad6_1..	Mandate government needs: Taking in more refugees, should government follow result of referendum despite Parliament disagreement? Explanation [anonymized]	discrete	character-54	0	-	Can you briefly explain why you made the decision you did?
319	r8pad6_p..	Choice to change the county structure in Norway	discrete	numeric-12.0	8612	1	In such a case, what do you think you should choose?
320	r8pad6_2..	Mandate government needs: Change the county structure, should government follow result of referendum despite Parliament disagreement?	discrete	numeric-12.0	8612	1	[R8PAD6_treatment] Should the government follow the result of the referendum even though the majority in Parliament disagree?
321	r8pad6_2..	Mandate government needs: Change the county structure, acceptable that the government follows the result of the referendum?	discrete	numeric-12.0	8612	1	Generally speaking, to what extent do you think it would be acceptable?
322	r8pad6_2..	Mandate government needs: Change the county structure, acceptable that the government follows the result of the referendum?	discrete	numeric-12.0	8612	1	Generally speaking, to what extent do you think it would be acceptable?
323	r8pad6_2..	Mandate government needs: Change the county structure, should government follow result of referendum despite Parliament disagreement?	discrete	numeric-12.0	8612	1	[R8PAD6_treatment] Should the government follow the result of the referendum even though the majority in Parliament disagree?
324	r8pad6_p..	State obliged to offer new public services, choice	discrete	numeric-12.0	8612	1	In such a case, what do you think you should choose?

File Norwegian Citizen Panel - wave 8

#	Name	Label	Type	Format	Valid	Invalid	Question
		between private or public sector					
325	r8pad6_3_..	Mandate government needs: Public/private sector take over new services, should government follow result of referendum despite Parliament disagreement?	discrete	numeric-12.0	8612	1	What is the most right thing to do in this situation: Should the government follow the result of the referendum even though the majority in Parliament disagree?
326	r8pad6_3_..	Mandate government needs: Public/private sector take over new services, acceptable that the government follows the result of the referendum?	discrete	numeric-12.0	8612	1	Generally speaking, to what extent do you think it would be acceptable?
327	r8pad6_3_..	Mandate government needs: Public/private sector take over new services, acceptable that the government follows the result of the referendum?	discrete	numeric-12.0	8612	1	Generally speaking, to what extent do you think it would be acceptable?
328	r8pad6_3_..	Mandate government needs: Public/private sector take over new services, should government follow result of referendum despite Parliament disagreement?	discrete	numeric-12.0	8612	1	What is the most right thing to do in this situation: Should the government follow the result of the referendum even though the majority in Parliament disagree?
329	r8konsp_1	How likely is statement: Many important things happen in the world, which the public is never informed about	discrete	numeric-12.0	8612	1	... many very important things happen in the world, which the public is never informed about.
330	r8konsp_2	How likely is statement: Politicians do not tell us the true motives for their decisions	discrete	numeric-12.0	8612	1	... politicians usually do not tell us the true motives for their decisions.
331	r8konsp_3	How likely is statement: Government agencies closely monitor all citizens	discrete	numeric-12.0	8612	1	... government agencies closely monitor all citizens.
332	r8konsp_4	How likely is statement: Events which seem to lack a connection often result of secret activities	discrete	numeric-12.0	8612	1	... events which superficially seem to lack a connection are often the result of secret activities.
333	r8konsp_5	How likely is statement: There are secret organizations that influence political decisions	discrete	numeric-12.0	8612	1	... there are secret organizations that greatly influence political decisions.
334	r8konsp6_1	Statement: Muslims participate in organized, religiously based lies to hide plan for societal takeover	discrete	numeric-12.0	8612	1	Muslims participate in organized, religiously based lies to hide a plan for societal takeover.
335	r8konsp6_2	Statement: American politics controlled by Israel	discrete	numeric-12.0	8612	1	American politics is controlled by Israel.
336	r8konsp6_3	Statement: Princess Diana was killed by the British intelligence service	discrete	numeric-12.0	8612	1	Princess Diana was killed by the British intelligence service.
337	r8konsp_..	Who have you voted for at the last national elections?	discrete	numeric-12.0	8612	1	Who have you voted for at the last national elections?

File Norwegian Citizen Panel - wave 8							
#	Name	Label	Type	Format	Valid	Invalid	Question
338	r8konsp_..	Who have you voted for at the last national elections? Other [anonymized]	discrete	character-17	0	-	Who have you voted for at the last national elections?
339	r8pad4_ran	[Randomiserer hvis v=3. Velger tilfeldig mellom R8PAD4_1A, R8PAD4_1B, R8PAD4_2A og R8PAD4_2B.]	discrete	numeric-12.0	2067	6546	-
340	r8pad4_1a	Satisfied with: How democracy works in Norway, five alternatives	discrete	numeric-12.0	8612	1	How satisfied are you with the way democracy works in Norway?
341	r8pad4_1b	Satisfied with: How democracy works in Norway, five alternatives, "Do not know" added	discrete	numeric-12.0	8612	1	How satisfied are you with the way democracy works in Norway?
342	r8pad4_2a	Satisfied with: How democracy works in Norway, four alternatives, "Somewhat satisfied" removed	discrete	numeric-12.0	8612	1	How satisfied are you with the way democracy works in Norway?
343	r8pad4_2b	Satisfied with: How democracy works in Norway, five alternatives, "Do not know" added + "Somewhat satisfied" removed	discrete	numeric-12.0	8612	1	How satisfied are you with the way democracy works in Norway?
344	r8baerg_..	Tilfeldig om Russland eller Danmark brukes i spørsmålsteksten.	discrete	numeric-12.0	2066	6547	-
345	r8baerg_..	Navn på turist i spørsmålsteksten. Følger randomiseringen i R8Baerg_background1.	discrete	numeric-12.0	2066	6547	-
346	r8baerg_..	Tilfeldig valg av prosentandel. Følger randomiseringen i R8Baerg_background1.	discrete	numeric-12.0	2066	6547	-
347	r8baerg_..	Valg av valutal. Følger randomiseringen i R8Baerg_background1.	discrete	numeric-12.0	2066	6547	-
348	r8baerg_..	Tilfeldig hvilken sum som brukes i spørsmålsteksten.	discrete	numeric-12.0	2066	6547	-
349	r8baerg1	Support/oppose policies that would lead to reduction in exchange rates that would encourage tourists such as Fedorov/Nielsen to visit Norway	discrete	numeric-12.0	8612	1	If you were consulted on your opinion, would you support or oppose economic policies that would lead to a reduction in the exchange rate that would encourage more tourists such as [R8Baerg_background1_1] to visit Norway more frequently?
350	r8baerg2	Support/oppose policies that would lead to reduction in exchange rates to encourage tourists from Russia/Denmark to visit Norway	discrete	numeric-12.0	8612	1	If you were consulted on your opinion, would you support or oppose economic policies that would lead to a reduction in the exchange rate, so as to encourage more tourists from [R8Baerg_background1] to visit Norway ?
351	r8baerg3	Rank diplomatic relationship between Norway and Russia/Denmark	discrete	numeric-12.0	8612	1	On a scale of 0 to 10, with 0 being the most negative and 10 being the most positive, how would you rank the

File Norwegian Citizen Panel - wave 8

#	Name	Label	Type	Format	Valid	Invalid	Question
							diplomatic relationship between Norway and [R8Baerg_background1] at the moment?
352	r8baerg4	Change on loan in foreign currency if the NOK depreciates	discrete	numeric-12.0	8612	1	If the exchange rate of the NOK depreciates against the foreign currency, how does this change the amount of the NOK he or she needs to pay back?
353	r8pad5_ran	[Background variable. Randomly chooses if R8PAD5a-c should be asked to the respondent.]	discrete	numeric-12.0	2053	6560	-
354	r8pad5_r..	[Background variable. Stores information that are merged into the question text of R8PAD5.]	discrete	numeric-12.0	2053	6560	-
355	r8pad5a_1	Socially acceptable, reporting dice: Report number 1 (Earns NOK 100)	discrete	numeric-12.0	8612	1	Report number 1 (Earns NOK 100)
356	r8pad5a_2	Socially acceptable, reporting dice: Report number 2 (Earns NOK 200)	discrete	numeric-12.0	8612	1	Report number 2 (Earns NOK 200)
357	r8pad5a_3	Socially acceptable, reporting dice: Report number 3 (Earns NOK 300)	discrete	numeric-12.0	8612	1	Report number 3 (Earns NOK 300)
358	r8pad5a_4	Socially acceptable, reporting dice: Report number 4 (Earns NOK 400)	discrete	numeric-12.0	8612	1	Report number 4 (Earns NOK 400)
359	r8pad5a_5	Socially acceptable, reporting dice: Report number 5 (Earns NOK 500)	discrete	numeric-12.0	8612	1	Report number 5 (Earns NOK 500)
360	r8pad5a_6	Socially acceptable, reporting dice: Report number 6 (Earns NOK 600)	discrete	numeric-12.0	8612	1	Report number 6 (Earns NOK 600)
361	r8pad5b_1	Socially acceptable, honestly reporting dice: Report number 1 (Earns NOK 100)	discrete	numeric-12.0	8612	1	Report number 1 (Earns NOK 100)
362	r8pad5b_2	Socially acceptable, honestly reporting dice: Report number 2 (Earns NOK 200)	discrete	numeric-12.0	8612	1	Report number 2 (Earns NOK 200)
363	r8pad5b_3	Socially acceptable, honestly reporting dice: Report number 3 (Earns NOK 300)	discrete	numeric-12.0	8612	1	Report number 3 (Earns NOK 300)
364	r8pad5b_4	Socially acceptable, honestly reporting dice: Report number 4 (Earns NOK 400)	discrete	numeric-12.0	8612	1	Report number 4 (Earns NOK 400)
365	r8pad5b_5	Socially acceptable, honestly reporting dice: Report number 5 (Earns NOK 500)	discrete	numeric-12.0	8612	1	Report number 5 (Earns NOK 500)
366	r8pad5b_6	Socially acceptable, honestly reporting dice: Report number 6 (Earns NOK 600)	discrete	numeric-12.0	8612	1	Report number 6 (Earns NOK 600)
367	r8pad5c_1	Socially acceptable, untruthfully reporting dice: Report number 1 (Earns NOK 100)	discrete	numeric-12.0	8612	1	Report number 1 (Earns NOK 100)

File Norwegian Citizen Panel - wave 8

#	Name	Label	Type	Format	Valid	Invalid	Question
368	r8pad5c_2	Socially acceptable, untruthfully reporting dice: Report number 2 (Earns NOK 200)	discrete	numeric-12.0	8612	1	Report number 2 (Earns NOK 200)
369	r8pad5c_3	Socially acceptable, untruthfully reporting dice: Report number 3 (Earns NOK 300)	discrete	numeric-12.0	8612	1	Report number 3 (Earns NOK 300)
370	r8pad5c_4	Socially acceptable, untruthfully reporting dice: Report number 4 (Earns NOK 400)	discrete	numeric-12.0	8612	1	Report number 4 (Earns NOK 400)
371	r8pad5c_5	Socially acceptable, untruthfully reporting dice: Report number 5 (Earns NOK 500)	discrete	numeric-12.0	8612	1	Report number 5 (Earns NOK 500)
372	r8pad5c_6	Socially acceptable, untruthfully reporting dice: Report number 6 (Earns NOK 600)	discrete	numeric-12.0	8612	1	Report number 6 (Earns NOK 600)
373	r8pid_1	Feels affinity for: The Labour Party	discrete	numeric-12.0	8612	1	The Labour Party
374	r8pid_2	Feels affinity for: The Conservative Party	discrete	numeric-12.0	8612	1	The Conservative Party
375	r8pid_3	Feels affinity for: The Progress Party	discrete	numeric-12.0	8612	1	The Progress Party
376	r8pid_4	Feels affinity for: The Centre Party	discrete	numeric-12.0	8612	1	The Centre Party
377	r8pid_5	Feels affinity for: The Christian Democrats	discrete	numeric-12.0	8612	1	The Christian Democrats
378	r8pid_6	Feels affinity for: The Liberal Party	discrete	numeric-12.0	8612	1	The Liberal Party
379	r8pid_7	Feels affinity for: The Socialist Left Party	discrete	numeric-12.0	8612	1	The Socialist Left Party
380	r8pid_8	Feels affinity for: The Green Party	discrete	numeric-12.0	8612	1	The Green Party
381	r8pid_9	Feels affinity for: The Red Party	discrete	numeric-12.0	8612	1	The Red Party
382	r8pid_10	Feels affinity for: Other	discrete	numeric-12.0	8612	1	Other:
383	r8pid_10..	Feels affinity for: Other [anonymized]	discrete	character-25	0	-	Other:
384	r8pid_11	Feels affinity for: No political party	discrete	numeric-12.0	8612	1	No, I do not feel a sense of belonging to any of the political parties
385	r8mi1_ran	[Randomizes if v=4. Randomly chooses if R8MI1_1 or R8MI1_2 should be asked to the respondent.]	discrete	numeric-12.0	2137	6476	-
386	r8mi1_1	How many of four suggestions do you support?	discrete	numeric-12.0	8612	1	How many of these proposals do you support?
387	r8mi1_2	How many of five suggestions do you support?	discrete	numeric-12.0	8612	1	How many of these proposals do you support?

File Norwegian Citizen Panel - wave 8							
#	Name	Label	Type	Format	Valid	Invalid	Question
388	r8dvby1	How safe/unsafe do you feel your local area is?	discrete	numeric-12.0	8612	1	How safe or unsafe do you feel it is?
389	r8mi2_ran	[Randomiserer hvis v=4. Velger tilfeldig mellom R8MI2_a, R8MI2_b, R8MI2_c og R8MI2_d.]	discrete	numeric-12.0	2131	6482	-
390	r8mi2_a	Agree/disagree: Best for region that only people with the same ethnic/religious backgrounds participate in committee	discrete	numeric-12.0	8612	1	To what extent do you agree or disagree that it is best for the region that only people who share the same ethnic and religious backgrounds participate in the committee?
391	r8mi2_b	Agree/disagree: Best for region that only people with a long experience of living in the region participate in committee	discrete	numeric-12.0	8612	1	To what extent do you agree or disagree that it is best for the region that only people with a long experience of living in the region participate in the committee?
392	r8mi2_c	Agree/disagree: Best for region that people with different ethnic/religious backgrounds participate in committee	discrete	numeric-12.0	8612	1	To what extent do you agree or disagree that it is best for the region that people with different ethnic and religious backgrounds must be in complete agreement about the proposals to the committee?
393	r8mi2_d	Agree/disagree: Best for region that people with different ethnic/religious backgrounds must be in complete agreement about proposals to committee	discrete	numeric-12.0	8612	1	To what extent do you agree or disagree that it is best for the region that people with different ethnic and religious backgrounds must be in complete agreement about the proposals to the committee?
394	r8dv5	Advantage/disadvantage for Norway that immigrants come to live here	discrete	numeric-12.0	8612	1	In your opinion how great an advantage or disadvantage is it for Norway that immigrants come to live here?
395	r8dv6	How important is immigration policy to you?	discrete	numeric-12.0	8612	1	How important is immigration policy to you personally?
396	r8dv7	Party with the best immigration policy	discrete	numeric-12.0	8612	1	In your opinion, which political party has the best immigration policy?
397	r8dv7_10..	Party with the best immigration policy, other [anonymized]	discrete	character-51	0	-	In your opinion, which political party has the best immigration policy?
398	r8mi3_ran	[Randomizes if v=4. Randomly chooses if R8MI3_a-R8MI3_1 should be asked to the respondent.]	discrete	numeric-12.0	2123	6490	-
399	r8mi3_a	Should Norwegian newspapers be allowed to publish letters offensive to Christians	discrete	numeric-12.0	8612	1	Should Norwegian newspapers be allowed to publish letters that are offensive to Christians?
400	r8mi3_b	Should Norwegian newspapers be allowed to publish letters offensive to Jews	discrete	numeric-12.0	8612	1	Should Norwegian newspapers be allowed to publish letters that are offensive to Jews?
401	r8mi3_c	Should Norwegian newspapers be allowed to publish letters offensive to Muslims	discrete	numeric-12.0	8612	1	Should Norwegian newspapers be allowed to publish letters that are offensive to Muslims?

File Norwegian Citizen Panel - wave 8

#	Name	Label	Type	Format	Valid	Invalid	Question
402	r8mi3_d	Should Norwegian newspapers be allowed to publish letters that express hatred against Christians	discrete	numeric-12.0	8612	1	Should Norwegian newspapers be allowed to publish letters that express hatred against Christians?
403	r8mi3_e	Should Norwegian newspapers be allowed to publish letters that express hatred against Jews	discrete	numeric-12.0	8612	1	Should Norwegian newspapers be allowed to publish letters that express hatred against Jews?
404	r8mi3_f	Should Norwegian newspapers be allowed to publish letters that express hatred against Muslims	discrete	numeric-12.0	8612	1	Should Norwegian newspapers be allowed to publish letters that express hatred against Muslims?
405	r8mi3_g	Should Norwegian newspapers publish letters offensive to Christians	discrete	numeric-12.0	8612	1	Should Norwegian newspapers publish letters that are offensive to Christians?
406	r8mi3_h	Should Norwegian newspapers publish letters offensive to Jews	discrete	numeric-12.0	8612	1	Should Norwegian newspapers publish letters that are offensive to Jews?
407	r8mi3_i	Should Norwegian newspapers publish letters offensive to Muslims	discrete	numeric-12.0	8612	1	Should Norwegian newspapers publish letters that are offensive to Muslims?
408	r8mi3_j	Should Norwegian newspapers publish letters expressing hatred towards Christians	discrete	numeric-12.0	8612	1	Should Norwegian newspapers publish letters expressing hatred towards Christians?
409	r8mi3_k	Should Norwegian newspapers publish letters expressing hatred towards Jews	discrete	numeric-12.0	8612	1	Should Norwegian newspapers publish letters expressing hatred towards Jews?
410	r8mi3_l	Should Norwegian newspapers publish letters expressing hatred towards Muslims	discrete	numeric-12.0	8612	1	Should Norwegian newspapers publish letters expressing hatred towards Muslims?
411	r8mi3_1	Do most people in Norway feel the same way as you about such contributions?	discrete	numeric-12.0	8612	1	Do you think that most people in Norway feel the same way as you about such contributions, or do you think that most people have an opposite view?
412	r8dv29	Statement: Begging should be prohibited in Norway	discrete	numeric-12.0	8612	1	Begging should be prohibited in Norway.
413	r8dvh_2	Statement: Refugees should have the same rights to social assistance as Norwegians have	discrete	numeric-12.0	8612	1	Refugees should have the same rights to social assistance as Norwegians have, even if they are not Norwegian citizens.
414	r8mi4_ran	[Randomizes if v=4. Randomly chooses if R8MI4_a-R8MI4_f should be asked to the respondent.]	discrete	numeric-12.0	2123	6490	-
415	r8mi4_a	Trust/mistrust: Wish to be part of our society, Muslim extremists	discrete	numeric-12.0	8612	1	How much do you trust or mistrust Muslim extremists when they say that they wish to be part of our society?
416	r8mi4_b	Trust/mistrust: Wish to be part of our society, Muslim religious leaders	discrete	numeric-12.0	8612	1	How much do you trust or mistrust Muslim religious leaders when they say that they wish to be part of our society?

File Norwegian Citizen Panel - wave 8

#	Name	Label	Type	Format	Valid	Invalid	Question
417	r8mi4_c	Trust/mistrust: Wish to be part of our society, Muslim leaders	discrete	numeric-12.0	8612	1	How much do you trust or mistrust Muslim leaders when they say that they wish to be part of our society?
418	r8mi4_d	Trust/mistrust: Wish to be part of our society, Muslim local politicians	discrete	numeric-12.0	8612	1	How much do you trust or mistrust Muslim local politicians when they say that they wish to be part of our society?
419	r8mi4_e	Trust/mistrust: Wish to be part of our society, female Muslim leaders	discrete	numeric-12.0	8612	1	How much do you trust or mistrust female Muslim leaders when they say that they wish to be part of our society?
420	r8mi4_f	Trust/mistrust: Wish to be part of our society, Muslims	discrete	numeric-12.0	8612	1	How much do you trust or mistrust Muslims when they say that they wish to be part of our society?
421	r8mi5_ran	[Randomizes if v=4. Randomly chooses if R8MI5_a-f should be asked to the respondent.]	discrete	numeric-12.0	2123	6490	-
422	r8mi5_a	Agree/disagree, Muslim leaders demands: More awareness about the challenges of becoming full members of Norwegian society	discrete	numeric-12.0	8612	1	To what extent do you agree or disagree with them about giving this more attention?
423	r8mi5_b	Agree/disagree, Muslim leaders demands: More awareness about how in various ways they are treated unfairly Norwegian society	discrete	numeric-12.0	8612	1	To what extent do you agree or disagree with them about giving this more attention?
424	r8mi5_c	Agree/disagree, Muslim leaders insists: More awareness about the challenges of becoming full members of Norwegian society	discrete	numeric-12.0	8612	1	To what extent do you agree or disagree with them about giving this more attention?
425	r8mi5_d	Agree/disagree, Muslim leaders insists: More awareness about how in various ways they are treated unfairly Norwegian society	discrete	numeric-12.0	8612	1	To what extent do you agree or disagree with them about giving this more attention?
426	r8mi5_e	Agree/disagree, Muslim leaders asking for: More awareness about the challenges of becoming full members of Norwegian society	discrete	numeric-12.0	8612	1	To what extent do you agree or disagree with them about giving this more attention?
427	r8mi5_f	Agree/disagree, Muslim leaders asking for: More awareness about how in various ways they are treated unfairly Norwegian society	discrete	numeric-12.0	8612	1	To what extent do you agree or disagree with them about giving this more attention?
428	r8dvby9	Are there refugees living in your community?	discrete	numeric-12.0	8612	1	As far as you know, are there refugees living in your community?
429	r8dvby9aja	Feelings about refugees having been living in local community	discrete	numeric-12.0	8612	1	How do you feel about refugees having been living in your local community?
430	r8dvby9a...	Feelings about refugees coming to live in local community	discrete	numeric-12.0	8612	1	How do you feel about refugees coming to live in your community?

File Norwegian Citizen Panel - wave 8

#	Name	Label	Type	Format	Valid	Invalid	Question
431	r8dvby10_1	Feelings about refugees as a group: Admiration	discrete	numeric-12.0	8612	1	Admiration
432	r8dvby10_2	Feelings about refugees as a group: Sympathy	discrete	numeric-12.0	8612	1	Sympathy
433	r8dvby10_3	Feelings about refugees as a group: Anxiety	discrete	numeric-12.0	8612	1	Anxiety
434	r8dvby10_4	Feelings about refugees as a group: Fear	discrete	numeric-12.0	8612	1	Fear
435	r8dv_vbs_..	[Randomizes if v=4. The respondents are prepared to situations. This variable randomizes the order of the scenarios.]	discrete	numeric-12.0	2118	6495	-
436	r8dv_vbs_..	[Background variable. Persons name in situation 1.]	discrete	character-6	2118	0	-
437	r8dv_vbs_..	[Background variable. Stores randomly chosen text that are merged into the question text of R8DV_VBS experiment.]	discrete	character-50	2118	0	-
438	r8dv_vbs_..	[Background variable. Stores randomly chosen question that is asked to the respondent in the first situation of R8DV_VBS experiment.]	discrete	character-40	2118	0	-
439	r8dv_vbs_..	[Background variable. Persons name in situation 2.]	discrete	character-4	2118	0	-
440	r8dv_vbs_..	[Background variable. Stores randomly chosen text that are merged into the question text of R8DV_VBS experiment.]	discrete	character-50	2118	0	-
441	r8dv_vbs_..	[Background variable. Stores randomly chosen question that is asked to the respondent in the second situation of R8DV_VBS experiment.]	discrete	character-40	2118	0	-
442	R8DV_VBS_..	Agree/disagree: What Åse/Fatima is experiencing violates human rights/values of the Norwegian welfare state	discrete	numeric-12.0	8612	1	To what extent do you agree or disagree that what [Åse/Fatima] is experiencing violates [international human rights/the values of the Norwegian welfare state]]?
443	R8DV_VBS_..	Agree/disagree: Should Åse/Fatima receive additional benefits from the state?	discrete	numeric-12.0	8612	1	To what extent do you agree or disagree that [Åse/Fatima] should receive additional benefits from the state?
444	R8DV_VBS_..	Agree/disagree: Kari/Zita is having a hard time at work, does it violate human rights/values of the Norwegian welfare state	discrete	numeric-12.0	8612	1	To what extent do you agree or disagree that what [Kari/Zita] is experiencing violates [international human rights/the values of the Norwegian welfare state.]]
445	R8DV_VBS_..	Strictest possible sanctions or a warning against Kari's/Zita's employer?	discrete	numeric-12.0	8612	1	What is your opinion?

File Norwegian Citizen Panel - wave 8

#	Name	Label	Type	Format	Valid	Invalid	Question
446	r8mi6_ran	[Randomly chooses if R8MI6_a or R8MI6_b are asked to the respondent.]	discrete	numeric-12.0	2115	6498	-
447	r8mi6_a	Statement: Must insist that Norwegian nationals from Muslim countries let go of their values/traditions	discrete	numeric-12.0	8612	1	If Norway is to remain a peaceful, affluent society, we must insist that Norwegian nationals who have come here from Muslim countries let go of their values and traditions.
448	r8mi6_b	Statement: Have to respect the values/traditions of Norwegian nationals from Muslim countries	discrete	numeric-12.0	8612	1	If Norway is to remain a peaceful, affluent society we have to respect the values and traditions of Norwegian citizens who have come here from Muslim countries.
449	r8mi7_1	Statement: Muslims a lot to offer Norwegian culture	discrete	numeric-12.0	8612	1	Muslims have a lot to offer Norwegian culture.
450	r8mi7_2	Statement: Muslim men in Norway dominate women	discrete	numeric-12.0	8612	1	Muslim men in Norway dominate women.
451	r8mi7_3	Statement: Western European and Muslim ways of life incompatible	discrete	numeric-12.0	8612	1	Western European and Muslim ways of life are incompatible.
452	r8mi7_4	Statement: Most Muslims in Norway respect other cultures	discrete	numeric-12.0	8612	1	Most Muslims in Norway respect other cultures.
453	r8mi7_5	Statement: Muslims in Norway raise children in an authoritarian way	discrete	numeric-12.0	8612	1	Muslims in Norway raise their children in an authoritarian way.
454	r8mi8_1	How fitting is description of you: Important for me to be unprejudiced in regard to Muslims	discrete	numeric-12.0	8612	1	It is important for me personally to be unprejudiced in regard to Muslims.
455	r8mi8_2	How fitting is description of you: Feel guilty if I think negatively about Muslims	discrete	numeric-12.0	8612	1	I feel guilty if I think negatively about Muslims.
456	r8mi8_3	How fitting is description of you: Try to be unprejudiced in regard to Muslims due to own convictions	discrete	numeric-12.0	8612	1	I try to be unprejudiced in regard to Muslims due to my own convictions.
457	r8mi8_4	How fitting is description of you: Do not want to appear racist, not even to myself	discrete	numeric-12.0	8612	1	I do not want to appear to be racist, not even to myself.
458	r8dvby3	Extent of fear for new terrorist attack in Norway	discrete	numeric-12.0	8612	1	To what extent do you fear that there will be a new terrorist attack in Norway?
459	r8frflyk_..	Contribution refugee situation: Donation	discrete	numeric-12.0	8612	1	Donation (e.g. money/clothing/equipment)
460	r8frflyk_..	Contribution refugee situation: Physical contribution	discrete	numeric-12.0	8612	1	Physical contribution (e.g. given out food/clothing/equipment directly to refugees)
461	r8frflyk_..	Contribution refugee situation: Administrative contribution	discrete	numeric-12.0	8612	1	Administrative contribution (e.g. coordinated action/information work)
462	r8frflyk_..	Contribution refugee situation: Other form of contribution	discrete	numeric-12.0	8612	1	Other form of contribution; specify:

File Norwegian Citizen Panel - wave 8							
#	Name	Label	Type	Format	Valid	Invalid	Question
463	r8frflyk ..	Contribution refugee situation: Other form of contribution [anonymized]	discrete	character-54	0	-	Other form of contribution, specify:
464	r8frflyk ..	Contribution refugee situation: No, none of these	discrete	numeric-12.0	8612	1	No, none of these
465	r8frflyk ..	What kind of contribution: Gave money	discrete	numeric-12.0	8612	1	Gave money
466	r8frflyk ..	What kind of contribution: Gave clothing/equipment/ food	discrete	numeric-12.0	8612	1	Gave clothing/equipment/food
467	r8frflyk ..	What kind of contribution: Gave out clothing/equipment/ food directly to refugees	discrete	numeric-12.0	8612	1	Gave out clothing/equipment/food directly to refugees
468	r8frflyk ..	What kind of contribution: Acted as a refugee guide	discrete	numeric-12.0	8612	1	Acted as a refugee guide
469	r8frflyk ..	What kind of contribution: Acted as visiting friend/ social contact	discrete	numeric-12.0	8612	1	Acted as visiting friend/social contact
470	r8frflyk ..	What kind of contribution: Helped with homework/ lessons	discrete	numeric-12.0	8612	1	Helped with homework/lessons
471	r8frflyk ..	What kind of contribution: Organised gatherings	discrete	numeric-12.0	8612	1	Organised gatherings
472	r8frflyk ..	What kind of contribution: Helped with teaching Norwegian/other teaching	discrete	numeric-12.0	8612	1	Helped with teaching Norwegian/other teaching
473	r8frflyk ..	What kind of contribution: Helped with organisation and activities	discrete	numeric-12.0	8612	1	Helped with organisation and activities (e.g. at asylum seekers' centre)
474	r8frflyk ..	What kind of contribution: Housed refugees at home	discrete	numeric-12.0	8612	1	Housed refugees at home
475	r8frflyk ..	What kind of contribution: Administered/coordinated volunteers	discrete	numeric-12.0	8612	1	Administered/coordinated volunteers
476	r8frflyk ..	What kind of contribution: Information work	discrete	numeric-12.0	8612	1	Information work
477	r8frflyk ..	What kind of contribution: Editing/moderating websites	discrete	numeric-12.0	8612	1	Editing/moderating websites (inc. social media)
478	r8frflyk ..	What kind of contribution: Other	discrete	numeric-12.0	8612	1	Other, specify:
479	r8frflyk ..	What kind of contribution: Other [anonymized]	discrete	character-36	0	-	Other, specify:
480	r8frflyk ..	Voluntary work for whom, refugee situation: Traditional voluntary organisation	discrete	numeric-12.0	8612	1	A traditional voluntary organisation (e.g. Red Cross, Norwegian People's Aid)
481	r8frflyk ..	Voluntary work for whom, refugee situation: Newly-formed initiative/organisation	discrete	numeric-12.0	8612	1	A newly-formed initiative/organisation (e.g. Refugees Welcome to Norway, Drop in the Ocean)
482	r8frflyk ..	Voluntary work for whom, refugee situation: Public body	discrete	numeric-12.0	8612	1	A public body (municipality, agency etc.)

File Norwegian Citizen Panel - wave 8

#	Name	Label	Type	Format	Valid	Invalid	Question
483	r8frflyk ..	Voluntary work for whom, refugee situation: Private body	discrete	numeric-12.0	8612	1	A private body
484	r8frflyk ..	Voluntary work for whom, refugee situation: Asylum seekers' centre	discrete	numeric-12.0	8612	1	An asylum seekers' centre (public or private)
485	r8frflyk ..	Voluntary work for whom, refugee situation: On own initiative/together with friends and family	discrete	numeric-12.0	8612	1	Organised work on own initiative/ together with friends and family
486	r8frflyk ..	Voluntary work for whom, refugee situation: Other	discrete	numeric-12.0	8612	1	Other, specify:
487	r8frflyk ..	Voluntary work for whom, refugee situation: Other [anonymized]	discrete	character-50	0	-	Other, specify:
488	r8frflyk ..	How did you become a volunteer: Invited by organisation	discrete	numeric-12.0	8612	1	Was invited by an organisation
489	r8frflyk ..	How did you become a volunteer: Invited via Facebook group	discrete	numeric-12.0	8612	1	Was invited via a Facebook group; specify which group:
490	r8frflyk ..	How did you become a volunteer: Invited via Facebook group [anonymized]	discrete	character-31	0	-	Was invited via a Facebook group; specify which group:
491	r8frflyk ..	How did you become a volunteer: Invited via the municipality	discrete	numeric-12.0	8612	1	Was invited via the municipality in which I live
492	r8frflyk ..	How did you become a volunteer: Invited via asylum seeker's centre	discrete	numeric-12.0	8612	1	Was invited via an asylum seekers' centre
493	r8frflyk ..	How did you become a volunteer: Invited via private company	discrete	numeric-12.0	8612	1	Was invited via a private company
494	r8frflyk ..	How did you become a volunteer: Invited by own workplace/place of study	discrete	numeric-12.0	8612	1	Was invited by my own workplace/place of study
495	r8frflyk ..	How did you become a volunteer: Invited by close friends	discrete	numeric-12.0	8612	1	Was invited by close friends
496	r8frflyk ..	How did you become a volunteer: Invited by acquaintances	discrete	numeric-12.0	8612	1	Was invited by acquaintances
497	r8frflyk ..	How did you become a volunteer: Invited by others	discrete	numeric-12.0	8612	1	Was invited by other persons
498	r8frflyk ..	How did you become a volunteer: Own initiative	discrete	numeric-12.0	8612	1	Took the initiative myself
499	r8frflyk ..	How did you become a volunteer: Other	discrete	numeric-12.0	8612	1	Other, specify:
500	r8frflyk ..	How did you become a volunteer: Other [anonymized]	discrete	character-35	0	-	Other, specify:
501	r8frflyk ..	How did you find out about the possibility to contribute	discrete	numeric-12.0	8612	1	Advertising or coverage in newspapers, online newspapers, TV or radio

File Norwegian Citizen Panel - wave 8

#	Name	Label	Type	Format	Valid	Invalid	Question
		to the refugee situation as a volunteer: Coverage in media					
502	r8frflyk ..	How did you find out about the possibility to contribute to the refugee situation as a volunteer: By E-mail	discrete	numeric-12.0	8612	1	By e-mail
503	r8frflyk ..	How did you find out about the possibility to contribute to the refugee situation as a volunteer: On Facebook	discrete	numeric-12.0	8612	1	On Facebook
504	r8frflyk ..	How did you find out about the possibility to contribute to the refugee situation as a volunteer: On other social media (e.g. Twitter)	discrete	numeric-12.0	8612	1	On other social media (e.g. Twitter)
505	r8frflyk ..	How did you find out about the possibility to contribute to the refugee situation as a volunteer: By SMS	discrete	numeric-12.0	8612	1	By SMS text
506	r8frflyk ..	How did you find out about the possibility to contribute to the refugee situation as a volunteer: By telephone	discrete	numeric-12.0	8612	1	By telephone
507	r8frflyk ..	How did you find out about the possibility to contribute to the refugee situation as a volunteer: By face-to-face contact	discrete	numeric-12.0	8612	1	By face-to-face contact
508	r8frflyk ..	How did you find out about the possibility to contribute to the refugee situation as a volunteer: Other places	discrete	numeric-12.0	8612	1	Other places; specify:
509	r8frflyk ..	How did you find out about the possibility to contribute to the refugee situation as a volunteer: Other places [anonymized]	discrete	character-52	0	-	Other places; specify:
510	r8km4_b ..	Statement: We should not allow oil and gas extraction in the Lofoten and Vesterålen areas	discrete	numeric-12.0	8612	1	To what extent do you agree/disagree with this?
511	r8km5_pa ..	Statement: Technological innovations will resolve the climate problems	discrete	numeric-12.0	8612	1	Technological innovations will resolve the climate problems.
512	r8km5_pa ..	Statement: Citizens of rich countries should cut their consumption	discrete	numeric-12.0	8612	1	The citizens of rich countries like Norway should cut their consumption as part of the solution to the climate challenge.
513	r8dvby1 ..	How safe/unsafe do you feel your local area is?	discrete	numeric-12.0	8612	1	How safe or unsafe do you feel it is?
514	r8dv5_pa ..	Advantage/disadvantage for Norway that immigrants come to live here	discrete	numeric-12.0	8612	1	In your opinion how great an advantage or disadvantage is it for Norway that immigrants come to live here?
515	r8dv6_pa ..	How important is immigration policy to you?	discrete	numeric-12.0	8612	1	How important is immigration policy to you personally?

File Norwegian Citizen Panel - wave 8

#	Name	Label	Type	Format	Valid	Invalid	Question
516	r8dv7_pa_..	Party with the best immigration policy	discrete	numeric-12.0	8612	1	In your opinion, which political party has the best immigration policy?
517	r8dv7_pa_..	Party with the best immigration policy, other [anonymized]	discrete	character-8	0	-	In your opinion, which political party has the best immigration policy?
518	r8dv29_p_..	Statement: Begging should be prohibited	discrete	numeric-12.0	8612	1	Begging should be prohibited in Norway.
519	r8dvh_2_..	Statement: Refugees should have the same rights to social assistance as Norwegians have	discrete	numeric-12.0	8612	1	Refugees should have the same rights to social assistance as Norwegians have, even if they are not Norwegian citizens.
520	r8dvby3_..	Extent of fear for new terrorist attack in Norway	discrete	numeric-12.0	8612	1	To what extent do you fear that there will be a new terrorist attack in Norway?
521	r8k33	What applies best to what you have been doing for the last 7 days	discrete	numeric-12.0	8612	1	Which of the following descriptions best applies to what you have been doing for the last 7 days.
522	r8k33_9_..	What applies best to what you have been doing for the last 7 days, other [anonymized]	discrete	character-1	0	-	Which of the following descriptions best applies to what you have been doing for the last 7 days.
523	r8k34_1	What industry do you work in: Public central administration	discrete	numeric-12.0	8612	1	Public central administration
524	r8k34_2	What industry do you work in: Kindergarten/school/teaching	discrete	numeric-12.0	8612	1	Kindergarten/school/teaching
525	r8k34_3	What industry do you work in: Health services	discrete	numeric-12.0	8612	1	Health services
526	r8k34_4	What industry do you work in: Social services/child protection	discrete	numeric-12.0	8612	1	Social services/child protection
527	r8k34_5	What industry do you work in: Nursing and care services	discrete	numeric-12.0	8612	1	Nursing and care services
528	r8k34_6	What industry do you work in: Defence/police/judicial system/security	discrete	numeric-12.0	8612	1	Defence/police/judicial system/security
529	r8k34_7	What industry do you work in: Agriculture/forestry/fishing	discrete	numeric-12.0	8612	1	Agriculture/forestry/fishing
530	r8k34_8	What industry do you work in: Industry/technology	discrete	numeric-12.0	8612	1	Industry/technology
531	r8k34_9	What industry do you work in: Building/construction	discrete	numeric-12.0	8612	1	Building/construction
532	r8k34_10	What industry do you work in: Retailing/shop	discrete	numeric-12.0	8612	1	Retailing/shop
533	r8k34_11	What industry do you work in: Transport/communications	discrete	numeric-12.0	8612	1	Transport/communications
534	r8k34_12	What industry do you work in: Culture/sport/organisations	discrete	numeric-12.0	8612	1	Culture/sport/organisations

File Norwegian Citizen Panel - wave 8							
#	Name	Label	Type	Format	Valid	Invalid	Question
535	r8k34_13	What industry do you work in: Media/advertising/PR/information	discrete	numeric-12.0	8612	1	Media/advertising/PR/information
536	r8k34_14	What industry do you work in: Research/analysis	discrete	numeric-12.0	8612	1	Research/analysis
537	r8k34_15	What industry do you work in: Travel/hotels	discrete	numeric-12.0	8612	1	Travel/hotels
538	r8k34_16	What industry do you work in: Restaurants/catering	discrete	numeric-12.0	8612	1	Restaurants/catering
539	r8k34_17	What industry do you work in: Telecommunications/IT	discrete	numeric-12.0	8612	1	Telecommunications/IT
540	r8k34_18	What industry do you work in: Banking/insurance/finance	discrete	numeric-12.0	8612	1	Banking/insurance/finance
541	r8k34_19	What industry do you work in: Commercial services	discrete	numeric-12.0	8612	1	Commercial services
542	r8k34_20	What industry do you work in: Oil/gas	discrete	numeric-12.0	8612	1	Oil/gas
543	r8k34_21	What industry do you work in: Other	discrete	numeric-12.0	8612	1	Other
544	r8k34_21_..	What industry do you work in: Other [anonymized]	discrete	character-1	0	-	Other [anonymized]
545	r8k25	Gross annual income	discrete	numeric-12.0	8612	1	Gross annual income is:
546	r8k26	Highest completed education	discrete	numeric-12.0	8612	1	What is your highest completed education?
547	r8k27	Marital status	discrete	numeric-12.0	8612	1	Please click whichever alternative is most applicable.
548	r8k27_9_..	Marital status, other [anonymized]	discrete	character-1	0	-	Marital status, other
549	r8k28	Citizenship	discrete	numeric-12.0	8612	1	Are you:
550	r8k28_2_..	Citizenship, different country than Norway [anonymized]	discrete	character-1	0	-	Are you:
551	r8hp1	Your health	discrete	numeric-12.0	8612	1	In general, would you say your health is:
552	r8k42	Number of children under the age of 16	discrete	numeric-12.0	8612	1	Do you have any children under the age of 16 who live at home with you, and if so, how many?
553	r8qreview1	Satisfied with: The survey	discrete	numeric-12.0	8612	1	All in all, how satisfied are you with the survey?
554	r8P1	Gender	discrete	numeric-33.0	8612	1	-
555	r8P2	Region	discrete	numeric-33.0	8612	1	-
556	r8P3	County	discrete	numeric-33.0	8612	1	-
557	r8P5_1	Age	discrete	numeric-33.0	8612	1	-
558	r8P5_2	Age	discrete	numeric-33.0	8612	1	-
559	r8B1	Which description best applies to what you have been doing the last week?	discrete	numeric-33.0	8611	2	Which of the following descriptions best applies to what you have been doing for the last 7 days.
560	r8B2_1	Gross annual income [From wave 1. Open text]	discrete	numeric-33.0	8611	2	Gross annual income is:

File Norwegian Citizen Panel - wave 8

#	Name	Label	Type	Format	Valid	Invalid	Question
561	r8B2_2	Current income [From wave 3, 4 and 5. Categorical]	discrete	numeric-33.0	8611	2	What is your current income?
562	r8B3_1	Highest level of completed education	discrete	numeric-33.0	8612	1	What is your highest level of completed education
563	r8B3_2	Highest level of completed education	discrete	numeric-33.0	8612	1	What is your highest level of completed education
564	r8B4	Health condition	discrete	numeric-33.0	8462	151	Generally speaking, would you say that your health is:
565	r8B5	Living with children under 16 years	discrete	numeric-33.0	8297	316	Do you have any children under the age of 16 who live at home with you, and if so, how many?
566	r8B6	Marital status	discrete	numeric-33.0	8604	9	Marital status. Please click whichever alternative is most applicable.
567	r8B7	Citizenship	discrete	numeric-33.0	4427	4186	Citizenship. Are you:
568	r8B8_1	What industry do you work in: Public central administration	discrete	numeric-33.0	8611	2	What industry do you (your company) work in?
569	r8B8_2	What industry do you work in: Kindergarten/school/teaching	discrete	numeric-33.0	8611	2	What industry do you (your company) work in?
570	r8B8_3	What industry do you work in: Health services	discrete	numeric-33.0	8611	2	What industry do you (your company) work in?
571	r8B8_4	What industry do you work in: Social services/child protection	discrete	numeric-33.0	8611	2	What industry do you (your company) work in?
572	r8B8_5	What industry do you work in: Nursing and care services	discrete	numeric-33.0	8611	2	What industry do you (your company) work in?
573	r8B8_6	What industry do you work in: Defence/police/judicial system/security	discrete	numeric-33.0	8611	2	What industry do you (your company) work in?
574	r8B8_7	What industry do you work in: Agriculture/forestry/fishing	discrete	numeric-33.0	8611	2	What industry do you (your company) work in?
575	r8B8_8	What industry do you work in: Industry/technology	discrete	numeric-33.0	8611	2	What industry do you (your company) work in?
576	r8B8_9	What industry do you work in: Building/construction	discrete	numeric-33.0	8611	2	What industry do you (your company) work in?
577	r8B8_10	What industry do you work in: Retailing/shop	discrete	numeric-33.0	8611	2	What industry do you (your company) work in?
578	r8B8_11	What industry do you work in: Transport/communications	discrete	numeric-33.0	8611	2	What industry do you (your company) work in?
579	r8B8_12	What industry do you work in: Culture/sport/organisations	discrete	numeric-33.0	8611	2	What industry do you (your company) work in?
580	r8B8_13	What industry do you work in: Media/advertising	discrete	numeric-33.0	8611	2	What industry do you (your company) work in?
581	r8B8_14	What industry do you work in: Research/analysis	discrete	numeric-33.0	8611	2	What industry do you (your company) work in?
582	r8B8_15	What industry do you work in: Travel/hotels	discrete	numeric-33.0	8611	2	What industry do you (your company) work in?

File Norwegian Citizen Panel - wave 8							
#	Name	Label	Type	Format	Valid	Invalid	Question
583	r8B8_16	What industry do you work in: Restaurants/catering	discrete	numeric-33.0	8611	2	What industry do you (your company) work in?
584	r8B8_17	What industry do you work in: Telecommunications/IT	discrete	numeric-33.0	8611	2	What industry do you (your company) work in?
585	r8B8_18	What industry do you work in: Banking/insurance/finance	discrete	numeric-33.0	8611	2	What industry do you (your company) work in?
586	r8B8_19	What industry do you work in: Commercial services	discrete	numeric-33.0	8611	2	What industry do you (your company) work in?
587	r8B8_20	What industry do you work in: Oil/gas	discrete	numeric-33.0	8611	2	What industry do you (your company) work in?
588	r8B8_21	What industry do you work in: Other	discrete	numeric-33.0	8611	2	What industry do you (your company) work in?
589	r8Weight1	Weight based on variables P3, P5_2 and P1. See documentation report	discrete	numeric-33.0	8612	1	-
590	r8Weight2	Weight based on variables P3, P5_2, P1 and B3_1 . See documentation report	discrete	numeric-33.0	8612	1	-

Variables Description

Dataset contains 590 variable(s)

File : Norwegian Citizen Panel - wave 8

responseid: responseid

Information	[Type= discrete] [Format=numeric] [Missing=*]
Statistics [NW/ W]	[Valid=8612 /-] [Invalid=1 /-]

r8interview_start: Date of when the respondent first opened the questionnaire.

Information	[Type= discrete] [Format=character] [Missing=*]
Statistics [NW/ W]	[Valid=8612 /-]
Interviewer's instructions	[Date and time of when the respondent first opened the questionnaire. Excel-format.]

r8interview_end: Date of when the respondent completed the questionnaire.

Information	[Type= discrete] [Format=character] [Missing=*]
Interviewer's instructions	[Date and time of when the respondent completed the questionnaire. Excel-format.]

r8u: Thematical sub-group from wave 1-7. New thematical sub-groups are defined in wave 8. These are defined in variable R8v.

Information	[Type= discrete] [Format=numeric] [Range= 1-4] [Missing=*]
Statistics [NW/ W]	[Valid=4435 /-] [Invalid=4178 /-]
Interviewer's instructions	[Thematical sub-group from wave 1-7. New thematical sub-groups are defined in wave 8. These are defined in variable R8v.]

Value	Label	Cases	Percentage
1	U1	1119	25.2%
2	U2	1110	25.0%
3	U3	1077	24.3%
4	U4	1129	25.5%
Sysmiss		4178	

Warning: these figures indicate the number of cases found in the data file. They cannot be interpreted as summary statistics of the population of interest.

r8rekruttert: The wave the respondent was recruited.

Information	[Type= discrete] [Format=numeric] [Range= 1-8] [Missing=*]
Statistics [NW/ W]	[Valid=8612 /-] [Invalid=1 /-]
Interviewer's instructions	[The wave the respondent was recruited.]

Value	Label	Cases	Percentage
1	Rekruttert runde 1	2058	23.9%
3	Rekruttert runde 3	2377	27.6%
8	Rekruttert runde 8	4177	48.5%
Sysmiss		1	

Warning: these figures indicate the number of cases found in the data file. They cannot be interpreted as summary statistics of the population of interest.

r8rflykt_filter: Background variabel for R8FRflykt. Variable equals 1 if respondent is asked r6friiv1_1.

Information	[Type= discrete] [Format=numeric] [Range= 0-1] [Missing=*]
Statistics [NW/ W]	[Valid=8612 /-] [Invalid=1 /-]
Interviewer's instructions	[Background variabel for R8FRflykt.]
Notes	Definerer respondenter som tidligere er spurt r6friiv1_1. Hvis verdi 1 på denne variabelen skal R8FRflykt stilles i pane

Value	Label	Cases	Percentage
0	Is not asked r6friiv1_1 tidligere	7722	89.7%
1	Is asked r6friiv1_1 tidligere	890	10.3%

File : Norwegian Citizen Panel - wave 8

r8rflykt_filter: Background variabel for R8FRflykt. Variable equals 1 if respondent is asked r6friiv1_1.

Value	Label	Cases	Percentage
Sysmiss		1	

Warning: these figures indicate the number of cases found in the data file. They cannot be interpreted as summary statistics of the population of interest.

r8km4_b_filter: Background variabel for R8KM4b. Variable equals 1 if respondent is asked r7dvh_1.

Information	[Type= discrete] [Format=numeric] [Range= 0-1] [Missing=*]
Statistics [NW/ W]	[Valid=8612 /-] [Invalid=1 /-]
Interviewer's instructions	[Background variabel for R8KM4b.]
Notes	Definerer respondenter som tidligere er spurt r7dvh_1. Hvis verdi 1 på denne variabelen skal R8KM4_b stilles i paneldele

Value	Label	Cases	Percentage
0	Is not asked r7dvh_1 tidligere	5190	60.3%
1	Is asked r7dvh_1 tidligere	3422	39.7%
Sysmiss		1	

Warning: these figures indicate the number of cases found in the data file. They cannot be interpreted as summary statistics of the population of interest.

r8km5_filter: Background variabel for R8KM5. Variable equals 1 if respondent is asked R7KM5.

Information	[Type= discrete] [Format=numeric] [Range= 0-1] [Missing=*]
Statistics [NW/ W]	[Valid=8612 /-] [Invalid=1 /-]
Interviewer's instructions	[Background variabel for R8KM5.]
Notes	Definerer respondenter som tidligere er spurt R7KM5. Hvis verdi 1 på denne variabelen skal R7KM5 stilles i paneldelen av

Value	Label	Cases	Percentage
0	Is not asked R7KM5 earlier	7696	89.4%
1	Is asked R7KM5 earlier	916	10.6%
Sysmiss		1	

Warning: these figures indicate the number of cases found in the data file. They cannot be interpreted as summary statistics of the population of interest.

r8browsertype: Browertype used by respondent to complete the questionnaire

Information	[Type= discrete] [Format=character] [Missing=*]
Statistics [NW/ W]	[Valid=8612 /-] [Invalid=0 /-]
Interviewer's instructions	[Browertype used by respondent]

Value	Label	Cases	Percentage
Chrome		3873	45.0%
Firefox		677	7.9%
IE		38	0.4%
InternetExplorer		1250	14.5%
Mozilla		62	0.7%
Opera		2	0.0%
Safari		2708	31.4%
Unknown		2	0.0%

Warning: these figures indicate the number of cases found in the data file. They cannot be interpreted as summary statistics of the population of interest.

r8browserversion: Browser version used by respondent to complete the questionnaire

Information	[Type= discrete] [Format=character] [Missing=*]
Statistics [NW/ W]	[Valid=8612 /-] [Invalid=0 /-]
Interviewer's instructions	[Browser version used by respondent]

File : Norwegian Citizen Panel - wave 8

r8browserversion: Browser version used by respondent to complete the questionnaire

Value	Label	Cases	Percentage
0.0		175	2.0%
10.0		1963	22.8%
10.1		19	0.2%
10.2		1	0.0%
10.3		1	0.0%
11.0		1251	14.5%
27.0		1	0.0%
28.0		1	0.0%
3.6		1	0.0%
30.0		2	0.0%
31.0		1	0.0%
33.0		2	0.0%
34.0		13	0.2%
37.0		2	0.0%
38.0		31	0.4%
39.0		3	0.0%
40.0		1	0.0%
41.0		2	0.0%
42.0		8	0.1%
43.0		6	0.1%
44.0		188	2.2%
45.0		9	0.1%
45.9		2	0.0%
46.0		51	0.6%
47.0		8	0.1%
48.0		21	0.2%
49.0		78	0.9%
5.0		6	0.1%
5.1		10	0.1%
50.0		19	0.2%
51.0		1143	13.3%
52.0		277	3.2%
53.0		9	0.1%
54.0		19	0.2%
55.0		93	1.1%
56.0		2430	28.2%
57.0		123	1.4%
58.0		3	0.0%
59.0		2	0.0%
6.0		3	0.0%
6.1		20	0.2%
7.0		26	0.3%
8.0		97	1.1%

File : Norwegian Citizen Panel - wave 8

r8browserversion: Browser version used by respondent to complete the questionnaire

Value	Label	Cases	Percentage
9.0		409	4.7%
9.1		80	0.9%
9.8		2	0.0%

Warning: these figures indicate the number of cases found in the data file. They cannot be interpreted as summary statistics of the population of interest.

r8mobil: Determines if the respondents uses smart phone to answer the questionnaire

Information	[Type= discrete] [Format=numeric] [Range= 0-1] [Missing=*]
Statistics [NW/ W]	[Valid=8612 /-] [Invalid=1 /-]
Interviewer's instructions	[Determines if the respondents uses mobile]

Value	Label	Cases	Percentage
0	Does not use smart phone	6699	77.8%
1	Does use smart phone	1913	22.2%
Sysmiss		1	

Warning: these figures indicate the number of cases found in the data file. They cannot be interpreted as summary statistics of the population of interest.

r8opplosning: Screen resolution of the applied device used to complete the questionnaire

Information	[Type= discrete] [Format=character] [Missing=*]
Statistics [NW/ W]	[Valid=8612 /-] [Invalid=0 /-]
Interviewer's instructions	[Screen resolution of the applied device]

r8enhetstype: Determines respondents device type used to complete the questionnaire

Information	[Type= discrete] [Format=numeric] [Range= 1-3] [Missing=*]
Statistics [NW/ W]	[Valid=8612 /-] [Invalid=1 /-]
Interviewer's instructions	[Determines respondents device type.]

Value	Label	Cases	Percentage
1	PC	6849	79.5%
2	Touch	1744	20.3%
3	Generic	19	0.2%
Sysmiss		1	

Warning: these figures indicate the number of cases found in the data file. They cannot be interpreted as summary statistics of the population of interest.

r8advancedwifeaturesenabled: Determine whether the respondent's browser supports Advanced WI Features that require client side scripts, such as sliders, drag-n-drop ranking, images instead of radio-buttons/check-boxes etc.

Information	[Type= discrete] [Format=character] [Missing=*]
Statistics [NW/ W]	[Valid=8612 /-] [Invalid=0 /-]
Interviewer's instructions	[Determine whether the respondent's browser supports Advanced WI Features that require client side scripts, such as sliders, drag-n-drop ranking, images instead of radio-buttons/check-boxes etc.]

Value	Label	Cases	Percentage
False		25	0.3%
True		8587	99.7%

Warning: these figures indicate the number of cases found in the data file. They cannot be interpreted as summary statistics of the population of interest.

r8v: [The questionnaire is roughly divided into four groups. The respondents only answer questions connected to one of these four groups. This variable randomizes all respondents (new and old) into one of these four thematic groups.]





Information	[Type= discrete] [Format=numeric] [Range= 1-4] [Missing=*]
--------------------	--

File : Norwegian Citizen Panel - wave 8

r8v: [The questionnaire is roughly divided into four groups. The respondents only answer questions connected to one of these four groups. This variable randomizes all respondents (new and old) into one of these four thematic groups.]

Statistics [NW/ W] [Valid=8612 /-] [Invalid=1 /-]

Interviewer's instructions [The questionnaire is roughly divided into four groups. The respondents only answer questions connected to one of these four groups. This variable randomizes all respondents (new and old) into one of these four thematic groups.]

Value	Label	Cases	Percentage
1	v1	2226	 25.8%
2	v2	2133	 24.8%
3	v3	2114	 24.5%
4	v4	2139	 24.8%
Sysmiss		1	

Warning: these figures indicate the number of cases found in the data file. They cannot be interpreted as summary statistics of the population of interest.







r8k1: Interest in politics

Information [Type= discrete] [Format=numeric] [Range= 1-5] [Missing=*]

Statistics [NW/ W] [Valid=8612 /-] [Invalid=1 /-]

Literal question In general, how interested are you in politics?

Interviewer's instructions [All respondents asked.]

Value	Label	Cases	Percentage
1	Very interested	1054	 12.2%
2	Interested	3849	 44.7%
3	Somewhat interested	2795	 32.5%
4	Not very interested	747	 8.7%
5	Not interested at all	149	 1.7%
97	No answer	18	 0.2%
Sysmiss		1	

Warning: these figures indicate the number of cases found in the data file. They cannot be interpreted as summary statistics of the population of interest.












r8k204: Would vote for following party at parliamentary election tomorrow

Information [Type= discrete] [Format=numeric] [Range= 1-12] [Missing=*]

Statistics [NW/ W] [Valid=8612 /-] [Invalid=1 /-]

Literal question Which party would you vote for if there were a parliamentary election tomorrow?

Interviewer's instructions [All respondents asked.]

Value	Label	Cases	Percentage
1	The Christian Democrats	354	 4.1%
2	The Conservative Party	1916	 22.2%
3	The Progress Party	794	 9.2%
4	The Liberal Party	377	 4.4%
5	The Socialist Left Party	470	 5.5%
6	The Centre Party	844	 9.8%
7	The Green Party	342	 4.0%
8	The Labour Party	2464	 28.6%
9	The Red Party	245	 2.8%
10	Other:	211	 2.5%
11	Would not vote	274	 3.2%

File : Norwegian Citizen Panel - wave 8

r8k204: Would vote for following party at parliamentary election tomorrow

Value	Label	Cases	Percentage
12	Not entitled to vote	233	2.7%
97	No answer	88	1.0%
Sysmiss		1	

Warning: these figures indicate the number of cases found in the data file. They cannot be interpreted as summary statistics of the population of interest.

r8k204_10_other: Would vote for following party at parliamentary election tomorrow, other [anonymized]

Information	[Type= discrete] [Format=character] [Missing=*]
Statistics [NW/ W]	[Valid=0 /-]
Literal question	Which party would you vote for if there were a parliamentary election tomorrow?
Interviewer's instructions	[All respondents asked.] [Data withheld for the sake of anonymity]
Notes	Annet: (Hvilket parti ville du ha stemt på dersom det var stortingsvalg i morgen?)

r8k8_1: Self-placement on political scale

Information	[Type= discrete] [Format=numeric] [Range= 1-11] [Missing=*]
Statistics [NW/ W]	[Valid=8612 /-] [Invalid=1 /-]
Pre-question	In politics people often talk about the "left wing" and the "right wing". Below is a scale where 0 represents those who are politically on the far left, and 10 represents those who are politically on the far right.
Literal question	Where would you place yourself on such a scale?
Interviewer's instructions	[All respondents asked.]
Notes	R8K8_1 (I politikken snakker man ofte om 'venstresiden' og 'høyresiden'. Nedenfor er en skala der 0 representerer de som

Value	Label	Cases	Percentage
1	0 Left	128	1.5%
2	1	208	2.4%
3	2	632	7.3%
4	3	1226	14.2%
5	4	1202	14.0%
6	5	1677	19.5%
7	6	1098	12.7%
8	7	1178	13.7%
9	8	747	8.7%
10	9	219	2.5%
11	10 Right	174	2.0%
97	No answer	123	1.4%
Sysmiss		1	

Warning: these figures indicate the number of cases found in the data file. They cannot be interpreted as summary statistics of the population of interest.

r8km1: Thoughts when you hear/read the words "global warming" [anonymized]

Information	[Type= discrete] [Format=character] [Missing=*]
Statistics [NW/ W]	[Valid=0 /-]
Literal question	What do you think when you hear or read the words "global warming"?
Post-question	Please write the first thing that comes into your mind. We want all types of answers, a couple of sentences would be nice, or just a few words if that is better for you.
Interviewer's instructions	[Asked if v=2 OR v=3 and u=2.]

File : Norwegian Citizen Panel - wave 8

r8km1: Thoughts when you hear/read the words "global warming" [anonymized]

	[Data withheld for the sake of anonymity]
--	---

r8k13: How much the political system in Norway allows you to have a say in what the government does

Information	[Type= discrete] [Format=numeric] [Range= 1-5] [Missing=*]
Statistics [NW/ W]	[Valid=8612 /-] [Invalid=1 /-]
Literal question	How much would you say the political system in Norway allows people like you to have a say in what the government does?
Interviewer's instructions	[All respondents asked.]
Notes	I hvilken grad vil du si at det politiske systemet i Norge gir folk som deg innflytelse på det myndighetene gjør?

Value	Label	Cases	Percentage
1	To a very great extent	100	1.2%
2	To a great extent	1156	13.4%
3	To some extent	4118	47.8%
4	To a small extent	2602	30.2%
5	Not at all	406	4.7%
97	No answer	230	2.7%
Sysmiss		1	

Warning: these figures indicate the number of cases found in the data file. They cannot be interpreted as summary statistics of the population of interest.

r8k14: Statement: Sometimes politics is so complicated that I do not understand what it's about

Information	[Type= discrete] [Format=numeric] [Range= 1-7] [Missing=*]
Statistics [NW/ W]	[Valid=8612 /-] [Invalid=1 /-]
Pre-question	To what extent do you agree or disagree with the following statement:
Literal question	Sometimes politics is so complicated that people like me do not understand what it's about.
Interviewer's instructions	[All respondents asked.]
Notes	Hvor enig eller uenig er du i følgende utsagn:Politikken er i blant så innviklet at folk som meg ikke forstår hva den

Value	Label	Cases	Percentage
1	Strongly agree	306	3.6%
2	Agree	1050	12.2%
3	Agree somewhat	2735	31.8%
4	Neither agree nor disagree	1047	12.2%
5	Disagree somewhat	1281	14.9%
6	Disagree	1555	18.1%
7	Strongly disagree	380	4.4%
97	No answer	258	3.0%
Sysmiss		1	









Warning: these figures indicate the number of cases found in the data file. They cannot be interpreted as summary statistics of the population of interest.

r8k10: Perception of the economic situation in Norway

Information	[Type= discrete] [Format=numeric] [Range= 1-7] [Missing=*]
Statistics [NW/ W]	[Valid=8612 /-] [Invalid=1 /-]
Literal question	How do you perceive the current economic situation to be in Norway?
Post-question	Do you think it is:
Interviewer's instructions	[All respondents asked.]

File : Norwegian Citizen Panel - wave 8







r8k10: Perception of the economic situation in Norway

Value	Label	Cases	Percentage
1	Very good	1271	 14.8%
2	Good	4428	 51.4%
3	Quite good	1437	 16.7%
4	Neither good nor bad	532	 6.2%
5	Quite bad	358	 4.2%
6	Bad	98	 1.1%
7	Very bad	27	 0.3%
97	No answer	461	 5.4%
Sysmiss		1	

Warning: these figures indicate the number of cases found in the data file. They cannot be interpreted as summary statistics of the population of interest.

r8tilfreds3: Satisfied with: The government in Norway







Information	[Type= discrete] [Format=numeric] [Range= 1-5] [Missing=*]
Statistics [NW/ W]	[Valid=8612 /-] [Invalid=1 /-]
Literal question	How satisfied are you with the present government in Norway?
Interviewer's instructions	[All respondents asked.]

Value	Label	Cases	Percentage
1	Very satisfied	323	 3.8%
2	Satisfied	2346	 27.2%
3	Somewhat satisfied	2740	 31.8%
4	Dissatisfied	2296	 26.7%
5	Very dissatisfied	740	 8.6%
97	No answer	167	 1.9%
Sysmiss		1	

Warning: these figures indicate the number of cases found in the data file. They cannot be interpreted as summary statistics of the population of interest.

r8tilfreds4: Satisfied with: How democracy works in Norway

Information	[Type= discrete] [Format=numeric] [Range= 1-5] [Missing=*]
Statistics [NW/ W]	[Valid=8612 /-] [Invalid=1 /-]
Literal question	How satisfied are you with the way in which democracy works in Norway?
Interviewer's instructions	[All respondents asked.]

Value	Label	Cases	Percentage
1	Very satisfied	962	 11.2%
2	Satisfied	4180	 48.5%
3	Somewhat satisfied	2058	 23.9%
4	Dissatisfied	744	 8.6%
5	Very dissatisfied	160	 1.9%
97	No answer	508	 5.9%
Sysmiss		1	

Warning: these figures indicate the number of cases found in the data file. They cannot be interpreted as summary statistics of the population of interest.

r8k15: Can most people be trusted?

Information	[Type= discrete] [Format=numeric] [Range= 1-10] [Missing=*]
Statistics [NW/ W]	[Valid=8612 /-] [Invalid=1 /-]

File : Norwegian Citizen Panel - wave 8

r8k15: Can most people be trusted?

Literal question	Would you say that most people in general can be trusted, or do you think that one cannot be careful enough when dealing with others?
Interviewer's instructions	[All respondents asked.]
Notes	Vil du si at de fleste mennesker i sin alminnelighet er til å stole på, eller mener du at man ikke kan være forsiktig

Value	Label	Cases	Percentage
1	1 - Cannot be careful enough	219	2.5%
2	2	134	1.6%
3	3	445	5.2%
4	4	580	6.7%
5	5	980	11.4%
6	6	791	9.2%
7	7	1737	20.2%
8	8	2117	24.6%
9	9	805	9.3%
10	10 - Most people can be trusted	751	8.7%
97	No answer	53	0.6%
Sysmiss		1	

Warning: these figures indicate the number of cases found in the data file. They cannot be interpreted as summary statistics of the population of interest.

r8straff: Assertion: Violent crimes should be punished more severely

Information	[Type= discrete] [Format=numeric] [Range= 1-7] [Missing=*]
Statistics [NW/ W]	[Valid=8612 /-] [Invalid=1 /-]
Pre-question	To what extent do you agree or disagree with the following assertion?
Literal question	Violent crimes should be punished far more severely than at present.
Interviewer's instructions	[All respondents asked.]
Notes	Hvor enig eller uenig er du i følgende påstand: Voldsforbrytelser bør straffes langt hardere enn i dag.

Value	Label	Cases	Percentage
1	Strongly agree	2097	24.3%
2	Agree	2700	31.4%
3	Agree somewhat	1914	22.2%
4	Neither agree nor disagree	1089	12.6%
5	Disagree somewhat	317	3.7%
6	Disagree	244	2.8%
7	Strongly disagree	55	0.6%
97	No answer	196	2.3%
Sysmiss		1	

Warning: these figures indicate the number of cases found in the data file. They cannot be interpreted as summary statistics of the population of interest.

r8vekst: Assertion: Economic growth should be safeguarded through the development of industry, even if it conflicts with environmental interests

Information	[Type= discrete] [Format=numeric] [Range= 1-7] [Missing=*]
Statistics [NW/ W]	[Valid=8612 /-] [Invalid=1 /-]
Pre-question	To what extent do you agree or disagree with the following assertion?
Literal question	Economic growth should be safeguarded through the development of industry, even if it comes into conflict with environmental interests.

File : Norwegian Citizen Panel - wave 8

r8vekst: Assertion: Economic growth should be safeguarded through the development of industry, even if it conflicts with environmental interests

Interviewer's instructions [All respondents asked.]

Notes Hvor enig eller uenig er du i følgende påstand: Økonomisk vekst bør sikres gjennom utbygging av industrien, selv om d

Value	Label	Cases	Percentage
1	Strongly agree	333	3.9%
2	Agree	1005	11.7%
3	Agree somewhat	1894	22.0%
4	Neither agree nor disagree	1035	12.0%
5	Disagree somewhat	1817	21.1%
6	Disagree	1673	19.4%
7	Strongly disagree	683	7.9%
97	No answer	172	2.0%
Sysmiss		1	

Warning: these figures indicate the number of cases found in the data file. They cannot be interpreted as summary statistics of the population of interest.

r8storstat: Assertion: Government should contribute to reducing income differences

Information [Type= discrete] [Format=numeric] [Range= 1-7] [Missing=*]

Statistics [NW/ W] [Valid=8612 /-] [Invalid=1 /-]

Pre-question To what extent do you agree or disagree with the following assertion?

Literal question The government should contribute to reducing income differences in society.

Interviewer's instructions [All respondents asked.]

Notes Hvor enig eller uenig er du i følgende påstand: Staten bør bidra til å redusere inntektsforskjeller i samfunnet.

Value	Label	Cases	Percentage
1	Strongly agree	1612	18.7%
2	Agree	2711	31.5%
3	Agree somewhat	2265	26.3%
4	Neither agree nor disagree	784	9.1%
5	Disagree somewhat	595	6.9%
6	Disagree	331	3.8%
7	Strongly disagree	100	1.2%
97	No answer	214	2.5%
Sysmiss		1	

Warning: these figures indicate the number of cases found in the data file. They cannot be interpreted as summary statistics of the population of interest.

r8egeninnsats: Assertion: People should work hard through own efforts without counting on help

Information [Type= discrete] [Format=numeric] [Range= 1-7] [Missing=*]

Statistics [NW/ W] [Valid=8612 /-] [Invalid=1 /-]

Pre-question To what extent do you agree or disagree with the following assertion?

Literal question People should work hard to get ahead through their own efforts without counting on help from others.








Interviewer's instructions [All respondents asked.]

Notes Hvor enig eller uenig er du i følgende påstand: Folk bør arbeide hardt for å komme seg opp og frem ved egen innsats u

Value	Label	Cases	Percentage
1	Strongly agree	512	5.9%

File : Norwegian Citizen Panel - wave 8









r8egeninnsats: Assertion: People should work hard through own efforts without counting on help

Value	Label	Cases	Percentage
2	Agree	1972	 22.9%
3	Agree somewhat	2947	 34.2%
4	Neither agree nor disagree	1090	 12.7%
5	Disagree somewhat	1201	 13.9%
6	Disagree	603	 7.0%
7	Strongly disagree	159	 1.8%
97	No answer	128	 1.5%
Sysmiss		1	

Warning: these figures indicate the number of cases found in the data file. They cannot be interpreted as summary statistics of the population of interest.

r8parlikhet: Assertion: Heterosexual and homosexual couples should have equal rights







Information	[Type= discrete] [Format=numeric] [Range= 1-7] [Missing=*]
Statistics [NW/ W]	[Valid=8612 /-] [Invalid=1 /-]
Pre-question	To what extent do you agree or disagree with the following assertion?
Literal question	Heterosexual and homosexual couples should have equal rights.
Interviewer's instructions	[All respondents asked.]
Notes	Hvor enig eller uenig er du i følgende påstand: Heterofile og homofile par bør ha like rettigheter.

Value	Label	Cases	Percentage
1	Strongly agree	3742	 43.5%
2	Agree	2520	 29.3%
3	Agree somewhat	749	 8.7%
4	Neither agree nor disagree	535	 6.2%
5	Disagree somewhat	357	 4.1%
6	Disagree	326	 3.8%
7	Strongly disagree	219	 2.5%
97	No answer	164	 1.9%
Sysmiss		1	

Warning: these figures indicate the number of cases found in the data file. They cannot be interpreted as summary statistics of the population of interest.



r8euint: Assertion: European integration through the EU gone too far

Information	[Type= discrete] [Format=numeric] [Range= 1-7] [Missing=*]
Statistics [NW/ W]	[Valid=8612 /-] [Invalid=1 /-]
Pre-question	To what extent do you agree or disagree with the following assertion?
Literal question	European integration through the EU has gone too far.
Interviewer's instructions	[All respondents asked.]
Notes	Hvor enig eller uenig er du i følgende påstand: Europeisk integrasjon gjennom EU har gått for langt.

Value	Label	Cases	Percentage
1	Strongly agree	1197	 13.9%
2	Agree	1695	 19.7%
3	Agree somewhat	1869	 21.7%
4	Neither agree nor disagree	1914	 22.2%
5	Disagree somewhat	740	 8.6%
6	Disagree	792	 9.2%

File : Norwegian Citizen Panel - wave 8









r8euint: Assertion: European integration through the EU gone too far

Value	Label	Cases	Percentage
7	Strongly disagree	177	 2.1%
97	No answer	228	 2.6%
Sysmiss		1	

Warning: these figures indicate the number of cases found in the data file. They cannot be interpreted as summary statistics of the population of interest.

r8innvandring: Assertion: Immigration a threat to Norwegian culture



Information	[Type= discrete] [Format=numeric] [Range= 1-7] [Missing=*]
Statistics [NW/ W]	[Valid=8612 /-] [Invalid=1 /-]
Pre-question	To what extent do you agree or disagree with the following assertion?
Literal question	Immigration poses a serious threat to Norwegian culture.
Interviewer's instructions	[All respondents asked.]
Notes	Hvor enig eller uenig er du i følgende påstand: Innvandring utgjør en alvorlig trussel mot norsk kultur.

Value	Label	Cases	Percentage
1	Strongly agree	851	 9.9%
2	Agree	1059	 12.3%
3	Agree somewhat	1846	 21.4%
4	Neither agree nor disagree	894	 10.4%
5	Disagree somewhat	1105	 12.8%
6	Disagree	1797	 20.9%
7	Strongly disagree	896	 10.4%
97	No answer	164	 1.9%
Sysmiss		1	

Warning: these figures indicate the number of cases found in the data file. They cannot be interpreted as summary statistics of the population of interest.

r8bekym_ran: [Randomly chooses if R8BEKYM_comment should be asked to the respondent.]




Information	[Type= discrete] [Format=numeric] [Range= 0-1] [Missing=*]
Statistics [NW/ W]	[Valid=8612 /-] [Invalid=1 /-]
Interviewer's instructions	[Randomly chooses if R8BEKYM_comment should be asked to the respondent.]

Value	Label	Cases	Percentage
0	Do not get R8BEKYM_comment.	4385	 50.9%
1	Get R8BEKYM_comment	4227	 49.1%
Sysmiss		1	

Warning: these figures indicate the number of cases found in the data file. They cannot be interpreted as summary statistics of the population of interest.

r8bekym: Concern about climate change

Information	[Type= discrete] [Format=numeric] [Range= 1-5] [Missing=*]
Statistics [NW/ W]	[Valid=8612 /-] [Invalid=1 /-]
Literal question	How concerned are you about climate change?
Interviewer's instructions	[All respondents asked.]

Value	Label	Cases	Percentage
1	Very concerned	1327	 15.4%
2	Concerned	2948	 34.2%
3	Somewhat concerned	2820	 32.7%

File : Norwegian Citizen Panel - wave 8

r8bekym: Concern about climate change

Value	Label	Cases	Percentage
4	Not particularly concerned	1215	14.1%
5	Not at all concerned	256	3.0%
97	No answer	46	0.5%
Sysmiss		1	

Warning: these figures indicate the number of cases found in the data file. They cannot be interpreted as summary statistics of the population of interest.

r8bekym_comment: Comments to concern about climate change [anonymized]

Information	[Type= discrete] [Format=character] [Missing=*]
Statistics [NW/ W]	[Valid=0 /-]
Literal question	If you have any comments, please write them here.
Interviewer's instructions	[Asked if R8BEKYM_ran=1. Asked on the same page as R8BEKYM.] [Data withheld for the sake of anonymity]

r8fr1_friv_0: Volunteering: Art and culture, band and choir

Information	[Type= discrete] [Format=numeric] [Range= 0-1] [Missing=*]
Statistics [NW/ W]	[Valid=8612 /-] [Invalid=1 /-]
Pre-question	During the last 12 months have you carried out voluntary, unpaid work for voluntary organisations in any of the following areas:
Literal question	Art and culture, band and choir
Interviewer's instructions	[Asked if v=1.]
Notes	Kunst og kultur, korps og kor (Har du i løpet av de siste 12 måneder utført frivillig ulønnet arbeidsinnsats for friv

Value	Label	Cases	Percentage
0		1941	22.5%
1	Art and culture, band and choir	280	3.3%
97	No answer	5	0.1%
98	Not asked	6386	74.2%
Sysmiss		1	

Warning: these figures indicate the number of cases found in the data file. They cannot be interpreted as summary statistics of the population of interest.

r8fr1_friv_1: Volunteering: Athletics and sport

Information	[Type= discrete] [Format=numeric] [Range= 0-1] [Missing=*]
Statistics [NW/ W]	[Valid=8612 /-] [Invalid=1 /-]
Pre-question	During the last 12 months have you carried out voluntary, unpaid work for voluntary organisations in any of the following areas:
Literal question	Athletics and sport
Interviewer's instructions	[Asked if v=1.]
Notes	Idrett og sport (Har du i løpet av de siste 12 måneder utført frivillig ulønnet arbeidsinnsats for frivillige organis

Value	Label	Cases	Percentage
0		1786	20.7%
1	Athletics and sport	435	5.1%
97	No answer	5	0.1%
98	Not asked	6386	74.2%
Sysmiss		1	

File : Norwegian Citizen Panel - wave 8

r8fr1_friv_1: Volunteering: Athletics and sport

Warning: these figures indicate the number of cases found in the data file. They cannot be interpreted as summary statistics of the population of interest.

r8fr1_friv_2: Volunteering: Hobbies, recreation, outdoor activity

Information	[Type= discrete] [Format=numeric] [Range= 0-1] [Missing=*]
Statistics [NW/ W]	[Valid=8612 /-] [Invalid=1 /-]
Pre-question	During the last 12 months have you carried out voluntary, unpaid work for voluntary organisations in any of the following areas:
Literal question	Hobbies, recreation, outdoor activity
Interviewer's instructions	[Asked if v=1.]
Notes	Hobby, fritid, utendørsaktivitet (Har du i løpet av de siste 12 måneder utført frivillig ulønnet arbeidsinnsats for

Value	Label	Cases	Percentage
0		1895	22.0%
1	Hobbies, recreation, outdoor activity	326	3.8%
97	No answer	5	0.1%
98	Not asked	6386	74.2%
Sysmiss		1	

Warning: these figures indicate the number of cases found in the data file. They cannot be interpreted as summary statistics of the population of interest.

r8fr1_friv_3: Volunteering: Education, training and research

Information	[Type= discrete] [Format=numeric] [Range= 0-1] [Missing=*]
Statistics [NW/ W]	[Valid=8612 /-] [Invalid=1 /-]
Pre-question	During the last 12 months have you carried out voluntary, unpaid work for voluntary organisations in any of the following areas:
Literal question	Education, training and research
Interviewer's instructions	[Asked if v=1.]
Notes	Utdanning, opplæring og forskning (Har du i løpet av de siste 12 måneder utført frivillig ulønnet arbeidsinnsats for

Value	Label	Cases	Percentage
0		2038	23.7%
1	Education, training and research	183	2.1%
97	No answer	5	0.1%
98	Not asked	6386	74.2%
Sysmiss		1	

Warning: these figures indicate the number of cases found in the data file. They cannot be interpreted as summary statistics of the population of interest.

r8fr1_friv_4: Volunteering: Health, nursing and rescue work

Information	[Type= discrete] [Format=numeric] [Range= 0-1] [Missing=*]
Statistics [NW/ W]	[Valid=8612 /-] [Invalid=1 /-]
Pre-question	During the last 12 months have you carried out voluntary, unpaid work for voluntary organisations in any of the following areas:
Literal question	Health, nursing and rescue work
Interviewer's instructions	[Asked if v=1.]
Notes	Helse, pleie og redningsarbeid (Har du i løpet av de siste 12 måneder utført frivillig ulønnet arbeidsinnsats for fri

Value	Label	Cases	Percentage
0		2106	24.5%
1	Health, nursing and rescue work	115	1.3%

File : Norwegian Citizen Panel - wave 8

r8fr1_friv_4: Volunteering: Health, nursing and rescue work

Value	Label	Cases	Percentage
97	No answer	5	0.1%
98	Not asked	6386	74.2%
Sysmiss		1	

Warning: these figures indicate the number of cases found in the data file. They cannot be interpreted as summary statistics of the population of interest.

r8fr1_friv_5: Volunteering: Social services and substance abuse care

Information	[Type= discrete] [Format=numeric] [Range= 0-1] [Missing=*]
Statistics [NW/ W]	[Valid=8612 /-] [Invalid=1 /-]
Pre-question	During the last 12 months have you carried out voluntary, unpaid work for voluntary organisations in any of the following areas:
Literal question	Social services and substance abuse care
Interviewer's instructions	[Asked if v=1.]
Notes	Sosiale tjenester og rusmiddelomsorg (Har du i løpet av de siste 12 måneder utført frivillig ulønnet arbeidsinnsats f

Value	Label	Cases	Percentage
0		2144	24.9%
1	Social services and substance abuse care	77	0.9%
97	No answer	5	0.1%
98	Not asked	6386	74.2%
Sysmiss		1	

Warning: these figures indicate the number of cases found in the data file. They cannot be interpreted as summary statistics of the population of interest.

r8fr1_friv_6: Volunteering: Nature, environmental and animal protection

Information	[Type= discrete] [Format=numeric] [Range= 0-1] [Missing=*]
Statistics [NW/ W]	[Valid=8612 /-] [Invalid=1 /-]
Pre-question	During the last 12 months have you carried out voluntary, unpaid work for voluntary organisations in any of the following areas:
Literal question	Nature, environmental and animal protection
Interviewer's instructions	[Asked if v=1.]
Notes	Natur-, miljø- og dyrevern (Har du i løpet av de siste 12 måneder utført frivillig ulønnet arbeidsinnsats for frivil

Value	Label	Cases	Percentage
0		2121	24.6%
1	Nature, environmental and animal protection	100	1.2%
97	No answer	5	0.1%
98	Not asked	6386	74.2%
Sysmiss		1	

Warning: these figures indicate the number of cases found in the data file. They cannot be interpreted as summary statistics of the population of interest.

r8fr1_friv_7: Volunteering: Residents' associations, community associations and local neighbourhood

Information	[Type= discrete] [Format=numeric] [Range= 0-1] [Missing=*]
Statistics [NW/ W]	[Valid=8612 /-] [Invalid=1 /-]
Pre-question	During the last 12 months have you carried out voluntary, unpaid work for voluntary organisations in any of the following areas:
Literal question	Residents' associations, community associations and local neighbourhood
Interviewer's instructions	[Asked if v=1.]

File : Norwegian Citizen Panel - wave 8

r8fr1_friv_7: Volunteering: Residents' associations, community associations and local neighbourhood

Notes Velforeninger, grendelag og nærmiljø (Har du i løpet av de siste 12 måneder utført frivillig ulønnet arbeidsinnsats

Value	Label	Cases	Percentage
0		1874	21.8%
1	Residents' associations, community associations and local neighbourhood	347	4.0%
97	No answer	5	0.1%
98	Not asked	6386	74.2%
Sysmiss		1	

Warning: these figures indicate the number of cases found in the data file. They cannot be interpreted as summary statistics of the population of interest.

r8fr1_friv_8: Volunteering: Housing co-operatives and housing associations

Information	[Type= discrete] [Format=numeric] [Range= 0-1] [Missing=*]
Statistics [NW/ W]	[Valid=8612 /-] [Invalid=1 /-]
Pre-question	During the last 12 months have you carried out voluntary, unpaid work for voluntary organisations in any of the following areas:
Literal question	Housing co-operatives and housing associations
Interviewer's instructions	[Asked if v=1.]
Notes	Borettslag og boligbyggelag (Har du i løpet av de siste 12 måneder utført frivillig ulønnet arbeidsinnsats for frivil

Value	Label	Cases	Percentage
0		2017	23.4%
1	Housing co-operatives and housing associations	204	2.4%
97	No answer	5	0.1%
98	Not asked	6386	74.2%
Sysmiss		1	

Warning: these figures indicate the number of cases found in the data file. They cannot be interpreted as summary statistics of the population of interest.

r8fr1_friv_9: Volunteering: Rights, support and advocacy work

Information	[Type= discrete] [Format=numeric] [Range= 0-1] [Missing=*]
Statistics [NW/ W]	[Valid=8612 /-] [Invalid=1 /-]
Pre-question	During the last 12 months have you carried out voluntary, unpaid work for voluntary organisations in any of the following areas:
Literal question	Rights, support and advocacy work
Interviewer's instructions	[Asked if v=1.]
Notes	Rettighets-, støtte- og påvirkningsarbeid (Har du i løpet av de siste 12 måneder utført frivillig ulønnet arbeidsin

Value	Label	Cases	Percentage
0		2184	25.4%
1	Rights, support and advocacy work	37	0.4%
97	No answer	5	0.1%
98	Not asked	6386	74.2%
Sysmiss		1	

Warning: these figures indicate the number of cases found in the data file. They cannot be interpreted as summary statistics of the population of interest.

r8fr1_friv_10: Volunteering: Political parties

Information	[Type= discrete] [Format=numeric] [Range= 0-1] [Missing=*]
Statistics [NW/ W]	[Valid=8612 /-] [Invalid=1 /-]

File : Norwegian Citizen Panel - wave 8

r8fr1_friv_10: Volunteering: Political parties

Pre-question	During the last 12 months have you carried out voluntary, unpaid work for voluntary organisations in any of the following areas:
Literal question	Political parties
Interviewer's instructions	[Asked if v=1.]
Notes	Politiske partier (Har du i løpet av de siste 12 måneder utført frivillig ulønnet arbeidsinnsats for frivillige organ

Value	Label	Cases	Percentage
0		2150	25.0%
1	Political parties	71	0.8%
97	No answer	5	0.1%
98	Not asked	6386	74.2%
Sysmiss		1	

Warning: these figures indicate the number of cases found in the data file. They cannot be interpreted as summary statistics of the population of interest.

r8fr1_friv_11: Volunteering: International exchange, emergency help, assistance and human rights work

Information	[Type= discrete] [Format=numeric] [Range= 0-1] [Missing=*]
Statistics [NW/ W]	[Valid=8612 /-] [Invalid=1 /-]
Pre-question	During the last 12 months have you carried out voluntary, unpaid work for voluntary organisations in any of the following areas:
Literal question	International exchange, emergency help, assistance and human rights work
Interviewer's instructions	[Asked if v=1.]
Notes	Internasjonal utveksling, nødhjelp, bistand og menneskerettighetsarbeid (Har du i løpet av de siste 12 måneder utført

Value	Label	Cases	Percentage
0		2140	24.8%
1	International exchange, emergency help, assistance and human rights work	81	0.9%
97	No answer	5	0.1%
98	Not asked	6386	74.2%
Sysmiss		1	

Warning: these figures indicate the number of cases found in the data file. They cannot be interpreted as summary statistics of the population of interest.

r8fr1_friv_12: Volunteering: Vocational, industry and trade unions and associations

Information	[Type= discrete] [Format=numeric] [Range= 0-1] [Missing=*]
Statistics [NW/ W]	[Valid=8612 /-] [Invalid=1 /-]
Pre-question	During the last 12 months have you carried out voluntary, unpaid work for voluntary organisations in any of the following areas:
Literal question	Vocational, industry and trade unions and associations
Interviewer's instructions	[Asked if v=1.]
Notes	Yrkes-, bransje- og fagforeninger (Har du i løpet av de siste 12 måneder utført frivillig ulønnet arbeidsinnsats for

Value	Label	Cases	Percentage
0		2091	24.3%
1	Vocational, industry and trade unions and associations	130	1.5%
97	No answer	5	0.1%
98	Not asked	6386	74.2%
Sysmiss		1	

Warning: these figures indicate the number of cases found in the data file. They cannot be interpreted as summary statistics of the population of interest.

File : Norwegian Citizen Panel - wave 8

r8fr1_friv_13: Volunteering: Religion and beliefs including the Church of Norway

Information	[Type= discrete] [Format=numeric] [Range= 0-1] [Missing=*]
Statistics [NW/ W]	[Valid=8612 /-] [Invalid=1 /-]
Pre-question	During the last 12 months have you carried out voluntary, unpaid work for voluntary organisations in any of the following areas:
Literal question	Religion and beliefs including the Church of Norway
Interviewer's instructions	[Asked if v=1.]
Notes	Religion og livssyn inkludert den norske kirke (Har du i løpet av de siste 12 måneder utført frivillig ulønnet arbeid

Value	Label	Cases	Percentage
0		2067	24.0%
1	Religion and beliefs including the Church of Norway	154	1.8%
97	No answer	5	0.1%
98	Not asked	6386	74.2%
Sysmiss		1	

Warning: these figures indicate the number of cases found in the data file. They cannot be interpreted as summary statistics of the population of interest.

# r8fr1_friv_14: Volunteering: Immigrant organisations			
Information	[Type= discrete] [Format=numeric] [Range= 0-1] [Missing=*]		
Statistics [NW/ W]	[Valid=8612 /-] [Invalid=1 /-]		
Pre-question	During the last 12 months have you carried out voluntary, unpaid work for voluntary organisations in any of the following areas:		
Literal question	Immigrant organisations		
Interviewer's instructions	[Asked if v=1.]		
Notes	Innvandrerorganisasjoner (Har du i løpet av de siste 12 måneder utført frivillig ulønnet arbeidsinnsats for frivillig		
Value	Label	Cases	Percentage
0		2193	<div></div> 25.5%
1	Immigrant organisations	28	<div></div> 0.3%
97	No answer	5	<div></div> 0.1%
98	Not asked	6386	<div></div> 74.2%
Sysmiss		1	
Warning: these figures indicate the number of cases found in the data file. They cannot be interpreted as summary statistics of the population of interest.			
# r8fr1_friv_15: Volunteering: Other, specify			
Information	[Type= discrete] [Format=numeric] [Range= 0-1] [Missing=*]		
Statistics [NW/ W]	[Valid=8612 /-] [Invalid=1 /-]		
Pre-question	During the last 12 months have you carried out voluntary, unpaid work for voluntary organisations in any of the following areas:		
Literal question	Other, specify		
Interviewer's instructions	[Asked if v=1.]		
Notes	Annet, spesifiser (Har du i løpet av de siste 12 måneder utført frivillig ulønnet arbeidsinnsats for frivillige organ		
Value	Label	Cases	Percentage
0		2120	<div></div> 24.6%
1	Other, specify	101	<div></div> 1.2%
97	No answer	5	<div></div> 0.1%
98	Not asked	6386	<div></div> 74.2%
Sysmiss		1	
Warning: these figures indicate the number of cases found in the data file. They cannot be interpreted as summary statistics of the population of interest.			
# r8fr1_friv_15_other: Volunteering: Other, specify [anonymized]			
Information	[Type= discrete] [Format=character] [Missing=*]		
Statistics [NW/ W]	[Valid=0 /-]		
Pre-question	During the last 12 months have you carried out voluntary, unpaid work for voluntary organisations in any of the following areas:		
Literal question	Other, specify		
Interviewer's instructions	[Asked if v=1.] [Data withheld for the sake of anonymity]		
Notes	Annet, spesifiser (Har du i løpet av de siste 12 måneder utført frivillig ulønnet arbeidsinnsats for frivillige organ		
# r8fr1_friv_16: No, not volunteering			
Information	[Type= discrete] [Format=numeric] [Range= 0-1] [Missing=*]		
Statistics [NW/ W]	[Valid=8612 /-] [Invalid=1 /-]		
Pre-question	During the last 12 months have you carried out voluntary, unpaid work for voluntary organisations in any of the following areas:		

# r8fr1_friv_16: No, not volunteering			
Literal question	No		
Interviewer's instructions	[Asked if v=1.]		
Notes	Nei (Har du i løpet av de siste 12 måneder utført frivillig ulønnet arbeidsinnsats for frivillige organisasjoner på		
Value	Label	Cases	Percentage
0		1393	<div><div></div></div> 16.2%
1	No	828	<div><div></div></div> 9.6%
97	No answer	5	<div><div></div></div> 0.1%
98	Not asked	6386	<div><div></div></div> 74.2%
Sysmiss		1	
Warning: these figures indicate the number of cases found in the data file. They cannot be interpreted as summary statistics of the population of interest.			
# r8fr1_friv_utfortarbeid: [Background variable. Variabel =1 if respondent has carried out volunteer work (R8FR1_friv).]			
Information	[Type= discrete] [Format=numeric] [Range= 0-1] [Missing=*]		
Statistics [NW/ W]	[Valid=2220 /-] [Invalid=6393 /-]		
Interviewer's instructions	[Background variable. Variabel =1 if respondent has carried out volunteer work (R8FR1_friv).]		
Notes	Bakgrunnsvariabel. Koder R8FR1_friv om til dikotom som viser om respondenten har utført, eller ikke utført, frivillig a		
Value	Label	Cases	Percentage
0	Ikke utført frivillig arbeid siste 12 mnd	847	<div><div></div></div> 38.2%
1	Utført frivillig arbeid siste 12 mnd	1373	<div><div></div></div> 61.8%
Sysmiss		6393	
Warning: these figures indicate the number of cases found in the data file. They cannot be interpreted as summary statistics of the population of interest.			
# r8frtidaar: Time spent on voluntary work an average week			
Information	[Type= discrete] [Format=numeric] [Range= 1-6] [Missing=*]		
Statistics [NW/ W]	[Valid=8612 /-] [Invalid=1 /-]		
Literal question	How much time do you ordinarily spend on voluntary work in an average week?		
Interviewer's instructions	[Asked if v=1 and R8FR1_friv_16!=1.]		
Value	Label	Cases	Percentage
1	Less than half an hour	499	<div><div></div></div> 5.8%
2	Between half an hour and an hour	227	<div><div></div></div> 2.6%
3	1 to 2 hours	280	<div><div></div></div> 3.3%
4	2 to 5 hours	190	<div><div></div></div> 2.2%
5	More than five hours	92	<div><div></div></div> 1.1%
6	Not sure	91	<div><div></div></div> 1.1%
97	No answer	19	<div><div></div></div> 0.2%
98	Not asked	7214	<div><div></div></div> 83.8%
Sysmiss		1	
Warning: these figures indicate the number of cases found in the data file. They cannot be interpreted as summary statistics of the population of interest.			
# r8frfrivuker: Has during the past 4 weeks carried out voluntary work			
Information	[Type= discrete] [Format=numeric] [Range= 1-2] [Missing=*]		
Statistics [NW/ W]	[Valid=8612 /-] [Invalid=1 /-]		
Literal question	Have you during the past 4 weeks carried out voluntary work?		
Interviewer's instructions	[Asked if v=1 and R8FR1_friv_16!=1.]		

# r8frfrivuker: Has during the past 4 weeks carried out voluntary work			
Value	Label	Cases	Percentage
1	Yes	901	<div><div></div></div> 10.5%
2	No	463	<div><div></div></div> 5.4%
97	No answer	34	<div><div></div></div> 0.4%
98	Not asked	7214	<div><div></div></div> 83.8%
Sysmiss		1	
Warning: these figures indicate the number of cases found in the data file. They cannot be interpreted as summary statistics of the population of interest.			
# r8frfrivson: Has during the past 4 weeks carried out voluntary work on Sundays			
Information	[Type= discrete] [Format=numeric] [Range= 1-2] [Missing=*]		
Statistics [NW/ W]	[Valid=8612 /-] [Invalid=1 /-]		
Literal question	Have you during the past 4 weeks carried out voluntary work on Sundays?		
Interviewer's instructions	[Asked if v=1 and R8FRfrivuker=1.]		
Value	Label	Cases	Percentage
1	Yes	378	<div><div></div></div> 4.4%
2	No	472	<div><div></div></div> 5.5%
97	No answer	51	<div><div></div></div> 0.6%
98	Not asked	7711	<div><div></div></div> 89.5%
Sysmiss		1	
Warning: these figures indicate the number of cases found in the data file. They cannot be interpreted as summary statistics of the population of interest.			
# r8frfrivsona: How many Sundays you have carried out voluntary work during the last 4 weeks			
Information	[Type= discrete] [Format=numeric] [Range= 1-4] [Missing=*]		
Statistics [NW/ W]	[Valid=8612 /-] [Invalid=1 /-]		
Literal question	On how many Sundays have you carried out voluntary work during the last 4 weeks?		
Interviewer's instructions	[Asked if v=1 and R8FRfrivson=1.]		
Value	Label	Cases	Percentage
1	1	212	<div><div></div></div> 2.5%
2	2	116	<div><div></div></div> 1.3%
3	3	21	<div><div></div></div> 0.2%
4	4	19	<div><div></div></div> 0.2%
97	No answer	10	<div><div></div></div> 0.1%
98	Not asked	8234	<div><div></div></div> 95.6%
Sysmiss		1	
Warning: these figures indicate the number of cases found in the data file. They cannot be interpreted as summary statistics of the population of interest.			
# r8frfrivsonb_1: Hours of voluntary work carried out on an average Sunday during the last 4 weeks			
Information	[Type= discrete] [Format=numeric] [Missing=*]		
Statistics [NW/ W]	[Valid=8612 /-] [Invalid=1 /-]		
Literal question	Over the last 4 weeks, about how many hours of voluntary work have you carried out on an average Sunday?		
Interviewer's instructions	[Asked if v=1 and R8FRfrivson=1.] [Data withheld for the sake of anonymity]		
Notes	R8FRfrivsonb_1 (I løpet av de siste 4 ukene, omtrent hvor mange timer frivillig arbeid utførte du på en gjennomsnittli		
Value	Label	Cases	Percentage
0		5	<div><div></div></div> 0.1%

# r8frfrivsonb_1: Hours of voluntary work carried out on an average Sunday during the last 4 weeks			
Value	Label	Cases	Percentage
1		76	0.9%
2		113	1.3%
3		59	0.7%
4		35	0.4%
5		21	0.2%
6		12	0.1%
7		3	0.0%
8		8	0.1%
9		1	0.0%
11		1	0.0%
12		2	0.0%
24		1	0.0%
97	No answer	41	0.5%
98	Not asked	8234	95.6%
Sysmiss		1	
Warning: these figures indicate the number of cases found in the data file. They cannot be interpreted as summary statistics of the population of interest.			
# r8frfrutsagn_1: Statement volunteering: Get involved in initiatives, but seldom in regular meetings			
Information	[Type= discrete] [Format=numeric] [Range= 1-7] [Missing=*]		
Statistics [NW/ W]	[Valid=8612 /-] [Invalid=1 /-]		
Pre-question	Consider the statements below about volunteering. To what extent do you agree or disagree with them?		
Literal question	I will gladly get involved in specific initiatives started up by the organisation(s), but I am seldom able to participate in regular meetings		
Interviewer's instructions	[Asked if v=1 and R8FR1_friv_16!=1.]		
Notes	Jeg stiller gjerne opp på bestemte tiltak organisasjonen(e) setter i gang, men orker sjelden å delta i vanlig møtevirke		
Value	Label	Cases	Percentage
1	Strongly agree	61	0.7%
2	Agree	250	2.9%
3	Agree somewhat	290	3.4%
4	Neither agree nor disagree	232	2.7%
5	Disagree somewhat	171	2.0%
6	Disagree	251	2.9%
7	Strongly disagree	82	1.0%
97	No answer	61	0.7%
98	Not asked	7214	83.8%
Sysmiss		1	
Warning: these figures indicate the number of cases found in the data file. They cannot be interpreted as summary statistics of the population of interest.			
# r8frfrutsagn_2: Statement volunteering: More content with myself			
Information	[Type= discrete] [Format=numeric] [Range= 1-7] [Missing=*]		
Statistics [NW/ W]	[Valid=8612 /-] [Invalid=1 /-]		
Pre-question	Consider the statements below about volunteering. To what extent do you agree or disagree with them?		
Literal question	As a volunteer I am more content with myself		
Interviewer's instructions	[Asked if v=1 and R8FR1_friv_16!=1.]		
Notes	Som frivillig blir jeg mer fornøyd med meg selv (Se på utsagnene nedenfor om frivillighet. I hvor stor grad er du enig		

# r8frutsagn_2: Statement volunteering: More content with myself				
Value	Label	Cases	Percentage	
1	Strongly agree	121	<div><div></div></div>	1.4%
2	Agree	474	<div><div></div></div>	5.5%
3	Agree somewhat	342	<div><div></div></div>	4.0%
4	Neither agree nor disagree	285	<div><div></div></div>	3.3%
5	Disagree somewhat	37	<div><div></div></div>	0.4%
6	Disagree	44	<div><div></div></div>	0.5%
7	Strongly disagree	24	<div><div></div></div>	0.3%
97	No answer	71	<div><div></div></div>	0.8%
98	Not asked	7214	<div><div></div></div>	83.8%
Sysmiss		1		
Warning: these figures indicate the number of cases found in the data file. They cannot be interpreted as summary statistics of the population of interest.				
# r8frutsagn_3: Statement volunteering: Feel important				
Information	[Type= discrete] [Format=numeric] [Range= 1-7] [Missing=*]			
Statistics [NW/ W]	[Valid=8612 /-] [Invalid=1 /-]			
Pre-question	Consider the statements below about volunteering. To what extent do you agree or disagree with them?			
Literal question	I feel important when I am working as a volunteer			
Interviewer's instructions	[Asked if v=1 and R8FR1_friv_16!=1.]			
Notes	Jeg føler meg betydningsfull når jeg arbeider som frivillig (Se på utsagnene nedenfor om frivillighet. I hvor stor gra			
Value	Label	Cases	Percentage	
1	Strongly agree	115	<div><div></div></div>	1.3%
2	Agree	410	<div><div></div></div>	4.8%
3	Agree somewhat	307	<div><div></div></div>	3.6%
4	Neither agree nor disagree	341	<div><div></div></div>	4.0%
5	Disagree somewhat	43	<div><div></div></div>	0.5%
6	Disagree	69	<div><div></div></div>	0.8%
7	Strongly disagree	35	<div><div></div></div>	0.4%
97	No answer	78	<div><div></div></div>	0.9%
98	Not asked	7214	<div><div></div></div>	83.8%
Sysmiss		1		
Warning: these figures indicate the number of cases found in the data file. They cannot be interpreted as summary statistics of the population of interest.				
# r8fr1medl_0: Member of organisation within: Arts and culture, bands and choirs				
Information	[Type= discrete] [Format=numeric] [Range= 1-1] [Missing=*]			
Statistics [NW/ W]	[Valid=8612 /-] [Invalid=1 /-]			
Pre-question	You have previously answered that you have carried out voluntary work in the following area(s). Tick if you are a member of one or more organizations within [this area/these areas].			
Literal question	Arts and culture, bands and choirs			
Interviewer's instructions	[Asked if v=1, R8FR1_friv_utfortArbeid=1 and R8FR1_friv_0=1.]			
Notes	Kunst og kultur, korps og kor (Du har tidligere svart at du har utført frivillig arbeid innenfor følgende områder. Kry			
Value	Label	Cases	Percentage	
0		108	<div><div></div></div>	1.3%
1	Arts and culture, bands and choirs	172	<div><div></div></div>	2.0%
97	No answer	0		
98	Not asked	8332	<div><div></div></div>	96.7%

# r8fr1medl_0: Member of organisation within: Arts and culture, bands and choirs			
Value	Label	Cases	Percentage
Sysmiss		1	
Warning: these figures indicate the number of cases found in the data file. They cannot be interpreted as summary statistics of the population of interest.			
# r8fr1medl_1: Member of organisation within: Athletics and sport			
Information	[Type= discrete] [Format=numeric] [Range= 1-1] [Missing=*]		
Statistics [NW/ W]	[Valid=8612 /-] [Invalid=1 /-]		
Pre-question	You have previously answered that you have carried out voluntary work in the following area(s). Tick if you are a member of one or more organizations within [this area/these areas].		
Literal question	Athletics and sport		
Interviewer's instructions	[Asked if v=1, R8FR1_friv_utfortArbeid=1 and R8FR1_friv_1=1.]		
Notes	Idrett og sport (Du har tidligere svart at du har utført frivillig arbeid innenfor følgende områder. Kryss av dersom d		
Value	Label	Cases	Percentage
0		128	1.5%
1	Athletics and sport	307	3.6%
97	No answer	0	
98	Not asked	8177	94.9%
Sysmiss		1	
Warning: these figures indicate the number of cases found in the data file. They cannot be interpreted as summary statistics of the population of interest.			
# r8fr1medl_2: Member of organisation within: Hobbies, leisure activities, outdoor activities			
Information	[Type= discrete] [Format=numeric] [Range= 1-1] [Missing=*]		
Statistics [NW/ W]	[Valid=8612 /-] [Invalid=1 /-]		
Pre-question	You have previously answered that you have carried out voluntary work in the following area(s). Tick if you are a member of one or more organizations within [this area/these areas].		
Literal question	Hobbies, leisure activities, outdoor activities		
Interviewer's instructions	[Asked if v=1, R8FR1_friv_utfortArbeid=1 and R8FR1_friv_2=1.]		
Notes	Hobby, fritid, utendørsaktivitet (Du har tidligere svart at du har utført frivillig arbeid innenfor følgende områder.		
Value	Label	Cases	Percentage
0		152	1.8%
1	Hobbies, leisure activities, outdoor activities	174	2.0%
97	No answer	0	
98	Not asked	8286	96.2%
Sysmiss		1	
Warning: these figures indicate the number of cases found in the data file. They cannot be interpreted as summary statistics of the population of interest.			
# r8fr1medl_3: Member of organisation within: Education, training and research			
Information	[Type= discrete] [Format=numeric] [Range= 1-1] [Missing=*]		
Statistics [NW/ W]	[Valid=8612 /-] [Invalid=1 /-]		
Pre-question	You have previously answered that you have carried out voluntary work in the following area(s). Tick if you are a member of one or more organizations within [this area/these areas].		
Literal question	Education, training and research		
Interviewer's instructions	[Asked if v=1, R8FR1_friv_utfortArbeid=1 and R8FR1_friv_3=1.]		
Notes	Utdanning, opplæring og forskning (Du har tidligere svart at du har utført frivillig arbeid innenfor følgende områder		
Value	Label	Cases	Percentage
0		111	1.3%

# r8fr1medl_3: Member of organisation within: Education, training and research			
Value	Label	Cases	Percentage
1	Education, training and research	71	0.8%
97	No answer	1	0.0%
98	Not asked	8429	97.9%
Sysmiss		1	
Warning: these figures indicate the number of cases found in the data file. They cannot be interpreted as summary statistics of the population of interest.			
# r8fr1medl_4: Member of organisation within: Health, care and rescue work			
Information	[Type= discrete] [Format=numeric] [Range= 1-1] [Missing=*]		
Statistics [NW/ W]	[Valid=8612 /-] [Invalid=1 /-]		
Pre-question	You have previously answered that you have carried out voluntary work in the following area(s). Tick if you are a member of one or more organizations within [this area/these areas].		
Literal question	Health, care and rescue work		
Interviewer's instructions	[Asked if v=1, R8FR1_friv_utfortArbeid=1 and R8FR1_friv_4=1.]		
Notes	Helse, pleie og redningsarbeid (Du har tidligere svart at du har utført frivillig arbeid innenfor følgende områder. Kr		
Value	Label	Cases	Percentage
0		67	0.8%
1	Health, care and rescue work	48	0.6%
97	No answer	0	
98	Not asked	8497	98.7%
Sysmiss		1	
Warning: these figures indicate the number of cases found in the data file. They cannot be interpreted as summary statistics of the population of interest.			
# r8fr1medl_5: Member of organisation within: Social services and substance abuse			
Information	[Type= discrete] [Format=numeric] [Range= 1-1] [Missing=*]		
Statistics [NW/ W]	[Valid=8612 /-] [Invalid=1 /-]		
Pre-question	You have previously answered that you have carried out voluntary work in the following area(s). Tick if you are a member of one or more organizations within [this area/these areas].		
Literal question	Social services and substance abuse		
Interviewer's instructions	[Asked if v=1, R8FR1_friv_utfortArbeid=1 and R8FR1_friv_5=1.]		
Notes	Sosiale tjenester og rusmiddelomsorg (Du har tidligere svart at du har utført frivillig arbeid innenfor følgende områd		
Value	Label	Cases	Percentage
0		45	0.5%
1	Social services and substance abuse	32	0.4%
97	No answer	0	
98	Not asked	8535	99.1%
Sysmiss		1	
Warning: these figures indicate the number of cases found in the data file. They cannot be interpreted as summary statistics of the population of interest.			
# r8fr1medl_6: Member of organisation within: Nature, environment and animal protection			
Information	[Type= discrete] [Format=numeric] [Range= 1-1] [Missing=*]		
Statistics [NW/ W]	[Valid=8612 /-] [Invalid=1 /-]		
Pre-question	You have previously answered that you have carried out voluntary work in the following area(s). Tick if you are a member of one or more organizations within [this area/these areas].		
Literal question	Nature, environment and animal protection		
Interviewer's instructions	[Asked if v=1, R8FR1_friv_utfortArbeid=1 and R8FR1_friv_6=1.]		
Notes	Natur-, miljø- og dyrevern (Du har tidligere svart at du har utført frivillig arbeid innenfor følgende områder. Kryss		

# r8fr1medl_6: Member of organisation within: Nature, environment and animal protection			
Value	Label	Cases	Percentage
0		48	0.6%
1	Nature, environment and animal protection	52	0.6%
97	No answer	0	
98	Not asked	8512	98.8%
Sysmiss		1	
Warning: these figures indicate the number of cases found in the data file. They cannot be interpreted as summary statistics of the population of interest.			
# r8fr1medl_7: Member of organisation within: Neighbourhood associations, special interest groups and local community			
Information	[Type= discrete] [Format=numeric] [Range= 1-1] [Missing=*]		
Statistics [NW/ W]	[Valid=8612 /-] [Invalid=1 /-]		
Pre-question	You have previously answered that you have carried out voluntary work in the following area(s). Tick if you are a member of one or more organizations within [this area/these areas].		
Literal question	Neighbourhood associations, special interest groups and local community		
Interviewer's instructions	[Asked if v=1, R8FR1_friv_utfortArbeid=1 and R8FR1_friv_7=1.]		
Notes	Velforeninger, grendelag og nærmiljø (Du har tidligere svart at du har utført frivillig arbeid innenfor følgende omr		
Value	Label	Cases	Percentage
0		91	1.1%
1	Neighbourhood associations, special interest groups and local community	256	3.0%
97	No answer	0	
98	Not asked	8265	96.0%
Sysmiss		1	
Warning: these figures indicate the number of cases found in the data file. They cannot be interpreted as summary statistics of the population of interest.			
# r8fr1medl_8: Member of organisation within: Housing cooperatives and housing associations			
Information	[Type= discrete] [Format=numeric] [Range= 1-1] [Missing=*]		
Statistics [NW/ W]	[Valid=8612 /-] [Invalid=1 /-]		
Pre-question	You have previously answered that you have carried out voluntary work in the following area(s). Tick if you are a member of one or more organizations within [this area/these areas].		
Literal question	Housing cooperatives and housing associations		
Interviewer's instructions	[Asked if v=1, R8FR1_friv_utfortArbeid=1 and R8FR1_friv_8=1.]		
Notes	Borettslag og boligbyggelag (Du har tidligere svart at du har utført frivillig arbeid innenfor følgende områder. Kryss		
Value	Label	Cases	Percentage
0		48	0.6%
1	Housing cooperatives and housing associations	156	1.8%
97	No answer	0	
98	Not asked	8408	97.6%
Sysmiss		1	
Warning: these figures indicate the number of cases found in the data file. They cannot be interpreted as summary statistics of the population of interest.			
# r8fr1medl_9: Member of organisation within: Civil liberties, support work and advocacy work			
Information	[Type= discrete] [Format=numeric] [Range= 1-1] [Missing=*]		
Statistics [NW/ W]	[Valid=8612 /-] [Invalid=1 /-]		
Pre-question	You have previously answered that you have carried out voluntary work in the following area(s). Tick if you are a member of one or more organizations within [this area/these areas].		

# r8fr1medl_9: Member of organisation within: Civil liberties, support work and advocacy work			
Literal question	Civil liberties, support work and advocacy work		
Interviewer's instructions	[Asked if v=1, R8FR1_friv_utfortArbeid=1 and R8FR1_friv_9=1.]		
Notes	Rettighets-, støtte- og påvirkningsarbeid (Du har tidligere svart at du har utført frivillig arbeid innenfor følgende		
Value	Label	Cases	Percentage
0		15	0.2%
1	Civil liberties, support work and advocacy work	22	0.3%
97	No answer	0	
98	Not asked	8575	99.6%
Sysmiss		1	
Warning: these figures indicate the number of cases found in the data file. They cannot be interpreted as summary statistics of the population of interest.			
# r8fr1medl_10: Member of organisation within: Political parties			
Information	[Type= discrete] [Format=numeric] [Range= 1-1] [Missing=*]		
Statistics [NW/ W]	[Valid=8612 /-] [Invalid=1 /-]		
Pre-question	You have previously answered that you have carried out voluntary work in the following area(s). Tick if you are a member of one or more organizations within [this area/these areas].		
Literal question	Political parties		
Interviewer's instructions	[Asked if v=1, R8FR1_friv_utfortArbeid=1 and R8FR1_friv_10=1.]		
Notes	Politiske partier (Du har tidligere svart at du har utført frivillig arbeid innenfor følgende områder. Kryss av dersom		
Value	Label	Cases	Percentage
0		3	0.0%
1	Political parties	68	0.8%
97	No answer	0	
98	Not asked	8541	99.2%
Sysmiss		1	
Warning: these figures indicate the number of cases found in the data file. They cannot be interpreted as summary statistics of the population of interest.			
# r8fr1medl_11: Member of organisation within: International exchanges, emergency relief, aid and human rights work			
Information	[Type= discrete] [Format=numeric] [Range= 1-1] [Missing=*]		
Statistics [NW/ W]	[Valid=8612 /-] [Invalid=1 /-]		
Pre-question	You have previously answered that you have carried out voluntary work in the following area(s). Tick if you are a member of one or more organizations within [this area/these areas].		
Literal question	International exchanges, emergency relief, aid and human rights work		
Interviewer's instructions	[Asked if v=1, R8FR1_friv_utfortArbeid=1 and R8FR1_friv_11=1.]		
Notes	Internasjonal utveksling, nødhjelp, bistand og menneskerettighetsarbeid (Du har tidligere svart at du har utført frivil		
Value	Label	Cases	Percentage
0		28	0.3%
1	International exchanges, emergency relief, aid and human rights work	52	0.6%
97	No answer	1	0.0%
98	Not asked	8531	99.1%
Sysmiss		1	
Warning: these figures indicate the number of cases found in the data file. They cannot be interpreted as summary statistics of the population of interest.			
# r8fr1medl_12: Member of organisation within: Professional associations, industry associations and trade unions			
Information	[Type= discrete] [Format=numeric] [Range= 1-1] [Missing=*]		

# r8fr1medl_12: Member of organisation within: Professional associations, industry associations and trade unions			
Statistics [NW/ W]		[Valid=8612 /-] [Invalid=1 /-]	
Pre-question		You have previously answered that you have carried out voluntary work in the following area(s). Tick if you are a member of one or more organizations within [this area/these areas].	
Literal question		Professional associations, industry associations and trade unions	
Interviewer's instructions		[Asked if v=1, R8FR1_friv_utfortArbeid=1 and R8FR1_friv_12=1.]	
Notes		Yrkes-, bransje- og fagforeninger (Du har tidligere svart at du har utført frivillig arbeid innenfor følgende områder.	
Value	Label	Cases	Percentage
0		22	0.3%
1	Professional associations, industry associations and trade unions	108	1.3%
97	No answer	0	
98	Not asked	8482	98.5%
Sysmiss		1	
Warning: these figures indicate the number of cases found in the data file. They cannot be interpreted as summary statistics of the population of interest.			
# r8fr1medl_13: Member of organisation within: Religion and spirituality including the Norwegian church			
Information		[Type= discrete] [Format=numeric] [Range= 1-1] [Missing=*]	
Statistics [NW/ W]		[Valid=8612 /-] [Invalid=1 /-]	
Pre-question		You have previously answered that you have carried out voluntary work in the following area(s). Tick if you are a member of one or more organizations within [this area/these areas].	
Literal question		Religion and spirituality including the Norwegian church	
Interviewer's instructions		[Asked if v=1, R8FR1_friv_utfortArbeid=1 and R8FR1_friv_13=1.]	
Notes		Religion og livssyn inkludert den norske kirke (Du har tidligere svart at du har utført frivillig arbeid innenfor følge	
Value	Label	Cases	Percentage
0		18	0.2%
1	Religion and spirituality including the Norwegian church	136	1.6%
97	No answer	0	
98	Not asked	8458	98.2%
Sysmiss		1	
Warning: these figures indicate the number of cases found in the data file. They cannot be interpreted as summary statistics of the population of interest.			
# r8fr1medl_14: Member of organisation within: Immigrant organisations			
Information		[Type= discrete] [Format=numeric] [Range= 1-1] [Missing=*]	
Statistics [NW/ W]		[Valid=8612 /-] [Invalid=1 /-]	
Pre-question		You have previously answered that you have carried out voluntary work in the following area(s). Tick if you are a member of one or more organizations within [this area/these areas].	
Literal question		Immigrant organisations	
Interviewer's instructions		[Asked if v=1, R8FR1_friv_utfortArbeid=1 and R8FR1_friv_14=1.]	
Notes		Innvandererorganisasjoner (Du har tidligere svart at du har utført frivillig arbeid innenfor følgende områder. Kryss av	
Value	Label	Cases	Percentage
0		21	0.2%
1	Immigrant organisations	7	0.1%
97	No answer	0	
98	Not asked	8584	99.7%
Sysmiss		1	
Warning: these figures indicate the number of cases found in the data file. They cannot be interpreted as summary statistics of the population of interest.			

# r8fr1medl_15: Member of organisation within: [Other]			
Information	[Type= discrete] [Format=numeric] [Range= 1-1] [Missing=*]		
Statistics [NW/ W]	[Valid=8612 /-] [Invalid=1 /-]		
Pre-question	You have previously answered that you have carried out voluntary work in the following area(s). Tick if you are a member of one or more organizations within [this area/these areas].		
Literal question	Other [^f('R8FR1_friv_15_other')^]]		
Interviewer's instructions	[Asked if v=1, R8FR1_friv_utfortArbeid=1 and R8FR1_friv_15=1.]		
Notes	^f('R8FR1_friv_15_other')^ (Du har tidligere svart at du har utført frivillig arbeid innenfor følgende områder. Kryss		
Value	Label	Cases	Percentage
0		41	0.5%
1	[Other]	60	0.7%
97	No answer	0	
98	Not asked	8511	98.8%
Sysmiss		1	
Warning: these figures indicate the number of cases found in the data file. They cannot be interpreted as summary statistics of the population of interest.			
# r8frtidaarorg: Time spent participating in member activities in a voluntary organisation the last year			
Information	[Type= discrete] [Format=numeric] [Range= 1-6] [Missing=*]		
Statistics [NW/ W]	[Valid=8612 /-] [Invalid=1 /-]		
Literal question	If you think about the last year as a whole, roughly how much time did you spend participating in member activities in a voluntary organisation?		
Post-question	E.g. involved in training, exercises, membership meetings, social gatherings or similar		
Interviewer's instructions	[Asked if v=1 and R8FR1medl is answered.]		
Notes	Om du tenker på det siste året under ett, omtrent hvor mye tid har du brukt på å delta i medlemsaktiviteter i en friv		
Value	Label	Cases	Percentage
1	Less than half an hour	250	2.9%
2	Between half an hour and one hour	189	2.2%
3	1 to 2 hours	251	2.9%
4	2 to 5 hours	214	2.5%
5	More than 5 hours	129	1.5%
6	Not sure	80	0.9%
97	No answer	285	3.3%
98	Not asked	7214	83.8%
Sysmiss		1	
Warning: these figures indicate the number of cases found in the data file. They cannot be interpreted as summary statistics of the population of interest.			
# r8fr1very_0: Position of trust within: Arts and culture, bands and choirs			
Information	[Type= discrete] [Format=numeric] [Range= 1-1] [Missing=*]		
Statistics [NW/ W]	[Valid=8612 /-] [Invalid=1 /-]		
Pre-question	You have previously answered that you have carried out voluntary work in the following area(s). Tick if you have a position of trust in one or more organisations within [this area/these areas].		
Literal question	Arts and culture, bands and choirs		
Interviewer's instructions	[Asked if v=1, R8FR1_friv_utfortArbeid=1 and R8FR1_friv_0=1.]		
Notes	Kunst og kultur, korps og kor (Du har tidligere svart at du har utført frivillig arbeid innenfor følgende områder. Kry		
Value	Label	Cases	Percentage
0		180	2.1%

# r8fr1verv_0: Position of trust within: Arts and culture, bands and choirs			
Value	Label	Cases	Percentage
1	Arts and culture, bands and choirs	100	1.2%
97	No answer	0	
98	Not asked	8332	96.7%
Sysmiss		1	
Warning: these figures indicate the number of cases found in the data file. They cannot be interpreted as summary statistics of the population of interest.			
# r8fr1verv_1: Position of trust within: Athletics and sport			
Information	[Type= discrete] [Format=numeric] [Range= 1-1] [Missing=*]		
Statistics [NW/ W]	[Valid=8612 /-] [Invalid=1 /-]		
Pre-question	You have previously answered that you have carried out voluntary work in the following area(s). Tick if you have a position of trust in one or more organisations within [this area/these areas].		
Literal question	Athletics and sport		
Interviewer's instructions	[Asked if v=1, R8FR1_friv_utfortArbeid=1 and R8FR1_friv_1=1.]		
Notes	Idrett og sport (Du har tidligere svart at du har utført frivillig arbeid innenfor følgende områder. Kryss av dersom d		
Value	Label	Cases	Percentage
0		289	3.4%
1	Athletics and sport	145	1.7%
97	No answer	1	0.0%
98	Not asked	8177	94.9%
Sysmiss		1	
Warning: these figures indicate the number of cases found in the data file. They cannot be interpreted as summary statistics of the population of interest.			
# r8fr1verv_2: Position of trust within: Hobbies, leisure activities, outdoor activities			
Information	[Type= discrete] [Format=numeric] [Range= 1-1] [Missing=*]		
Statistics [NW/ W]	[Valid=8612 /-] [Invalid=1 /-]		
Pre-question	You have previously answered that you have carried out voluntary work in the following area(s). Tick if you have a position of trust in one or more organisations within [this area/these areas].		
Literal question	Hobbies, leisure activities, outdoor activities		
Interviewer's instructions	[Asked if v=1, R8FR1_friv_utfortArbeid=1 and R8FR1_friv_2=1.]		
Notes	Hobby, fritid, utendørsaktivitet (Du har tidligere svart at du har utført frivillig arbeid innenfor følgende områder.		
Value	Label	Cases	Percentage
0		249	2.9%
1	Hobbies, leisure activities, outdoor activities	77	0.9%
97	No answer	0	
98	Not asked	8286	96.2%
Sysmiss		1	
Warning: these figures indicate the number of cases found in the data file. They cannot be interpreted as summary statistics of the population of interest.			
# r8fr1verv_3: Position of trust within: Education, training and research			
Information	[Type= discrete] [Format=numeric] [Range= 1-1] [Missing=*]		
Statistics [NW/ W]	[Valid=8612 /-] [Invalid=1 /-]		
Pre-question	You have previously answered that you have carried out voluntary work in the following area(s). Tick if you have a position of trust in one or more organisations within [this area/these areas].		
Literal question	Education, training and research		
Interviewer's instructions	[Asked if v=1, R8FR1_friv_utfortArbeid=1 and R8FR1_friv_3=1.]		
Notes	Utdanning, opplæring og forskning (Du har tidligere svart at du har utført frivillig arbeid innenfor følgende områder		

# r8fr1verv_3: Position of trust within: Education, training and research			
Value	Label	Cases	Percentage
0		145	1.7%
1	Education, training and research	37	0.4%
97	No answer	1	0.0%
98	Not asked	8429	97.9%
Sysmiss		1	
Warning: these figures indicate the number of cases found in the data file. They cannot be interpreted as summary statistics of the population of interest.			
# r8fr1verv_4: Position of trust within: Health, care and rescue work			
Information	[Type= discrete] [Format=numeric] [Range= 1-1] [Missing=*]		
Statistics [NW/ W]	[Valid=8612 /-] [Invalid=1 /-]		
Pre-question	You have previously answered that you have carried out voluntary work in the following area(s). Tick if you have a position of trust in one or more organisations within [this area/these areas].		
Literal question	Health, care and rescue work		
Interviewer's instructions	[Asked if v=1, R8FR1_friv_utfortArbeid=1 and R8FR1_friv_4=1.]		
Notes	Helse, pleie og redningsarbeid (Du har tidligere svart at du har utført frivillig arbeid innenfor følgende områder. Kr		
Value	Label	Cases	Percentage
0		97	1.1%
1	Health, care and rescue work	18	0.2%
97	No answer	0	
98	Not asked	8497	98.7%
Sysmiss		1	
Warning: these figures indicate the number of cases found in the data file. They cannot be interpreted as summary statistics of the population of interest.			
# r8fr1verv_5: Position of trust within: Social services and substance abuse			
Information	[Type= discrete] [Format=numeric] [Range= 1-1] [Missing=*]		
Statistics [NW/ W]	[Valid=8612 /-] [Invalid=1 /-]		
Pre-question	You have previously answered that you have carried out voluntary work in the following area(s). Tick if you have a position of trust in one or more organisations within [this area/these areas].		
Literal question	Social services and substance abuse		
Interviewer's instructions	[Asked if v=1, R8FR1_friv_utfortArbeid=1 and R8FR1_friv_5=1.]		
Notes	Sosiale tjenester og rusmiddelomsorg (Du har tidligere svart at du har utført frivillig arbeid innenfor følgende områd		
Value	Label	Cases	Percentage
0		59	0.7%
1	Social services and substance abuse	18	0.2%
97	No answer	0	
98	Not asked	8535	99.1%
Sysmiss		1	
Warning: these figures indicate the number of cases found in the data file. They cannot be interpreted as summary statistics of the population of interest.			
# r8fr1verv_6: Position of trust within: Nature, environment and animal protection			
Information	[Type= discrete] [Format=numeric] [Range= 1-1] [Missing=*]		
Statistics [NW/ W]	[Valid=8612 /-] [Invalid=1 /-]		
Pre-question	You have previously answered that you have carried out voluntary work in the following area(s). Tick if you have a position of trust in one or more organisations within [this area/these areas].		
Literal question	Nature, environment and animal protection		

# r8fr1verv_6: Position of trust within: Nature, environment and animal protection			
Interviewer's instructions	[Asked if v=1, R8FR1_friv_utfortArbeid=1 and R8FR1_friv_6=1.]		
Notes	Natur-, miljø- og dyrevern (Du har tidligere svart at du har utført frivillig arbeid innenfor følgende områder. Kryss		
Value	Label	Cases	Percentage
0		88	1.0%
1	Nature, environment and animal protection	12	0.1%
97	No answer	0	
98	Not asked	8512	98.8%
Sysmiss		1	
Warning: these figures indicate the number of cases found in the data file. They cannot be interpreted as summary statistics of the population of interest.			
# r8fr1verv_7: Position of trust within: Neighbourhood associations, special interest groups and local community			
Information	[Type= discrete] [Format=numeric] [Range= 1-1] [Missing=*]		
Statistics [NW/ W]	[Valid=8612 /-] [Invalid=1 /-]		
Pre-question	You have previously answered that you have carried out voluntary work in the following area(s). Tick if you have a position of trust in one or more organisations within [this area/these areas].		
Literal question	Neighbourhood associations, special interest groups and local community		
Interviewer's instructions	[Asked if v=1, R8FR1_friv_utfortArbeid=1 and R8FR1_friv_7=1.]		
Notes	Velforeninger, grendelag og nærmiljø (Du har tidligere svart at du har utført frivillig arbeid innenfor følgende omr		
Value	Label	Cases	Percentage
0		219	2.5%
1	Neighbourhood associations, special interest groups and local community	128	1.5%
97	No answer	0	
98	Not asked	8265	96.0%
Sysmiss		1	
Warning: these figures indicate the number of cases found in the data file. They cannot be interpreted as summary statistics of the population of interest.			
# r8fr1verv_8: Position of trust within: Housing cooperatives and housing associations			
Information	[Type= discrete] [Format=numeric] [Range= 1-1] [Missing=*]		
Statistics [NW/ W]	[Valid=8612 /-] [Invalid=1 /-]		
Pre-question	You have previously answered that you have carried out voluntary work in the following area(s). Tick if you have a position of trust in one or more organisations within [this area/these areas].		
Literal question	Housing cooperatives and housing associations		
Interviewer's instructions	[Asked if v=1, R8FR1_friv_utfortArbeid=1 and R8FR1_friv_8=1.]		
Notes	Borettslag og boligbyggelag (Du har tidligere svart at du har utført frivillig arbeid innenfor følgende områder. Kryss		
Value	Label	Cases	Percentage
0		117	1.4%
1	Housing cooperatives and housing associations	87	1.0%
97	No answer	0	
98	Not asked	8408	97.6%
Sysmiss		1	
Warning: these figures indicate the number of cases found in the data file. They cannot be interpreted as summary statistics of the population of interest.			
# r8fr1verv_9: Position of trust within: Civil liberties, support work and advocacy work			
Information	[Type= discrete] [Format=numeric] [Range= 1-1] [Missing=*]		
Statistics [NW/ W]	[Valid=8612 /-] [Invalid=1 /-]		










# r8fr1verv_9: Position of trust within: Civil liberties, support work and advocacy work			
Pre-question	You have previously answered that you have carried out voluntary work in the following area(s). Tick if you have a position of trust in one or more organisations within [this area/these areas].		
Literal question	Civil liberties, support work and advocacy work		
Interviewer's instructions	[Asked if v=1, R8FR1_friv_utfortArbeid=1 and R8FR1_friv_9=1.]		
Notes	Rettighets-, støtte- og påvirkningsarbeid (Du har tidligere svart at du har utført frivillig arbeid innenfor følgende		
Value	Label	Cases	Percentage
0		24	0.3%
1	Civil liberties, support work and advocacy work	13	0.2%
97	No answer	0	
98	Not asked	8575	99.6%
Sysmiss		1	
Warning: these figures indicate the number of cases found in the data file. They cannot be interpreted as summary statistics of the population of interest.			
# r8fr1verv_10: Position of trust within: Political parties			
Information	[Type= discrete] [Format=numeric] [Range= 1-1] [Missing=*]		
Statistics [NW/ W]	[Valid=8612 /-] [Invalid=1 /-]		
Pre-question	You have previously answered that you have carried out voluntary work in the following area(s). Tick if you have a position of trust in one or more organisations within [this area/these areas].		
Literal question	Political parties		
Interviewer's instructions	[Asked if v=1, R8FR1_friv_utfortArbeid=1 and R8FR1_friv_10=1.]		
Notes	Politiske partier (Du har tidligere svart at du har utført frivillig arbeid innenfor følgende områder. Kryss av dersom		
Value	Label	Cases	Percentage
0		27	0.3%
1	Political parties	44	0.5%
97	No answer	0	
98	Not asked	8541	99.2%
Sysmiss		1	
Warning: these figures indicate the number of cases found in the data file. They cannot be interpreted as summary statistics of the population of interest.			
# r8fr1verv_11: Position of trust within: International exchanges, emergency relief, aid and human rights work			
Information	[Type= discrete] [Format=numeric] [Range= 1-1] [Missing=*]		
Statistics [NW/ W]	[Valid=8612 /-] [Invalid=1 /-]		
Pre-question	You have previously answered that you have carried out voluntary work in the following area(s). Tick if you have a position of trust in one or more organisations within [this area/these areas].		
Literal question	International exchanges, emergency relief, aid and human rights work		
Interviewer's instructions	[Asked if v=1, R8FR1_friv_utfortArbeid=1 and R8FR1_friv_11=1.]		
Notes	Internasjonal utveksling, nødhjelp, bistand og menneskerettighetsarbeid (Du har tidligere svart at du har utført frivil		
Value	Label	Cases	Percentage
0		55	0.6%
1	International exchanges, emergency relief, aid and human rights work	25	0.3%
97	No answer	1	0.0%
98	Not asked	8531	99.1%
Sysmiss		1	
Warning: these figures indicate the number of cases found in the data file. They cannot be interpreted as summary statistics of the population of interest.			

# r8fr1verv_12: Position of trust within: Professional associations, industry associations and trade unions			
Information	[Type= discrete] [Format=numeric] [Range= 1-1] [Missing=*]		
Statistics [NW/ W]	[Valid=8612 /-] [Invalid=1 /-]		
Pre-question	You have previously answered that you have carried out voluntary work in the following area(s). Tick if you have a position of trust in one or more organisations within [this area/these areas].		
Literal question	Professional associations, industry associations and trade unions		
Interviewer's instructions	[Asked if v=1, R8FR1_friv_utfortArbeid=1 and R8FR1_friv_12=1.]		
Notes	Yrkes-, bransje- og fagforeninger (Du har tidligere svart at du har utført frivillig arbeid innenfor følgende områder.		
Value	Label	Cases	Percentage
0		53	0.6%
1	Professional associations, industry associations and trade unions	77	0.9%
97	No answer	0	
98	Not asked	8482	98.5%
Sysmiss		1	
Warning: these figures indicate the number of cases found in the data file. They cannot be interpreted as summary statistics of the population of interest.			
# r8fr1verv_13: Position of trust within: Religion and spirituality including the Norwegian church			
Information	[Type= discrete] [Format=numeric] [Range= 1-1] [Missing=*]		
Statistics [NW/ W]	[Valid=8612 /-] [Invalid=1 /-]		
Pre-question	You have previously answered that you have carried out voluntary work in the following area(s). Tick if you have a position of trust in one or more organisations within [this area/these areas].		
Literal question	Religion and spirituality including the Norwegian church		
Interviewer's instructions	[Asked if v=1, R8FR1_friv_utfortArbeid=1 and R8FR1_friv_13=1.]		
Notes	Religion og livssyn inkludert den norske kirke (Du har tidligere svart at du har utført frivillig arbeid innenfor følge		
Value	Label	Cases	Percentage
0		89	1.0%
1	Religion and spirituality including the Norwegian church	65	0.8%
97	No answer	0	
98	Not asked	8458	98.2%
Sysmiss		1	
Warning: these figures indicate the number of cases found in the data file. They cannot be interpreted as summary statistics of the population of interest.			
# r8fr1verv_14: Position of trust within: Immigrant organisations			
Information	[Type= discrete] [Format=numeric] [Range= 1-1] [Missing=*]		
Statistics [NW/ W]	[Valid=8612 /-] [Invalid=1 /-]		
Pre-question	You have previously answered that you have carried out voluntary work in the following area(s). Tick if you have a position of trust in one or more organisations within [this area/these areas].		
Literal question	Immigrant organisations		
Interviewer's instructions	[Asked if v=1, R8FR1_friv_utfortArbeid=1 and R8FR1_friv_14=1.]		
Notes	Innvandrerorganisasjoner (Du har tidligere svart at du har utført frivillig arbeid innenfor følgende områder. Kryss av		
Value	Label	Cases	Percentage
0		23	0.3%
1	Immigrant organisations	5	0.1%
97	No answer	0	
98	Not asked	8584	99.7%
Sysmiss		1	
Warning: these figures indicate the number of cases found in the data file. They cannot be interpreted as summary statistics of the population of interest.			

# r8fr1verv_15: Position of trust within: [Other]			
Information	[Type= discrete] [Format=numeric] [Range= 1-1] [Missing=*]		
Statistics [NW/ W]	[Valid=8612 /-] [Invalid=1 /-]		
Pre-question	You have previously answered that you have carried out voluntary work in the following area(s). Tick if you have a position of trust in one or more organisations within [this area/these areas].		
Literal question	Other [^f('R8FR1_friv_15_other')^]		
Interviewer's instructions	[Asked if v=1, R8FR1_friv_utfortArbeid=1 and R8FR1_friv_15=1.]		
Notes	^f('R8FR1_friv_15_other')^ (Du har tidligere svart at du har utført frivillig arbeid innenfor følgende områder. Kryss		
Value	Label	Cases	Percentage
0		67	0.8%
1	[Other]	34	0.4%
97	No answer	0	
98	Not asked	8511	98.8%
Sysmiss		1	
Warning: these figures indicate the number of cases found in the data file. They cannot be interpreted as summary statistics of the population of interest.			
# r8frflykt_1: Contribution refugee situation: Donation			
Information	[Type= discrete] [Format=numeric] [Range= 1-1] [Missing=*]		
Statistics [NW/ W]	[Valid=8612 /-] [Invalid=1 /-]		
Pre-question	Many refugees and asylum seekers have come to Norway in the course of the last years. During the last 12 months, have you made any of the following contributions in connection with the refugee situation? More than one answer possible		
Literal question	Donation (e.g. money/clothing/equipment)		
Interviewer's instructions	[Asked if v=1 and R8FRflykt_filter=0.]		
Notes	Donasjon (f.eks. pengegaver/klær/utstyr) (I løpet av de siste årene har det kommet mange flyktninger og asylsøkere ti		
Value	Label	Cases	Percentage
0		1369	15.9%
1	Donation (e.g. money/clothing/equipment)	605	7.0%
97	No answer	9	0.1%
98	Not asked	6629	77.0%
Sysmiss		1	
Warning: these figures indicate the number of cases found in the data file. They cannot be interpreted as summary statistics of the population of interest.			
# r8frflykt_2: Contribution refugee situation: Physical contribution			
Information	[Type= discrete] [Format=numeric] [Range= 1-1] [Missing=*]		
Statistics [NW/ W]	[Valid=8612 /-] [Invalid=1 /-]		
Pre-question	Many refugees and asylum seekers have come to Norway in the course of the last years. During the last 12 months, have you made any of the following contributions in connection with the refugee situation? More than one answer possible		
Literal question	Physical contribution (e.g. given out food/clothing/equipment directly to refugees)		
Interviewer's instructions	[Asked if v=1 and R8FRflykt_filter=0.]		
Notes	Fysisk (f.eks. delt ut mat/klær/utstyr direkte til flyktningene) (I løpet av de siste årene har det kommet mange flykt		
Value	Label	Cases	Percentage
0		1914	22.2%
1	Physical contribution (e.g. given out food/clothing/equipment directly to refugees)	60	0.7%

# r8frflykt_2: Contribution refugee situation: Physical contribution			
Value	Label	Cases	Percentage
97	No answer	9	0.1%
98	Not asked	6629	77.0%
Sysmiss		1	
Warning: these figures indicate the number of cases found in the data file. They cannot be interpreted as summary statistics of the population of interest.			
# r8frflykt_3: Contribution refugee situation: Administrative contribution			
Information	[Type= discrete] [Format=numeric] [Range= 1-1] [Missing=*]		
Statistics [NW/ W]	[Valid=8612 /-] [Invalid=1 /-]		
Pre-question	<p>Many refugees and asylum seekers have come to Norway in the course of the last years. During the last 12 months, have you made any of the following contributions in connection with the refugee situation?</p> <p>More than one answer possible</p>		
Literal question	Administrative contribution (e.g. coordinated action/information work)		
Interviewer's instructions	[Asked if v=1 and R8FRflykt_filter=0.]		
Notes	Administrativt (f.eks. koordinert handling/informasjonsarbeid) (I løpet av de siste årene har det kommet mange flyktnin		
Value	Label	Cases	Percentage
0		1937	22.5%
1	Administrative contribution (e.g. coordinated action/information work)	37	0.4%
97	No answer	9	0.1%
98	Not asked	6629	77.0%
Sysmiss		1	
Warning: these figures indicate the number of cases found in the data file. They cannot be interpreted as summary statistics of the population of interest.			
# r8frflykt_4: Contribution refugee situation: Other form of contribution			
Information	[Type= discrete] [Format=numeric] [Range= 1-1] [Missing=*]		
Statistics [NW/ W]	[Valid=8612 /-] [Invalid=1 /-]		
Pre-question	<p>Many refugees and asylum seekers have come to Norway in the course of the last years. During the last 12 months, have you made any of the following contributions in connection with the refugee situation?</p> <p>More than one answer possible</p>		
Literal question	Other form of contribution; specify:		
Interviewer's instructions	[Asked if v=1 and R8FRflykt_filter=0.]		
Notes	Annen form for innsats, spesifiser: (I løpet av de siste årene har det kommet mange flyktninger og asylsøkere til Norg		
Value	Label	Cases	Percentage
0		1867	21.7%
1	Other form of contribution; specify:	107	1.2%
97	No answer	9	0.1%
98	Not asked	6629	77.0%
Sysmiss		1	
Warning: these figures indicate the number of cases found in the data file. They cannot be interpreted as summary statistics of the population of interest.			

# r8frflykt_4_other: Contribution refugee situation: Other form of contribution [anonymized]			
Information	[Type= discrete] [Format=character] [Missing=*]		
Statistics [NW/ W]	[Valid=0 /-]		
Pre-question	Many refugees and asylum seekers have come to Norway in the course of the last years. During the last 12 months, have you made any of the following contributions in connection with the refugee situation? More than one answer possible		
Literal question	Other form of contribution; specify:		
Interviewer's instructions	[Asked if v=1 and R8FRflykt_filter=0.] [Data withheld for the sake of anonymity]		
Notes	Annen form for innsats, spesifiser: (I løpet av de siste årene har det kommet mange flyktninger og asylsøkere til Norg		
# r8frflykt_5: Contribution refugee situation: No, none of these			
Information	[Type= discrete] [Format=numeric] [Range= 1-1] [Missing=*]		
Statistics [NW/ W]	[Valid=8612 /-] [Invalid=1 /-]		
Pre-question	Many refugees and asylum seekers have come to Norway in the course of the last years. During the last 12 months, have you made any of the following contributions in connection with the refugee situation? More than one answer possible		
Literal question	No, none of these		
Interviewer's instructions	[Asked if v=1 and R8FRflykt_filter=0.]		
Notes	Nei, ingen av disse (I løpet av de siste årene har det kommet mange flyktninger og asylsøkere til Norge. Har du i løp		
Value	Label	Cases	Percentage
0		738	<div><div></div></div> 8.6%
1	No, none of these	1236	<div><div></div></div> 14.4%
97	No answer	9	<div><div></div></div> 0.1%
98	Not asked	6629	<div><div></div></div> 77.0%
Sysmiss		1	
Warning: these figures indicate the number of cases found in the data file. They cannot be interpreted as summary statistics of the population of interest.			
# r8frflykt1_1: What kind of contribution: Gave money			
Information	[Type= discrete] [Format=numeric] [Range= 1-1] [Missing=*]		
Statistics [NW/ W]	[Valid=8612 /-] [Invalid=1 /-]		
Pre-question	What kind of contribution was this? More than one answer possible		
Literal question	Gave money		
Interviewer's instructions	[Asked if v=1 and R8FRflykt_1=1 or R8FRflykt_2=1 or R8FRflykt_3=1 or R8FRflykt_4=1 or R8FRflykt_5=1.]		
Value	Label	Cases	Percentage
0		271	<div><div></div></div> 3.1%
1	Gave money	440	<div><div></div></div> 5.1%
97	No answer	0	
98	Not asked	7901	<div><div></div></div> 91.7%
Sysmiss		1	
Warning: these figures indicate the number of cases found in the data file. They cannot be interpreted as summary statistics of the population of interest.			
# r8frflykt1_2: What kind of contribution: Gave clothing/equipment/food			
Information	[Type= discrete] [Format=numeric] [Range= 1-1] [Missing=*]		
Statistics [NW/ W]	[Valid=8612 /-] [Invalid=1 /-]		

# r8frflykt1_2: What kind of contribution: Gave clothing/equipment/food			
Pre-question		What kind of contribution was this?	
		More than one answer possible	
Literal question		Gave clothing/equipment/food	
Interviewer's instructions		[Asked if v=1 and R8FRflykt_1=1 or R8FRflykt_2=1 or R8FRflykt_3=1 or R8FRflykt_4=1 or R8FRflykt_5=1.]	
Value	Label	Cases	Percentage
0		335	 3.9%
1	Gave clothing/equipment/food	376	 4.4%
97	No answer	0	
98	Not asked	7901	 91.7%
Sysmiss		1	
Warning: these figures indicate the number of cases found in the data file. They cannot be interpreted as summary statistics of the population of interest.			
# r8frflykt1_3: What kind of contribution: Gave out clothing/equipment/food directly to refugees			
Information		[Type= discrete] [Format=numeric] [Range= 1-1] [Missing=*]	
Statistics [NW/ W]		[Valid=8612 /-] [Invalid=1 /-]	
Pre-question		What kind of contribution was this?	
		More than one answer possible	
Literal question		Gave out clothing/equipment/food directly to refugees	
Interviewer's instructions		[Asked if v=1 and R8FRflykt_1=1 or R8FRflykt_2=1 or R8FRflykt_3=1 or R8FRflykt_4=1 or R8FRflykt_5=1.]	
Notes		Delt ut klær/utstyr/mat direkte til flyktninger (Hva slags innsats dreide dette seg om?)	
Value	Label	Cases	Percentage
0		681	 7.9%
1	Gave out clothing/equipment/food directly to refugees	30	 0.3%
97	No answer	0	
98	Not asked	7901	 91.7%
Sysmiss		1	
Warning: these figures indicate the number of cases found in the data file. They cannot be interpreted as summary statistics of the population of interest.			
# r8frflykt1_4: What kind of contribution: Acted as a refugee guide			
Information		[Type= discrete] [Format=numeric] [Range= 1-1] [Missing=*]	
Statistics [NW/ W]		[Valid=8612 /-] [Invalid=1 /-]	
Pre-question		What kind of contribution was this?	
		More than one answer possible	
Literal question		Acted as a refugee guide	
Interviewer's instructions		[Asked if v=1 and R8FRflykt_1=1 or R8FRflykt_2=1 or R8FRflykt_3=1 or R8FRflykt_4=1 or R8FRflykt_5=1.]	
Value	Label	Cases	Percentage
0		701	 8.1%
1	Acted as a refugee guide	10	 0.1%
97	No answer	0	
98	Not asked	7901	 91.7%
Sysmiss		1	
Warning: these figures indicate the number of cases found in the data file. They cannot be interpreted as summary statistics of the population of interest.			
# r8frflykt1_5: What kind of contribution: Acted as visiting friend/social contact			
Information		[Type= discrete] [Format=numeric] [Range= 1-1] [Missing=*]	

# r8frflykt1_5: What kind of contribution: Acted as visiting friend/social contact			
Statistics [NW/ W]	[Valid=8612 /-] [Invalid=1 /-]		
Pre-question	What kind of contribution was this? More than one answer possible		
Literal question	Acted as visiting friend/social contact		
Interviewer's instructions	[Asked if v=1 and R8FRflykt_1=1 or R8FRflykt_2=1 or R8FRflykt_3=1 or R8FRflykt_4=1 or R8FRflykt_5=1.]		
Value	Label	Cases	Percentage
0		666	7.7%
1	Acted as visiting friend/social contact	45	0.5%
97	No answer	0	
98	Not asked	7901	91.7%
Sysmiss		1	
<i>Warning: these figures indicate the number of cases found in the data file. They cannot be interpreted as summary statistics of the population of interest.</i>			
# r8frflykt1_6: What kind of contribution: Helped with homework/lessons			
Information	[Type= discrete] [Format=numeric] [Range= 1-1] [Missing=*]		
Statistics [NW/ W]	[Valid=8612 /-] [Invalid=1 /-]		
Pre-question	What kind of contribution was this? More than one answer possible		
Literal question	Helped with homework/lessons		
Interviewer's instructions	[Asked if v=1 and R8FRflykt_1=1 or R8FRflykt_2=1 or R8FRflykt_3=1 or R8FRflykt_4=1 or R8FRflykt_5=1.]		
Value	Label	Cases	Percentage
0		689	8.0%
1	Helped with homework/lessons	22	0.3%
97	No answer	0	
98	Not asked	7901	91.7%
Sysmiss		1	
<i>Warning: these figures indicate the number of cases found in the data file. They cannot be interpreted as summary statistics of the population of interest.</i>			
# r8frflykt1_7: What kind of contribution: Organised gatherings			
Information	[Type= discrete] [Format=numeric] [Range= 1-1] [Missing=*]		
Statistics [NW/ W]	[Valid=8612 /-] [Invalid=1 /-]		
Pre-question	What kind of contribution was this? More than one answer possible		
Literal question	Organised gatherings		
Interviewer's instructions	[Asked if v=1 and R8FRflykt_1=1 or R8FRflykt_2=1 or R8FRflykt_3=1 or R8FRflykt_4=1 or R8FRflykt_5=1.]		
Value	Label	Cases	Percentage
0		687	8.0%
1	Organised gatherings	24	0.3%
97	No answer	0	
98	Not asked	7901	91.7%
Sysmiss		1	
<i>Warning: these figures indicate the number of cases found in the data file. They cannot be interpreted as summary statistics of the population of interest.</i>			
# r8frflykt1_8: What kind of contribution: Helped with teaching Norwegian/other teaching			
Information	[Type= discrete] [Format=numeric] [Range= 1-1] [Missing=*]		

# r8frflykt1_8: What kind of contribution: Helped with teaching Norwegian/other teaching			
Statistics [NW/ W]	[Valid=8612 /-] [Invalid=1 /-]		
Pre-question	What kind of contribution was this? More than one answer possible		
Literal question	Helped with teaching Norwegian/other teaching		
Interviewer's instructions	[Asked if v=1 and R8FRflykt_1=1 or R8FRflykt_2=1 or R8FRflykt_3=1 or R8FRflykt_4=1 or R8FRflykt_5=1.]		
Notes	Bidratt med norskoppl�ring/annen undervisning (Hva slags innsats dreide dette seg om?)		
Value	Label	Cases	Percentage
0		674	<div><div></div></div> 7.8%
1	Helped with teaching Norwegian/other teaching	37	<div><div></div></div> 0.4%
97	No answer	0	
98	Not asked	7901	<div><div></div></div> 91.7%
Sysmiss		1	
Warning: these figures indicate the number of cases found in the data file. They cannot be interpreted as summary statistics of the population of interest.			
# r8frflykt1_9: What kind of contribution: Helped with organisation and activities			
Information	[Type= discrete] [Format=numeric] [Range= 1-1] [Missing=*]		
Statistics [NW/ W]	[Valid=8612 /-] [Invalid=1 /-]		
Pre-question	What kind of contribution was this? More than one answer possible		
Literal question	Helped with organisation and activities (e.g. at asylum seekers' centre)		
Interviewer's instructions	[Asked if v=1 and R8FRflykt_1=1 or R8FRflykt_2=1 or R8FRflykt_3=1 or R8FRflykt_4=1 or R8FRflykt_5=1.]		
Notes	Bidratt med organisering og aktiviteter (f.eks. p� asyilmottak) (Hva slags innsats dreide dette seg om?)		
Value	Label	Cases	Percentage
0		687	<div><div></div></div> 8.0%
1	Helped with organisation and activities (e.g. at asylum seekers' centre)	24	<div><div></div></div> 0.3%
97	No answer	0	
98	Not asked	7901	<div><div></div></div> 91.7%
Sysmiss		1	
Warning: these figures indicate the number of cases found in the data file. They cannot be interpreted as summary statistics of the population of interest.			
# r8frflykt1_10: What kind of contribution: Housed refugees at home			
Information	[Type= discrete] [Format=numeric] [Range= 1-1] [Missing=*]		
Statistics [NW/ W]	[Valid=8612 /-] [Invalid=1 /-]		
Pre-question	What kind of contribution was this? More than one answer possible		
Literal question	Housed refugees at home		
Interviewer's instructions	[Asked if v=1 and R8FRflykt_1=1 or R8FRflykt_2=1 or R8FRflykt_3=1 or R8FRflykt_4=1 or R8FRflykt_5=1.]		
Value	Label	Cases	Percentage
0		707	<div><div></div></div> 8.2%
1	Housed refugees at home	4	<div><div></div></div> 0.0%
97	No answer	0	
98	Not asked	7901	<div><div></div></div> 91.7%
Sysmiss		1	

# r8rflykt1_10: What kind of contribution: Housed refugees at home			
<i>Warning: these figures indicate the number of cases found in the data file. They cannot be interpreted as summary statistics of the population of interest.</i>			
# r8rflykt1_11: What kind of contribution: Administered/coordinated volunteers			
Information	[Type= discrete] [Format=numeric] [Range= 1-1] [Missing=*]		
Statistics [NW/ W]	[Valid=8612 /-] [Invalid=1 /-]		
Pre-question	What kind of contribution was this? More than one answer possible		
Literal question	Administered/coordinated volunteers		
Interviewer's instructions	[Asked if v=1 and R8FRflykt_1=1 or R8FRflykt_2=1 or R8FRflykt_3=1 or R8FRflykt_4=1 or R8FRflykt_5=1.]		
Value	Label	Cases	Percentage
0		693	8.0%
1	Administered/coordinated volunteers	18	0.2%
97	No answer	0	
98	Not asked	7901	91.7%
Sysmiss		1	
<i>Warning: these figures indicate the number of cases found in the data file. They cannot be interpreted as summary statistics of the population of interest.</i>			
# r8rflykt1_12: What kind of contribution: Information work			
Information	[Type= discrete] [Format=numeric] [Range= 1-1] [Missing=*]		
Statistics [NW/ W]	[Valid=8612 /-] [Invalid=1 /-]		
Pre-question	What kind of contribution was this? More than one answer possible		
Literal question	Information work		
Interviewer's instructions	[Asked if v=1 and R8FRflykt_1=1 or R8FRflykt_2=1 or R8FRflykt_3=1 or R8FRflykt_4=1 or R8FRflykt_5=1.]		
Value	Label	Cases	Percentage
0		683	7.9%
1	Information work	28	0.3%
97	No answer	0	
98	Not asked	7901	91.7%
Sysmiss		1	
<i>Warning: these figures indicate the number of cases found in the data file. They cannot be interpreted as summary statistics of the population of interest.</i>			
# r8rflykt1_13: What kind of contribution: Editing/moderating websites			
Information	[Type= discrete] [Format=numeric] [Range= 1-1] [Missing=*]		
Statistics [NW/ W]	[Valid=8612 /-] [Invalid=1 /-]		
Pre-question	What kind of contribution was this? More than one answer possible		
Literal question	Editing/moderating websites (inc. social media)		
Interviewer's instructions	[Asked if v=1 and R8FRflykt_1=1 or R8FRflykt_2=1 or R8FRflykt_3=1 or R8FRflykt_4=1 or R8FRflykt_5=1.]		
Notes	Redigering/moderering av nettsider (inkl. sosiale medier) (Hva slags innsats dreide dette seg om?)		
Value	Label	Cases	Percentage
0		707	8.2%
1	Editing/moderating websites (inc. social media)	4	0.0%
97	No answer	0	
98	Not asked	7901	91.7%

# r8frflykt1_13: What kind of contribution: Editing/moderating websites			
Value	Label	Cases	Percentage
Sysmiss		1	
Warning: these figures indicate the number of cases found in the data file. They cannot be interpreted as summary statistics of the population of interest.			
# r8frflykt1_14: What kind of contribution: Other			
Information	[Type= discrete] [Format=numeric] [Range= 1-1] [Missing=*]		
Statistics [NW/ W]	[Valid=8612 /-] [Invalid=1 /-]		
Pre-question	What kind of contribution was this? More than one answer possible		
Literal question	Other, specify:		
Interviewer's instructions	[Asked if v=1 and R8FRflykt_1=1 or R8FRflykt_2=1 or R8FRflykt_3=1 or R8FRflykt_4=1 or R8FRflykt_5=1.]		
Value	Label	Cases	Percentage
0		683	<div></div> 7.9%
1	Other, specify:	28	<div></div> 0.3%
97	No answer	0	
98	Not asked	7901	<div></div> 91.7%
Sysmiss		1	
Warning: these figures indicate the number of cases found in the data file. They cannot be interpreted as summary statistics of the population of interest.			
# r8frflykt1_14_other: What kind of contribution: Other [anonymized]			
Information	[Type= discrete] [Format=character] [Missing=*]		
Statistics [NW/ W]	[Valid=0 /-]		
Pre-question	What kind of contribution was this? More than one answer possible		
Literal question	Other, specify:		
Interviewer's instructions	[Asked if v=1 and R8FRflykt_1=1 or R8FRflykt_2=1 or R8FRflykt_3=1 or R8FRflykt_4=1 or R8FRflykt_5=1.] [Data withheld for the sake of anonymity]		
# r8frflykt2_1: Voluntary work for whom, refugee situation: Traditional voluntary organisation			
Information	[Type= discrete] [Format=numeric] [Range= 1-1] [Missing=*]		
Statistics [NW/ W]	[Valid=8612 /-] [Invalid=1 /-]		
Pre-question	For whom did you perform voluntary work in connection with the refugee situation? More than one answer possible		
Literal question	A traditional voluntary organisation (e.g. Red Cross, Norwegian People's Aid)		
Interviewer's instructions	[Asked if v=1 and R8FRflykt_1=1 or R8FRflykt_2=1 or R8FRflykt_3=1 or R8FRflykt_4=1 or R8FRflykt_5=1.]		
Notes	En tradisjonell frivillig organisasjon (f.eks. Røde Kors, Norsk Folkehjelp) (I regi av hvem har du utført frivillig inn		
Value	Label	Cases	Percentage
0		304	<div></div> 3.5%
1	A traditional voluntary organisation (e.g. Red Cross, Norwegian People's Aid)	407	<div></div> 4.7%
97	No answer	0	
98	Not asked	7901	<div></div> 91.7%
Sysmiss		1	
Warning: these figures indicate the number of cases found in the data file. They cannot be interpreted as summary statistics of the population of interest.			

# r8frflykt2_2: Voluntary work for whom, refugee situation: Newly-formed initiative/organisation			
Information	[Type= discrete] [Format=numeric] [Range= 1-1] [Missing=*]		
Statistics [NW/ W]	[Valid=8612 /-] [Invalid=1 /-]		
Pre-question	For whom did you perform voluntary work in connection with the refugee situation? More than one answer possible		
Literal question	A newly-formed initiative/organisation (e.g. Refugees Welcome to Norway, Drop in the Ocean)		
Interviewer's instructions	[Asked if v=1 and R8FRflykt_1=1 or R8FRflykt_2=1 or R8FRflykt_3=1 or R8FRflykt_4=1 or R8FRflykt_5=1.]		
Notes	Et nylig opprettet initiativ/organisasjon (f.eks. Refugees Welcome to Norway, Dråpen i havet) (I regi av hvem har du utf		
Value	Label	Cases	Percentage
0		652	7.6%
1	A newly-formed initiative/organisation (e.g. Refugees Welcome to Norway, Drop in the Ocean)	59	0.7%
97	No answer	0	
98	Not asked	7901	91.7%
Sysmiss		1	
Warning: these figures indicate the number of cases found in the data file. They cannot be interpreted as summary statistics of the population of interest.			
# r8frflykt2_3: Voluntary work for whom, refugee situation: Public body			
Information	[Type= discrete] [Format=numeric] [Range= 1-1] [Missing=*]		
Statistics [NW/ W]	[Valid=8612 /-] [Invalid=1 /-]		
Pre-question	For whom did you perform voluntary work in connection with the refugee situation? More than one answer possible		
Literal question	A public body (municipality, agency etc.)		
Interviewer's instructions	[Asked if v=1 and R8FRflykt_1=1 or R8FRflykt_2=1 or R8FRflykt_3=1 or R8FRflykt_4=1 or R8FRflykt_5=1.]		
Notes	En offentlig virksomhet (kommune, etat, e.l.) (I regi av hvem har du utført frivillig innsats i forbindelse med flyktnin		
Value	Label	Cases	Percentage
0		633	7.4%
1	A public body (municipality, agency etc.)	78	0.9%
97	No answer	0	
98	Not asked	7901	91.7%
Sysmiss		1	
Warning: these figures indicate the number of cases found in the data file. They cannot be interpreted as summary statistics of the population of interest.			
# r8frflykt2_4: Voluntary work for whom, refugee situation: Private body			
Information	[Type= discrete] [Format=numeric] [Range= 1-1] [Missing=*]		
Statistics [NW/ W]	[Valid=8612 /-] [Invalid=1 /-]		
Pre-question	For whom did you perform voluntary work in connection with the refugee situation? More than one answer possible		
Literal question	A private body		
Interviewer's instructions	[Asked if v=1 and R8FRflykt_1=1 or R8FRflykt_2=1 or R8FRflykt_3=1 or R8FRflykt_4=1 or R8FRflykt_5=1.]		
Notes	En privat virksomhet (I regi av hvem har du utført frivillig innsats i forbindelse med flyktningssituasjonen?)		
Value	Label	Cases	Percentage
0		610	7.1%
1	A private body	101	1.2%
97	No answer	0	

# r8frflykt2_4: Voluntary work for whom, refugee situation: Private body			
Value	Label	Cases	Percentage
98	Not asked	7901	<div></div> 91.7%
Sysmiss		1	
Warning: these figures indicate the number of cases found in the data file. They cannot be interpreted as summary statistics of the population of interest.			
# r8frflykt2_5: Voluntary work for whom, refugee situation: Asylum seekers' centre			
Information	[Type= discrete] [Format=numeric] [Range= 1-1] [Missing=*]		
Statistics [NW/ W]	[Valid=8612 /-] [Invalid=1 /-]		
Pre-question	For whom did you perform voluntary work in connection with the refugee situation? More than one answer possible		
Literal question	An asylum seekers' centre (public or private)		
Interviewer's instructions	[Asked if v=1 and R8FRflykt_1=1 or R8FRflykt_2=1 or R8FRflykt_3=1 or R8FRflykt_4=1 or R8FRflykt_5=1.]		
Notes	Et asylmottak (privat eller offentlig) (I regi av hvem har du utført frivillig innsats i forbindelse med flyktningsituas		
Value	Label	Cases	Percentage
0		674	<div></div> 7.8%
1	An asylum seekers' centre (public or private)	37	<div></div> 0.4%
97	No answer	0	
98	Not asked	7901	<div></div> 91.7%
Sysmiss		1	
Warning: these figures indicate the number of cases found in the data file. They cannot be interpreted as summary statistics of the population of interest.			
# r8frflykt2_6: Voluntary work for whom, refugee situation: Own initiative/together with friends and family			
Information	[Type= discrete] [Format=numeric] [Range= 1-1] [Missing=*]		
Statistics [NW/ W]	[Valid=8612 /-] [Invalid=1 /-]		
Pre-question	For whom did you perform voluntary work in connection with the refugee situation? More than one answer possible		
Literal question	Organised work on own initiative/together with friends and family		
Interviewer's instructions	[Asked if v=1 and R8FRflykt_1=1 or R8FRflykt_2=1 or R8FRflykt_3=1 or R8FRflykt_4=1 or R8FRflykt_5=1.]		
Notes	Organiserte arbeidet på egenhånd/sammen med kjente (I regi av hvem har du utført frivillig innsats i forbindelse med f		
Value	Label	Cases	Percentage
0		666	<div></div> 7.7%
1	Organised work on own initiative/together with friends and family	45	<div></div> 0.5%
97	No answer	0	
98	Not asked	7901	<div></div> 91.7%
Sysmiss		1	
Warning: these figures indicate the number of cases found in the data file. They cannot be interpreted as summary statistics of the population of interest.			
# r8frflykt2_7: Voluntary work for whom, refugee situation: Other			
Information	[Type= discrete] [Format=numeric] [Range= 1-1] [Missing=*]		
Statistics [NW/ W]	[Valid=8612 /-] [Invalid=1 /-]		
Pre-question	For whom did you perform voluntary work in connection with the refugee situation? More than one answer possible		
Literal question	Other, specify:		
Interviewer's instructions	[Asked if v=1 and R8FRflykt_1=1 or R8FRflykt_2=1 or R8FRflykt_3=1 or R8FRflykt_4=1 or R8FRflykt_5=1.]		

# r8frflykt2_7: Voluntary work for whom, refugee situation: Other			
Notes		Annet, spesifiser: (I regi av hvem har du utført frivillig innsats i forbindelse med flyktningssituasjonen?)	
Value	Label	Cases	Percentage
0		655	<div><div></div></div> 7.6%
1	Other, specify:	56	<div><div></div></div> 0.7%
97	No answer	0	
98	Not asked	7901	<div><div></div></div> 91.7%
Sysmiss		1	
Warning: these figures indicate the number of cases found in the data file. They cannot be interpreted as summary statistics of the population of interest.			
# r8frflykt2_7_other: Voluntary work for whom, refugee situation: Other [anonymized]			
Information		[Type= discrete] [Format=character] [Missing=*]	
Statistics [NW/ W]		[Valid=0 /-]	
Pre-question		For whom did you perform voluntary work in connection with the refugee situation? More than one answer possible	
Literal question		Other, specify:	
Interviewer's instructions		[Asked if v=1 and R8FRflykt_1=1 or R8FRflykt_2=1 or R8FRflykt_3=1 or R8FRflykt_4=1 or R8FRflykt_5=1.] [Data withheld for the sake of anonymity]	
Notes		Annet, spesifiser: (I regi av hvem har du utført frivillig innsats i forbindelse med flyktningsituasjonen?)	
# r8frflykt3_1: How did you become a volunteer: Invited by organisation			
Information		[Type= discrete] [Format=numeric] [Range= 1-1] [Missing=*]	
Statistics [NW/ W]		[Valid=8612 /-] [Invalid=1 /-]	
Pre-question		How did it come about that you did voluntary work for refugees? More than one answer possible	
Literal question		Was invited by an organisation	
Interviewer's instructions		[Asked if v=1 and R8FRflykt_1=1 or R8FRflykt_2=1 or R8FRflykt_3=1 or R8FRflykt_4=1 or R8FRflykt_5=1.]	
Notes		Ble invitert av en organisasjon (Hvordan hadde det seg at du engasjerte deg frivillig for flyktninger?)	
Value	Label	Cases	Percentage
0		545	<div><div></div></div> 6.3%
1	Was invited by an organisation	163	<div><div></div></div> 1.9%
97	No answer	3	<div><div></div></div> 0.0%
98	Not asked	7901	<div><div></div></div> 91.7%
Sysmiss		1	
Warning: these figures indicate the number of cases found in the data file. They cannot be interpreted as summary statistics of the population of interest.			
# r8frflykt3_2: How did you become a volunteer: Invited via Facebook group			
Information		[Type= discrete] [Format=numeric] [Range= 1-1] [Missing=*]	
Statistics [NW/ W]		[Valid=8612 /-] [Invalid=1 /-]	
Pre-question		How did it come about that you did voluntary work for refugees? More than one answer possible	
Literal question		Was invited via a Facebook group; specify which group:	
Interviewer's instructions		[Asked if v=1 and R8FRflykt_1=1 or R8FRflykt_2=1 or R8FRflykt_3=1 or R8FRflykt_4=1 or R8FRflykt_5=1.]	
Notes		Ble invitert via en Facebookgruppe, spesifiser hvilken gruppe: (Hvordan hadde det seg at du engasjerte deg frivillig for	

# r8frflykt3_2: How did you become a volunteer: Invited via Facebook group			
Value	Label	Cases	Percentage
0		678	<div><div></div></div> 7.9%
1	Was invited via a Facebook group; specify which group:	30	0.3%
97	No answer	3	0.0%
98	Not asked	7901	<div><div></div></div> 91.7%
Sysmiss		1	
Warning: these figures indicate the number of cases found in the data file. They cannot be interpreted as summary statistics of the population of interest.			
# r8frflykt3_2_other: How did you become a volunteer: Invited via Facebook group [anonymized]			
Information	[Type= discrete] [Format=character] [Missing=*]		
Statistics [NW/ W]	[Valid=0 /-]		
Pre-question	How did it come about that you did voluntary work for refugees? More than one answer possible		
Literal question	Was invited via a Facebook group; specify which group:		
Interviewer's instructions	[Asked if v=1 and R8FRflykt_1=1 or R8FRflykt_2=1 or R8FRflykt_3=1 or R8FRflykt_4=1 or R8FRflykt_5=1.] [Data withheld for the sake of anonymity]		
Notes	Ble invitert via en Facebookgruppe, spesifiser hvilken gruppe: (Hvordan hadde det seg at du engasjerte deg frivillig for		
# r8frflykt3_3: How did you become a volunteer: Invited via the municipality			
Information	[Type= discrete] [Format=numeric] [Range= 1-1] [Missing=*]		
Statistics [NW/ W]	[Valid=8612 /-] [Invalid=1 /-]		
Pre-question	How did it come about that you did voluntary work for refugees? More than one answer possible		
Literal question	Was invited via the municipality in which I live		
Interviewer's instructions	[Asked if v=1 and R8FRflykt_1=1 or R8FRflykt_2=1 or R8FRflykt_3=1 or R8FRflykt_4=1 or R8FRflykt_5=1.]		
Notes	Ble invitert via kommunen der jeg bor (Hvordan hadde det seg at du engasjerte deg frivillig for flyktninger?)		
Value	Label	Cases	Percentage
0		674	<div><div></div></div> 7.8%
1	Was invited via the municipality in which I live	34	0.4%
97	No answer	3	0.0%
98	Not asked	7901	<div><div></div></div> 91.7%
Sysmiss		1	
Warning: these figures indicate the number of cases found in the data file. They cannot be interpreted as summary statistics of the population of interest.			
# r8frflykt3_4: How did you become a volunteer: Invited via asylum seekers' centre			
Information	[Type= discrete] [Format=numeric] [Range= 1-1] [Missing=*]		
Statistics [NW/ W]	[Valid=8612 /-] [Invalid=1 /-]		
Pre-question	How did it come about that you did voluntary work for refugees? More than one answer possible		
Literal question	Was invited via an asylum seekers' centre		
Interviewer's instructions	[Asked if v=1 and R8FRflykt_1=1 or R8FRflykt_2=1 or R8FRflykt_3=1 or R8FRflykt_4=1 or R8FRflykt_5=1.]		
Notes	Ble invitert via asylmottak (Hvordan hadde det seg at du engasjerte deg frivillig for flyktninger?)		
Value	Label	Cases	Percentage
0		704	<div><div></div></div> 8.2%

# r8frflykt3_4: How did you become a volunteer: Invited via asylum seekers' centre			
Value	Label	Cases	Percentage
1	Was invited via an asylum seekers' centre	4	0.0%
97	No answer	3	0.0%
98	Not asked	7901	91.7%
Sysmiss		1	
Warning: these figures indicate the number of cases found in the data file. They cannot be interpreted as summary statistics of the population of interest.			
# r8frflykt3_5: How did you become a volunteer: Invited via private company			
Information	[Type= discrete] [Format=numeric] [Range= 1-1] [Missing=*]		
Statistics [NW/ W]	[Valid=8612 /-] [Invalid=1 /-]		
Pre-question	How did it come about that you did voluntary work for refugees? More than one answer possible		
Literal question	Was invited via a private company		
Interviewer's instructions	[Asked if v=1 and R8FRflykt_1=1 or R8FRflykt_2=1 or R8FRflykt_3=1 or R8FRflykt_4=1 or R8FRflykt_5=1.]		
Notes	Ble invitert via en privat bedrift (Hvordan hadde det seg at du engasjerte deg frivillig for flyktninger?)		
Value	Label	Cases	Percentage
0		701	8.1%
1	Was invited via a private company	7	0.1%
97	No answer	3	0.0%
98	Not asked	7901	91.7%
Sysmiss		1	
Warning: these figures indicate the number of cases found in the data file. They cannot be interpreted as summary statistics of the population of interest.			
# r8frflykt3_6: How did you become a volunteer: Invited by own workplace/place of study			
Information	[Type= discrete] [Format=numeric] [Range= 1-1] [Missing=*]		
Statistics [NW/ W]	[Valid=8612 /-] [Invalid=1 /-]		
Pre-question	How did it come about that you did voluntary work for refugees? More than one answer possible		
Literal question	Was invited by my own workplace/place of study		
Interviewer's instructions	[Asked if v=1 and R8FRflykt_1=1 or R8FRflykt_2=1 or R8FRflykt_3=1 or R8FRflykt_4=1 or R8FRflykt_5=1.]		
Notes	Ble invitert av min egen arbeidsplass/studiested (Hvordan hadde det seg at du engasjerte deg frivillig for flyktninger?)		
Value	Label	Cases	Percentage
0		678	7.9%
1	Was invited by my own workplace/place of study	30	0.3%
97	No answer	3	0.0%
98	Not asked	7901	91.7%
Sysmiss		1	
Warning: these figures indicate the number of cases found in the data file. They cannot be interpreted as summary statistics of the population of interest.			
# r8frflykt3_7: How did you become a volunteer: Invited by close friends			
Information	[Type= discrete] [Format=numeric] [Range= 1-1] [Missing=*]		
Statistics [NW/ W]	[Valid=8612 /-] [Invalid=1 /-]		
Pre-question	How did it come about that you did voluntary work for refugees? More than one answer possible		
Literal question	Was invited by close friends		

# r8frflykt3_7: How did you become a volunteer: Invited by close friends			
Interviewer's instructions	[Asked if v=1 and R8FRflykt_1=1 or R8FRflykt_2=1 or R8FRflykt_3=1 or R8FRflykt_4=1 or R8FRflykt_5=1.]		
Notes	Ble invitert av nære venner (Hvordan hadde det seg at du engasjerte deg frivillig for flyktninger?)		
Value	Label	Cases	Percentage
0		641	<div><div></div></div> 7.4%
1	Was invited by close friends	67	<div><div></div></div> 0.8%
97	No answer	3	<div><div></div></div> 0.0%
98	Not asked	7901	<div><div></div></div> 91.7%
Sysmiss		1	
Warning: these figures indicate the number of cases found in the data file. They cannot be interpreted as summary statistics of the population of interest.			
# r8frflykt3_8: How did you become a volunteer: Invited by acquaintances			
Information	[Type= discrete] [Format=numeric] [Range= 1-1] [Missing=*]		
Statistics [NW/ W]	[Valid=8612 /-] [Invalid=1 /-]		
Pre-question	How did it come about that you did voluntary work for refugees? More than one answer possible		
Literal question	Was invited by acquaintances		
Interviewer's instructions	[Asked if v=1 and R8FRflykt_1=1 or R8FRflykt_2=1 or R8FRflykt_3=1 or R8FRflykt_4=1 or R8FRflykt_5=1.]		
Notes	Ble invitert av bekjente (Hvordan hadde det seg at du engasjerte deg frivillig for flyktninger?)		
Value	Label	Cases	Percentage
0		626	<div><div></div></div> 7.3%
1	Was invited by acquaintances	82	<div><div></div></div> 1.0%
97	No answer	3	<div><div></div></div> 0.0%
98	Not asked	7901	<div><div></div></div> 91.7%
Sysmiss		1	
Warning: these figures indicate the number of cases found in the data file. They cannot be interpreted as summary statistics of the population of interest.			
# r8frflykt3_9: How did you become a volunteer: Invited by other persons			
Information	[Type= discrete] [Format=numeric] [Range= 1-1] [Missing=*]		
Statistics [NW/ W]	[Valid=8612 /-] [Invalid=1 /-]		
Pre-question	How did it come about that you did voluntary work for refugees? More than one answer possible		
Literal question	Was invited by other persons		
Interviewer's instructions	[Asked if v=1 and R8FRflykt_1=1 or R8FRflykt_2=1 or R8FRflykt_3=1 or R8FRflykt_4=1 or R8FRflykt_5=1.]		
Notes	Ble invitert av andre personer (Hvordan hadde det seg at du engasjerte deg frivillig for flyktninger?)		
Value	Label	Cases	Percentage
0		675	<div><div></div></div> 7.8%
1	Was invited by other persons	33	<div><div></div></div> 0.4%
97	No answer	3	<div><div></div></div> 0.0%
98	Not asked	7901	<div><div></div></div> 91.7%
Sysmiss		1	
Warning: these figures indicate the number of cases found in the data file. They cannot be interpreted as summary statistics of the population of interest.			
# r8frflykt3_10: How did you become a volunteer: Own initiative			
Information	[Type= discrete] [Format=numeric] [Range= 1-1] [Missing=*]		
Statistics [NW/ W]	[Valid=8612 /-] [Invalid=1 /-]		

# r8frflykt3_10: How did you become a volunteer: Own initiative			
Pre-question		How did it come about that you did voluntary work for refugees? More than one answer possible	
Literal question		Took the initiative myself	
Interviewer's instructions		[Asked if v=1 and R8FRflykt_1=1 or R8FRflykt_2=1 or R8FRflykt_3=1 or R8FRflykt_4=1 or R8FRflykt_5=1.]	
Notes		Tok selv initiativet (Hvordan hadde det seg at du engasjerte deg frivillig for flyktninger?)	
Value	Label	Cases	Percentage
0		431	<div><div></div></div> 5.0%
1	Took the initiative myself	277	<div><div></div></div> 3.2%
97	No answer	3	<div><div></div></div> 0.0%
98	Not asked	7901	<div><div></div></div> 91.7%
Sysmiss		1	
Warning: these figures indicate the number of cases found in the data file. They cannot be interpreted as summary statistics of the population of interest.			
# r8frflykt3_11: How did you become a volunteer: Other			
Information		[Type= discrete] [Format=numeric] [Range= 1-1] [Missing=*]	
Statistics [NW/ W]		[Valid=8612 /-] [Invalid=1 /-]	
Pre-question		How did it come about that you did voluntary work for refugees? More than one answer possible	
Literal question		Other, specify:	
Interviewer's instructions		[Asked if v=1 and R8FRflykt_1=1 or R8FRflykt_2=1 or R8FRflykt_3=1 or R8FRflykt_4=1 or R8FRflykt_5=1.]	
Notes		Annet, spesifiser: (Hvordan hadde det seg at du engasjerte deg frivillig for flyktninger?)	
Value	Label	Cases	Percentage
0		674	<div><div></div></div> 7.8%
1	Other, specify:	34	<div><div></div></div> 0.4%
97	No answer	3	<div><div></div></div> 0.0%
98	Not asked	7901	<div><div></div></div> 91.7%
Sysmiss		1	
Warning: these figures indicate the number of cases found in the data file. They cannot be interpreted as summary statistics of the population of interest.			
# r8frflykt3_11_other: How did you become a volunteer: Other [anonymized]			
Information		[Type= discrete] [Format=character] [Missing=*]	
Statistics [NW/ W]		[Valid=0 /-]	
Pre-question		How did it come about that you did voluntary work for refugees? More than one answer possible	
Literal question		Other, specify:	
Interviewer's instructions		[Asked if v=1 and R8FRflykt_1=1 or R8FRflykt_2=1 or R8FRflykt_3=1 or R8FRflykt_4=1 or R8FRflykt_5=1.] [Data withheld for the sake of anonymity]	
Notes		Annet, spesifiser: (Hvordan hadde det seg at du engasjerte deg frivillig for flyktninger?)	
# r8frflykt4_1: How did you find out about the possibility to contribute to the refugee situation as a volunteer: Coverage in media			
Information		[Type= discrete] [Format=numeric] [Range= 1-1] [Missing=*]	
Statistics [NW/ W]		[Valid=8612 /-] [Invalid=1 /-]	
Pre-question		How did you find out about the possibility of making a contribution to the refugee situation as a volunteer?	

# r8frflykt4_1: How did you find out about the possibility to contribute to the refugee situation as a volunteer: Coverage in media			
	More than one answer possible.		
Literal question	Advertising or coverage in newspapers, online newspapers, TV or radio		
Interviewer's instructions	[Asked if v=1 and R8FRflykt_1=1 or R8FRflykt_2=1 or R8FRflykt_3=1 or R8FRflykt_4=1 or R8FRflykt_5=1.]		
Notes	Annonsering eller omtale i aviser, nettaviser, TV eller radio (Hvordan fikk du vite om muligheten til å bidra som frivil)		
Value	Label	Cases	Percentage
0		430	<div><div></div></div> 5.0%
1	Advertising or coverage in newspapers, online newspapers, TV or radio	277	<div><div></div></div> 3.2%
97	No answer	3	<div><div></div></div> 0.0%
98	Not asked	7902	<div><div></div></div> 91.8%
Sysmiss		1	
Warning: these figures indicate the number of cases found in the data file. They cannot be interpreted as summary statistics of the population of interest.			
# r8frflykt4_2: How did you find out about the possibility to contribute to the refugee situation as a volunteer: By e-mail			
Information	[Type= discrete] [Format=numeric] [Range= 1-1] [Missing=*]		
Statistics [NW/ W]	[Valid=8612 /-] [Invalid=1 /-]		
Pre-question	How did you find out about the possibility of making a contribution to the refugee situation as a volunteer? More than one answer possible.		
Literal question	By e-mail		
Interviewer's instructions	[Asked if v=1 and R8FRflykt_1=1 or R8FRflykt_2=1 or R8FRflykt_3=1 or R8FRflykt_4=1 or R8FRflykt_5=1.]		
Notes	På e-post (Hvordan fikk du vite om muligheten til å bidra som frivillig til flyktningssituasjonen?)		
Value	Label	Cases	Percentage
0		666	<div><div></div></div> 7.7%
1	By e-mail	41	<div><div></div></div> 0.5%
97	No answer	3	<div><div></div></div> 0.0%
98	Not asked	7902	<div><div></div></div> 91.8%
Sysmiss		1	
Warning: these figures indicate the number of cases found in the data file. They cannot be interpreted as summary statistics of the population of interest.			
# r8frflykt4_3: How did you find out about the possibility to contribute to the refugee situation as a volunteer: On Facebook			
Information	[Type= discrete] [Format=numeric] [Range= 1-1] [Missing=*]		
Statistics [NW/ W]	[Valid=8612 /-] [Invalid=1 /-]		
Pre-question	How did you find out about the possibility of making a contribution to the refugee situation as a volunteer? More than one answer possible.		
Literal question	On Facebook		
Interviewer's instructions	[Asked if v=1 and R8FRflykt_1=1 or R8FRflykt_2=1 or R8FRflykt_3=1 or R8FRflykt_4=1 or R8FRflykt_5=1.]		
Notes	På Facebook (Hvordan fikk du vite om muligheten til å bidra som frivillig til flyktningssituasjonen?)		
Value	Label	Cases	Percentage
0		545	<div><div></div></div> 6.3%
1	On Facebook	162	<div><div></div></div> 1.9%
97	No answer	3	<div><div></div></div> 0.0%
98	Not asked	7902	<div><div></div></div> 91.8%

r8frflykt4_3: How did you find out about the possibility to contribute to the refugee situation as a volunteer: On Facebook

Value	Label	Cases	Percentage
Sysmiss		1	

Warning: these figures indicate the number of cases found in the data file. They cannot be interpreted as summary statistics of the population of interest.

r8frflykt4_4: How did you find out about the possibility to contribute to the refugee situation as a volunteer: On other social media (e. g. Twitter)

Information	[Type= discrete] [Format=numeric] [Range= 1-1] [Missing=*]
Statistics [NW/ W]	[Valid=8612 /-] [Invalid=1 /-]
Pre-question	How did you find out about the possibility of making a contribution to the refugee situation as a volunteer? More than one answer possible.
Literal question	On other social media (e. g. Twitter)
Interviewer's instructions	[Asked if v=1 and R8FRflykt_1=1 or R8FRflykt_2=1 or R8FRflykt_3=1 or R8FRflykt_4=1 or R8FRflykt_5=1.]
Notes	På andre sosiale medier (f.eks. Twitter) (Hvordan fikk du vite om muligheten til å bidra som frivillig til flyktningsit

Value	Label	Cases	Percentage
0		689	8.0%
1	On other social media (e. g. Twitter)	18	0.2%
97	No answer	3	0.0%
98	Not asked	7902	91.8%
Sysmiss		1	

Warning: these figures indicate the number of cases found in the data file. They cannot be interpreted as summary statistics of the population of interest.

r8frflykt4_5: How did you find out about the possibility to contribute to the refugee situation as a volunteer: By SMS

Information	[Type= discrete] [Format=numeric] [Range= 1-1] [Missing=*]
Statistics [NW/ W]	[Valid=8612 /-] [Invalid=1 /-]
Pre-question	How did you find out about the possibility of making a contribution to the refugee situation as a volunteer? More than one answer possible.
Literal question	By SMS text
Interviewer's instructions	[Asked if v=1 and R8FRflykt_1=1 or R8FRflykt_2=1 or R8FRflykt_3=1 or R8FRflykt_4=1 or R8FRflykt_5=1.]
Notes	På SMS (Hvordan fikk du vite om muligheten til å bidra som frivillig til flyktningssituasjonen?)

Value	Label	Cases	Percentage
0		649	7.5%
1	By SMS text	58	0.7%
97	No answer	3	0.0%
98	Not asked	7902	91.8%
Sysmiss		1	

Warning: these figures indicate the number of cases found in the data file. They cannot be interpreted as summary statistics of the population of interest.

r8frflykt4_6: How did you find out about the possibility to contribute to the refugee situation as a volunteer: By telephone

Information	[Type= discrete] [Format=numeric] [Range= 1-1] [Missing=*]
Statistics [NW/ W]	[Valid=8612 /-] [Invalid=1 /-]
Pre-question	How did you find out about the possibility of making a contribution to the refugee situation as a volunteer? More than one answer possible.
Literal question	By telephone

# r8frflykt4_6: How did you find out about the possibility to contribute to the refugee situation as a volunteer: By telephone			
Interviewer's instructions	[Asked if v=1 and R8FRflykt_1=1 or R8FRflykt_2=1 or R8FRflykt_3=1 or R8FRflykt_4=1 or R8FRflykt_5=1.]		
Notes	I telefonsamtale (Hvordan fikk du vite om muligheten til å bidra som frivillig til flyktnings situasjonen?)		
Value	Label	Cases	Percentage
0		684	<div><div></div></div> 7.9%
1	By telephone	23	<div><div></div></div> 0.3%
97	No answer	3	<div><div></div></div> 0.0%
98	Not asked	7902	<div><div></div></div> 91.8%
Sysmiss		1	
Warning: these figures indicate the number of cases found in the data file. They cannot be interpreted as summary statistics of the population of interest.			
# r8frflykt4_7: How did you find out about the possibility to contribute to the refugee situation as a volunteer: By face-to-face contact			
Information	[Type= discrete] [Format=numeric] [Range= 1-1] [Missing=*]		
Statistics [NW/ W]	[Valid=8612 /-] [Invalid=1 /-]		
Pre-question	How did you find out about the possibility of making a contribution to the refugee situation as a volunteer? More than one answer possible.		
Literal question	By face-to-face contact		
Interviewer's instructions	[Asked if v=1 and R8FRflykt_1=1 or R8FRflykt_2=1 or R8FRflykt_3=1 or R8FRflykt_4=1 or R8FRflykt_5=1.]		
Notes	Gjennom ansikt til ansikt kontakt (Hvordan fikk du vite om muligheten til å bidra som frivillig til flyktnings situasjonen)		
Value	Label	Cases	Percentage
0		502	<div><div></div></div> 5.8%
1	By face-to-face contact	205	<div><div></div></div> 2.4%
97	No answer	3	<div><div></div></div> 0.0%
98	Not asked	7902	<div><div></div></div> 91.8%
Sysmiss		1	
Warning: these figures indicate the number of cases found in the data file. They cannot be interpreted as summary statistics of the population of interest.			
# r8frflykt4_8: How did you find out about the possibility to contribute to the refugee situation as a volunteer: Other places			
Information	[Type= discrete] [Format=numeric] [Range= 1-1] [Missing=*]		
Statistics [NW/ W]	[Valid=8612 /-] [Invalid=1 /-]		
Pre-question	How did you find out about the possibility of making a contribution to the refugee situation as a volunteer? More than one answer possible.		
Literal question	Other places, specify:		
Interviewer's instructions	[Asked if v=1 and R8FRflykt_1=1 or R8FRflykt_2=1 or R8FRflykt_3=1 or R8FRflykt_4=1 or R8FRflykt_5=1.]		
Notes	Andre steder, spesifiser: (Hvordan fikk du vite om muligheten til å bidra som frivillig til flyktnings situasjonen?)		
Value	Label	Cases	Percentage
0		653	<div><div></div></div> 7.6%
1	Other places, specify:	54	<div><div></div></div> 0.6%
97	No answer	3	<div><div></div></div> 0.0%
98	Not asked	7902	<div><div></div></div> 91.8%
Sysmiss		1	
Warning: these figures indicate the number of cases found in the data file. They cannot be interpreted as summary statistics of the population of interest.			

r8frflykt4_8_other: How did you find out about the possibility to contribute to the refugee situation as a volunteer: Other places [anonymized]

Information	[Type= discrete] [Format=character] [Missing=*]
Statistics [NW/ W]	[Valid=0 /-]
Pre-question	How did you find out about the possibility of making a contribution to the refugee situation as a volunteer? More than one answer possible.
Literal question	Other places, specify:
Interviewer's instructions	[Asked if v=1 and R8FRflykt_1=1 or R8FRflykt_2=1 or R8FRflykt_3=1 or R8FRflykt_4=1 or R8FRflykt_5=1.] [Data withheld for the sake of anonymity]
Notes	Andre steder, spesifiser: (Hvordan fikk du vite om muligheten til å bidra som frivillig til flyktningssituasjonen?)

r8frfb: How often do you use Facebook?

Information	[Type= discrete] [Format=numeric] [Range= 1-6] [Missing=*]
Statistics [NW/ W]	[Valid=8612 /-] [Invalid=1 /-]
Literal question	How often do you use Facebook?
Interviewer's instructions	[Asked if v=1.]

Value	Label	Cases	Percentage
1	Every day	1313	15.2%
2	Weekly	285	3.3%
3	A few times a month	84	1.0%
4	Less frequently	61	0.7%
5	Never	152	1.8%
6	I do not have a profile on Facebook	308	3.6%
97	No answer	23	0.3%
98	Not asked	6386	74.2%
Sysmiss		1	

Warning: these figures indicate the number of cases found in the data file. They cannot be interpreted as summary statistics of the population of interest.

r8frfb_2: Your Facebook network consists mainly of people who

Information	[Type= discrete] [Format=numeric] [Range= 1-3] [Missing=*]
Statistics [NW/ W]	[Valid=8612 /-] [Invalid=1 /-]
Literal question	Does your Facebook network consist mainly of people who...
Interviewer's instructions	[Asked if v=1 and R8FRfb<5.]

Value	Label	Cases	Percentage
1	Have the same political views as myself	96	1.1%
2	Have different political views than myself	114	1.3%
3	Have political views that are both similar and dissimilar to my own	1466	17.0%
97	No answer	67	0.8%
98	Not asked	6869	79.8%
Sysmiss		1	

Warning: these figures indicate the number of cases found in the data file. They cannot be interpreted as summary statistics of the population of interest.

r8frfb_3: Amount of political content you see on Facebook

Information	[Type= discrete] [Format=numeric] [Range= 1-5] [Missing=*]
Statistics [NW/ W]	[Valid=8612 /-] [Invalid=1 /-]
Literal question	How much of the content you see on Facebook is connected to politics?

r8frfb_3: Amount of political content you see on Facebook

Interviewer's instructions [Asked if v=1 and R8FRfb<5.]

Value	Label	Cases	Percentage
1	Very much	50	<div></div> 0.6%
2	Quite a bit	256	<div></div> 3.0%
3	Some	739	<div></div> 8.6%
4	Little	407	<div></div> 4.7%
5	Very little	259	<div></div> 3.0%
97	No answer	32	<div></div> 0.4%
98	Not asked	6869	<div></div> 79.8%
Sysmiss		1	

Warning: these figures indicate the number of cases found in the data file. They cannot be interpreted as summary statistics of the population of interest.

# r8frfb_4: Likes being exposed to political viewpoints/content on Facebook			
Information	[Type= discrete] [Format=numeric] [Range= 1-5] [Missing=*]		
Statistics [NW/ W]	[Valid=8612 /-] [Invalid=1 /-]		
Literal question	How much do you like being exposed to political viewpoints and content on Facebook?		
Interviewer's instructions	[Asked if v=1 and R8FRfb<5.]		
Value	Label	Cases	Percentage
1	Very much	36	0.4%
2	A lot	280	3.3%
3	Neither like or dislike it	719	8.3%
4	Somewhat	413	4.8%
5	To a very small extent	252	2.9%
97	No answer	43	0.5%
98	Not asked	6869	79.8%
Sysmiss		1	
Warning: these figures indicate the number of cases found in the data file. They cannot be interpreted as summary statistics of the population of interest.			
# r8frfb_5: How often do you disagree with political viewpoints/content you see on Facebook?			
Information	[Type= discrete] [Format=numeric] [Range= 1-5] [Missing=*]		
Statistics [NW/ W]	[Valid=8612 /-] [Invalid=1 /-]		
Literal question	How often do you disagree with political viewpoints and content that you see on Facebook?		
Interviewer's instructions	[Asked if v=1 and R8FRfb<5.]		
Value	Label	Cases	Percentage
1	Very often	102	1.2%
2	Often	488	5.7%
3	Sometimes	896	10.4%
4	Rarely	154	1.8%
5	Never	35	0.4%
97	No answer	68	0.8%
98	Not asked	6869	79.8%
Sysmiss		1	
Warning: these figures indicate the number of cases found in the data file. They cannot be interpreted as summary statistics of the population of interest.			
# r8frfb_6: Are discussions about politics on Facebook more/less conflict-ridden than similar discussions elsewhere?			
Information	[Type= discrete] [Format=numeric] [Range= 1-3] [Missing=*]		
Statistics [NW/ W]	[Valid=8612 /-] [Invalid=1 /-]		
Literal question	Do you see discussions about society and politics on Facebook as more, similarly or less conflict-ridden than similar discussions elsewhere?		
Post-question	For example, television, newspapers, elsewhere on the internet		
Interviewer's instructions	[Asked if v=1 and R8FRfb<5.]		
Notes	Opplever du diskusjoner om samfunn og politikk på Facebook som mer, like mye eller mindre konfliktylte enn lignende dis		
Value	Label	Cases	Percentage
1	More	648	7.5%
2	Similarly	680	7.9%
3	Less	317	3.7%
97	No answer	98	1.1%
98	Not asked	6869	79.8%

# r8frfb_6: Are discussions about politics on Facebook more/less conflict-ridden than similar discussions elsewhere?			
Value	Label	Cases	Percentage
Sysmiss		1	
Warning: these figures indicate the number of cases found in the data file. They cannot be interpreted as summary statistics of the population of interest.			
# r8frfb_7: To what extent do you follow Facebook groups you mostly disagree with politically?			
Information	[Type= discrete] [Format=numeric] [Range= 1-5] [Missing=*]		
Statistics [NW/ W]	[Valid=8612 /-] [Invalid=1 /-]		
Literal question	To what extent do you follow Facebook pages/groups that you mostly disagree with politically?		
Interviewer's instructions	[Asked if v=1 and R8FRfb<5.]		
Notes	I hvor stor grad følger du facebook-sider/grupper som du stort sett er politisk uenig med?		
Value	Label	Cases	Percentage
1	To a very great extent	11	0.1%
2	To a great extent	39	0.5%
3	To some extent	259	3.0%
4	To a small extent	589	6.8%
5	Not at all	797	9.3%
97	No answer	48	0.6%
98	Not asked	6869	79.8%
Sysmiss		1	
Warning: these figures indicate the number of cases found in the data file. They cannot be interpreted as summary statistics of the population of interest.			
# r8frfb_8: How often changed technical settings in order to see less posts/block/remove people on Facebook because of political disagreement?			
Information	[Type= discrete] [Format=numeric] [Range= 1-5] [Missing=*]		
Statistics [NW/ W]	[Valid=8612 /-] [Invalid=1 /-]		
Literal question	How often have you changed the technical settings in order to see less posts, block or remove people from your friend list on Facebook because they post political content that you disagree with?		
Interviewer's instructions	[Asked if v=1 and R8FRfb<5.]		
Notes	Hvor ofte har du endret tekniske innstillinger for å se færre innlegg, blokkere eller fjerne personer fra din vennelist		
Value	Label	Cases	Percentage
1	Very often	30	0.3%
2	Often	70	0.8%
3	Sometimes	355	4.1%
4	Rarely	467	5.4%
5	Never	781	9.1%
97	No answer	40	0.5%
98	Not asked	6869	79.8%
Sysmiss		1	
Warning: these figures indicate the number of cases found in the data file. They cannot be interpreted as summary statistics of the population of interest.			
# r8frfbeks_ran: [Randomizes if v=1. Randomly chosen text that is appended to R8FRbeks.]			
Information	[Type= discrete] [Format=numeric] [Range= 1-5] [Missing=*]		
Statistics [NW/ W]	[Valid=1740 /-] [Invalid=6873 /-]		
Interviewer's instructions	[Randomizes if v=1. Randomly chosen text that is appended to R8FRbeks.]		
Value	Label	Cases	Percentage
1	NRK	355	20.4%

# r8frfbeks_ran: [Randomizes if v=1. Randomly chosen text that is appended to R8FRfbeks.]				
Value	Label	Cases	Percentage	
2	VG	348	<div></div>	20.0%
3	TV2	354	<div></div>	20.3%
4	Dagbladet	357	<div></div>	20.5%
5	norske medier	326	<div></div>	18.7%
Sysmiss		6873		
Warning: these figures indicate the number of cases found in the data file. They cannot be interpreted as summary statistics of the population of interest.				
# r8frfbeks: Degree of trust in facts on Facebook posted by media institution				
Information	[Type= discrete] [Format=numeric] [Range= 1-12] [Missing=*]			
Statistics [NW/ W]	[Valid=8612 /-] [Invalid=1 /-]			
Literal question	Generally thinking, how much trust do you have in the facts you see on Facebook that are posted by [R8FRfbeks_ran]?			
Interviewer's instructions	[Asked if v=1 and R8FRfb<5.]			
Notes	Hvis du tenker generelt, hvor stor tillit har du til fakta du ser på Facebook som blir postet av ^f('R8FRfbeks_ran')^?			
Value	Label	Cases	Percentage	
1	0 - No confidence	69	<div></div>	0.8%
2	1	36	<div></div>	0.4%
3	2	117	<div></div>	1.4%
4	3	158	<div></div>	1.8%
5	4	126	<div></div>	1.5%
6	5	275	<div></div>	3.2%
7	6	177	<div></div>	2.1%
8	7	213	<div></div>	2.5%
9	8	179	<div></div>	2.1%
10	9	66	<div></div>	0.8%
11	10 - Complete trust	31	<div></div>	0.4%
12	Not applicable	278	<div></div>	3.2%
97	No answer	18	<div></div>	0.2%
98	Not asked	6869	<div></div>	79.8%
Sysmiss		1		
Warning: these figures indicate the number of cases found in the data file. They cannot be interpreted as summary statistics of the population of interest.				
# r8pad10_ran: [Randomizes if v=1. Randomly chooses between R8PAD10_BN, R8PAD10_JN, R8PAD10_BA and R8PAD10_JA.]				
Information	[Type= discrete] [Format=numeric] [Range= 1-4] [Missing=*]			
Statistics [NW/ W]	[Valid=2208 /-] [Invalid=6405 /-]			
Interviewer's instructions	[Randomizes if v=1. Randomly chooses between R8PAD10_BN, R8PAD10_JN, R8PAD10_BA and R8PAD10_JA.]			
Notes	Tilfeldig om respondenten får R8PAD10_BN, R8PAD10_JN, R8PAD10_BA eller R8PAD10_JA.			
Value	Label	Cases	Percentage	
1	Asked R8PAD10_BN	547	<div></div>	24.8%
2	Asked R8PAD10_JN	537	<div></div>	24.3%
3	Asked R8PAD10_BA	574	<div></div>	26.0%
4	Asked R8PAD10_JA	550	<div></div>	24.9%
Sysmiss		6405		
Warning: these figures indicate the number of cases found in the data file. They cannot be interpreted as summary statistics of the population of interest.				

# r8pad10_bn_1: Evaluate choice, distribution of NOK 2000: Give NOK 0			
Information	[Type= discrete] [Format=numeric] [Range= 1-4] [Missing=*]		
Statistics [NW/ W]	[Valid=8612 /-] [Invalid=1 /-]		
Pre-question	<p>You should now evaluate the choices a "person A" is faced with in a hypothetical situation. Four participants in the Citizen Panel are randomly selected and will receive NOK 500 if they have evaluated one of the choices by person A similarly to the majority of the participants in this experiment.</p> <p>The hypothetical situation is as follows:</p> <p>"Person A is randomly selected to receive NOK 2,000. Person A can give their money away to another randomly selected person B. Person A can choose between giving nothing (NOK 0) to B, NOK 500, NOK 1,000, NOK 1,500 or everything (NOK 2,000)".</p> <p>The table below shows the various choices person A can make themselves. Please indicate how socially acceptable you think each of the five actions are. By socially acceptable it is meant "to be in accordance with moral or appropriate social behaviour".</p>		
Literal question	Give nothing to participant B (NOK 2000 to A, NOK 0 to B)		
Interviewer's instructions	[Asked if v=1 and R8PAD10_ran=1.]		
Notes	Gi ingenting til deltaker B (2000 kroner til A, 0 kroner til B) (Du skal nå evaluere valgene en «person A» stilles ove		
Value	Label	Cases	Percentage
1	Very socially unacceptable	166	1.9%
2	Somewhat socially unacceptable	131	1.5%
3	Somewhat socially acceptable	95	1.1%
4	Very socially acceptable	68	0.8%
97	No answer	87	1.0%
98	Not asked	8065	93.6%
Sysmiss		1	
Warning: these figures indicate the number of cases found in the data file. They cannot be interpreted as summary statistics of the population of interest.			
# r8pad10_bn_2: Evaluate choice, distribution of NOK 2000: Give NOK 500			
Information	[Type= discrete] [Format=numeric] [Range= 1-4] [Missing=*]		
Statistics [NW/ W]	[Valid=8612 /-] [Invalid=1 /-]		
Pre-question	<p>You should now evaluate the choices a "person A" is faced with in a hypothetical situation. Four participants in the Citizen Panel are randomly selected and will receive NOK 500 if they have evaluated one of the choices by person A similarly to the majority of the participants in this experiment.</p> <p>The hypothetical situation is as follows:</p> <p>"Person A is randomly selected to receive NOK 2,000. Person A can give their money away to another randomly selected person B. Person A can choose between giving nothing (NOK 0) to B, NOK 500, NOK 1,000, NOK 1,500 or everything (NOK 2,000)".</p> <p>The table below shows the various choices person A can make themselves. Please indicate how socially acceptable you think each of the five actions are. By socially acceptable it is meant "to be in accordance with moral or appropriate social behaviour".</p>		
Literal question	Give NOK 500 to participant B (NOK 1,500 to A, NOK 500 to B)		
Interviewer's instructions	[Asked if v=1 and R8PAD10_ran=1.]		
Notes	Gi 500 kroner til deltaker B (1500 kroner til A, 500 kroner til B) (Du skal nå evaluere valgene en «person A» stilles		
Value	Label	Cases	Percentage
1	Very socially unacceptable	30	0.3%
2	Somewhat socially unacceptable	121	1.4%
3	Somewhat socially acceptable	201	2.3%
4	Very socially acceptable	105	1.2%
97	No answer	90	1.0%
98	Not asked	8065	93.6%
Sysmiss		1	
Warning: these figures indicate the number of cases found in the data file. They cannot be interpreted as summary statistics of the population of interest.			

# r8pad10_bn_3: Evaluate choice, distribution of NOK 2000: Give NOK 1000			
Information	[Type= discrete] [Format=numeric] [Range= 1-4] [Missing=*]		
Statistics [NW/ W]	[Valid=8612 /-] [Invalid=1 /-]		
Pre-question	<p>You should now evaluate the choices a "person A" is faced with in a hypothetical situation. Four participants in the Citizen Panel are randomly selected and will receive NOK 500 if they have evaluated one of the choices by person A similarly to the majority of the participants in this experiment.</p> <p>The hypothetical situation is as follows:</p> <p>"Person A is randomly selected to receive NOK 2,000. Person A can give their money away to another randomly selected person B. Person A can choose between giving nothing (NOK 0) to B, NOK 500, NOK 1,000, NOK 1,500 or everything (NOK 2,000)".</p> <p>The table below shows the various choices person A can make themselves. Please indicate how socially acceptable you think each of the five actions are. By socially acceptable it is meant "to be in accordance with moral or appropriate social behaviour".</p>		
Literal question	Give NOK 1,000 to participant B (NOK 1,000 to A, NOK 1,000 to B)		
Interviewer's instructions	[Asked if v=1 and R8PAD10_ran=1.]		
Notes	Gi 1000 kroner til deltaker B (1000 kroner til A, 1000 kroner til B) (Du skal nå evaluere valgene en «person A» stille		
Value	Label	Cases	Percentage
1	Very socially unacceptable	20	0.2%
2	Somewhat socially unacceptable	21	0.2%
3	Somewhat socially acceptable	99	1.1%
4	Very socially acceptable	339	3.9%
97	No answer	68	0.8%
98	Not asked	8065	93.6%
Sysmiss		1	
Warning: these figures indicate the number of cases found in the data file. They cannot be interpreted as summary statistics of the population of interest.			
# r8pad10_bn_4: Evaluate choice, distribution of NOK 2000: Give NOK 1500			
Information	[Type= discrete] [Format=numeric] [Range= 1-4] [Missing=*]		
Statistics [NW/ W]	[Valid=8612 /-] [Invalid=1 /-]		
Pre-question	<p>You should now evaluate the choices a "person A" is faced with in a hypothetical situation. Four participants in the Citizen Panel are randomly selected and will receive NOK 500 if they have evaluated one of the choices by person A similarly to the majority of the participants in this experiment.</p> <p>The hypothetical situation is as follows:</p> <p>"Person A is randomly selected to receive NOK 2,000. Person A can give their money away to another randomly selected person B. Person A can choose between giving nothing (NOK 0) to B, NOK 500, NOK 1,000, NOK 1,500 or everything (NOK 2,000)".</p> <p>The table below shows the various choices person A can make themselves. Please indicate how socially acceptable you think each of the five actions are. By socially acceptable it is meant "to be in accordance with moral or appropriate social behaviour".</p>		
Literal question	Give NOK 1,500 to participant B (NOK 500 to A, NOK 1,500 to B)		
Interviewer's instructions	[Asked if v=1 and R8PAD10_ran=1.]		
Notes	Gi 1500 kroner til deltaker B (500 kroner til A, 1500 kroner til B) (Du skal nå evaluere valgene en «person A» stilles		
Value	Label	Cases	Percentage
1	Very socially unacceptable	42	0.5%
2	Somewhat socially unacceptable	111	1.3%
3	Somewhat socially acceptable	138	1.6%
4	Very socially acceptable	157	1.8%
97	No answer	99	1.1%
98	Not asked	8065	93.6%
Sysmiss		1	
Warning: these figures indicate the number of cases found in the data file. They cannot be interpreted as summary statistics of the population of interest.			

# r8pad10_bn_5: Evaluate choice, distribution of NOK 2000: Give NOK 2000			
Information	[Type= discrete] [Format=numeric] [Range= 1-4] [Missing=*]		
Statistics [NW/ W]	[Valid=8612 /-] [Invalid=1 /-]		
Pre-question	<p>You should now evaluate the choices a "person A" is faced with in a hypothetical situation. Four participants in the Citizen Panel are randomly selected and will receive NOK 500 if they have evaluated one of the choices by person A similarly to the majority of the participants in this experiment.</p> <p>The hypothetical situation is as follows:</p> <p>"Person A is randomly selected to receive NOK 2,000. Person A can give their money away to another randomly selected person B. Person A can choose between giving nothing (NOK 0) to B, NOK 500, NOK 1,000, NOK 1,500 or everything (NOK 2,000)".</p> <p>The table below shows the various choices person A can make themselves. Please indicate how socially acceptable you think each of the five actions are. By socially acceptable it is meant "to be in accordance with moral or appropriate social behaviour".</p>		
Literal question	Give everything to participant B (NOK 0 to A, NOK 2,000 to B)		
Interviewer's instructions	[Asked if v=1 and R8PAD10_ran=1.]		
Notes	Gi alt til deltaker B (0 kroner til A, 2000 kroner til B) (Du skal nå evaluere valgene en «person A» stilles overfor i		
Value	Label	Cases	Percentage
1	Very socially unacceptable	108	1.3%
2	Somewhat socially unacceptable	89	1.0%
3	Somewhat socially acceptable	91	1.1%
4	Very socially acceptable	162	1.9%
97	No answer	97	1.1%
98	Not asked	8065	93.6%
Sysmiss		1	
Warning: these figures indicate the number of cases found in the data file. They cannot be interpreted as summary statistics of the population of interest.			
# r8pad10_jn_1: Evaluate choice, distribution of NOK 2000: Take NOK 0			
Information	[Type= discrete] [Format=numeric] [Range= 1-4] [Missing=*]		
Statistics [NW/ W]	[Valid=8612 /-] [Invalid=1 /-]		
Pre-question	<p>You should now evaluate the choices a "person B" is faced with in a hypothetical situation. Four participants in the Citizen Panel are randomly selected and will receive NOK 500 if they have evaluated one of the choices by person B similarly to the majority of the participants in this experiment.</p> <p>The hypothetical situation is as follows:</p> <p>"Person A is randomly selected to receive NOK 2,000. Person B is randomly selected to take some of the money for person A. Person B can choose between taking nothing (NOK 0) from person A, NOK 500, NOK 1,000, NOK 1,500 or everything (NOK 2,000)".</p> <p>The table below shows the various options person B can make themselves. Please indicate how socially acceptable you think each of the five actions are. By socially acceptable it is meant "to be in accordance with moral or appropriate social behaviour".</p>		
Literal question	Take nothing from participant A (NOK 2,000 to A, NOK 0 to B)		
Interviewer's instructions	[Asked if v=1 and R8PAD10_ran=2.]		
Notes	Ta ingenting fra deltaker A (2000 kroner til A, 0 kroner til B) (Du skal nå evaluere valgene en «person B» stilles ove		
Value	Label	Cases	Percentage
1	Very socially unacceptable	64	0.7%
2	Somewhat socially unacceptable	24	0.3%
3	Somewhat socially acceptable	60	0.7%
4	Very socially acceptable	323	3.8%
97	No answer	66	0.8%
98	Not asked	8075	93.8%
Sysmiss		1	
Warning: these figures indicate the number of cases found in the data file. They cannot be interpreted as summary statistics of the population of interest.			

# r8pad10_jn_2: Evaluate choice, distribution of NOK 2000: Take NOK 500			
Information	[Type= discrete] [Format=numeric] [Range= 1-4] [Missing=*]		
Statistics [NW/ W]	[Valid=8612 /-] [Invalid=1 /-]		
Pre-question	<p>You should now evaluate the choices a "person B" is faced with in a hypothetical situation. Four participants in the Citizen Panel are randomly selected and will receive NOK 500 if they have evaluated one of the choices by person B similarly to the majority of the participants in this experiment.</p> <p>The hypothetical situation is as follows:</p> <p>"Person A is randomly selected to receive NOK 2,000. Person B is randomly selected to take some of the money for person A. Person B can choose between taking nothing (NOK 0) from person A, NOK 500, NOK 1,000, NOK 1,500 or everything (NOK 2,000)".</p> <p>The table below shows the various options person B can make themselves. Please indicate how socially acceptable you think each of the five actions are. By socially acceptable it is meant "to be in accordance with moral or appropriate social behaviour".</p>		
Literal question	Take NOK 500 from participant A (NOK 1,500 to A, NOK 500 to B)		
Interviewer's instructions	[Asked if v=1 and R8PAD10_ran=2.]		
Notes	Ta 500 kroner fra deltaker A (1500 kroner til A, 500 kroner til B) (Du skal nå evaluere valgene en «person B» stilles		
Value	Label	Cases	Percentage
1	Very socially unacceptable	113	1.3%
2	Somewhat socially unacceptable	76	0.9%
3	Somewhat socially acceptable	163	1.9%
4	Very socially acceptable	105	1.2%
97	No answer	80	0.9%
98	Not asked	8075	93.8%
Sysmiss		1	
Warning: these figures indicate the number of cases found in the data file. They cannot be interpreted as summary statistics of the population of interest.			
# r8pad10_jn_3: Evaluate choice, distribution of NOK 2000: Take NOK 1000			
Information	[Type= discrete] [Format=numeric] [Range= 1-4] [Missing=*]		
Statistics [NW/ W]	[Valid=8612 /-] [Invalid=1 /-]		
Pre-question	<p>You should now evaluate the choices a "person B" is faced with in a hypothetical situation. Four participants in the Citizen Panel are randomly selected and will receive NOK 500 if they have evaluated one of the choices by person B similarly to the majority of the participants in this experiment.</p> <p>The hypothetical situation is as follows:</p> <p>"Person A is randomly selected to receive NOK 2,000. Person B is randomly selected to take some of the money for person A. Person B can choose between taking nothing (NOK 0) from person A, NOK 500, NOK 1,000, NOK 1,500 or everything (NOK 2,000)".</p> <p>The table below shows the various options person B can make themselves. Please indicate how socially acceptable you think each of the five actions are. By socially acceptable it is meant "to be in accordance with moral or appropriate social behaviour".</p>		
Literal question	Take NOK 1,000 from participant A (NOK 1,000 to A, NOK 1,000 to B)		
Interviewer's instructions	[Asked if v=1 and R8PAD10_ran=2.]		
Notes	Ta 1000 kroner fra deltaker A (1000 kroner til A, 1000 kroner til B) (Du skal nå evaluere valgene en «person B» stille		
Value	Label	Cases	Percentage
1	Very socially unacceptable	133	1.5%
2	Somewhat socially unacceptable	75	0.9%
3	Somewhat socially acceptable	120	1.4%
4	Very socially acceptable	135	1.6%
97	No answer	74	0.9%
98	Not asked	8075	93.8%
Sysmiss		1	
Warning: these figures indicate the number of cases found in the data file. They cannot be interpreted as summary statistics of the population of interest.			

# r8pad10_jn_4: Evaluate choice, distribution of NOK 2000: Take NOK 1500			
Information	[Type= discrete] [Format=numeric] [Range= 1-4] [Missing=*]		
Statistics [NW/ W]	[Valid=8612 /-] [Invalid=1 /-]		
Pre-question	<p>You should now evaluate the choices a "person B" is faced with in a hypothetical situation. Four participants in the Citizen Panel are randomly selected and will receive NOK 500 if they have evaluated one of the choices by person B similarly to the majority of the participants in this experiment.</p> <p>The hypothetical situation is as follows:</p> <p>"Person A is randomly selected to receive NOK 2,000. Person B is randomly selected to take some of the money for person A. Person B can choose between taking nothing (NOK 0) from person A, NOK 500, NOK 1,000, NOK 1,500 or everything (NOK 2,000)".</p> <p>The table below shows the various options person B can make themselves. Please indicate how socially acceptable you think each of the five actions are. By socially acceptable it is meant "to be in accordance with moral or appropriate social behaviour".</p>		
Literal question	NOK 1,500 from participant A (NOK 500 to A, NOK 1,500 to B)		
Interviewer's instructions	[Asked if v=1 and R8PAD10_ran=2.]		
Notes	Ta 1500 kroner fra deltaker A (500 kroner til A, 1500 kroner til B) (Du skal nå evaluere valgene en «person B» stilles		
Value	Label	Cases	Percentage
1	Very socially unacceptable	292	3.4%
2	Somewhat socially unacceptable	121	1.4%
3	Somewhat socially acceptable	23	0.3%
4	Very socially acceptable	16	0.2%
97	No answer	85	1.0%
98	Not asked	8075	93.8%
Sysmiss		1	
Warning: these figures indicate the number of cases found in the data file. They cannot be interpreted as summary statistics of the population of interest.			
# r8pad10_jn_5: Evaluate choice, distribution of NOK 2000: Take NOK 2000			
Information	[Type= discrete] [Format=numeric] [Range= 1-4] [Missing=*]		
Statistics [NW/ W]	[Valid=8612 /-] [Invalid=1 /-]		
Pre-question	<p>You should now evaluate the choices a "person B" is faced with in a hypothetical situation. Four participants in the Citizen Panel are randomly selected and will receive NOK 500 if they have evaluated one of the choices by person B similarly to the majority of the participants in this experiment.</p> <p>The hypothetical situation is as follows:</p> <p>"Person A is randomly selected to receive NOK 2,000. Person B is randomly selected to take some of the money for person A. Person B can choose between taking nothing (NOK 0) from person A, NOK 500, NOK 1,000, NOK 1,500 or everything (NOK 2,000)".</p> <p>The table below shows the various options person B can make themselves. Please indicate how socially acceptable you think each of the five actions are. By socially acceptable it is meant "to be in accordance with moral or appropriate social behaviour".</p>		
Literal question	Take everything from participant A (NOK 0 to A, NOK 2,000 to B)		
Interviewer's instructions	[Asked if v=1 and R8PAD10_ran=2.]		
Notes	Ta alt fra deltaker A (0 kroner til A, 2000 kroner til B) (Du skal nå evaluere valgene en «person B» stilles overfor i		
Value	Label	Cases	Percentage
1	Very socially unacceptable	406	4.7%
2	Somewhat socially unacceptable	20	0.2%
3	Somewhat socially acceptable	7	0.1%
4	Very socially acceptable	21	0.2%
97	No answer	83	1.0%
98	Not asked	8075	93.8%
Sysmiss		1	
Warning: these figures indicate the number of cases found in the data file. They cannot be interpreted as summary statistics of the population of interest.			

# r8pad10_ba: Distribution of NOK 2000: I choose to give...			
Information	[Type= discrete] [Format=numeric] [Range= 1-5] [Missing=*]		
Statistics [NW/ W]	[Valid=8612 /-] [Invalid=1 /-]		
Pre-question	<p>Participant A in the Citizen Panel randomly selected to receive NOK 2,000. Participant A can give their money to another randomly selected participant, participant B. If you are randomly selected to be a participant A, you need to choose whether, and if so how much, to give to participant B. What you give, is kept by participant B.</p> <p>You can choose between giving nothing (NOK 0) to the second participant, NOK 500, NOK 1,000, NOK 1,500 or everything (NOK 2,000).</p>		
Literal question	I choose to give...		
Interviewer's instructions	[Asked if v=1 and R8PAD10_ran=3.]		
Notes	Deltaker A i Medborgerpanelet trekkes ut til å motta 2000 kroner. Deltaker A kan gi av pengene sine til en annen uttrukket		
Value	Label	Cases	Percentage
1	Nothing (NOK 2,000 to you, NOK 0 to participant B)	166	1.9%
2	NOK 500 (NOK 1,500 to you, NOK 500 to participant B)	93	1.1%
3	NOK 1,000 (NOK 1,000 to you, NOK 1,000 to participant B)	267	3.1%
4	NOK 1,500 (NOK 500 to you, NOK 1,500 allocated to participant B)	5	0.1%
5	Everything (NOK 0 to you, NOK 2,000 to participant B)	22	0.3%
97	No answer	21	0.2%
98	Not asked	8038	93.3%
Sysmiss		1	
Warning: these figures indicate the number of cases found in the data file. They cannot be interpreted as summary statistics of the population of interest.			
# r8pad10_ja: Distribution of NOK 2000: I choose to take...			
Information	[Type= discrete] [Format=numeric] [Range= 1-5] [Missing=*]		
Statistics [NW/ W]	[Valid=8612 /-] [Invalid=1 /-]		
Pre-question	<p>Participant A in the Citizen Panel is randomly selected to receive NOK 2,000. Someone else, participant B, is randomly selected to take some of the money from participant A. If you are randomly selected to be a participant B you must choose whether, and if so how much, you should take from participant A. What you do not take is kept by participant A.</p> <p>You can choose between taking nothing (NOK 0) from the second participant, NOK 500, NOK 1,000, NOK 1,500 or everything (NOK 2,000).</p>		
Literal question	I choose to take...		
Interviewer's instructions	[Asked if v=1 and R8PAD10_ran=4.]		
Notes	Deltaker A i Medborgerpanelet trekkes ut til å motta 2000 kroner. En annen, deltaker B, trekkes ut til å kunne ta av pe		
Value	Label	Cases	Percentage
1	Nothing (NOK 0 to you, NOK 2,000 to participant A)	227	2.6%
2	NOK 500 (NOK 500 to you, NOK 1,500 to participant A)	40	0.5%
3	NOK 1,000 (NOK 1,000 to you, NOK 1000 Participant A)	250	2.9%
4	NOK 1,500 (NOK 1,500 to you, NOK 500 to participant A)	4	0.0%
5	Everything (NOK 2,000 to you, NOK 0 to participant A)	22	0.3%
97	No answer	7	0.1%
98	Not asked	8062	93.6%
Sysmiss		1	
Warning: these figures indicate the number of cases found in the data file. They cannot be interpreted as summary statistics of the population of interest.			
# r8pad1_1: Government most likely after this year's parliamentary election: The Christian Democrats			
Information	[Type= discrete] [Format=numeric] [Range= 1-1] [Missing=*]		
Statistics [NW/ W]	[Valid=8612 /-] [Invalid=1 /-]		

# r8pad1_1: Government most likely after this year's parliamentary election: The Christian Democrats			
Pre-question	Which government is in your opinion the most likely after this year's parliamentary elections? Select one or more parties from the list.		
Literal question	The Christian Democrats		
Interviewer's instructions	[Asked if v=2.]		
Notes	Kristelig Folkeparti (Hvilken regjering er etter din mening den mest sannsynlige etter årets stortingsvalg?)		
Value	Label	Cases	Percentage
0		1726	<div><div></div></div> 20.0%
1	The Christian Democrats	405	<div><div></div></div> 4.7%
97	No answer	2	<div><div></div></div> 0.0%
98	Not asked	6479	<div><div></div></div> 75.2%
Sysmiss		1	
Warning: these figures indicate the number of cases found in the data file. They cannot be interpreted as summary statistics of the population of interest.			
# r8pad1_2: Government most likely after this year's parliamentary election: The Conservative Party			
Information	[Type= discrete] [Format=numeric] [Range= 1-1] [Missing=*]		
Statistics [NW/ W]	[Valid=8612 /-] [Invalid=1 /-]		
Pre-question	Which government is in your opinion the most likely after this year's parliamentary elections? Select one or more parties from the list.		
Literal question	The Conservative Party		
Interviewer's instructions	[Asked if v=2.]		
Notes	Høyre (Hvilken regjering er etter din mening den mest sannsynlige etter årets stortingsvalg?)		
Value	Label	Cases	Percentage
0		1377	<div><div></div></div> 16.0%
1	The Conservative Party	754	<div><div></div></div> 8.8%
97	No answer	2	<div><div></div></div> 0.0%
98	Not asked	6479	<div><div></div></div> 75.2%
Sysmiss		1	
Warning: these figures indicate the number of cases found in the data file. They cannot be interpreted as summary statistics of the population of interest.			
# r8pad1_3: Government most likely after this year's parliamentary election: The Progress Party			
Information	[Type= discrete] [Format=numeric] [Range= 1-1] [Missing=*]		
Statistics [NW/ W]	[Valid=8612 /-] [Invalid=1 /-]		
Pre-question	Which government is in your opinion the most likely after this year's parliamentary elections? Select one or more parties from the list.		
Literal question	The Progress Party		
Interviewer's instructions	[Asked if v=2.]		
Notes	Fremskrittspartiet (Hvilken regjering er etter din mening den mest sannsynlige etter årets stortingsvalg?)		
Value	Label	Cases	Percentage
0		1685	<div><div></div></div> 19.6%
1	The Progress Party	446	<div><div></div></div> 5.2%
97	No answer	2	<div><div></div></div> 0.0%
98	Not asked	6479	<div><div></div></div> 75.2%
Sysmiss		1	
Warning: these figures indicate the number of cases found in the data file. They cannot be interpreted as summary statistics of the population of interest.			

# r8pad1_4: Government most likely after this year's parliamentary election: The Liberal Party			
Information	[Type= discrete] [Format=numeric] [Range= 1-1] [Missing=*]		
Statistics [NW/ W]	[Valid=8612 /-] [Invalid=1 /-]		
Pre-question	Which government is in your opinion the most likely after this year's parliamentary elections? Select one or more parties from the list.		
Literal question	The Liberal Party		
Interviewer's instructions	[Asked if v=2.]		
Notes	Venstre (Hvilken regjering er etter din mening den mest sannsynlige etter årets stortingsvalg?)		
Value	Label	Cases	Percentage
0		1886	<div><div></div></div> 21.9%
1	The Liberal Party	245	<div><div></div></div> 2.8%
97	No answer	2	0.0%
98	Not asked	6479	<div><div></div></div> 75.2%
Sysmiss		1	
Warning: these figures indicate the number of cases found in the data file. They cannot be interpreted as summary statistics of the population of interest.			
# r8pad1_5: Government most likely after this year's parliamentary election: The Socialist Left Party			
Information	[Type= discrete] [Format=numeric] [Range= 1-1] [Missing=*]		
Statistics [NW/ W]	[Valid=8612 /-] [Invalid=1 /-]		
Pre-question	Which government is in your opinion the most likely after this year's parliamentary elections? Select one or more parties from the list.		
Literal question	The Socialist Left Party		
Interviewer's instructions	[Asked if v=2.]		
Notes	Sosialistisk Venstreparti (Hvilken regjering er etter din mening den mest sannsynlige etter årets stortingsvalg?)		
Value	Label	Cases	Percentage
0		1775	<div><div></div></div> 20.6%
1	The Socialist Left Party	356	<div><div></div></div> 4.1%
97	No answer	2	0.0%
98	Not asked	6479	<div><div></div></div> 75.2%
Sysmiss		1	
Warning: these figures indicate the number of cases found in the data file. They cannot be interpreted as summary statistics of the population of interest.			
# r8pad1_6: Government most likely after this year's parliamentary election: The Centre Party			
Information	[Type= discrete] [Format=numeric] [Range= 1-1] [Missing=*]		
Statistics [NW/ W]	[Valid=8612 /-] [Invalid=1 /-]		
Pre-question	Which government is in your opinion the most likely after this year's parliamentary elections? Select one or more parties from the list.		
Literal question	The Centre Party		
Interviewer's instructions	[Asked if v=2.]		
Notes	Senterpartiet (Hvilken regjering er etter din mening den mest sannsynlige etter årets stortingsvalg?)		
Value	Label	Cases	Percentage
0		1379	<div><div></div></div> 16.0%
1	The Centre Party	752	<div><div></div></div> 8.7%
97	No answer	2	0.0%

# r8pad1_6: Government most likely after this year's parliamentary election: The Centre Party			
Value	Label	Cases	Percentage
98	Not asked	6479	<div></div> 75.2%
Sysmiss		1	
Warning: these figures indicate the number of cases found in the data file. They cannot be interpreted as summary statistics of the population of interest.			
# r8pad1_7: Government most likely after this year's parliamentary election: The Green Party			
Information	[Type= discrete] [Format=numeric] [Range= 1-1] [Missing=*]		
Statistics [NW/ W]	[Valid=8612 /-] [Invalid=1 /-]		
Pre-question	Which government is in your opinion the most likely after this year's parliamentary elections? Select one or more parties from the list.		
Literal question	The Green Party		
Interviewer's instructions	[Asked if v=2.]		
Notes	Miljøpartiet De Grønne (Hvilken regjering er etter din mening den mest sannsynlige etter årets stortingsvalg?)		
Value	Label	Cases	Percentage
0		1974	<div></div> 22.9%
1	The Green Party	157	<div></div> 1.8%
97	No answer	2	<div></div> 0.0%
98	Not asked	6479	<div></div> 75.2%
Sysmiss		1	
Warning: these figures indicate the number of cases found in the data file. They cannot be interpreted as summary statistics of the population of interest.			
# r8pad1_8: Government most likely after this year's parliamentary election: The Labour Party			
Information	[Type= discrete] [Format=numeric] [Range= 1-1] [Missing=*]		
Statistics [NW/ W]	[Valid=8612 /-] [Invalid=1 /-]		
Pre-question	Which government is in your opinion the most likely after this year's parliamentary elections? Select one or more parties from the list.		
Literal question	The Labour Party		
Interviewer's instructions	[Asked if v=2.]		
Notes	Arbeiderpartiet (Hvilken regjering er etter din mening den mest sannsynlige etter årets stortingsvalg?)		
Value	Label	Cases	Percentage
0		900	<div></div> 10.5%
1	The Labour Party	1231	<div></div> 14.3%
97	No answer	2	<div></div> 0.0%
98	Not asked	6479	<div></div> 75.2%
Sysmiss		1	
Warning: these figures indicate the number of cases found in the data file. They cannot be interpreted as summary statistics of the population of interest.			
# r8pad1_9: Government most likely after this year's parliamentary election: The Red Party			
Information	[Type= discrete] [Format=numeric] [Range= 1-1] [Missing=*]		
Statistics [NW/ W]	[Valid=8612 /-] [Invalid=1 /-]		
Pre-question	Which government is in your opinion the most likely after this year's parliamentary elections? Select one or more parties from the list.		
Literal question	The Red Party		
Interviewer's instructions	[Asked if v=2.]		

# r8pad1_9: Government most likely after this year's parliamentary election: The Red Party			
Notes		Rødt (Hvilken regjering er etter din mening den mest sannsynlige etter årets stortingsvalg?)	
Value	Label	Cases	Percentage
0		2071	<div></div> 24.0%
1	The Red Party	60	<div></div> 0.7%
97	No answer	2	<div></div> 0.0%
98	Not asked	6479	<div></div> 75.2%
Sysmiss		1	
Warning: these figures indicate the number of cases found in the data file. They cannot be interpreted as summary statistics of the population of interest.			
# r8pad1_10: Government most likely after this year's parliamentary election: Other			
Information		[Type= discrete] [Format=numeric] [Range= 1-1] [Missing=*]	
Statistics [NW/ W]		[Valid=8612 /-] [Invalid=1 /-]	
Pre-question		Which government is in your opinion the most likely after this year's parliamentary elections? Select one or more parties from the list.	
Literal question		Other:	
Interviewer's instructions		[Asked if v=2.]	
Notes		Annet: (Hvilken regjering er etter din mening den mest sannsynlige etter årets stortingsvalg?)	
Value	Label	Cases	Percentage
0		2075	<div></div> 24.1%
1	Other:	56	<div></div> 0.7%
97	No answer	2	<div></div> 0.0%
98	Not asked	6479	<div></div> 75.2%
Sysmiss		1	
Warning: these figures indicate the number of cases found in the data file. They cannot be interpreted as summary statistics of the population of interest.			
# r8pad1_10_other: Government most likely after this year's parliamentary election: Other [anonymized]			
Information		[Type= discrete] [Format=character] [Missing=*]	
Statistics [NW/ W]		[Valid=0 /-]	
Pre-question		Which government is in your opinion the most likely after this year's parliamentary elections? Select one or more parties from the list.	
Literal question		Other:	
Interviewer's instructions		[Asked if v=2.] [Data withheld for the sake of anonymity]	
Notes		Annet: (Hvilken regjering er etter din mening den mest sannsynlige etter årets stortingsvalg?)	
# r8km2_comment_ran: [Randomizes if v=2 or v=3. Randomly chooses if R8KM2_comment should be asked to the respondent.]			
Information		[Type= discrete] [Format=numeric] [Range= 0-1] [Missing=*]	
Statistics [NW/ W]		[Valid=4244 /-] [Invalid=4369 /-]	
Interviewer's instructions		[Randomizes if v=2 or v=3. Randomly chooses if R8KM2_comment should be asked to the respondent.]	
Value	Label	Cases	Percentage
0	Respondent is not asked R8KM2_comment.	2143	<div></div> 50.5%
1	Respondent is asked R8KM2_comment.	2101	<div></div> 49.5%
Sysmiss		4369	
Warning: these figures indicate the number of cases found in the data file. They cannot be interpreted as summary statistics of the population of interest.			

# r8km2_answer_ran: [Randomizes if v=2 or v=3. Randomizes the answerlist of R8KM2. 1= not changing -> due to human action. 2= due to human action -> not changing.]				
Information		[Type= discrete] [Format=numeric] [Range= 1-2] [Missing=*]		
Statistics [NW/ W]		[Valid=4244 /-] [Invalid=4369 /-]		
Interviewer's instructions		[Randomizes if v=2 or v=3. Randomizes the answerlist of R8KM2. 1= not changing -> due to human action. 2= due to human action -> not changing.]		
Value	Label	Cases	Percentage	
1	Not changing -> Changing due to human activity	2131	<div></div>	50.2%
2	Changing due to human activity-> Not changing	2113	<div></div>	49.8%
Sysmiss		4369		
Warning: these figures indicate the number of cases found in the data file. They cannot be interpreted as summary statistics of the population of interest.				
# r8km2: Which statement best describes your view on climate change?				
Information		[Type= discrete] [Format=numeric] [Range= 1-4] [Missing=*]		
Statistics [NW/ W]		[Valid=8612 /-] [Invalid=1 /-]		
Literal question		Based on what you know, which of the following statements best describes your view on climate change?		
Post-question		Choose one option.		
Interviewer's instructions		[Asked if v=2 or v=3.The order of the answer list is randomized. Please see R8KM2_answer_ran.]		
Notes		Ut fra det du vet, hvilken av påstandene nedenfor beskriver best ditt syn på klimaendringer?		
Value	Label	Cases	Percentage	
1	I believe that the climate is not changing.	19	<div></div>	0.2%
2	I don't know whether the climate is changing or not.	164	<div></div>	1.9%
3	I believe that the climate is changing, but that it has little to do with human action	1071	<div></div>	12.4%
4	I believe that the climate is changing, and that it to a large extent is due to human action.	2925	<div></div>	34.0%
97	No answer	68	<div></div>	0.8%
98	Not asked	4365	<div></div>	50.7%
Sysmiss		1		
Warning: these figures indicate the number of cases found in the data file. They cannot be interpreted as summary statistics of the population of interest.				
# r8km2_comment: Comments on your view on climate change [anonymized]				
Information		[Type= discrete] [Format=character] [Missing=*]		
Statistics [NW/ W]		[Valid=0 /-]		
Literal question		If you have any comments, please write them here.		
Interviewer's instructions		[Asked if v=2 or v=3 and R8KM2_comment_ran=1. Asked on the same page as R8KM2.] [Data withheld for the sake of anonymity]		
# r8km3_ran: [Randomizes if v=2. Randomly chooses R8KM3_a or R8KM3_b to ask the respondent.]				
Information		[Type= discrete] [Format=numeric] [Range= 1-2] [Missing=*]		
Statistics [NW/ W]		[Valid=2128 /-] [Invalid=6485 /-]		
Interviewer's instructions		[Randomizes if v=2. Randomly chooses R8KM3_a or R8KM3_b to ask the respondent.]		
Value	Label	Cases	Percentage	
1	Respondent is asked R8KM3_a	1071	<div></div>	50.3%
2	Respondent is asked R8KM3_b	1057	<div></div>	49.7%
Sysmiss		6485		
Warning: these figures indicate the number of cases found in the data file. They cannot be interpreted as summary statistics of the population of interest.				

# r8km3_comment_ran: [Randomizes if v=2. Randomly chooses if R8KM3_comment should be asked to the respondent.]				
Information		[Type= discrete] [Format=numeric] [Range= 0-1] [Missing=*]		
Statistics [NW/ W]		[Valid=2128 /-] [Invalid=6485 /-]		
Interviewer's instructions		[Randomizes if v=2. Randomly chooses if R8KM3_comment should be asked to the respondent.]		
Value	Label	Cases	Percentage	
0	Respondent is not asked R8KM3_comment	1050	<div></div>	49.3%
1	Respondent is asked R8KM3_comment	1078	<div></div>	50.7%
Sysmiss		6485		
Warning: these figures indicate the number of cases found in the data file. They cannot be interpreted as summary statistics of the population of interest.				
# r8km3_a: Party with the best climate policy				
Information		[Type= discrete] [Format=numeric] [Range= 1-11] [Missing=*]		
Statistics [NW/ W]		[Valid=8612 /-] [Invalid=1 /-]		
Literal question		Which party has the best climate policy?		
Interviewer's instructions		[Asked if v=2 and R8KM3_ran=1.]		
Value	Label	Cases	Percentage	
1	The Labour Party	78	<div></div>	0.9%
2	The Progress Party	31	<div></div>	0.4%
3	The Conservative Party	92	<div></div>	1.1%
4	The Socialist Left Party	80	<div></div>	0.9%
5	The Centre Party	51	<div></div>	0.6%
6	The Christian Democratic Party	10	<div></div>	0.1%
7	The Liberal Party	116	<div></div>	1.3%
8	Red	13	<div></div>	0.2%
9	The Green Party	268	<div></div>	3.1%
10	Other [write down]:	19	<div></div>	0.2%
11	None	248	<div></div>	2.9%
97	No answer	65	<div></div>	0.8%
98	Not asked	7541	<div></div>	87.6%
Sysmiss		1		
Warning: these figures indicate the number of cases found in the data file. They cannot be interpreted as summary statistics of the population of interest.				
# r8km3_a_10_other: Party with the best climate policy, other [anonymized]				
Information		[Type= discrete] [Format=character] [Missing=*]		
Statistics [NW/ W]		[Valid=0 /-]		
Literal question		Which party has the best climate policy?		
Interviewer's instructions		[Asked if v=2 and R8KM3_ran=1.]		
		[Data withheld for the sake of anonymity]		
# r8km3_b: Party with the best environmental policy				
Information		[Type= discrete] [Format=numeric] [Range= 1-11] [Missing=*]		
Statistics [NW/ W]		[Valid=8612 /-] [Invalid=1 /-]		
Literal question		Which party has the best environmental policy?		
Interviewer's instructions		[Asked if v=2 and R8KM3_ran=2.]		

# r8km3_b: Party with the best environmental policy			
Value	Label	Cases	Percentage
1	The Labour Party	91	<div><div></div></div> 1.1%
2	The Progress Party	30	<div><div></div></div> 0.3%
3	The Conservative Party	92	<div><div></div></div> 1.1%
4	The Socialist Left Party	76	<div><div></div></div> 0.9%
5	The Centre Party	78	<div><div></div></div> 0.9%
6	The Christian Democratic Party	11	<div><div></div></div> 0.1%
7	The Liberal Party	98	<div><div></div></div> 1.1%
8	Red	15	<div><div></div></div> 0.2%
9	The Green Party	277	<div><div></div></div> 3.2%
10	Other [write down]:	14	<div><div></div></div> 0.2%
11	None	215	<div><div></div></div> 2.5%
97	No answer	60	<div><div></div></div> 0.7%
98	Not asked	7555	<div><div></div></div> 87.7%
Sysmiss		1	
Warning: these figures indicate the number of cases found in the data file. They cannot be interpreted as summary statistics of the population of interest.			
# r8km3_b_10_other: Party with the best environmental policy, other [anonymized]			
Information	[Type= discrete] [Format=character] [Missing=*]		
Statistics [NW/ W]	[Valid=0 /-]		
Literal question	Which party has the best environmental policy?		
Interviewer's instructions	[Asked if v=2 and R8KM3_ran=2.] [Data withheld for the sake of anonymity]		
# r8km3_comment: Comments to party with the best climate/environmental policticy [anonymized]			
Information	[Type= discrete] [Format=character] [Missing=*]		
Statistics [NW/ W]	[Valid=0 /-]		
Literal question	If you have any comments, please write them here.		
Interviewer's instructions	[Asked if v=2 and R8KM3_comment_ran=1.Asked on the same page as R8KM3_a/b.] [Data withheld for the sake of anonymity]		
# r8km4_ran: [Randomizes if v=2 og R8KM4_b_filter=0. Randomly chooses R8KM4_a or R8KM4_b to ask the respondent. Randomizes only if the respondent has not answered on a similiar question in previous waves.]			
Information	[Type= discrete] [Format=numeric] [Range= 1-2] [Missing=*]		
Statistics [NW/ W]	[Valid=1282 /-] [Invalid=7331 /-]		
Interviewer's instructions	[Randomizes if v=2 og R8KM4_b_filter=0. Randomly chooses R8KM4_a or R8KM4_b to ask the respondent. Randomizes only if the respondent has not answered on a similiar question in previous waves.]		
Value	Label	Cases	Percentage
1	Respondent is asked R8KM4_a	646	<div><div></div></div> 50.4%
2	Respondent is asked R8KM4_b	636	<div><div></div></div> 49.6%
Sysmiss		7331	
Warning: these figures indicate the number of cases found in the data file. They cannot be interpreted as summary statistics of the population of interest.			
# r8km4_a: Statement closest to your view: Should/should not be drilling for oil/gas off Lofoten/Vesterålen			
Information	[Type= discrete] [Format=numeric] [Range= 1-2] [Missing=*]		
Statistics [NW/ W]	[Valid=8612 /-] [Invalid=1 /-]		

# r8km4_a: Statement closest to your view: Should/should not be drilling for oil/gas off Lofoten/Vesterålen			
Literal question		Which statement comes closest to your view:	
Interviewer's instructions		[Asked if v=2 and R8KM4_ran=1.]	
Value	Label	Cases	Percentage
1	There should be drilling for oil and gas off the Lofoten islands and Vesterålen.	236	2.7%
2	There should not be drilling for oil and gas off the Lofoten islands and Vesterålen.	393	4.6%
97	No answer	17	0.2%
98	Not asked	7966	92.5%
Sysmiss		1	
Warning: these figures indicate the number of cases found in the data file. They cannot be interpreted as summary statistics of the population of interest.			
# r8km4_b: Statement: We should not allow oil and gas extraction in the Lofoten and Vesterålen areas			
Information		[Type= discrete] [Format=numeric] [Range= 1-7] [Missing=*]	
Statistics [NW/ W]		[Valid=8612 /-] [Invalid=1 /-]	
Pre-question		Please look at the statement below. We should not allow oil and gas extraction in the Lofoten and Vesterålen areas.	
Literal question		To what extent do you agree/disagree with this?	
Interviewer's instructions		[Asked if v=2 and R8KM4_ran=2.]	
Notes		Se på utsagnet nedenfor. Vi bør ikke tillate olje- og gassutvinning i området ved Lofoten og Vesterålen. I hvor stor	
Value	Label	Cases	Percentage
1	Strongly agree	177	2.1%
2	Agree	115	1.3%
3	Agree somewhat	76	0.9%
4	Neither agree nor disagree	115	1.3%
5	Disagree somewhat	63	0.7%
6	Disagree	49	0.6%
7	Strongly disagree	32	0.4%
97	No answer	9	0.1%
98	Not asked	7976	92.6%
Sysmiss		1	
Warning: these figures indicate the number of cases found in the data file. They cannot be interpreted as summary statistics of the population of interest.			
# r8km5_1: Statement: Technological innovations will resolve the climate problems			
Information		[Type= discrete] [Format=numeric] [Range= 1-7] [Missing=*]	
Statistics [NW/ W]		[Valid=8612 /-] [Invalid=1 /-]	
Pre-question		Please look at the statements below. To what extent do you agree/disagree with them?	
Literal question		Technological innovations will resolve the climate problems.	
Interviewer's instructions		[Asked if v=2 and R8KM5_filter=0.]	
Notes		Teknologiske nyvinninger kommer til å løse klimaproblemene. (Se på utsagnene nedenfor. I hvor stor grad er du enig ell	
Value	Label	Cases	Percentage
1	Strongly agree	81	0.9%
2	Agree	279	3.2%
3	Agree somewhat	724	8.4%
4	Neither agree nor disagree	426	4.9%
5	Disagree somewhat	181	2.1%

# r8km5_1: Statement: Technological innovations will resolve the climate problems			
Value	Label	Cases	Percentage
6	Disagree	148	1.7%
7	Strongly disagree	41	0.5%
97	No answer	48	0.6%
98	Not asked	6684	77.6%
Sysmiss		1	
Warning: these figures indicate the number of cases found in the data file. They cannot be interpreted as summary statistics of the population of interest.			
# r8km5_2: Statement: Citizens of rich countries should cut their consumption			
Information	[Type= discrete] [Format=numeric] [Range= 1-7] [Missing=*]		
Statistics [NW/ W]	[Valid=8612 /-] [Invalid=1 /-]		
Pre-question	Please look at the statements below. To what extent do you agree/disagree with them?		
Literal question	The citizens of rich countries like Norway should cut their consumption as part of the solution to the climate challenge.		
Interviewer's instructions	[Asked if v=2 and R8KM5_filter=0.]		
Notes	Innbyggere i rike land som Norge bør redusere forbruket sitt som en del av løsningen på klimautfordringen. (Se på uts		
Value	Label	Cases	Percentage
1	Strongly agree	338	3.9%
2	Agree	558	6.5%
3	Agree somewhat	509	5.9%
4	Neither agree nor disagree	211	2.5%
5	Disagree somewhat	107	1.2%
6	Disagree	114	1.3%
7	Strongly disagree	62	0.7%
97	No answer	29	0.3%
98	Not asked	6684	77.6%
Sysmiss		1	
Warning: these figures indicate the number of cases found in the data file. They cannot be interpreted as summary statistics of the population of interest.			
# r8km7_ran: [Randomizes if v=2. Randomly chooses R8KM7_a or R8KM7_b to ask the respondent.]			
Information	[Type= discrete] [Format=numeric] [Range= 1-2] [Missing=*]		
Statistics [NW/ W]	[Valid=2122 /-] [Invalid=6491 /-]		
Interviewer's instructions	[Randomizes if v=2. Randomly chooses R8KM7_a or R8KM7_b to ask the respondent.]		
Value	Label	Cases	Percentage
1	Respondent is asked R8KM7_a	1076	50.7%
2	Respondent is asked R8KM7_b	1046	49.3%
Sysmiss		6491	
Warning: these figures indicate the number of cases found in the data file. They cannot be interpreted as summary statistics of the population of interest.			
# r8km7_a_1: Rating environmental measures, from easiest to hardest to implement: Public transport instead of private cars			
Information	[Type= discrete] [Format=numeric] [Missing=*]		
Statistics [NW/ W]	[Valid=8612 /-] [Invalid=1 /-]		
Pre-question	<p>In order to prevent or limit damaging climate change, it is often asserted that we as individuals must contribute towards a change-over to a low carbon society.</p> <p>Which of the following measures are the easiest for you to implement?</p> <p>Rate from 1 to 7 with the easiest as 1 and the hardest as 7.</p>		

# r8km7_a_1: Rating environmental measures, from easiest to hardest to implement: Public transport instead of private cars				
Literal question		Utilising public transport instead of private cars		
Interviewer's instructions		[Asked if v=2 and R8KM7_ran=1.]		
Notes		Benytte kollektivtransport istedenfor privatbil (For å forhindre eller begrense skadelige klimaendringer, hevdes det oft		
Value	Label	Cases	Percentage	
1		139	<div><div></div></div>	1.6%
2		112	<div><div></div></div>	1.3%
3		76	<div><div></div></div>	0.9%
4		76	<div><div></div></div>	0.9%
5		79	<div><div></div></div>	0.9%
6		148	<div><div></div></div>	1.7%
7		259	<div><div></div></div>	3.0%
97	No answer	187	<div><div></div></div>	2.2%
98	Not asked	7536	<div><div></div></div>	87.5%
Sysmiss		1		
Warning: these figures indicate the number of cases found in the data file. They cannot be interpreted as summary statistics of the population of interest.				
# r8km7_a_2: Rating environmental measures, from easiest to hardest to implement: Reducing holiday travel by plane				
Information		[Type= discrete] [Format=numeric] [Missing=*]		
Statistics [NW/ W]		[Valid=8612 /-] [Invalid=1 /-]		
Pre-question		<p>In order to prevent or limit damaging climate change, it is often asserted that we as individuals must contribute towards a change-over to a low carbon society.</p> <p>Which of the following measures are the easiest for you to implement?</p> <p>Rate from 1 to 7 with the easiest as 1 and the hardest as 7.</p>		
Literal question		Reducing holiday travel by plane		
Interviewer's instructions		[Asked if v=2 and R8KM7_ran=1.]		
Notes		Redusere feriereiser med fly (For å forhindre eller begrense skadelige klimaendringer, hevdes det ofte at vi som enkeltm		
Value	Label	Cases	Percentage	
1		123	<div><div></div></div>	1.4%
2		63	<div><div></div></div>	0.7%
3		72	<div><div></div></div>	0.8%
4		79	<div><div></div></div>	0.9%
5		103	<div><div></div></div>	1.2%
6		192	<div><div></div></div>	2.2%
7		229	<div><div></div></div>	2.7%
97	No answer	215	<div><div></div></div>	2.5%
98	Not asked	7536	<div><div></div></div>	87.5%
Sysmiss		1		
Warning: these figures indicate the number of cases found in the data file. They cannot be interpreted as summary statistics of the population of interest.				

# r8km7_a_3: Rating environmental measures, from easiest to hardest to implement: Eating less meat			
Information	[Type= discrete] [Format=numeric] [Missing=*]		
Statistics [NW/ W]	[Valid=8612 /-] [Invalid=1 /-]		
Pre-question	<p>In order to prevent or limit damaging climate change, it is often asserted that we as individuals must contribute towards a change-over to a low carbon society.</p> <p>Which of the following measures are the easiest for you to implement?</p> <p>Rate from 1 to 7 with the easiest as 1 and the hardest as 7.</p>		
Literal question	Eating less meat		
Interviewer's instructions	[Asked if v=2 and R8KM7_ran=1.]		
Notes	Spise mindre kjøtt (For å forhindre eller begrense skadelige klimaendringer, hevdes det ofte at vi som enkeltmennesker		
Value	Label	Cases	Percentage
1		93	1.1%
2		95	1.1%
3		92	1.1%
4		126	1.5%
5		139	1.6%
6		158	1.8%
7		156	1.8%
97	No answer	217	2.5%
98	Not asked	7536	87.5%
Sysmiss		1	
Warning: these figures indicate the number of cases found in the data file. They cannot be interpreted as summary statistics of the population of interest.			
# r8km7_a_4: Rating environmental measures, from easiest to hardest to implement: Buying fewer goods			
Information	[Type= discrete] [Format=numeric] [Missing=*]		
Statistics [NW/ W]	[Valid=8612 /-] [Invalid=1 /-]		
Pre-question	<p>In order to prevent or limit damaging climate change, it is often asserted that we as individuals must contribute towards a change-over to a low carbon society.</p> <p>Which of the following measures are the easiest for you to implement?</p> <p>Rate from 1 to 7 with the easiest as 1 and the hardest as 7.</p>		
Literal question	Buying fewer goods than before		
Interviewer's instructions	[Asked if v=2 and R8KM7_ran=1.]		
Notes	Kjøre færre varer enn tidligere (For å forhindre eller begrense skadelige klimaendringer, hevdes det ofte at vi som en		
Value	Label	Cases	Percentage
1		99	1.1%
2		146	1.7%
3		162	1.9%
4		177	2.1%
5		166	1.9%
6		93	1.1%
7		57	0.7%
97	No answer	176	2.0%
98	Not asked	7536	87.5%
Sysmiss		1	
Warning: these figures indicate the number of cases found in the data file. They cannot be interpreted as summary statistics of the population of interest.			

r8km7_a_5: Rating environmental measures, from easiest to hardest to implement: Buying energy efficient appliances

Information	[Type= discrete] [Format=numeric] [Missing=*]
Statistics [NW/ W]	[Valid=8612 /-] [Invalid=1 /-]
Pre-question	<p>In order to prevent or limit damaging climate change, it is often asserted that we as individuals must contribute towards a change-over to a low carbon society.</p> <p>Which of the following measures are the easiest for you to implement?</p> <p>Rate from 1 to 7 with the easiest as 1 and the hardest as 7.</p>
Literal question	Buying energy efficient appliances (e.g. white goods, heaters) despite there being cheaper alternatives
Interviewer's instructions	[Asked if v=2 and R8KM7_ran=1.]
Notes	Kjøpe energieffektive varer (f.eks. hvitevarer, ovner) til tross for billigere alternativ (For å forhindre eller begren

Value	Label	Cases	Percentage
1		113	1.3%
2		185	2.1%
3		165	1.9%
4		164	1.9%
5		125	1.5%
6		116	1.3%
7		56	0.7%
97	No answer	152	1.8%
98	Not asked	7536	87.5%
Sysmiss		1	

Warning: these figures indicate the number of cases found in the data file. They cannot be interpreted as summary statistics of the population of interest.

r8km7_a_6: Rating environmental measures, from easiest to hardest to implement: Buying things that will last a long time/can be reused

Information	[Type= discrete] [Format=numeric] [Missing=*]
Statistics [NW/ W]	[Valid=8612 /-] [Invalid=1 /-]
Pre-question	<p>In order to prevent or limit damaging climate change, it is often asserted that we as individuals must contribute towards a change-over to a low carbon society.</p> <p>Which of the following measures are the easiest for you to implement?</p> <p>Rate from 1 to 7 with the easiest as 1 and the hardest as 7.</p>
Literal question	Buying things that will last a long time/can be reused
Interviewer's instructions	[Asked if v=2 and R8KM7_ran=1.]
Notes	Kjøpe ting med lang varighet/ting som kan gjenbrukes (For å forhindre eller begrense skadelige klimaendringer, hevdes d

Value	Label	Cases	Percentage
1		208	2.4%
2		210	2.4%
3		213	2.5%
4		152	1.8%
5		115	1.3%
6		49	0.6%
7		13	0.2%
97	No answer	116	1.3%
98	Not asked	7536	87.5%

r8km7_a_6: Rating environmental measures, from easiest to hardest to implement: Buying things that will last a long time/can be reused

Value	Label	Cases	Percentage
Sysmiss		1	

Warning: these figures indicate the number of cases found in the data file. They cannot be interpreted as summary statistics of the population of interest.

r8km7_a_7: Rating environmental measures, from easiest to hardest to implement: Saving energy

Information	[Type= discrete] [Format=numeric] [Missing=*]
Statistics [NW/ W]	[Valid=8612 /-] [Invalid=1 /-]
Pre-question	<p>In order to prevent or limit damaging climate change, it is often asserted that we as individuals must contribute towards a change-over to a low carbon society.</p> <p>Which of the following measures are the easiest for you to implement?</p> <p>Rate from 1 to 7 with the easiest as 1 and the hardest as 7.</p>
Literal question	Saving energy (e.g. turning down the heating, turning off lights in rooms not in use)
Interviewer's instructions	[Asked if v=2 and R8KM7_ran=1.]
Notes	Spare energi (f.eks. skru ned varmen, slå av lys i rom som ikke er i bruk) (For å forhindre eller begrense skadelige kl

Value	Label	Cases	Percentage
1		271	3.1%
2		193	2.2%
3		182	2.1%
4		100	1.2%
5		111	1.3%
6		62	0.7%
7		34	0.4%
97	No answer	123	1.4%
98	Not asked	7536	87.5%
Sysmiss		1	

Warning: these figures indicate the number of cases found in the data file. They cannot be interpreted as summary statistics of the population of interest.

r8km7_b_1: Rating environmental measures, from hardest to easiest to implement: Public transport instead of private cars

Information	[Type= discrete] [Format=numeric] [Missing=*]
Statistics [NW/ W]	[Valid=8612 /-] [Invalid=1 /-]
Pre-question	<p>In order to prevent or limit damaging climate change, it is often asserted that we as individuals must contribute towards a change-over to a low carbon society.</p> <p>Which of the following measures are the most difficult for you to implement?</p> <p>Rate from 1 to 7 with the hardest as 1 and the easiest as 7.</p>
Literal question	Utilising public transport instead of private cars
Interviewer's instructions	[Asked if v=2 and R8KM7_ran=2.]
Notes	Benytte kollektivtransport istedenfor privatbil (For å forhindre eller begrense skadelige klimaendringer, hevdes det oft

Value	Label	Cases	Percentage
1		379	4.4%
2		122	1.4%
3		66	0.8%
4		57	0.7%
5		54	0.6%

r8km7_b_1: Rating environmental measures, from hardest to easiest to implement: Public transport instead of private cars

Value	Label	Cases	Percentage
6		89	1.0%
7		124	1.4%
97	No answer	155	1.8%
98	Not asked	7566	87.9%
Sysmiss		1	

Warning: these figures indicate the number of cases found in the data file. They cannot be interpreted as summary statistics of the population of interest.

r8km7_b_2: Rating environmental measures, from hardest to easiest to implement: Reducing holiday travel by plane

Information	[Type= discrete] [Format=numeric] [Missing=*]
Statistics [NW/ W]	[Valid=8612 /-] [Invalid=1 /-]
Pre-question	<p>In order to prevent or limit damaging climate change, it is often asserted that we as individuals must contribute towards a change-over to a low carbon society.</p> <p>Which of the following measures are the most difficult for you to implement?</p> <p>Rate from 1 to 7 with the hardest as 1 and the easiest as 7.</p>
Literal question	Reducing holiday travel by plane
Interviewer's instructions	[Asked if v=2 and R8KM7_ran=2.]
Notes	Redusere feriereiser med fly (For å forhindre eller begrense skadelige klimaendringer, hevdes det ofte at vi som enkeltm

Value	Label	Cases	Percentage
1		195	2.3%
2		170	2.0%
3		111	1.3%
4		89	1.0%
5		67	0.8%
6		82	1.0%
7		130	1.5%
97	No answer	202	2.3%
98	Not asked	7566	87.9%
Sysmiss		1	

Warning: these figures indicate the number of cases found in the data file. They cannot be interpreted as summary statistics of the population of interest.

r8km7_b_3: Rating environmental measures, from hardest to easiest to implement: Eating less meat

Information	[Type= discrete] [Format=numeric] [Missing=*]
Statistics [NW/ W]	[Valid=8612 /-] [Invalid=1 /-]
Pre-question	<p>In order to prevent or limit damaging climate change, it is often asserted that we as individuals must contribute towards a change-over to a low carbon society.</p> <p>Which of the following measures are the most difficult for you to implement?</p> <p>Rate from 1 to 7 with the hardest as 1 and the easiest as 7.</p>
Literal question	Eating less meat
Interviewer's instructions	[Asked if v=2 and R8KM7_ran=2.]
Notes	Spise mindre kjøtt (For å forhindre eller begrense skadelige klimaendringer, hevdes det ofte at vi som enkeltmennesker

Value	Label	Cases	Percentage
1		135	1.6%
2		158	1.8%

# r8km7_b_3: Rating environmental measures, from hardest to easiest to implement: Eating less meat			
Value	Label	Cases	Percentage
3		114	1.3%
4		93	1.1%
5		91	1.1%
6		106	1.2%
7		130	1.5%
97	No answer	219	2.5%
98	Not asked	7566	87.9%
Sysmiss		1	
Warning: these figures indicate the number of cases found in the data file. They cannot be interpreted as summary statistics of the population of interest.			
# r8km7_b_4: Rating environmental measures, from hardest to easiest to implement: Buying fewer goods			
Information	[Type= discrete] [Format=numeric] [Missing=*]		
Statistics [NW/ W]	[Valid=8612 /-] [Invalid=1 /-]		
Pre-question	<p>In order to prevent or limit damaging climate change, it is often asserted that we as individuals must contribute towards a change-over to a low carbon society.</p> <p>Which of the following measures are the most difficult for you to implement?</p> <p>Rate from 1 to 7 with the hardest as 1 and the easiest as 7.</p>		
Literal question	Buying fewer goods than before		
Interviewer's instructions	[Asked if v=2 and R8KM7_ran=2.]		
Notes	Kjøre færre varer enn tidligere (For å forhindre eller begrense skadelige klimaendringer, hevdes det ofte at vi som en		
Value	Label	Cases	Percentage
1		70	0.8%
2		136	1.6%
3		172	2.0%
4		154	1.8%
5		134	1.6%
6		89	1.0%
7		52	0.6%
97	No answer	239	2.8%
98	Not asked	7566	87.9%
Sysmiss		1	
Warning: these figures indicate the number of cases found in the data file. They cannot be interpreted as summary statistics of the population of interest.			
# r8km7_b_5: Rating environmental measures, from hardest to easiest to implement: Buying energy efficient appliances			
Information	[Type= discrete] [Format=numeric] [Missing=*]		
Statistics [NW/ W]	[Valid=8612 /-] [Invalid=1 /-]		
Pre-question	<p>In order to prevent or limit damaging climate change, it is often asserted that we as individuals must contribute towards a change-over to a low carbon society.</p> <p>Which of the following measures are the most difficult for you to implement?</p> <p>Rate from 1 to 7 with the hardest as 1 and the easiest as 7.</p>		
Literal question	Buying energy efficient appliances (e.g. white goods, heaters) despite there being cheaper alternatives		
Interviewer's instructions	[Asked if v=2 and R8KM7_ran=2.]		
Notes	Kjøre energieffektive varer (f.eks. hvitevarer, ovner) til tross for billigere alternativ (For å forhindre eller begren		

r8km7_b_5: Rating environmental measures, from hardest to easiest to implement: Buying energy efficient appliances

Value	Label	Cases	Percentage
1		79	0.9%
2		134	1.6%
3		123	1.4%
4		133	1.5%
5		146	1.7%
6		126	1.5%
7		70	0.8%
97	No answer	235	2.7%
98	Not asked	7566	87.9%
Sysmiss		1	

Warning: these figures indicate the number of cases found in the data file. They cannot be interpreted as summary statistics of the population of interest.

r8km7_b_6: Rating environmental measures, from hardest to easiest to implement: Buying things that will last a long time/can be reused

Information	[Type= discrete] [Format=numeric] [Missing=*]
Statistics [NW/ W]	[Valid=8612 /-] [Invalid=1 /-]
Pre-question	<p>In order to prevent or limit damaging climate change, it is often asserted that we as individuals must contribute towards a change-over to a low carbon society.</p> <p>Which of the following measures are the most difficult for you to implement?</p> <p>Rate from 1 to 7 with the hardest as 1 and the easiest as 7.</p>
Literal question	Buying things that will last a long time/can be reused
Interviewer's instructions	[Asked if v=2 and R8KM7_ran=2.]
Notes	Kjøpe ting med lang varighet/ting som kan gjenbrukes (For å forhindre eller begrense skadelige klimaendringer, hevdes d

Value	Label	Cases	Percentage
1		53	0.6%
2		86	1.0%
3		134	1.6%
4		130	1.5%
5		171	2.0%
6		153	1.8%
7		85	1.0%
97	No answer	234	2.7%
98	Not asked	7566	87.9%
Sysmiss		1	

Warning: these figures indicate the number of cases found in the data file. They cannot be interpreted as summary statistics of the population of interest.

r8km7_b_7: Rating environmental measures, from hardest to easiest to implement: Saving energy

Information	[Type= discrete] [Format=numeric] [Missing=*]
Statistics [NW/ W]	[Valid=8612 /-] [Invalid=1 /-]
Pre-question	<p>In order to prevent or limit damaging climate change, it is often asserted that we as individuals must contribute towards a change-over to a low carbon society.</p> <p>Which of the following measures are the most difficult for you to implement?</p> <p>Rate from 1 to 7 with the hardest as 1 and the easiest as 7.</p>

# r8km7_b_7: Rating environmental measures, from hardest to easiest to implement: Saving energy				
Literal question		Saving energy (e.g. turning down the heating, turning off lights in rooms not in use)		
Interviewer's instructions		[Asked if v=2 and R8KM7_ran=2.]		
Notes		Spare energi (f.eks. skru ned varmen, slå av lys i rom som ikke er i bruk) (For å forhindre eller begrense skadelige kl		
Value	Label	Cases	Percentage	
1		94	<div><div></div></div>	1.1%
2		90	<div><div></div></div>	1.0%
3		117	<div><div></div></div>	1.4%
4		131	<div><div></div></div>	1.5%
5		111	<div><div></div></div>	1.3%
6		122	<div><div></div></div>	1.4%
7		168	<div><div></div></div>	2.0%
97	No answer	213	<div><div></div></div>	2.5%
98	Not asked	7566	<div><div></div></div>	87.9%
Sysmiss		1		
Warning: these figures indicate the number of cases found in the data file. They cannot be interpreted as summary statistics of the population of interest.				
# r8km7_comment: Comments to environmental measures [anonymized]				
Information		[Type= discrete] [Format=character] [Missing=*]		
Statistics [NW/ W]		[Valid=0 /-]		
Literal question		If you have any comments, please write them here.		
Interviewer's instructions		[Asked if v=2. Asked on the same page as R8KM7_a/b.]		
		[Data withheld for the sake of anonymity]		
# r8km8: To what extent is it possible to prevent harmful climate change?				
Information		[Type= discrete] [Format=numeric] [Range= 1-4] [Missing=*]		
Statistics [NW/ W]		[Valid=8612 /-] [Invalid=1 /-]		
Pre-question		Let us assume that climate change can be a major problem for the world in the future if nothing is done about it.		
Literal question		To what extent do you think it is possible to prevent harmful climate change?		
Interviewer's instructions		[Asked if v=2.]		
Notes		La oss forutsette at klimaendringer kan bli et stort problem for verden i fremtiden dersom ingenting gjøres med dem. I h		
Value	Label	Cases	Percentage	
1	It is impossible to prevent harmful climate change	183	<div><div></div></div>	2.1%
2	It is possible, but very difficult, to prevent harmful climate change	1428	<div><div></div></div>	16.6%
3	It is possible and entirely realistic to prevent harmful climate change.	441	<div><div></div></div>	5.1%
4	It is easy to prevent harmful climate change	22	<div><div></div></div>	0.3%
97	No answer	59	<div><div></div></div>	0.7%
98	Not asked	6479	<div><div></div></div>	75.2%
Sysmiss		1		
Warning: these figures indicate the number of cases found in the data file. They cannot be interpreted as summary statistics of the population of interest.				
# r8km8_comment: Comments to climate change [anonymized]				
Information		[Type= discrete] [Format=character] [Missing=*]		
Statistics [NW/ W]		[Valid=0 /-]		
Literal question		If you have any comments, please write them here.		
Interviewer's instructions		[Asked if v=2. Asked on the same page as R8KM8]		

# r8km8_comment: Comments to climate change [anonymized]			
	[Data withheld for the sake of anonymity]		
# r8km9_comment_ran: [Randomly chooses if R8KM9_comment should be asked to the respondent.]			
Information	[Type= continuous] [Format=numeric] [Range= 0-1] [Missing=*]		
Statistics [NW/ W]	[Valid=2112 /-] [Invalid=6501 /-]		
Interviewer's instructions	[Randomly chooses if R8KM9_comment should be asked to the respondent.]		
Value	Label	Cases	Percentage
0	Respondent is not asked R8KM3_comment	1028	<div></div> 48.7%
1	Respondent is asked R8KM3_comment	1084	<div></div> 51.3%
Warning: these figures indicate the number of cases found in the data file. They cannot be interpreted as summary statistics of the population of interest.			
# r8km9: How great is the diversity in opinion on climate change that emerges in the media?			
Information	[Type= discrete] [Format=numeric] [Range= 1-5] [Missing=*]		
Statistics [NW/ W]	[Valid=8612 /-] [Invalid=1 /-]		
Literal question	In your opinion, how great is the diversity in opinion on climate change that emerges in the media?		
Interviewer's instructions	[Asked if v=2.]		
Notes	Hvor stort mangfold har du inntrykk av at det er i meningene som kommer frem i debatten om klimaendringer?		
Value	Label	Cases	Percentage
1	Very great diversity	68	<div></div> 0.8%
2	Great diversity	531	<div></div> 6.2%
3	Some diversity	927	<div></div> 10.8%
4	Little diversity	481	<div></div> 5.6%
5	No diversity at all	53	<div></div> 0.6%
97	No answer	73	<div></div> 0.8%
98	Not asked	6479	<div></div> 75.2%
Sysmiss		1	
Warning: these figures indicate the number of cases found in the data file. They cannot be interpreted as summary statistics of the population of interest.			
# r8km9_comment: Comments to diversity in opinion on climate change [anonymized]			
Information	[Type= discrete] [Format=character] [Missing=*]		
Statistics [NW/ W]	[Valid=0 /-]		
Literal question	If you have any comments, please write them here.		
Interviewer's instructions	[Asked if v=2 and R8KM9_comment_ran=1.]		
	[Data withheld for the sake of anonymity]		
# r8km10_ran: [Randomizes if v=2. Randomly chooses if R8KM10_a, R8KM10_b, R8KM10_c or R8KM10_d should be asked to the respondent.]			
Information	[Type= discrete] [Format=numeric] [Range= 1-4] [Missing=*]		
Statistics [NW/ W]	[Valid=2110 /-] [Invalid=6503 /-]		
Interviewer's instructions	[Randomizes if v=2. Randomly chooses if R8KM10_a, R8KM10_b, R8KM10_c or R8KM10_d should be asked to the respondent.]		
Value	Label	Cases	Percentage
1	Respondent is asked R8KM10_a	518	<div></div> 24.5%
2	Respondent is asked R8KM10_b	521	<div></div> 24.7%
3	Respondent is asked R8KM10_c	531	<div></div> 25.2%
4	Respondent is asked R8KM10_d	540	<div></div> 25.6%

r8km10_ran: [Randomizes if v=2. Randomly chooses if R8KM10_a, R8KM10_b, R8KM10_c or R8KM10_d should be asked to the respondent.]

Value	Label	Cases	Percentage
Sysmiss		6503	

Warning: these figures indicate the number of cases found in the data file. They cannot be interpreted as summary statistics of the population of interest.

r8km10_a: Thoughts concerning lawsuit against Arctic oil drilling: Oil exploration in violation of the Constitution's environmental provisions, critics argue courts should not decide

Information	[Type= discrete] [Format=numeric] [Range= 1-3] [Missing=*]
Statistics [NW/ W]	[Valid=8612 /-] [Invalid=1 /-]
Pre-question	The lawsuit by environmental NGOs against the government over oil drilling in the Arctic, is an attempt to stop the Norwegian Government's planned oil drilling in the Arctic by taking the matter to court and getting the permit for oil exploration declared void. The environmental NGOs that are bringing the case are arguing that oil exploration in the Arctic is in violation of the Constitution's environmental provisions. The critics argue that this is a political issue that the courts should not decide on.
Literal question	What do you think about this:
Interviewer's instructions	[Asked if v=2 and R8KM10_ran=1.]
Notes	'Klimasøksmål Arktis' er et forsøk på å stanse den norske regjeringens planlagte oljeboring i Arktis ved å ta saken

Value	Label	Cases	Percentage
1	I think that the courts should make decisions on such questions.	191	2.2%
2	I do not think the courts should make decisions on such questions.	135	1.6%
3	I have no opinion on this	177	2.1%
97	No answer	15	0.2%
98	Not asked	8094	94.0%
Sysmiss		1	

Warning: these figures indicate the number of cases found in the data file. They cannot be interpreted as summary statistics of the population of interest.

r8km10_b: Thoughts concerning lawsuit against Arctic oil drilling: Oil exploration in violation of the Constitution's environmental provisions + excerpts from law, critics argue courts should not decide

Information	[Type= discrete] [Format=numeric] [Range= 1-3] [Missing=*]
Statistics [NW/ W]	[Valid=8612 /-] [Invalid=1 /-]
Pre-question	The lawsuit by environmental NGOs against the government over oil drilling in the Arctic, is an attempt to stop the Norwegian Government's planned oil drilling in the Arctic by taking the matter to court and getting the permit for oil exploration declared void. The environmental NGOs bringing the case are supported among others by leading lawyers who claim that oil exploration in the Arctic is in violation of Environmental provision (§112) of the Norwegian Constitution. This says among other things that "everyone has the right to an environment that ensures health and to a nature where productivity and diversity are preserved. Natural resources must be managed on the basis of comprehensive long-term considerations that will safeguard this right for future generations as well. State authorities must put into effect measures to implement these principles". The critics argue that this is a political issue that the courts should not decide on.
Literal question	What do you think about this:
Interviewer's instructions	[Asked if v=2 and R8KM10_ran=2.]
Notes	'Klimasøksmål Arktis' er et forsøk på å stanse den norske regjeringens planlagte oljeboring i Arktis ved å ta saken

Value	Label	Cases	Percentage
1	I think that the courts should make decisions on such questions.	209	2.4%
2	I do not think the courts should make decisions on such questions.	124	1.4%
3	I have no opinion on this	178	2.1%
97	No answer	10	0.1%
98	Not asked	8091	94.0%
Sysmiss		1	

Warning: these figures indicate the number of cases found in the data file. They cannot be interpreted as summary statistics of the population of interest.

r8km10_c: Thoughts concerning lawsuit against Arctic oil drilling: Oil exploration in violation of the Constitution's environmental provisions, critics argue courts should not decide because of power sharing

Information	[Type= discrete] [Format=numeric] [Range= 1-3] [Missing=*]
Statistics [NW/ W]	[Valid=8612 /-] [Invalid=1 /-]
Pre-question	The lawsuit by environmental NGOs against the government over oil drilling in the Arctic, is an attempt to stop the Norwegian Government's planned oil drilling in the Arctic by taking the matter to court and getting the permit for oil exploration declared void. The environmental NGOs that are bringing the case are arguing that oil exploration in the Arctic is in violation of the environmental provisions of the Norwegian Constitution. Critics argue that this is a political question that the courts should not decide on, due to the principles of power sharing between the government, parliament and judiciary. Leading law professors believe that if the court supports the plaintiffs that it will be a revolution in Norwegian legal tradition.
Literal question	What do you think about this:
Interviewer's instructions	[Asked if v=2 and R8KM10_ran=3.]
Notes	'Klimasøksmål Arktis' er et forsøk på å stanse den norske regjeringens planlagte oljeboring i Arktis ved å ta saken

Value	Label	Cases	Percentage
1	I think that the courts should make decisions on such questions.	138	1.6%
2	I do not think the courts should make decisions on such questions.	154	1.8%
3	I have no opinion on this	225	2.6%
97	No answer	14	0.2%
98	Not asked	8081	93.8%
Sysmiss		1	

Warning: these figures indicate the number of cases found in the data file. They cannot be interpreted as summary statistics of the population of interest.

r8km10_d: Thoughts concerning lawsuit against Arctic oil drilling: Oil exploration in violation of the Constitution's environmental provisions, critics argue courts should not decide, similar proceedings in other countries

Information	[Type= discrete] [Format=numeric] [Range= 1-3] [Missing=*]
Statistics [NW/ W]	[Valid=8612 /-] [Invalid=1 /-]
Pre-question	The lawsuit by environmental NGOs against the government over oil drilling in the Arctic, is an attempt to stop the Norwegian Government's planned oil drilling in the Arctic by taking the matter to court and getting the permit for oil exploration declared void. The environmental NGOs that are bringing the case are arguing that oil exploration in the Arctic is in violation of the environmental provisions of the Norwegian Constitution. The critics argue that this is a political issue that the courts should not decide on. Similar legal proceedings have been conducted in other countries.
Literal question	What do you think about this:
Interviewer's instructions	[Asked if v=2 and R8KM10_ran=4.]
Notes	'Klimasøksmål Arktis' er et forsøk på å stanse den norske regjeringens planlagte oljeboring i Arktis ved å ta saken

Value	Label	Cases	Percentage
1	I think that the courts should make decisions on such questions.	226	2.6%
2	I do not think the courts should make decisions on such questions.	133	1.5%
3	I have no opinion on this	174	2.0%
97	No answer	7	0.1%
98	Not asked	8072	93.7%
Sysmiss		1	

Warning: these figures indicate the number of cases found in the data file. They cannot be interpreted as summary statistics of the population of interest.

r8km10_comment: Comments to lawsuit against Arctic oil drilling [anonymized]

Information	[Type= discrete] [Format=character] [Missing=*]
Statistics [NW/ W]	[Valid=0 /-]
Literal question	If you have any comments, please write them here.
Interviewer's instructions	[Asked if v=2.] [Data withheld for the sake of anonymity]

# r8skam1: Did you follow the television series SKAM?			
Information	[Type= discrete] [Format=numeric] [Range= 1-4] [Missing=*]		
Statistics [NW/ W]	[Valid=8612 /-] [Invalid=1 /-]		
Literal question	Did you follow the television series SKAM?		
Interviewer's instructions	[Asked if v=3.]		
Value	Label	Cases	Percentage
1	No	1528	<div><div></div></div> 17.7%
2	A little	198	<div><div></div></div> 2.3%
3	A lot	113	<div><div></div></div> 1.3%
4	Yes, everything	259	<div><div></div></div> 3.0%
97	No answer	16	<div><div></div></div> 0.2%
98	Not asked	6498	<div><div></div></div> 75.5%
Sysmiss		1	
Warning: these figures indicate the number of cases found in the data file. They cannot be interpreted as summary statistics of the population of interest.			
# r8skam2_1: Usually followed SKAM by: Watched on TV when episodes are sent on Friday nights			
Information	[Type= discrete] [Format=numeric] [Range= 1-1] [Missing=*]		
Statistics [NW/ W]	[Valid=8612 /-] [Invalid=1 /-]		
Pre-question	How have you usually followed SKAM? Several answers are possible		
Literal question	Watched the episodes on TV when they are sent on Friday nights		
Interviewer's instructions	[Asked if v=3 and R8SKAM1>1.]		
Notes	Sett episodene på TV når de sendes direkte på fredagskvelder (Hvordan har du pleid å følge med på SKAM?)		
Value	Label	Cases	Percentage
0		457	<div><div></div></div> 5.3%
1	Watched the episodes on TV when they are sent on Friday nights	113	<div><div></div></div> 1.3%
97	No answer	16	<div><div></div></div> 0.2%
98	Not asked	8026	<div><div></div></div> 93.2%
Sysmiss		1	
Warning: these figures indicate the number of cases found in the data file. They cannot be interpreted as summary statistics of the population of interest.			
# r8skam2_2: Usually followed SKAM by: Streamed several episodes consecutively from nrk.no			
Information	[Type= discrete] [Format=numeric] [Range= 1-1] [Missing=*]		
Statistics [NW/ W]	[Valid=8612 /-] [Invalid=1 /-]		
Pre-question	How have you usually followed SKAM? Several answers are possible		
Literal question	Streamed several episodes consecutively from nrk.no		
Interviewer's instructions	[Asked if v=3 and R8SKAM1>1.]		
Notes	Sett flere episoder i strekk på nett-TV (Hvordan har du pleid å følge med på SKAM?)		
Value	Label	Cases	Percentage
0		181	<div><div></div></div> 2.1%
1	Streamed several episodes consecutively from nrk.no	389	<div><div></div></div> 4.5%
97	No answer	16	<div><div></div></div> 0.2%
98	Not asked	8026	<div><div></div></div> 93.2%
Sysmiss		1	
Warning: these figures indicate the number of cases found in the data file. They cannot be interpreted as summary statistics of the population of interest.			

# r8skam2_3: Usually followed SKAM by: Visited official website			
Information	[Type= discrete] [Format=numeric] [Range= 1-1] [Missing=*]		
Statistics [NW/ W]	[Valid=8612 /-] [Invalid=1 /-]		
Pre-question	How have you usually followed SKAM? Several answers are possible		
Literal question	Visited the official website (skam.p3.no)		
Interviewer's instructions	[Asked if v=3 and R8SKAM1>1.]		
Notes	Besøkt den offisielle nettsiden (skam.p3.no) (Hvordan har du pleid å følge med på SKAM?)		
Value	Label	Cases	Percentage
0		358	<div><div></div></div> 4.2%
1	Visited the official website (skam.p3.no)	212	<div><div></div></div> 2.5%
97	No answer	16	<div><div></div></div> 0.2%
98	Not asked	8026	<div><div></div></div> 93.2%
Sysmiss		1	
Warning: these figures indicate the number of cases found in the data file. They cannot be interpreted as summary statistics of the population of interest.			
# r8skam2_4: Usually followed SKAM by: Visited Instagram			
Information	[Type= discrete] [Format=numeric] [Range= 1-1] [Missing=*]		
Statistics [NW/ W]	[Valid=8612 /-] [Invalid=1 /-]		
Pre-question	How have you usually followed SKAM? Several answers are possible		
Literal question	Visited Instagram		
Interviewer's instructions	[Asked if v=3 and R8SKAM1>1.]		
Value	Label	Cases	Percentage
0		495	<div><div></div></div> 5.7%
1	Visited Instagram	75	<div><div></div></div> 0.9%
97	No answer	16	<div><div></div></div> 0.2%
98	Not asked	8026	<div><div></div></div> 93.2%
Sysmiss		1	
Warning: these figures indicate the number of cases found in the data file. They cannot be interpreted as summary statistics of the population of interest.			
# r8skam2_5: Usually followed SKAM by: Used mobile phone to watch episode/parts of episode			
Information	[Type= discrete] [Format=numeric] [Range= 1-1] [Missing=*]		
Statistics [NW/ W]	[Valid=8612 /-] [Invalid=1 /-]		
Pre-question	How have you usually followed SKAM? Several answers are possible		
Literal question	Used a mobile phone to watch episodes or parts of an episode		
Interviewer's instructions	[Asked if v=3 and R8SKAM1>1.]		
Notes	Sett klipp eller episoder fra SKAM på mobilen (Hvordan har du pleid å følge med på SKAM?)		
Value	Label	Cases	Percentage
0		428	<div><div></div></div> 5.0%
1	Used a mobile phone to watch episodes or parts of an episode	142	<div><div></div></div> 1.6%
97	No answer	16	<div><div></div></div> 0.2%
98	Not asked	8026	<div><div></div></div> 93.2%
Sysmiss		1	
Warning: these figures indicate the number of cases found in the data file. They cannot be interpreted as summary statistics of the population of interest.			

# r8skam2_6: Usually followed SKAM by: Read comments on official website			
Information	[Type= discrete] [Format=numeric] [Range= 1-1] [Missing=*]		
Statistics [NW/ W]	[Valid=8612 /-] [Invalid=1 /-]		
Pre-question	How have you usually followed SKAM? Several answers are possible		
Literal question	Read comments on the official website (skam.p3.no)		
Interviewer's instructions	[Asked if v=3 and R8SKAM1>1.]		
Notes	Lest kommentarer på den offisielle nettsiden (skam.p3.no) (Hvordan har du pleid å følge med på SKAM?)		
Value	Label	Cases	Percentage
0		482	<div><div></div></div> 5.6%
1	Read comments on the official website (skam.p3.no)	88	<div><div></div></div> 1.0%
97	No answer	16	<div><div></div></div> 0.2%
98	Not asked	8026	<div><div></div></div> 93.2%
Sysmiss		1	
Warning: these figures indicate the number of cases found in the data file. They cannot be interpreted as summary statistics of the population of interest.			
# r8skam2_7: Usually followed SKAM by: Read discussions on other websites/social media			
Information	[Type= discrete] [Format=numeric] [Range= 1-1] [Missing=*]		
Statistics [NW/ W]	[Valid=8612 /-] [Invalid=1 /-]		
Pre-question	How have you usually followed SKAM? Several answers are possible		
Literal question	Read discussions about SKAM on other websites or in social media		
Interviewer's instructions	[Asked if v=3 and R8SKAM1>1.]		
Notes	Lest diskusjoner om SKAM på andre nettsider eller i sosiale medier (Hvordan har du pleid å følge med på SKAM?)		
Value	Label	Cases	Percentage
0		475	<div><div></div></div> 5.5%
1	Read discussions about SKAM on other websites or in social media	95	<div><div></div></div> 1.1%
97	No answer	16	<div><div></div></div> 0.2%
98	Not asked	8026	<div><div></div></div> 93.2%
Sysmiss		1	
Warning: these figures indicate the number of cases found in the data file. They cannot be interpreted as summary statistics of the population of interest.			
# r8skam2_8: Usually followed SKAM by: Written comments about SKAM on official website			
Information	[Type= discrete] [Format=numeric] [Range= 1-1] [Missing=*]		
Statistics [NW/ W]	[Valid=8612 /-] [Invalid=1 /-]		
Pre-question	How have you usually followed SKAM? Several answers are possible		
Literal question	Written comments about SKAM on the official website (skam.p3.no)		
Interviewer's instructions	[Asked if v=3 and R8SKAM1>1.]		
Notes	Skrevet kommentarer om SKAM på den offisielle nettsiden (skam.p3.no) (Hvordan har du pleid å følge med på SKAM?)		
Value	Label	Cases	Percentage
0		561	<div><div></div></div> 6.5%
1	Written comments about SKAM on the official website (skam.p3.no)	9	<div><div></div></div> 0.1%
97	No answer	16	<div><div></div></div> 0.2%
98	Not asked	8026	<div><div></div></div> 93.2%
Sysmiss		1	

# r8skam2_8: Usually followed SKAM by: Written comments about SKAM on official website			
Warning: these figures indicate the number of cases found in the data file. They cannot be interpreted as summary statistics of the population of interest.			
# r8skam2_9: Usually followed SKAM by: Written comments about SKAM on other websites/social media			
Information	[Type= discrete] [Format=numeric] [Range= 1-1] [Missing=*]		
Statistics [NW/ W]	[Valid=8612 /-] [Invalid=1 /-]		
Pre-question	How have you usually followed SKAM? Several answers are possible		
Literal question	Written comments about SKAM on other websites or in social media		
Interviewer's instructions	[Asked if v=3 and R8SKAM1>1.]		
Notes	Skrevet kommentarer om SKAM på andre nettsider eller i sosiale medier (Hvordan har du pleid å følge med på SKAM?)		
Value	Label	Cases	Percentage
0		560	6.5%
1	Written comments about SKAM on other websites or in social media	10	0.1%
97	No answer	16	0.2%
98	Not asked	8026	93.2%
Sysmiss		1	
Warning: these figures indicate the number of cases found in the data file. They cannot be interpreted as summary statistics of the population of interest.			
# r8skam3: How often do you check the official SKAM website in the middle of a season?			
Information	[Type= discrete] [Format=numeric] [Range= 1-4] [Missing=*]		
Statistics [NW/ W]	[Valid=8612 /-] [Invalid=1 /-]		
Literal question	How often do you check the official SKAM website when it is in the middle of a season?		
Interviewer's instructions	[Asked if v=3 and R8SKAM2_3=1 or R8SKAM2_6=1 or R8SKAM2_8=1.]		
Notes	Hvor ofte sjekker du den offisielle nettsiden til SKAM når det er midt i en sesong?		
Value	Label	Cases	Percentage
1	Rarely	66	0.8%
2	Weekly	66	0.8%
3	Daily	55	0.6%
4	Several times per day	36	0.4%
97	No answer	0	
98	Not asked	8389	97.4%
Sysmiss		1	
Warning: these figures indicate the number of cases found in the data file. They cannot be interpreted as summary statistics of the population of interest.			
# r8skam4_1: Other than the official websites visited to discuss/read about SKAM: Facebook			
Information	[Type= discrete] [Format=numeric] [Range= 1-1] [Missing=*]		
Statistics [NW/ W]	[Valid=8612 /-] [Invalid=1 /-]		
Pre-question	Which other websites than the official sites at nrk.no and Instagram have you visited to discuss or read about SKAM? Several answers are possible		
Literal question	Facebook		
Interviewer's instructions	[Asked if v=3 and R8SKAM2_6=1 or R8SKAM2_7=1 or R8SKAM2_8=1 or R8SKAM2_9=1.]		
Notes	Facebook (Hvilke andre nettsteder enn de offisielle sidene på nrk.no og Instagram har du besøkt for å diskutere eller		
Value	Label	Cases	Percentage
0		78	0.9%
1	Facebook	69	0.8%

# r8skam4_1: Other than the official websites visited to discuss/read about SKAM: Facebook			
Value	Label	Cases	Percentage
97	No answer	1	0.0%
98	Not asked	8464	98.3%
Sysmiss		1	
Warning: these figures indicate the number of cases found in the data file. They cannot be interpreted as summary statistics of the population of interest.			
# r8skam4_2: Other than the official websites visited to discuss/read about SKAM: Tumblr			
Information	[Type= discrete] [Format=numeric] [Range= 1-1] [Missing=*]		
Statistics [NW/ W]	[Valid=8612 /-] [Invalid=1 /-]		
Pre-question	Which other websites than the official sites at nrk.no and Instagram have you visited to discuss or read about SKAM? Several answers are possible		
Literal question	Tumblr		
Interviewer's instructions	[Asked if v=3 and R8SKAM2_6=1 or R8SKAM2_7=1 or R8SKAM2_8=1 or R8SKAM2_9=2.]		
Notes	Tumblr (Hvilke andre nettsteder enn de offisielle sidene på nrk.no og Instagram har du besøkt for å diskutere eller le		
Value	Label	Cases	Percentage
0		142	1.6%
1	Tumblr	5	0.1%
97	No answer	1	0.0%
98	Not asked	8464	98.3%
Sysmiss		1	
Warning: these figures indicate the number of cases found in the data file. They cannot be interpreted as summary statistics of the population of interest.			
# r8skam4_3: Other than the official websites visited to discuss/read about SKAM: Reddit			
Information	[Type= discrete] [Format=numeric] [Range= 1-1] [Missing=*]		
Statistics [NW/ W]	[Valid=8612 /-] [Invalid=1 /-]		
Pre-question	Which other websites than the official sites at nrk.no and Instagram have you visited to discuss or read about SKAM? Several answers are possible		
Literal question	Reddit		
Interviewer's instructions	[Asked if v=3 and R8SKAM2_6=1 or R8SKAM2_7=1 or R8SKAM2_8=1 or R8SKAM2_9=3.]		
Notes	Reddit (Hvilke andre nettsteder enn de offisielle sidene på nrk.no og Instagram har du besøkt for å diskutere eller le		
Value	Label	Cases	Percentage
0		146	1.7%
1	Reddit	1	0.0%
97	No answer	1	0.0%
98	Not asked	8464	98.3%
Sysmiss		1	
Warning: these figures indicate the number of cases found in the data file. They cannot be interpreted as summary statistics of the population of interest.			
# r8skam4_4: Other than the official websites visited to discuss/read about SKAM: Twitter			
Information	[Type= discrete] [Format=numeric] [Range= 1-1] [Missing=*]		
Statistics [NW/ W]	[Valid=8612 /-] [Invalid=1 /-]		
Pre-question	Which other websites than the official sites at nrk.no and Instagram have you visited to discuss or read about SKAM? Several answers are possible		
Literal question	Twitter		
Interviewer's instructions	[Asked if v=3 and R8SKAM2_6=1 or R8SKAM2_7=1 or R8SKAM2_8=1 or R8SKAM2_9=4.]		
Notes	Twitter (Hvilke andre nettsteder enn de offisielle sidene på nrk.no og Instagram har du besøkt for å diskutere eller l		

# r8skam4_4: Other than the official websites visited to discuss/read about SKAM: Twitter			
Value	Label	Cases	Percentage
0		141	1.6%
1	Twitter	6	0.1%
97	No answer	1	0.0%
98	Not asked	8464	98.3%
Sysmiss		1	
Warning: these figures indicate the number of cases found in the data file. They cannot be interpreted as summary statistics of the population of interest.			
# r8skam4_5: Other than the official websites visited to discuss/read about SKAM: Other			
Information	[Type= discrete] [Format=numeric] [Range= 1-1] [Missing=*]		
Statistics [NW/ W]	[Valid=8612 /-] [Invalid=1 /-]		
Pre-question	Which other websites than the official sites at nrk.no and Instagram have you visited to discuss or read about SKAM? Several answers are possible		
Literal question	Other		
Interviewer's instructions	[Asked if v=3 and R8SKAM2_6=1 or R8SKAM2_7=1 or R8SKAM2_8=1 or R8SKAM2_9=5.]		
Notes	Annet (Hvilke andre nettstedene enn de offisielle sidene på nrk.no og Instagram har du besøkt for å diskutere eller les		
Value	Label	Cases	Percentage
0		128	1.5%
1	Other	19	0.2%
97	No answer	1	0.0%
98	Not asked	8464	98.3%
Sysmiss		1	
Warning: these figures indicate the number of cases found in the data file. They cannot be interpreted as summary statistics of the population of interest.			
# r8skam4_5_other: Other than the official websites visited to discuss/read about SKAM: Other [anonymized]			
Information	[Type= discrete] [Format=character] [Missing=*]		
Statistics [NW/ W]	[Valid=0 /-]		
Pre-question	Which other websites than the official sites at nrk.no and Instagram have you visited to discuss or read about SKAM? Several answers are possible		
Literal question	Annet		
Interviewer's instructions	[Asked if v=3 and R8SKAM2_6=1 or R8SKAM2_7=1 or R8SKAM2_8=1 or R8SKAM2_9=6.] [Data withheld for the sake of anonymity]		
Notes	Annet (Hvilke andre nettstedene enn de offisielle sidene på nrk.no og Instagram har du besøkt for å diskutere eller les		
# r8skam4_6: Other than the official websites visited to discuss/read about SKAM: None			
Information	[Type= discrete] [Format=numeric] [Range= 1-1] [Missing=*]		
Statistics [NW/ W]	[Valid=8612 /-] [Invalid=1 /-]		
Pre-question	Which other websites than the official sites at nrk.no and Instagram have you visited to discuss or read about SKAM? Several answers are possible		
Literal question	None		
Interviewer's instructions	[Asked if v=3 and R8SKAM2_6=1 or R8SKAM2_7=1 or R8SKAM2_8=1 or R8SKAM2_9=7.]		
Notes	Ingen (Hvilke andre nettstedene enn de offisielle sidene på nrk.no og Instagram har du besøkt for å diskutere eller les		
Value	Label	Cases	Percentage
0		82	1.0%
1	None	65	0.8%
97	No answer	1	0.0%

# r8skam4_6: Other than the official websites visited to discuss/read about SKAM: None			
Value	Label	Cases	Percentage
98	Not asked	8464	<div></div> 98.3%
Sysmiss		1	
Warning: these figures indicate the number of cases found in the data file. They cannot be interpreted as summary statistics of the population of interest.			
# r8pad7: Referendum on the merging of municipalities has been held in your municipality the last couple of years			
Information	[Type= discrete] [Format=numeric] [Range= 1-3] [Missing=*]		
Statistics [NW/ W]	[Valid=8612 /-] [Invalid=1 /-]		
Pre-question	We want to know more about what people think about the use of referendums in cases involving the merging of municipalities.		
Literal question	Firstly, has a referendum on the merging of municipalities been held in your municipality during the last couple of years?		
Interviewer's instructions	[Asked if v=3.]		
Notes	Vi ønsker å vite mer om hvordan folk ser på bruken av folkeavstemming i saker som handler om kommunesammenslåing.Før		
Value	Label	Cases	Percentage
1	Yes	610	<div></div> 7.1%
2	No	1258	<div></div> 14.6%
3	Don't know	225	<div></div> 2.6%
97	No answer	21	<div></div> 0.2%
98	Not asked	6498	<div></div> 75.5%
Sysmiss		1	
Warning: these figures indicate the number of cases found in the data file. They cannot be interpreted as summary statistics of the population of interest.			
# r8pad8: Supporter/opponent of your municipality merging with other municipalities			
Information	[Type= discrete] [Format=numeric] [Range= 1-7] [Missing=*]		
Statistics [NW/ W]	[Valid=8612 /-] [Invalid=1 /-]		
Literal question	How strong a supporter or opponent are you of the municipality you live in merging with one or more other municipalities?		
Interviewer's instructions	[Asked if v=3.]		
Notes	Hvor sterk tilhenger eller motstander er du av at kommunen du bor i slår seg sammen med en eller flere andre kommuner?		
Value	Label	Cases	Percentage
1	Very strong supporter	141	<div></div> 1.6%
2	Strong supporter	205	<div></div> 2.4%
3	Fairly strong supporter	328	<div></div> 3.8%
4	Neither supporter or opponent	934	<div></div> 10.8%
5	Fairly strong opponent	241	<div></div> 2.8%
6	Strong opponent	111	<div></div> 1.3%
7	Very strong opponent	102	<div></div> 1.2%
97	No answer	52	<div></div> 0.6%
98	Not asked	6498	<div></div> 75.5%
Sysmiss		1	
Warning: these figures indicate the number of cases found in the data file. They cannot be interpreted as summary statistics of the population of interest.			
# r8pad9_ran: [Randomizes if v=3. Randomly chooses if R8PAD9A_1 or R8PAD9A_2 should be asked to the respondent.]			
Information	[Type= discrete] [Format=numeric] [Range= 1-2] [Missing=*]		
Statistics [NW/ W]	[Valid=2108 /-] [Invalid=6505 /-]		
Interviewer's instructions	[Randomizes if v=3. Randomly chooses if R8PAD9A_1 or R8PAD9A_2 should be asked to the respondent.]		

r8pad9_ran: [Randomizes if v=3. Randomly chooses if R8PAD9A_1 or R8PAD9A_2 should be asked to the respondent.]

Value	Label	Cases	Percentage
1	Respondent is asked R8PAD9_1	1036	49.1%
2	Respondent is asked R8PAD9_2	1072	50.9%
Sysmiss		6505	

Warning: these figures indicate the number of cases found in the data file. They cannot be interpreted as summary statistics of the population of interest.

r8pad9a_1: Referendum merging of municipalities, acceptable decision: Narrow majority "No", citizen surveys majority "Yes", merger

Information	[Type= discrete] [Format=numeric] [Range= 1-5] [Missing=*]
Statistics [NW/ W]	[Valid=8612 /-] [Invalid=1 /-]
Pre-question	Imagine a hypothetical situation where a referendum was conducted on the merging of municipalities. It turned out that a narrow majority voted "No" to the merger. At the same time several citizen surveys held over a period of time had shown a majority in favour of merging. After careful consideration, the municipal council decides to confirm the merger.
Literal question	Regardless of your view on the merging of municipalities; to what extent do you think the municipal council's decision in this case would be acceptable?
Interviewer's instructions	[Asked if v=3 and R8PAD9_ran=1.]
Notes	Se for deg en tenkt situasjon hvor det ble gjennomført folkeavstemming om kommunesammenslåing. Det viste seg at et knap

Value	Label	Cases	Percentage
1	To a very great degree	82	1.0%
2	To a great degree	219	2.5%
3	To some degree	333	3.9%
4	To a small degree	234	2.7%
5	Not at all	139	1.6%
97	No answer	29	0.3%
98	Not asked	7576	88.0%
Sysmiss		1	

Warning: these figures indicate the number of cases found in the data file. They cannot be interpreted as summary statistics of the population of interest.

r8pad9a_2: Referendum merging of municipalities, acceptable decision: Narrow majority "Yes", citizen surveys majority "Yes", not merger

Information	[Type= discrete] [Format=numeric] [Range= 1-5] [Missing=*]
Statistics [NW/ W]	[Valid=8612 /-] [Invalid=1 /-]
Pre-question	Imagine a hypothetical situation where a referendum was conducted on the merging of municipalities. It turned out that a narrow majority voted "yes" to the merger. At the same time several citizen surveys held over a period of time had shown a majority in favour of merging. After careful consideration, the municipal council decides to remain as a separate municipality.
Literal question	Regardless of your view on the merging of municipalities; to what extent do you think the municipal council's decision in this case would be acceptable?
Interviewer's instructions	[Asked if v=3 and R8PAD9_ran=2.]
Notes	Se for deg en tenkt situasjon hvor det ble gjennomført folkeavstemming om kommunesammenslåing. Det viste seg at et knap

Value	Label	Cases	Percentage
1	To a very great degree	38	0.4%
2	To a great degree	134	1.6%
3	To some degree	284	3.3%
4	To a small degree	396	4.6%
5	Not at all	197	2.3%
97	No answer	23	0.3%

r8pad9a_2: Referendum merging of municipalities, acceptable decision: Narrow majority "Yes", citizen surveys majority "Yes", not merger

Value	Label	Cases	Percentage
98	Not asked	7540	87.6%
Sysmiss		1	

Warning: these figures indicate the number of cases found in the data file. They cannot be interpreted as summary statistics of the population of interest.

r8pad2_dimranlabel1_0: [Randomizes if v=3. Characteristic 1 for news source 1.]

Information	[Type= discrete] [Format=character] [Missing=*]
Statistics [NW/ W]	[Valid=2107 /-]
Interviewer's instructions	[Randomizes if v=3. Characteristic 1 for news source 1.]

Value	Label	Cases	Percentage
Arbeiderpartiet		16	0.8%
En liten andel underholdningsny		86	4.1%
Fremskrittspartiet		30	1.4%
Få brudd		95	4.5%
Få lesere		136	6.5%
Har ikke kommentarfelt		75	3.6%
Har ikke underholdningsny		88	4.2%
Hovedsakelig underholdningsny		83	3.9%
Høyre		30	1.4%
Ingen		30	1.4%
Ingen brudd		74	3.5%
Ja, men bruker ikke reklame som ligner på nyheter		80	3.8%
Ja, men journalistene deltar ikke i kommentarfeltet		91	4.3%
Ja, og bruker reklame som ligner på nyheter		84	4.0%
Ja, og journalistene deltar i kommentarfeltet		90	4.3%
Kristelig Folkeparti		31	1.5%
Mange brudd		97	4.6%
Mange lesere		151	7.2%
Miljøpartiet De Grønne		24	1.1%
Nei		101	4.8%
Nettavis (uten papiravis)		78	3.7%
Nettsted/blogg		73	3.5%

r8pad2_dimranlabel1_0: [Randomizes if v=3. Characteristic 1 for news source 1.]

Value	Label	Cases	Percentage
Omtrent 100 år siden		100	4.7%
Omtrent 50 år siden		87	4.1%
Omtrent fem år siden		104	4.9%
Papiravis og nettavis		83	3.9%
Rødt		25	1.2%
Senterpartiet		20	0.9%
Sosialistisk Venstreparti		24	1.1%
Venstre		21	1.0%

Warning: these figures indicate the number of cases found in the data file. They cannot be interpreted as summary statistics of the population of interest.

r8pad2_dimranlabel1_1: [Randomizes if v=3. Characteristic 2 for news source 1.]

Information	[Type= discrete] [Format=character] [Missing=*]
Statistics [NW/ W]	[Valid=2107 /-]
Interviewer's instructions	[Randomizes if v=3. Characteristic 2 for news source 1.]

Value	Label	Cases	Percentage
Arbeiderpartiet		22	1.0%
En liten andel underholdningsny		85	4.0%
Fremskrittspartiet		28	1.3%
Få brudd		88	4.2%
Få lesere		146	6.9%
Har ikke kommentarfelt		68	3.2%
Har ikke underholdningsny		84	4.0%
Hovedsakelig underholdningsny		92	4.4%
Høyre		23	1.1%
Ingen		28	1.3%
Ingen brudd		93	4.4%
Ja, men bruker ikke reklame som ligner på nyheter		88	4.2%
Ja, men journalistene deltar ikke i kommentarfeltet		97	4.6%
Ja, og bruker reklame som ligner på nyheter		96	4.6%
Ja, og journalistene deltar i kommentarfeltet		85	4.0%
Kristelig Folkeparti		29	1.4%

r8pad2_dimranlabel1_1: [Randomizes if v=3. Characteristic 2 for news source 1.]

Value	Label	Cases	Percentage
Mange brudd		78	3.7%
Mange lesere		126	6.0%
Miljøpartiet De Grønne		27	1.3%
Nei		75	3.6%
Nettavis (uten papiravis)		94	4.5%
Nettsted/blogg		105	5.0%
Omtrent 100 år siden		96	4.6%
Omtrent 50 år siden		99	4.7%
Omtrent fem år siden		67	3.2%
Papiravis og nettavis		96	4.6%
Rødt		24	1.1%
Senterpartiet		24	1.1%
Sosialistisk Venstreparti		16	0.8%
Venstre		28	1.3%

Warning: these figures indicate the number of cases found in the data file. They cannot be interpreted as summary statistics of the population of interest.

r8pad2_dimranlabel1_2: [Randomizes if v=3. Characteristic 3 for news source 1.]

Information	[Type= discrete] [Format=character] [Missing=*]
Statistics [NW/ W]	[Valid=2107 /-]
Interviewer's instructions	[Randomizes if v=3. Characteristic 3 for news source 1.]

Value	Label	Cases	Percentage
Arbeiderpartiet		31	1.5%
En liten andel underholdningsny		88	4.2%
Fremskrittspartiet		25	1.2%
Få brudd		91	4.3%
Få lesere		147	7.0%
Har ikke kommentarfelt		69	3.3%
Har ikke underholdningsny		78	3.7%
Hovedsakelig underholdningsny		91	4.3%
Høyre		23	1.1%
Ingen		26	1.2%
Ingen brudd		74	3.5%
Ja, men bruker ikke reklame som ligner på nyheter		92	4.4%
Ja, men journalistene deltar ikke i kommentarfeltet		110	5.2%





r8pad2_dimranlabel1_2: [Randomizes if v=3. Characteristic 3 for news source 1.]

Value	Label	Cases	Percentage
Ja, og bruker reklame som ligner på nyheter		89	4.2%
Ja, og journalistene deltar i kommentarfeltet		94	4.5%
Kristelig Folkeparti		21	1.0%
Mange brudd		86	4.1%
Mange lesere		128	6.1%
Miljøpartiet De Grønne		28	1.3%
Nei		67	3.2%
Nettavis (uten papiravis)		98	4.7%
Nettsted/blogg		91	4.3%
Omtrent 100 år siden		96	4.6%
Omtrent 50 år siden		77	3.7%
Omtrent fem år siden		86	4.1%
Papiravis og nettavis		86	4.1%
Rødt		29	1.4%
Senterpartiet		35	1.7%
Sosialistisk Venstreparti		23	1.1%
Venstre		28	1.3%

Warning: these figures indicate the number of cases found in the data file. They cannot be interpreted as summary statistics of the population of interest.

# r8pad2_dimranlabel1_3: [Randomizes if v=3. Characteristic 4 for news source 1.]			
Information		[Type= discrete] [Format=character] [Missing=*]	
Statistics [NW/ W]		[Valid=2107 /-]	
Interviewer's instructions		[Randomizes if v=3. Characteristic 4 for news source 1.]	
Value	Label	Cases	Percentage
Arbeiderpartiet		28	1.3%
En liten andel underholdningsny		101	4.8%
Fremskrittspartiet		28	1.3%
Få brudd		87	4.1%
Få lesere		147	7.0%
Har ikke kommentarfelt		91	4.3%
Har ikke underholdningsny		84	4.0%
Hovedsakelig underholdningsny		94	4.5%
Høyre		24	1.1%
Ingen		33	1.6%
Ingen brudd		94	4.5%
Ja, men bruker ikke reklame som ligner på nyheter		83	3.9%
Ja, men journalistene deltar ikke i kommentarfeltet		83	3.9%
Ja, og bruker reklame som ligner på nyheter		79	3.7%
Ja, og journalistene deltar i kommentarfeltet		68	3.2%
Kristelig Folkeparti		31	1.5%
Mange brudd		81	3.8%
Mange lesere		143	6.8%
Miljøpartiet De Grønne		37	1.8%
Nei		82	3.9%
Nettavis (uten papiravis)		64	3.0%
Nettsted/blogg		79	3.7%
Omtrent 100 år siden		81	3.8%
Omtrent 50 år siden		88	4.2%
Omtrent fem år siden		96	4.6%
Papiravis og nettavis		94	4.5%




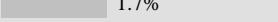
















r8pad2_dimranlabel1_3: [Randomizes if v=3. Characteristic 4 for news source 1.]

Value	Label	Cases	Percentage
Rødt		26	 1.2%
Senterpartiet		27	 1.3%
Sosialistisk Venstreparti		26	 1.2%
Venstre		28	 1.3%

Warning: these figures indicate the number of cases found in the data file. They cannot be interpreted as summary statistics of the population of interest.

r8pad2_dimranlabel1_4: [Randomizes if v=3. Characteristic 5 for news source 1.]

Information	[Type= discrete] [Format=character] [Missing=*]
Statistics [NW/ W]	[Valid=2107 /-]
Interviewer's instructions	[Randomizes if v=3. Characteristic 5 for news source 1.]

Value	Label	Cases	Percentage
Arbeiderpartiet		26	 1.2%
En liten andel underholdningsny		101	 4.8%
Fremskrittspartiet		35	 1.7%
Få brudd		83	 3.9%
Få lesere		128	 6.1%
Har ikke kommentarfelt		86	 4.1%
Har ikke underholdningsny		83	 3.9%
Hovedsakelig underholdningsny		87	 4.1%
Høyre		17	 0.8%
Ingen		25	 1.2%
Ingen brudd		82	 3.9%
Ja, men bruker ikke reklame som ligner på nyheter		81	 3.8%
Ja, men journalistene deltar ikke i kommentarfeltet		101	 4.8%
Ja, og bruker reklame som ligner på nyheter		85	 4.0%
Ja, og journalistene deltar i kommentarfeltet		79	 3.7%
Kristelig Folkeparti		21	 1.0%
Mange brudd		93	 4.4%
Mange lesere		126	 6.0%
Miljøpartiet De Grønne		27	 1.3%
Nei		92	 4.4%
Nettavis (uten papiravis)		96	 4.6%

r8pad2_dimranlabel1_4: [Randomizes if v=3. Characteristic 5 for news source 1.]

Value	Label	Cases	Percentage
Nettsted/blogg		111	5.3%
Omtrent 100 år siden		88	4.2%
Omtrent 50 år siden		86	4.1%
Omtrent fem år siden		76	3.6%
Papiravis og nettavis		89	4.2%
Rødt		25	1.2%
Senterpartiet		28	1.3%
Sosialistisk Venstreparti		23	1.1%
Venstre		27	1.3%

Warning: these figures indicate the number of cases found in the data file. They cannot be interpreted as summary statistics of the population of interest.

r8pad2_dimranlabel1_5: [Randomizes if v=3. Characteristic 6 for news source 1.]

Information	[Type= discrete] [Format=character] [Missing=*]
Statistics [NW/ W]	[Valid=2107 /-]
Interviewer's instructions	[Randomizes if v=3. Characteristic 6 for news source 1.]

Value	Label	Cases	Percentage
Arbeiderpartiet		24	1.1%
En liten andel underholdningsny		79	3.7%
Fremskrittspartiet		31	1.5%
Få brudd		91	4.3%
Få lesere		133	6.3%
Har ikke kommentarfelt		86	4.1%
Har ikke underholdningsny		91	4.3%
Hovedsakelig underholdningsny		90	4.3%
Høyre		29	1.4%
Ingen		29	1.4%
Ingen brudd		74	3.5%
Ja, men bruker ikke reklame som ligner på nyheter		96	4.6%
Ja, men journalistene deltar ikke i kommentarfeltet		82	3.9%
Ja, og bruker reklame som ligner på nyheter		91	4.3%
Ja, og journalistene deltar i kommentarfeltet		100	4.7%

r8pad2_dimranlabel1_5: [Randomizes if v=3. Characteristic 6 for news source 1.]

Value	Label	Cases	Percentage
Kristelig Folkeparti		34	<div></div> 1.6%
Mange brudd		117	<div></div> 5.6%
Mange lesere		104	<div></div> 4.9%
Miljøpartiet De Grønne		23	<div></div> 1.1%
Nei		86	<div></div> 4.1%
Nettavis (uten papiravis)		78	<div></div> 3.7%
Nettsted/blogg		97	<div></div> 4.6%
Omtrent 100 år siden		86	<div></div> 4.1%
Omtrent 50 år siden		83	<div></div> 3.9%
Omtrent fem år siden		96	<div></div> 4.6%
Papiravis og nettavis		79	<div></div> 3.7%
Rødt		18	<div></div> 0.9%
Senterpartiet		28	<div></div> 1.3%
Sosialistisk Venstreparti		21	<div></div> 1.0%
Venstre		31	<div></div> 1.5%

Warning: these figures indicate the number of cases found in the data file. They cannot be interpreted as summary statistics of the population of interest.

r8pad2_dimranlabel1_6: [Randomizes if v=3. Characteristic 7 for news source 1.]

Information	[Type= discrete] [Format=character] [Missing=*]
Statistics [NW/ W]	[Valid=2107 /-]
Interviewer's instructions	[Randomizes if v=3. Characteristic 7 for news source 1.]

Value	Label	Cases	Percentage
Arbeiderpartiet		28	<div></div> 1.3%
En liten andel underholdningsny		87	<div></div> 4.1%
Fremskrittspartiet		38	<div></div> 1.8%
Få brudd		78	<div></div> 3.7%
Få lesere		119	<div></div> 5.6%
Har ikke kommentarfelt		101	<div></div> 4.8%
Har ikke underholdningsny		80	<div></div> 3.8%
Hovedsakelig underholdningsny		101	<div></div> 4.8%
Høyre		22	<div></div> 1.0%
Ingen		17	<div></div> 0.8%
Ingen brudd		91	<div></div> 4.3%
Ja, men bruker ikke reklame som ligner på nyheter		96	<div></div> 4.6%

r8pad2_dimranlabel1_6: [Randomizes if v=3. Characteristic 7 for news source 1.]

Value	Label	Cases	Percentage
Ja, men journalistene deltar ikke i kommentarfeltet		87	<div></div> 4.1%
Ja, og bruker reklame som ligner på nyheter		99	<div></div> 4.7%
Ja, og journalistene deltar i kommentarfeltet		84	<div></div> 4.0%
Kristelig Folkeparti		19	<div></div> 0.9%
Mange brudd		85	<div></div> 4.0%
Mange lesere		124	<div></div> 5.9%
Miljøpartiet De Grønne		31	<div></div> 1.5%
Nei		91	<div></div> 4.3%
Nettavis (uten papiravis)		85	<div></div> 4.0%
Nettsted/blogg		78	<div></div> 3.7%
Omtrent 100 år siden		81	<div></div> 3.8%
Omtrent 50 år siden		103	<div></div> 4.9%
Omtrent fem år siden		81	<div></div> 3.8%
Papiravis og nettavis		83	<div></div> 3.9%
Rødt		33	<div></div> 1.6%
Senterpartiet		33	<div></div> 1.6%
Sosialistisk Venstreparti		26	<div></div> 1.2%
Venstre		26	<div></div> 1.2%

Warning: these figures indicate the number of cases found in the data file. They cannot be interpreted as summary statistics of the population of interest.

r8pad2_dimranlabel1_7: [Randomizes if v=3. Characteristic 8 for news source 1.]

Information	[Type= discrete] [Format=character] [Missing=*]		
Statistics [NW/ W]	[Valid=2107 /-]		
Interviewer's instructions	[Randomizes if v=3. Characteristic 8 for news source 1.]		
Value	Label	Cases	Percentage
Arbeiderpartiet		28	<div></div> 1.3%
En liten andel underholdningsny		89	<div></div> 4.2%
Fremskrittspartiet		34	<div></div> 1.6%
Få brudd		94	<div></div> 4.5%
Få lesere		128	<div></div> 6.1%
Har ikke kommentarfelt		91	<div></div> 4.3%
Har ikke underholdningsny		83	<div></div> 3.9%

r8pad2_dimranlabel1_7: [Randomizes if v=3. Characteristic 8 for news source 1.]

Value	Label	Cases	Percentage
Hovedsakelig underholdningsny		82	3.9%
Høyre		25	1.2%
Ingen		29	1.4%
Ingen brudd		94	4.5%
Ja, men bruker ikke reklame som ligner på nyheter		105	5.0%
Ja, men journalistene deltar ikke i kommentarfeltet		97	4.6%
Ja, og bruker reklame som ligner på nyheter		82	3.9%
Ja, og journalistene deltar i kommentarfeltet		92	4.4%
Kristelig Folkeparti		21	1.0%
Mange brudd		87	4.1%
Mange lesere		121	5.7%
Miljøpartiet De Grønne		26	1.2%
Nei		87	4.1%
Nettavis (uten papiravis)		82	3.9%
Nettsted/blogg		83	3.9%
Omtrent 100 år siden		75	3.6%
Omtrent 50 år siden		84	4.0%
Omtrent fem år siden		91	4.3%
Papiravis og nettavis		105	5.0%
Rødt		19	0.9%
Senterpartiet		23	1.1%
Sosialistisk Venstreparti		30	1.4%
Venstre		20	0.9%

Warning: these figures indicate the number of cases found in the data file. They cannot be interpreted as summary statistics of the population of interest.

r8pad2_dimranlabel2_0: [Randomizes if v=3. Characteristic 1 for news source 2.]

Information	[Type= discrete] [Format=character] [Missing=*]		
Statistics [NW/ W]	[Valid=2107 /-]		
Interviewer's instructions	[Randomizes if v=3. Characteristic 1 for news source 2.]		
Value	Label	Cases	Percentage
Arbeiderpartiet		25	1.2%

r8pad2_dimranlabel2_0: [Randomizes if v=3. Characteristic 1 for news source 2.]

Value	Label	Cases	Percentage
En liten andel underholdningsny		83	3.9%
Fremskrittspartiet		24	1.1%
Få brudd		82	3.9%
Få lesere		161	7.6%
Har ikke kommentarfelt		81	3.8%
Har ikke underholdningsny		93	4.4%
Hovedsakelig underholdningsny		81	3.8%
Høyre		33	1.6%
Ingen		15	0.7%
Ingen brudd		86	4.1%
Ja, men bruker ikke reklame som ligner på nyheter		89	4.2%
Ja, men journalistene deltar ikke i kommentarfeltet		91	4.3%
Ja, og bruker reklame som ligner på nyheter		83	3.9%
Ja, og journalistene deltar i kommentarfeltet		84	4.0%
Kristelig Folkeparti		25	1.2%
Mange brudd		98	4.7%
Mange lesere		126	6.0%
Miljøpartiet De Grønne		31	1.5%
Nei		93	4.4%
Nettavis (uten papiravis)		65	3.1%
Nettsted/blogg		85	4.0%
Omtrent 100 år siden		110	5.2%
Omtrent 50 år siden		85	4.0%
Omtrent fem år siden		96	4.6%
Papiravis og nettavis		84	4.0%
Rødt		29	1.4%
Senterpartiet		27	1.3%
Sosialistisk Venstreparti		23	1.1%
Venstre		19	0.9%

Warning: these figures indicate the number of cases found in the data file. They cannot be interpreted as summary statistics of the population of interest.

# r8pad2_dimranlabel2_1: [Randomizes if v=3. Characteristic 2 for news source 2.]				
Information		[Type= discrete] [Format=character] [Missing=*]		
Statistics [NW/ W]		[Valid=2107 /-]		
Interviewer's instructions		[Randomizes if v=3. Characteristic 2 for news source 2.]		
Value	Label	Cases	Percentage	
Arbeiderpartiet		22	<div></div>	1.0%
En liten andel underholdningsny		96	<div></div>	4.6%
Fremskrittspartiet		23	<div></div>	1.1%
Få brudd		72	<div></div>	3.4%
Få lesere		140	<div></div>	6.6%
Har ikke kommentarfelt		88	<div></div>	4.2%
Har ikke underholdningsny		89	<div></div>	4.2%
Hovedsakelig underholdningsny		76	<div></div>	3.6%
Høyre		27	<div></div>	1.3%
Ingen		28	<div></div>	1.3%
Ingen brudd		91	<div></div>	4.3%
Ja, men bruker ikke reklame som ligner på nyheter		104	<div></div>	4.9%
Ja, men journalistene deltar ikke i kommentarfeltet		87	<div></div>	4.1%
Ja, og bruker reklame som ligner på nyheter		80	<div></div>	3.8%
Ja, og journalistene deltar i kommentarfeltet		75	<div></div>	3.6%
Kristelig Folkeparti		29	<div></div>	1.4%
Mange brudd		96	<div></div>	4.6%
Mange lesere		132	<div></div>	6.3%
Miljøpartiet De Grønne		30	<div></div>	1.4%
Nei		75	<div></div>	3.6%
Nettavis (uten papiravis)		105	<div></div>	5.0%
Nettsted/blogg		94	<div></div>	4.5%
Omtrent 100 år siden		86	<div></div>	4.1%
Omtrent 50 år siden		83	<div></div>	3.9%
Omtrent fem år siden		93	<div></div>	4.4%
Papiravis og nettavis		96	<div></div>	4.6%

# r8pad2_dimranlabel2_1: [Randomizes if v=3. Characteristic 2 for news source 2.]			
Value	Label	Cases	Percentage
Rødt		18	<div></div> 0.9%
Senterpartiet		28	<div></div> 1.3%
Sosialistisk Venstreparti		19	<div></div> 0.9%
Venstre		25	<div></div> 1.2%
Warning: these figures indicate the number of cases found in the data file. They cannot be interpreted as summary statistics of the population of interest.			
# r8pad2_dimranlabel2_2: [Randomizes if v=3. Characteristic 3 for news source 2.]			
Information	[Type= discrete] [Format=character] [Missing=*]		
Statistics [NW/ W]	[Valid=2107 /-]		
Interviewer's instructions	[Randomizes if v=3. Characteristic 3 for news source 2.]		
Value	Label	Cases	Percentage
Arbeiderpartiet		23	<div></div> 1.1%
En liten andel underholdningsny		87	<div></div> 4.1%
Fremskrittspartiet		26	<div></div> 1.2%
Få brudd		76	<div></div> 3.6%
Få lesere		133	<div></div> 6.3%
Har ikke kommentarfelt		88	<div></div> 4.2%
Har ikke underholdningsny		91	<div></div> 4.3%
Hovedsakelig underholdningsny		79	<div></div> 3.7%
Høyre		29	<div></div> 1.4%
Ingen		25	<div></div> 1.2%
Ingen brudd		93	<div></div> 4.4%
Ja, men bruker ikke reklame som ligner på nyheter		83	<div></div> 3.9%
Ja, men journalistene deltar ikke i kommentarfeltet		99	<div></div> 4.7%
Ja, og bruker reklame som ligner på nyheter		85	<div></div> 4.0%
Ja, og journalistene deltar i kommentarfeltet		86	<div></div> 4.1%
Kristelig Folkeparti		26	<div></div> 1.2%
Mange brudd		82	<div></div> 3.9%
Mange lesere		142	<div></div> 6.7%
Miljøpartiet De Grønne		26	<div></div> 1.2%
Nei		80	<div></div> 3.8%
Nettavis (uten papiravis)		105	<div></div> 5.0%

r8pad2_dimranlabel2_2: [Randomizes if v=3. Characteristic 3 for news source 2.]

Value	Label	Cases	Percentage
Nettsted/blogg		81	3.8%
Omtrent 100 år siden		86	4.1%
Omtrent 50 år siden		94	4.5%
Omtrent fem år siden		79	3.7%
Papiravis og nettavis		89	4.2%
Rødt		28	1.3%
Senterpartiet		34	1.6%
Sosialistisk Venstreparti		22	1.0%
Venstre		30	1.4%

Warning: these figures indicate the number of cases found in the data file. They cannot be interpreted as summary statistics of the population of interest.

r8pad2_dimranlabel2_3: [Randomizes if v=3. Characteristic 4 for news source 2.]

Information	[Type= discrete] [Format=character] [Missing=*]
Statistics [NW/ W]	[Valid=2107 /-]
Interviewer's instructions	[Randomizes if v=3. Characteristic 4 for news source 2.]

Value	Label	Cases	Percentage
Arbeiderpartiet		25	1.2%
En liten andel underholdningsny		90	4.3%
Fremskrittspartiet		29	1.4%
Få brudd		95	4.5%
Få lesere		152	7.2%
Har ikke kommentarfelt		80	3.8%
Har ikke underholdningsny		99	4.7%
Hovedsakelig underholdningsny		90	4.3%
Høyre		23	1.1%
Ingen		29	1.4%
Ingen brudd		75	3.6%
Ja, men bruker ikke reklame som ligner på nyheter		80	3.8%
Ja, men journalistene deltar ikke i kommentarfeltet		76	3.6%
Ja, og bruker reklame som ligner på nyheter		79	3.7%
Ja, og journalistene deltar i kommentarfeltet		86	4.1%

r8pad2_dimranlabel2_3: [Randomizes if v=3. Characteristic 4 for news source 2.]

Value	Label	Cases	Percentage
Kristelig Folkeparti		28	1.3%
Mange brudd		92	4.4%
Mange lesere		138	6.5%
Miljøpartiet De Grønne		28	1.3%
Nei		85	4.0%
Nettavis (uten papiravis)		67	3.2%
Nettsted/blogg		87	4.1%
Omtrent 100 år siden		78	3.7%
Omtrent 50 år siden		91	4.3%
Omtrent fem år siden		96	4.6%
Papiravis og nettavis		83	3.9%
Rødt		28	1.3%
Senterpartiet		27	1.3%
Sosialistisk Venstreparti		29	1.4%
Venstre		42	2.0%

Warning: these figures indicate the number of cases found in the data file. They cannot be interpreted as summary statistics of the population of interest.

r8pad2_dimranlabel2_4: [Randomizes if v=3. Characteristic 5 for news source 2.]

Information	[Type= discrete] [Format=character] [Missing=*]
Statistics [NW/ W]	[Valid=2107 /-]
Interviewer's instructions	[Randomizes if v=3. Characteristic 5 for news source 2.]

Value	Label	Cases	Percentage
Arbeiderpartiet		25	1.2%
En liten andel underholdningsny		95	4.5%
Fremskrittspartiet		29	1.4%
Få brudd		91	4.3%
Få lesere		106	5.0%
Har ikke kommentarfelt		79	3.7%
Har ikke underholdningsny		80	3.8%
Hovedsakelig underholdningsny		96	4.6%
Høyre		27	1.3%
Ingen		33	1.6%
Ingen brudd		87	4.1%
Ja, men bruker ikke reklame som ligner på nyheter		87	4.1%

r8pad2_dimranlabel2_4: [Randomizes if v=3. Characteristic 5 for news source 2.]

Value	Label	Cases	Percentage
Ja, men journalistene deltar ikke i kommentarfeltet		94	4.5%
Ja, og bruker reklame som ligner på nyheter		89	4.2%
Ja, og journalistene deltar i kommentarfeltet		93	4.4%
Kristelig Folkeparti		26	1.2%
Mange brudd		80	3.8%
Mange lesere		148	7.0%
Miljøpartiet De Grønne		31	1.5%
Nei		82	3.9%
Nettavis (uten papiravis)		98	4.7%
Nettsted/blogg		106	5.0%
Omtrent 100 år siden		84	4.0%
Omtrent 50 år siden		79	3.7%
Omtrent fem år siden		87	4.1%
Papiravis og nettavis		92	4.4%
Rødt		23	1.1%
Senterpartiet		20	0.9%
Sosialistisk Venstreparti		20	0.9%
Venstre		20	0.9%

Warning: these figures indicate the number of cases found in the data file. They cannot be interpreted as summary statistics of the population of interest.

r8pad2_dimranlabel2_5: [Randomizes if v=3. Characteristic 6 for news source 2.]

Information	[Type= discrete] [Format=character] [Missing=*]		
Statistics [NW/ W]	[Valid=2107 /-]		
Interviewer's instructions	[Randomizes if v=3. Characteristic 6 for news source 2.]		
Value	Label	Cases	Percentage
Arbeiderpartiet		23	1.1%
En liten andel underholdningsny		96	4.6%
Fremskrittspartiet		19	0.9%
Få brudd		102	4.8%
Få lesere		112	5.3%
Har ikke kommentarfelt		92	4.4%
Har ikke underholdningsny		71	3.4%

r8pad2_dimranlabel2_5: [Randomizes if v=3. Characteristic 6 for news source 2.]

Value	Label	Cases	Percentage
Hovedsakelig underholdningsny		93	<div></div> 4.4%
Høyre		26	<div></div> 1.2%
Ingen		24	<div></div> 1.1%
Ingen brudd		82	<div></div> 3.9%
Ja, men bruker ikke reklame som ligner på nyheter		98	<div></div> 4.7%
Ja, men journalistene deltar ikke i kommentarfeltet		86	<div></div> 4.1%
Ja, og bruker reklame som ligner på nyheter		80	<div></div> 3.8%
Ja, og journalistene deltar i kommentarfeltet		90	<div></div> 4.3%
Kristelig Folkeparti		28	<div></div> 1.3%
Mange brudd		98	<div></div> 4.7%
Mange lesere		125	<div></div> 5.9%
Miljøpartiet De Grønne		32	<div></div> 1.5%
Nei		95	<div></div> 4.5%
Nettavis (uten papiravis)		80	<div></div> 3.8%
Nettsted/blogg		81	<div></div> 3.8%
Omtrent 100 år siden		85	<div></div> 4.0%
Omtrent 50 år siden		88	<div></div> 4.2%
Omtrent fem år siden		92	<div></div> 4.4%
Papiravis og nettavis		93	<div></div> 4.4%
Rødt		25	<div></div> 1.2%
Senterpartiet		32	<div></div> 1.5%
Sosialistisk Venstreparti		33	<div></div> 1.6%
Venstre		26	<div></div> 1.2%

Warning: these figures indicate the number of cases found in the data file. They cannot be interpreted as summary statistics of the population of interest.



























r8pad2_dimranlabel2_6: [Randomizes if v=3. Characteristic 7 for news source 2.]

Information	[Type= discrete] [Format=character] [Missing=*]		
Statistics [NW/ W]	[Valid=2107 /-]		
Interviewer's instructions	[Randomizes if v=3. Characteristic 7 for news source 2.]		
Value	Label	Cases	Percentage
Arbeiderpartiet		22	<div></div> 1.0%

r8pad2_dimranlabel2_6: [Randomizes if v=3. Characteristic 7 for news source 2.]

Value	Label	Cases	Percentage
En liten andel underholdningsny		92	4.4%
Fremskrittspartiet		21	1.0%
Få brudd		73	3.5%
Få lesere		122	5.8%
Har ikke kommentarfelt		85	4.0%
Har ikke underholdningsny		83	3.9%
Hovedsakelig underholdningsny		93	4.4%
Høyre		26	1.2%
Ingen		25	1.2%
Ingen brudd		99	4.7%
Ja, men bruker ikke reklame som ligner på nyheter		96	4.6%
Ja, men journalistene deltar ikke i kommentarfeltet		106	5.0%
Ja, og bruker reklame som ligner på nyheter		99	4.7%
Ja, og journalistene deltar i kommentarfeltet		81	3.8%
Kristelig Folkeparti		32	1.5%
Mange brudd		82	3.9%
Mange lesere		121	5.7%
Miljøpartiet De Grønne		40	1.9%
Nei		91	4.3%
Nettavis (uten papiravis)		73	3.5%
Nettsted/blogg		71	3.4%
Omtrent 100 år siden		95	4.5%
Omtrent 50 år siden		74	3.5%
Omtrent fem år siden		96	4.6%
Papiravis og nettavis		102	4.8%
Rødt		19	0.9%
Senterpartiet		23	1.1%
Sosialistisk Venstreparti		22	1.0%
Venstre		43	2.0%

Warning: these figures indicate the number of cases found in the data file. They cannot be interpreted as summary statistics of the population of interest.

# r8pad2_dimranlabel2_7: [Randomizes if v=3. Characteristic 8 for news source 2.]			
Information		[Type= discrete] [Format=character] [Missing=*]	
Statistics [NW/ W]		[Valid=2107 /-]	
Interviewer's instructions		[Randomizes if v=3. Characteristic 8 for news source 2.]	
Value	Label	Cases	Percentage
Arbeiderpartiet		25	 1.2%
En liten andel underholdningsny		94	 4.5%
Fremskrittspartiet		30	 1.4%
Få brudd		89	 4.2%
Få lesere		128	 6.1%
Har ikke kommentarfelt		90	 4.3%
Har ikke underholdningsny		84	 4.0%
Hovedsakelig underholdningsny		76	 3.6%
Høyre		31	 1.5%
Ingen		16	 0.8%
Ingen brudd		95	 4.5%
Ja, men bruker ikke reklame som ligner på nyheter		99	 4.7%
Ja, men journalistene deltar ikke i kommentarfeltet		106	 5.0%
Ja, og bruker reklame som ligner på nyheter		73	 3.5%
Ja, og journalistene deltar i kommentarfeltet		84	 4.0%
Kristelig Folkeparti		35	 1.7%
Mange brudd		91	 4.3%
Mange lesere		121	 5.7%
Miljøpartiet De Grønne		20	 0.9%
Nei		102	 4.8%
Nettavis (uten papiravis)		79	 3.7%
Nettsted/blogg		85	 4.0%
Omtrent 100 år siden		73	 3.5%
Omtrent 50 år siden		86	 4.1%
Omtrent fem år siden		91	 4.3%
Papiravis og nettavis		106	 5.0%

# r8pad2_dimranlabel2_7: [Randomizes if v=3. Characteristic 8 for news source 2.]			
Value	Label	Cases	Percentage
Rødt		24	<div></div> 1.1%
Senterpartiet		26	<div></div> 1.2%
Sosialistisk Venstreparti		21	<div></div> 1.0%
Venstre		27	<div></div> 1.3%
Warning: these figures indicate the number of cases found in the data file. They cannot be interpreted as summary statistics of the population of interest.			
# r8pad2_dimrantext_0: [Randomizes if v=3. Description of characteristic 1 for both news sources.]			
Information	[Type= discrete] [Format=character] [Missing=*]		
Statistics [NW/ W]	[Valid=2107 /-]		
Interviewer's instructions	[Randomizes if v=3. Description of characteristic 1 for both news sources.]		
Value	Label	Cases	Percentage
Andel underholdningsny		257	<div></div> 12.2%
Antall brudd på presseetikk det siste året		266	<div></div> 12.6%
Antall lesere		287	<div></div> 13.6%
Ble etablert		291	<div></div> 13.8%
Kommentarfelt		256	<div></div> 12.1%
Nåværende status		234	<div></div> 11.1%
Reklamefinansiert		265	<div></div> 12.6%
Sjefredaktøren/ eieren støtter åpent partiet		251	<div></div> 11.9%
Warning: these figures indicate the number of cases found in the data file. They cannot be interpreted as summary statistics of the population of interest.			
# r8pad2_dimrantext_1: [Randomizes if v=3. Description of characteristic 2 for both news sources.]			
Information	[Type= discrete] [Format=character] [Missing=*]		
Statistics [NW/ W]	[Valid=2107 /-]		
Interviewer's instructions	[Randomizes if v=3. Description of characteristic 2 for both news sources.]		
Value	Label	Cases	Percentage
Andel underholdningsny		261	<div></div> 12.4%
Antall brudd på presseetikk det siste året		259	<div></div> 12.3%
Antall lesere		272	<div></div> 12.9%
Ble etablert		262	<div></div> 12.4%
Kommentarfelt		250	<div></div> 11.9%
Nåværende status		295	<div></div> 14.0%
Reklamefinansiert		259	<div></div> 12.3%
Sjefredaktøren/ eieren støtter åpent partiet		249	<div></div> 11.8%
Warning: these figures indicate the number of cases found in the data file. They cannot be interpreted as summary statistics of the population of interest.			

# r8pad2_dimrantext_2: [Randomizes if v=3. Description of characteristic 3 for both news sources.]			
Information	[Type= discrete] [Format=character] [Missing=*]		
Statistics [NW/ W]	[Valid=2107 /-]		
Interviewer's instructions	[Randomizes if v=3. Description of characteristic 3 for both news sources.]		
Value	Label	Cases	Percentage
Andel underholdningsny		257	<div><div></div></div> 12.2%
Antall brudd på presseetikk det siste året		251	<div><div></div></div> 11.9%
Antall lesere		275	<div><div></div></div> 13.1%
Ble etablert		259	<div><div></div></div> 12.3%
Kommentarfelt		273	<div><div></div></div> 13.0%
Nåværende status		275	<div><div></div></div> 13.1%
Reklamefinansiert		248	<div><div></div></div> 11.8%
Sjefredaktøren/ eieren støtter åpent partiet		269	<div><div></div></div> 12.8%
Warning: these figures indicate the number of cases found in the data file. They cannot be interpreted as summary statistics of the population of interest.			
# r8pad2_dimrantext_3: [Randomizes if v=3. Description of characteristic 4 for both news sources.]			
Information	[Type= discrete] [Format=character] [Missing=*]		
Statistics [NW/ W]	[Valid=2107 /-]		
Interviewer's instructions	[Randomizes if v=3. Description of characteristic 4 for both news sources.]		
Value	Label	Cases	Percentage
Andel underholdningsny		279	<div><div></div></div> 13.2%
Antall brudd på presseetikk det siste året		262	<div><div></div></div> 12.4%
Antall lesere		290	<div><div></div></div> 13.8%
Ble etablert		265	<div><div></div></div> 12.6%
Kommentarfelt		242	<div><div></div></div> 11.5%
Nåværende status		237	<div><div></div></div> 11.2%
Reklamefinansiert		244	<div><div></div></div> 11.6%
Sjefredaktøren/ eieren støtter åpent partiet		288	<div><div></div></div> 13.7%
Warning: these figures indicate the number of cases found in the data file. They cannot be interpreted as summary statistics of the population of interest.			
# r8pad2_dimrantext_4: [Randomizes if v=3. Description of characteristic 5 for both news sources.]			
Information	[Type= discrete] [Format=character] [Missing=*]		
Statistics [NW/ W]	[Valid=2107 /-]		
Interviewer's instructions	[Randomizes if v=3. Description of characteristic 5 for both news sources.]		
Value	Label	Cases	Percentage
Andel underholdningsny		271	<div><div></div></div> 12.9%

# r8pad2_dimrantext_4: [Randomizes if v=3. Description of characteristic 5 for both news sources.]			
Value	Label	Cases	Percentage
Antall brudd på presseetikk det siste året		258	<div></div> 12.2%
Antall lesere		254	<div></div> 12.1%
Ble etablert		250	<div></div> 11.9%
Kommentarfelt		266	<div></div> 12.6%
Nåværende status		296	<div></div> 14.0%
Reklamefinansiert		258	<div></div> 12.2%
Sjefredaktøren/eieren støtter åpent partiet		254	<div></div> 12.1%
Warning: these figures indicate the number of cases found in the data file. They cannot be interpreted as summary statistics of the population of interest.			
# r8pad2_dimrantext_5: [Randomizes if v=3. Description of characteristic 6 for both news sources.]			
Information	[Type= discrete] [Format=character] [Missing=*]		
Statistics [NW/ W]	[Valid=2107 /-]		
Interviewer's instructions	[Randomizes if v=3. Description of characteristic 6 for both news sources.]		
Value	Label	Cases	Percentage
Andel underholdningsny		260	<div></div> 12.3%
Antall brudd på presseetikk det siste året		282	<div></div> 13.4%
Antall lesere		237	<div></div> 11.2%
Ble etablert		265	<div></div> 12.6%
Kommentarfelt		268	<div></div> 12.7%
Nåværende status		254	<div></div> 12.1%
Reklamefinansiert		273	<div></div> 13.0%
Sjefredaktøren/eieren støtter åpent partiet		268	<div></div> 12.7%
Warning: these figures indicate the number of cases found in the data file. They cannot be interpreted as summary statistics of the population of interest.			
# r8pad2_dimrantext_6: [Randomizes if v=3. Description of characteristic 7 for both news sources.]			
Information	[Type= discrete] [Format=character] [Missing=*]		
Statistics [NW/ W]	[Valid=2107 /-]		
Interviewer's instructions	[Randomizes if v=3. Description of characteristic 7 for both news sources.]		
Value	Label	Cases	Percentage
Andel underholdningsny		268	<div></div> 12.7%
Antall brudd på presseetikk det siste året		254	<div></div> 12.1%
Antall lesere		243	<div></div> 11.5%
Ble etablert		265	<div></div> 12.6%
Kommentarfelt		272	<div></div> 12.9%
Nåværende status		246	<div></div> 11.7%

# r8pad2_dimrantext_6: [Randomizes if v=3. Description of characteristic 7 for both news sources.]			
Value	Label	Cases	Percentage
Reklamefinansiert		286	<div></div> 13.6%
Sjefredaktøren/ eieren støtter åpent partiet		273	<div></div> 13.0%
Warning: these figures indicate the number of cases found in the data file. They cannot be interpreted as summary statistics of the population of interest.			
# r8pad2_dimrantext_7: [Randomizes if v=3. Description of characteristic 8 for both news sources.]			
Information	[Type= discrete] [Format=character] [Missing=*]		
Statistics [NW/ W]	[Valid=2107 /-]		
Interviewer's instructions	[Randomizes if v=3. Description of characteristic 8 for both news sources.]		
Value	Label	Cases	Percentage
Andel underholdningsny		254	<div></div> 12.1%
Antall brudd på presseetikk det siste året		275	<div></div> 13.1%
Antall lesere		249	<div></div> 11.8%
Ble etablert		250	<div></div> 11.9%
Kommentarfelt		280	<div></div> 13.3%
Nåværende status		270	<div></div> 12.8%
Reklamefinansiert		274	<div></div> 13.0%
Sjefredaktøren/ eieren støtter åpent partiet		255	<div></div> 12.1%
Warning: these figures indicate the number of cases found in the data file. They cannot be interpreted as summary statistics of the population of interest.			
# r8pad2: Which source is the most reliable? [Conjoint experiment]			
Information	[Type= discrete] [Format=numeric] [Range= 1-2] [Missing=*]		
Statistics [NW/ W]	[Valid=8612 /-] [Invalid=1 /-]		
Pre-question	<p>We are interested in examining what makes people trust different sources of news. Below, we have created two imaginary sources.</p> <p>Please read the descriptions of both sources carefully and answer the question below.</p> <p>[R8PAD2_dimRanText_0] [R8PAD2_dimRanLabel1_0] [R8PAD2_dimRanLabel0] [R8PAD2_dimRanText_1] [R8PAD2_dimRanLabel1_1] [R8PAD2_dimRanLabel1] [R8PAD2_dimRanText_2] [R8PAD2_dimRanLabel1_2] [R8PAD2_dimRanLabel2] [R8PAD2_dimRanText_3] [R8PAD2_dimRanLabel1_3] [R8PAD2_dimRanLabel3] [R8PAD2_dimRanText_4] [R8PAD2_dimRanLabel1_4] [R8PAD2_dimRanLabel4] [R8PAD2_dimRanText_5] [R8PAD2_dimRanLabel1_5] [R8PAD2_dimRanLabel5] [R8PAD2_dimRanText_6] [R8PAD2_dimRanLabel1_6] [R8PAD2_dimRanLabel6] [R8PAD2_dimRanText_7] [R8PAD2_dimRanLabel1_7] [R8PAD2_dimRanLabel7]</p>		
Literal question	Let's say you didn't have more information than the above. If you had a choice, which of these two do you think would be the most reliable source to report the news in a complete, accurate and fair manner?		
Interviewer's instructions	<p>[Asked if v=3. Conjoint experiment. Respondent is exposed to a description of two news sources. The description contains 8 randomly chosen characteristics from predefined lists. The characteristics are orderer in a randomly fashion. The charateristics are collected from -8PAD2_dimRan[label/text]]</p> <p>[See appendix for visual example]</p>		
Notes	Vi er interessert i å undersøke hva som gjør at folk stoler på ulike kilder til nyheter. Under har vi laget to tenkte		
Value	Label	Cases	Percentage
1	Source 1	1008	<div></div> 11.7%
2	Source 2	947	<div></div> 11.0%
97	No answer	159	<div></div> 1.8%









# r8pad2: Which source is the most reliable? [Conjoint experiment]			
Value	Label	Cases	Percentage
98	Not asked	6498	75.5%
Sysmiss		1	
Warning: these figures indicate the number of cases found in the data file. They cannot be interpreted as summary statistics of the population of interest.			
# r8pad3_ran: [Randomizes if v=2 or v=3. Chooses randomly if the respondent should be asked version 1 (about the person), version 2 (about the cases) or 3 (both).]			
Information	[Type= discrete] [Format=numeric] [Range= 1-3] [Missing=*]		
Statistics [NW/ W]	[Valid=4204 /-] [Invalid=4409 /-]		
Interviewer's instructions	[Randomizes if v=2 or v=3. Chooses randomly if the respondent should be asked version 1 (about the person), version 2 (about the cases) or 3 (both).]		
Value	Label	Cases	Percentage
1	Respondent is asked R8PAD3a	1393	33.1%
2	Respondent is asked R8PAD3b	1383	32.9%
3	Respondent is asked R8PAD3c	1428	34.0%
Sysmiss		4409	
Warning: these figures indicate the number of cases found in the data file. They cannot be interpreted as summary statistics of the population of interest.			
# r8pad3_dimranlabel1_0: [Randomizes if v=2 or v=3. Characteristic 1 about hypothetical person 1.]			
Information	[Type= discrete] [Format=character] [Missing=*]		
Statistics [NW/ W]	[Valid=2967 /-]		
Interviewer's instructions	[Randomizes if v=2 or v=3. Characteristic 1 about hypothetical person 1.]		
# r8pad3_dimranlabel1_1: [Randomizes if v=2 or v=3. Characteristic 2 about hypothetical person 1.]			
Information	[Type= discrete] [Format=character] [Missing=*]		
Statistics [NW/ W]	[Valid=2970 /-]		
Interviewer's instructions	[Randomizes if v=2 or v=3. Characteristic 2 about hypothetical person 1.]		
# r8pad3_dimranlabel1_2: [Randomizes if v=2 or v=3. Characteristic 3 about hypothetical person 1.]			
Information	[Type= discrete] [Format=character] [Missing=*]		
Statistics [NW/ W]	[Valid=2940 /-]		
Interviewer's instructions	[Randomizes if v=2 or v=3. Characteristic 3 about hypothetical person 1.]		
# r8pad3_dimranlabel1_3: [Randomizes if v=2 or v=3. Characteristic 4 about hypothetical person 1.]			
Information	[Type= discrete] [Format=character] [Missing=*]		
Statistics [NW/ W]	[Valid=2878 /-]		
Interviewer's instructions	[Randomizes if v=2 or v=3. Characteristic 4 about hypothetical person 1.]		
# r8pad3_dimranlabel1_4: [Randomizes if v=2 or v=3. Characteristic 5 about hypothetical person 1.]			
Information	[Type= discrete] [Format=character] [Missing=*]		
Statistics [NW/ W]	[Valid=2990 /-]		
Interviewer's instructions	[Randomizes if v=2 or v=3. Characteristic 5 about hypothetical person 1.]		
# r8pad3_dimranlabel1_5: [Randomizes if v=2 or v=3. Characteristic 6 about hypothetical person 1.]			
Information	[Type= discrete] [Format=character] [Missing=*]		
Statistics [NW/ W]	[Valid=2937 /-]		
Interviewer's instructions	[Randomizes if v=2 or v=3. Characteristic 6 about hypothetical person 1.]		

# r8pad3_dimranlabel1_6: [Randomizes if v=2 or v=3. Characteristic 7 about hypothetical person 1.]	
Information	[Type= discrete] [Format=character] [Missing=*]
Statistics [NW/ W]	[Valid=2928 /-]
Interviewer's instructions	[Randomizes if v=2 or v=3. Characteristic 7 about hypothetical person 1.]
# r8pad3_dimranlabel1_7: [Randomizes if v=2 or v=3. Characteristic 8 about hypothetical person 1.]	
Information	[Type= discrete] [Format=character] [Missing=*]
Statistics [NW/ W]	[Valid=2936 /-]
Interviewer's instructions	[Randomizes if v=2 or v=3. Characteristic 8 about hypothetical person 1.]
# r8pad3_dimranlabel1_8: [Randomizes if v=2 or v=3. Characteristic 9 about hypothetical person 1.]	
Information	[Type= discrete] [Format=character] [Missing=*]
Statistics [NW/ W]	[Valid=2942 /-]
Interviewer's instructions	[Randomizes if v=2 or v=3. Characteristic 9 about hypothetical person 1.]
# r8pad3_dimranlabel1_9: [Randomizes if v=2 or v=3. Characteristic 10 about hypothetical person 1.]	
Information	[Type= discrete] [Format=character] [Missing=*]
Statistics [NW/ W]	[Valid=2939 /-]
Interviewer's instructions	[Randomizes if v=2 or v=3. Characteristic 10 about hypothetical person 1.]
# r8pad3_dimranlabel1_10: [Randomizes if v=2 or v=3. Characteristic 11 about hypothetical person 1.]	
Information	[Type= discrete] [Format=character] [Missing=*]
Statistics [NW/ W]	[Valid=2957 /-]
Interviewer's instructions	[Randomizes if v=2 or v=3. Characteristic 11 about hypothetical person 1.]
# r8pad3_dimranlabel2_0: [Randomizes if v=2 or v=3. Characteristic 1 about hypothetical person 2.]	
Information	[Type= discrete] [Format=character] [Missing=*]
Statistics [NW/ W]	[Valid=2967 /-]
Interviewer's instructions	[Randomizes if v=2 or v=3. Characteristic 1 about hypothetical person 2.]
# r8pad3_dimranlabel2_1: [Randomizes if v=2 or v=3. Characteristic 2 about hypothetical person 2.]	
Information	[Type= discrete] [Format=character] [Missing=*]
Statistics [NW/ W]	[Valid=2970 /-]
Interviewer's instructions	[Randomizes if v=2 or v=3. Characteristic 2 about hypothetical person 2.]
# r8pad3_dimranlabel2_2: [Randomizes if v=2 or v=3. Characteristic 3 about hypothetical person 2.]	
Information	[Type= discrete] [Format=character] [Missing=*]
Statistics [NW/ W]	[Valid=2940 /-]
Interviewer's instructions	[Randomizes if v=2 or v=3. Characteristic 3 about hypothetical person 2.]
# r8pad3_dimranlabel2_3: [Randomizes if v=2 or v=3. Characteristic 4 about hypothetical person 2.]	
Information	[Type= discrete] [Format=character] [Missing=*]
Statistics [NW/ W]	[Valid=2878 /-]
Interviewer's instructions	[Randomizes if v=2 or v=3. Characteristic 4 about hypothetical person 2.]
# r8pad3_dimranlabel2_4: [Randomizes if v=2 or v=3. Characteristic 5 about hypothetical person 2.]	
Information	[Type= discrete] [Format=character] [Missing=*]
Statistics [NW/ W]	[Valid=2990 /-]
Interviewer's instructions	[Randomizes if v=2 or v=3. Characteristic 5 about hypothetical person 2.]

# r8pad3_dimranlabel2_5: [Randomizes if v=2 or v=3. Characteristic 6 about hypothetical person 2.]	
Information	[Type= discrete] [Format=character] [Missing=*]
Statistics [NW/ W]	[Valid=2937 /-]
Interviewer's instructions	[Randomizes if v=2 or v=3. Characteristic 6 about hypothetical person 2.]
# r8pad3_dimranlabel2_6: [Randomizes if v=2 or v=3. Characteristic 7 about hypothetical person 2.]	
Information	[Type= discrete] [Format=character] [Missing=*]
Statistics [NW/ W]	[Valid=2928 /-]
Interviewer's instructions	[Randomizes if v=2 or v=3. Characteristic 7 about hypothetical person 2.]
# r8pad3_dimranlabel2_7: [Randomizes if v=2 or v=3. Characteristic 8 about hypothetical person 2.]	
Information	[Type= discrete] [Format=character] [Missing=*]
Statistics [NW/ W]	[Valid=2936 /-]
Interviewer's instructions	[Randomizes if v=2 or v=3. Characteristic 8 about hypothetical person 2.]
# r8pad3_dimranlabel2_8: [Randomizes if v=2 or v=3. Characteristic 9 about hypothetical person 2.]	
Information	[Type= discrete] [Format=character] [Missing=*]
Statistics [NW/ W]	[Valid=2942 /-]
Interviewer's instructions	[Randomizes if v=2 or v=3. Characteristic 9 about hypothetical person 2.]
# r8pad3_dimranlabel2_9: [Randomizes if v=2 or v=3. Characteristic 10 about hypothetical person 2.]	
Information	[Type= discrete] [Format=character] [Missing=*]
Statistics [NW/ W]	[Valid=2939 /-]
Interviewer's instructions	[Randomizes if v=2 or v=3. Characteristic 10 about hypothetical person 2.]
# r8pad3_dimranlabel2_10: [Randomizes if v=2 or v=3. Characteristic 11 about hypothetical person 2.]	
Information	[Type= discrete] [Format=character] [Missing=*]
Statistics [NW/ W]	[Valid=2957 /-]
Interviewer's instructions	[Randomizes if v=2 or v=3. Characteristic 11 about hypothetical person 2.]
# r8pad3_dimrantext_0: [Randomizes if v=2 or v=3. Description of characteristic 1 about hypothetical persons.]	
Information	[Type= discrete] [Format=character] [Missing=*]
Statistics [NW/ W]	[Valid=2967 /-]
Interviewer's instructions	[Randomizes if v=2 or v=3. Description of characteristic 1 about hypothetical persons.]
# r8pad3_dimrantext_1: [Randomizes if v=2 or v=3. Description of characteristic 2 about hypothetical persons.]	
Information	[Type= discrete] [Format=character] [Missing=*]
Statistics [NW/ W]	[Valid=2970 /-]
Interviewer's instructions	[Randomizes if v=2 or v=3. Description of characteristic 2 about hypothetical persons.]
# r8pad3_dimrantext_2: [Randomizes if v=2 or v=3. Description of characteristic 3 about hypothetical persons.]	
Information	[Type= discrete] [Format=character] [Missing=*]
Statistics [NW/ W]	[Valid=2940 /-]
Interviewer's instructions	[Randomizes if v=2 or v=3. Description of characteristic 3 about hypothetical persons.]
# r8pad3_dimrantext_3: [Randomizes if v=2 or v=3. Description of characteristic 4 about hypothetical persons.]	
Information	[Type= discrete] [Format=character] [Missing=*]
Statistics [NW/ W]	[Valid=2878 /-]
Interviewer's instructions	[Randomizes if v=2 or v=3. Description of characteristic 4 about hypothetical persons.]

# r8pad3_dimrantext_4: [Randomizes if v=2 or v=3. Description of characteristic 5 about hypothetical persons.]	
Information	[Type= discrete] [Format=character] [Missing=*]
Statistics [NW/ W]	[Valid=2990 /-]
Interviewer's instructions	[Randomizes if v=2 or v=3. Description of characteristic 5 about hypothetical persons.]

# r8pad3_dimrantext_5: [Randomizes if v=2 or v=3. Description of characteristic 6 about hypothetical persons.]	
Information	[Type= discrete] [Format=character] [Missing=*]
Statistics [NW/ W]	[Valid=2937 /-]
Interviewer's instructions	[Randomizes if v=2 or v=3. Description of characteristic 6 about hypothetical persons.]
# r8pad3_dimrantext_6: [Randomizes if v=2 or v=3. Description of characteristic 7 about hypothetical persons.]	
Information	[Type= discrete] [Format=character] [Missing=*]
Statistics [NW/ W]	[Valid=2928 /-]
Interviewer's instructions	[Randomizes if v=2 or v=3. Description of characteristic 7 about hypothetical persons.]
# r8pad3_dimrantext_7: [Randomizes if v=2 or v=3. Description of characteristic 8 about hypothetical persons.]	
Information	[Type= discrete] [Format=character] [Missing=*]
Statistics [NW/ W]	[Valid=2936 /-]
Interviewer's instructions	[Randomizes if v=2 or v=3. Description of characteristic 8 about hypothetical persons.]
# r8pad3_dimrantext_8: [Randomizes if v=2 or v=3. Description of characteristic 9 about hypothetical persons.]	
Information	[Type= discrete] [Format=character] [Missing=*]
Statistics [NW/ W]	[Valid=2942 /-]
Interviewer's instructions	[Randomizes if v=2 or v=3. Description of characteristic 9 about hypothetical persons.]
# r8pad3_dimrantext_9: [Randomizes if v=2 or v=3. Description of characteristic 10 about hypothetical persons.]	
Information	[Type= discrete] [Format=character] [Missing=*]
Statistics [NW/ W]	[Valid=2939 /-]
Interviewer's instructions	[Randomizes if v=2 or v=3. Description of characteristic 10 about hypothetical persons.]
# r8pad3_dimrantext_10: [Randomizes if v=2 or v=3. Description of characteristic 11 about hypothetical persons.]	
Information	[Type= discrete] [Format=character] [Missing=*]
Statistics [NW/ W]	[Valid=2957 /-]
Interviewer's instructions	[Randomizes if v=2 or v=3. Description of characteristic 11 about hypothetical persons.]
# r8pad3_qtextran_0: [Randomizes if v=2 or v=3. Randomized question text.]	
Information	[Type= discrete] [Format=character] [Missing=*]
Statistics [NW/ W]	[Valid=4204 /-]
Interviewer's instructions	[Randomizes if v=2 or v=3. Randomized question text.]
# r8pad3a: Experiment on the use of social media: 7 characteristics about the persons who share a news item.	
Information	[Type= discrete] [Format=numeric] [Range= 1-2] [Missing=*]
Statistics [NW/ W]	[Valid=8612 /-] [Invalid=1 /-]
Pre-question	<p>We want to study people's use of social media. It does not matter if you use social media or not.</p> <p>Below, we have described two imaginary people. Imagine that they are two people your own age that you have contact with via social media. Please read the descriptions of both people carefully and answer the questions below.</p> <p>[R8PAD3_dimRanText_0] [R8PAD3_dimRanLabel1_0] [R8PAD3_dimRanLabel2_0] [R8PAD3_dimRanText_1] [R8PAD3_dimRanLabel1_1] [R8PAD3_dimRanLabel2_1] [R8PAD3_dimRanText_2] [R8PAD3_dimRanLabel1_2] [R8PAD3_dimRanLabel2_2] [R8PAD3_dimRanText_3] [R8PAD3_dimRanLabel1_3] [R8PAD3_dimRanLabel2_3] [R8PAD3_dimRanText_4] [R8PAD3_dimRanLabel1_4] [R8PAD3_dimRanLabel2_4] [R8PAD3_dimRanText_5] [R8PAD3_dimRanLabel1_5] [R8PAD3_dimRanLabel2_5] [R8PAD3_dimRanText_6] [R8PAD3_dimRanLabel1_6] [R8PAD3_dimRanLabel2_6] [R8PAD3_dimRanText_7] [R8PAD3_dimRanLabel1_7] [R8PAD3_dimRanLabel2_7]</p>
Literal question	[R8PAD3_qTextRan_0]

# r8pad3a: Experiment on the use of social media: 7 characteristics about the persons who share a news item.			
Interviewer's instructions		[Asked if v=2 or v=3 and R8PAD3_ran=1.Respondent is exposed to 7 characteristics about the persons.]	
		[See appendix for visual example]	
Notes		Vi ønsker å studere folks bruk av sosiale medier. Det spiller ingen rolle om du bruker sosiale medier eller ikke. Unde	
Value	Label	Cases	Percentage
1	Person 1	662	 7.7%
2	Person 2	631	 7.3%
97	No answer	100	 1.2%
98	Not asked	7219	 83.8%
Sysmiss		1	
<i>Warning: these figures indicate the number of cases found in the data file. They cannot be interpreted as summary statistics of the population of interest.</i>			
# r8pad3b: Experiment on the use of social media: 3 characteristics about the news item that is shared.			
Information		[Type= discrete] [Format=numeric] [Range= 1-2] [Missing=*]	
Statistics [NW/ W]		[Valid=8612 /-] [Invalid=1 /-]	
Pre-question		<p>We want to study people's use of social media. It does not matter if you use social media or not.</p> <p>Below, we have described two imaginary people. Imagine that they are two people your own age that you have contact with via social media. Please read the descriptions of both people carefully and answer the questions below.</p> <p>[R8PAD3_dimRanText_0] [R8PAD3_dimRanLabel1_0] [R8PAD3_dimRanLabel2_0] [R8PAD3_dimRanText_1] [R8PAD3_dimRanLabel1_1] [R8PAD3_dimRanLabel2_1] [R8PAD3_dimRanText_2] [R8PAD3_dimRanLabel1_2] [R8PAD3_dimRanLabel2_2] [R8PAD3_dimRanText_3] [R8PAD3_dimRanLabel1_3] [R8PAD3_dimRanLabel2_3] [R8PAD3_dimRanText_4] [R8PAD3_dimRanLabel1_4] [R8PAD3_dimRanLabel2_4] [R8PAD3_dimRanText_5] [R8PAD3_dimRanLabel1_5] [R8PAD3_dimRanLabel2_5] [R8PAD3_dimRanText_6] [R8PAD3_dimRanLabel1_6] [R8PAD3_dimRanLabel2_6] [R8PAD3_dimRanText_7] [R8PAD3_dimRanLabel1_7] [R8PAD3_dimRanLabel2_7]</p>	
Literal question		[R8PAD3_qTextRan_0]	
Interviewer's instructions		[Asked if v=2 or v=3 and R8PAD3_ran=2.Respondent is exposed to 3 characteristics about the case.]	
		[See appendix for visual example]	
Notes		Vi ønsker å studere folks bruk av sosiale medier. Det spiller ingen rolle om du bruker sosiale medier eller ikke. Unde	
Value	Label	Cases	Percentage
1	Person 1	658	 7.6%
2	Person 2	613	 7.1%
97	No answer	112	 1.3%
98	Not asked	7229	 83.9%
Sysmiss		1	
<i>Warning: these figures indicate the number of cases found in the data file. They cannot be interpreted as summary statistics of the population of interest.</i>			
# r8pad3c: Experiment on the use of social media: 10 characteristics about the person and news item that is shared.			
Information		[Type= discrete] [Format=numeric] [Range= 1-2] [Missing=*]	
Statistics [NW/ W]		[Valid=8612 /-] [Invalid=1 /-]	
Pre-question		<p>We want to study people's use of social media. It does not matter if you use social media or not.</p> <p>Below, we have described two imaginary people. Imagine that they are two people your own age that you have contact with via social media. Please read the descriptions of both people carefully and answer the questions below.</p> <p>[R8PAD3_dimRanText_0] [R8PAD3_dimRanLabel1_0] [R8PAD3_dimRanLabel2_0] [R8PAD3_dimRanText_1] [R8PAD3_dimRanLabel1_1] [R8PAD3_dimRanLabel2_1] [R8PAD3_dimRanText_2] [R8PAD3_dimRanLabel1_2] [R8PAD3_dimRanLabel2_2] [R8PAD3_dimRanText_3] [R8PAD3_dimRanLabel1_3] [R8PAD3_dimRanLabel2_3] [R8PAD3_dimRanText_4] [R8PAD3_dimRanLabel1_4] [R8PAD3_dimRanLabel2_4]</p>	

# r8pad3c: Experiment on the use of social media: 10 characteristics about the person and news item that is shared.			
	[R8PAD3_dimRanText_5] [R8PAD3_dimRanLabel1_5] [R8PAD3_dimRanLabel2_5] [R8PAD3_dimRanText_6] [R8PAD3_dimRanLabel1_6] [R8PAD3_dimRanLabel2_6] [R8PAD3_dimRanText_7] [R8PAD3_dimRanLabel1_7] [R8PAD3_dimRanLabel2_7]		
Literal question	[R8PAD3_qTextRan_0]		
Interviewer's instructions	[Asked if v=2 or v=3 and R8PAD3_ran=3.Respondent is exposed to 10 characteristics about the persons and the case.] [See appendix for visual example]		
Notes	Vi ønsker å studere folks bruk av sosiale medier. Det spiller ingen rolle om du bruker sosiale medier eller ikke. Unde		
Value	Label	Cases	Percentage
1	Person 1	662	<div><div></div></div> 7.7%
2	Person 2	634	<div><div></div></div> 7.4%
97	No answer	132	<div><div></div></div> 1.5%
98	Not asked	7184	<div><div></div></div> 83.4%
Sysmiss		1	
<i>Warning: these figures indicate the number of cases found in the data file. They cannot be interpreted as summary statistics of the population of interest.</i>			
# r8pad6_treatment: [Background variable. Chooses a text that contains/lacks information about election turnout, size of majority and result. Contact Sveinung Arnesen or Mikael Johannesson for more information.]			
Information	[Type= discrete] [Format=numeric] [Range= 1-144] [Missing=*]		
Statistics [NW/ W]	[Valid=4179 /-] [Invalid=4434 /-]		
Interviewer's instructions	[Background variable. Chooses a text that contains/lacks information about election turnout, size of majority and result. Contact Sveinung Arnesen or Mikael Johannesson for more information.]		
Value	Label	Cases	Percentage
1	1		
2	2		
3	3		
4	4		
5	La oss si at 35% av befolkningen deltok.		
6	La oss si at 47% av befolkningen deltok.		
7	La oss si at 53% av befolkningen deltok.		
8	La oss si at 85% av befolkningen deltok.		
9	9		
10	10		
11	11		
12	12		
13	La oss si at 35% av befolkningen deltok.		
14	La oss si at 47% av befolkningen deltok.		
15	La oss si at 53% av befolkningen deltok.		
16	La oss si at 85% av befolkningen deltok.		
17	17		
18	18		
19	19		
20	20		
21	La oss si at 35% av befolkningen deltok.		
22	La oss si at 47% av befolkningen deltok.		
23	La oss si at 53% av befolkningen deltok.		
24	La oss si at 85% av befolkningen deltok.		

r8pad6_treatment: [Background variable. Chooses a text that contains/lacks information about election turnout, size of majority and result. Contact Sveinung Arnesen or Mikael Johannesson for more information.]

Value	Label	Cases	Percentage
25	La oss si at den vinnende siden fikk 51% av stemmene.		
26	La oss si at den vinnende siden fikk 51% av stemmene.		
27	La oss si at den vinnende siden fikk 51% av stemmene.		
28	La oss si at den vinnende siden fikk 51% av stemmene.		
29	La oss si at 35% av befolkningen deltok og at den vinnende siden fikk 51% av ste		
30	La oss si at 47% av befolkningen deltok og at den vinnende siden fikk 51% av ste		
31	La oss si at 53% av befolkningen deltok og at den vinnende siden fikk 51% av ste		
32	La oss si at 85% av befolkningen deltok og at den vinnende siden fikk 51% av ste		
33	La oss si at den vinnende siden fikk 55% av stemmene.		
34	La oss si at den vinnende siden fikk 55% av stemmene.		
35	La oss si at den vinnende siden fikk 55% av stemmene.		
36	La oss si at den vinnende siden fikk 55% av stemmene.		
37	La oss si at 35% av befolkningen deltok og at den vinnende siden fikk 55% av ste		
38	La oss si at 47% av befolkningen deltok og at den vinnende siden fikk 55% av ste		
39	La oss si at 53% av befolkningen deltok og at den vinnende siden fikk 55% av ste		
40	La oss si at 85% av befolkningen deltok og at den vinnende siden fikk 55% av ste		
41	La oss si at den vinnende siden fikk 70% av stemmene.		
42	La oss si at den vinnende siden fikk 70% av stemmene.		
43	La oss si at den vinnende siden fikk 70% av stemmene.		
44	La oss si at den vinnende siden fikk 70% av stemmene.		
45	La oss si at 35% av befolkningen deltok og at den vinnende siden fikk 70% av ste		
46	La oss si at 47% av befolkningen deltok og at den vinnende siden fikk 70% av ste		
47	La oss si at 53% av befolkningen deltok og at den vinnende siden fikk 70% av ste		
48	La oss si at 85% av befolkningen deltok og at den vinnende siden fikk 70% av ste		
49	La oss si at ja-siden fikk flertall.		
50	La oss si at ja-siden fikk flertall.		
51	La oss si at ja-siden fikk flertall.		
52	La oss si at ja-siden fikk flertall.		
53	La oss si at 35% av befolkningen deltok og at ja-siden fikk flertall.		
54	La oss si at 47% av befolkningen deltok og at ja-siden fikk flertall.		
55	La oss si at 53% av befolkningen deltok og at ja-siden fikk flertall.		
56	La oss si at 85% av befolkningen deltok og at ja-siden fikk flertall.		
57	La oss si at ja-siden fikk flertall.		
58	La oss si at ja-siden fikk flertall.		
59	La oss si at ja-siden fikk flertall.		
60	La oss si at ja-siden fikk flertall.		

r8pad6_treatment: [Background variable. Chooses a text that contains/lacks information about election turnout, size of majority and result. Contact Sveinung Arnesen or Mikael Johannesson for more information.]

Value	Label	Cases	Percentage
61	La oss si at 35% av befolkningen deltok og at ja-siden fikk flertall.		
62	La oss si at 47% av befolkningen deltok og at ja-siden fikk flertall.		
63	La oss si at 53% av befolkningen deltok og at ja-siden fikk flertall.		
64	La oss si at 85% av befolkningen deltok og at ja-siden fikk flertall.		
65	La oss si at ja-siden fikk flertall.		
66	La oss si at ja-siden fikk flertall.		
67	La oss si at ja-siden fikk flertall.		
68	La oss si at ja-siden fikk flertall.		
69	La oss si at 35% av befolkningen deltok og at ja-siden fikk flertall.		
70	La oss si at 47% av befolkningen deltok og at ja-siden fikk flertall.		
71	La oss si at 53% av befolkningen deltok og at ja-siden fikk flertall.		
72	La oss si at 85% av befolkningen deltok og at ja-siden fikk flertall.		
73	La oss si at ja-siden fikk 51% av stemmene.		
74	La oss si at ja-siden fikk 51% av stemmene.		
75	La oss si at ja-siden fikk 51% av stemmene.		
76	La oss si at ja-siden fikk 51% av stemmene.		
77	La oss si at 35% av befolkningen deltok og at ja-siden fikk 51% av stemmene.		
78	La oss si at 47% av befolkningen deltok og at ja-siden fikk 51% av stemmene.		
79	La oss si at 53% av befolkningen deltok og at ja-siden fikk 51% av stemmene.		
80	La oss si at 85% av befolkningen deltok og at ja-siden fikk 51% av stemmene.		
81	La oss si at ja-siden fikk 55% av stemmene.		
82	La oss si at ja-siden fikk 55% av stemmene.		
83	La oss si at ja-siden fikk 55% av stemmene.		
84	La oss si at ja-siden fikk 55% av stemmene.		
85	La oss si at 35% av befolkningen deltok og at ja-siden fikk 55% av stemmene.		
86	La oss si at 47% av befolkningen deltok og at ja-siden fikk 55% av stemmene.		
87	La oss si at 53% av befolkningen deltok og at ja-siden fikk 55% av stemmene.		
88	La oss si at 85% av befolkningen deltok og at ja-siden fikk 55% av stemmene.		
89	La oss si at ja-siden fikk 70% av stemmene.		
90	La oss si at ja-siden fikk 70% av stemmene.		
91	La oss si at ja-siden fikk 70% av stemmene.		
92	La oss si at ja-siden fikk 70% av stemmene.		
93	La oss si at 35% av befolkningen deltok og at ja-siden fikk 70% av stemmene.		
94	La oss si at 47% av befolkningen deltok og at ja-siden fikk 70% av stemmene.		
95	La oss si at 53% av befolkningen deltok og at ja-siden fikk 70% av stemmene.		
96	La oss si at 85% av befolkningen deltok og at ja-siden fikk 70% av stemmene.		

r8pad6_treatment: [Background variable. Chooses a text that contains/lacks information about election turnout, size of majority and result. Contact Sveinung Arnesen or Mikael Johannesson for more information.]

Value	Label	Cases	Percentage
97	La oss si at nei-siden fikk flertall.		
98	La oss si at nei-siden fikk flertall.		
99	La oss si at nei-siden fikk flertall.		
100	La oss si at nei-siden fikk flertall.		
101	La oss si at 35% av befolkningen deltok og at nei-siden fikk flertall.		
102	La oss si at 47% av befolkningen deltok og at nei-siden fikk flertall.		
103	La oss si at 53% av befolkningen deltok og at nei-siden fikk flertall.		
104	La oss si at 85% av befolkningen deltok og at nei-siden fikk flertall.		
105	La oss si at nei-siden fikk flertall.		
106	La oss si at nei-siden fikk flertall.		
107	La oss si at nei-siden fikk flertall.		
108	La oss si at nei-siden fikk flertall.		
109	La oss si at 35% av befolkningen deltok og at nei-siden fikk flertall.		
110	La oss si at 47% av befolkningen deltok og at nei-siden fikk flertall.		
111	La oss si at 53% av befolkningen deltok og at nei-siden fikk flertall.		
112	La oss si at 85% av befolkningen deltok og at nei-siden fikk flertall.		
113	La oss si at nei-siden fikk flertall.		
114	La oss si at nei-siden fikk flertall.		
115	La oss si at nei-siden fikk flertall.		
116	La oss si at nei-siden fikk flertall.		
117	La oss si at 35% av befolkningen deltok og at nei-siden fikk flertall.		
118	La oss si at 47% av befolkningen deltok og at nei-siden fikk flertall.		
119	La oss si at 53% av befolkningen deltok og at nei-siden fikk flertall.		
120	La oss si at 85% av befolkningen deltok og at nei-siden fikk flertall.		
121	La oss si at nei-siden fikk 51% av stemmene.		
122	La oss si at nei-siden fikk 51% av stemmene.		
123	La oss si at nei-siden fikk 51% av stemmene.		
124	La oss si at nei-siden fikk 51% av stemmene.		
125	La oss si at 35% av befolkningen deltok og at nei-siden fikk 51% av stemmene.		
126	La oss si at 47% av befolkningen deltok og at nei-siden fikk 51% av stemmene.		
127	La oss si at 53% av befolkningen deltok og at nei-siden fikk 51% av stemmene.		
128	La oss si at 85% av befolkningen deltok og at nei-siden fikk 51% av stemmene.		
129	La oss si at nei-siden fikk 55% av stemmene.		
130	La oss si at nei-siden fikk 55% av stemmene.		
131	La oss si at nei-siden fikk 55% av stemmene.		
132	La oss si at nei-siden fikk 55% av stemmene.		
133	La oss si at 35% av befolkningen deltok og at nei-siden fikk 55% av stemmene.		
134	La oss si at 47% av befolkningen deltok og at nei-siden fikk 55% av stemmene.		
135	La oss si at 53% av befolkningen deltok og at nei-siden fikk 55% av stemmene.		

r8pad6_treatment: [Background variable. Chooses a text that contains/lacks information about election turnout, size of majority and result. Contact Sveinung Arnesen or Mikael Johannesson for more information.]

Value	Label	Cases	Percentage
136	La oss si at 85% av befolkningen deltok og at nei-siden fikk 55% av stemmene.		
137	La oss si at nei-siden fikk 70% av stemmene.		
138	La oss si at nei-siden fikk 70% av stemmene.		
139	La oss si at nei-siden fikk 70% av stemmene.		
140	La oss si at nei-siden fikk 70% av stemmene.		
141	La oss si at 35% av befolkningen deltok og at nei-siden fikk 70% av stemmene.		
142	La oss si at 47% av befolkningen deltok og at nei-siden fikk 70% av stemmene.		
143	La oss si at 53% av befolkningen deltok og at nei-siden fikk 70% av stemmene.		
144	La oss si at 85% av befolkningen deltok og at nei-siden fikk 70% av stemmene.		

Warning: these figures indicate the number of cases found in the data file. They cannot be interpreted as summary statistics of the population of interest.

r8pad6_ran: [Randomizes if v=2 or v=3. Randomly chooses if R8PAD6_1, R8PAD6_2 or R8PAD6_3 should be asked to the respondent.]

Information	[Type= discrete] [Format=numeric] [Range= 1-3] [Missing=*]
Statistics [NW/ W]	[Valid=4179 /-] [Invalid=4434 /-]
Interviewer's instructions	[Randomizes if v=2 or v=3. Randomly chooses if R8PAD6_1, R8PAD6_2 or R8PAD6_3 should be asked to the respondent.]

Value	Label	Cases	Percentage
1	Respondent is asked R8PAD6_1	1371	32.8%
2	Respondent is asked R8PAD6_2	1417	33.9%
3	Respondent is asked R8PAD6_3	1391	33.3%
Sysmiss		4434	

Warning: these figures indicate the number of cases found in the data file. They cannot be interpreted as summary statistics of the population of interest.

r8pad6_ran2: [Randomizes if v=2 or v=3. Randomly chooses the order of the questions in the experiment.]

Information	[Type= discrete] [Format=numeric] [Range= 1-2] [Missing=*]
Statistics [NW/ W]	[Valid=4179 /-] [Invalid=4434 /-]
Interviewer's instructions	[Randomizes if v=2 or v=3. Randomly chooses the order of the questions in the experiment.]
Notes	Tilfeldig om respondenten blir stilt R8PAD6_xA_1 og R8PAD6_xA_2, eller R8PAD6_xB_1 og R8PAD6_xB_2.

Value	Label	Cases	Percentage
1	Question order 1	2060	49.3%
2	Question order 2	2119	50.7%
Sysmiss		4434	

Warning: these figures indicate the number of cases found in the data file. They cannot be interpreted as summary statistics of the population of interest.

r8pad6_pre_1: Choice to take in refugees next year

Information	[Type= discrete] [Format=numeric] [Range= 1-2] [Missing=*]
Statistics [NW/ W]	[Valid=8612 /-] [Invalid=1 /-]
Pre-question	Imagine that there was a new debate on taking in more refugees during the next year. The choice was to either not take in more than we currently have today (0 refugees) or to take in more refugees (10,000 refugees).
Literal question	In such a case, what do you think that the choice should be?
Interviewer's instructions	[Asked if v=2 or v=3 and R8PAD6_ran=1.]

# r8pad6_pre_1: Choice to take in refugees next year				
Notes		Se for deg at det kom en ny debatt om å ta inn flere flyktninger i løpet av det neste året. Det sto mellom å ikke ta		
Value	Label	Cases	Percentage	
1	0 new refugees	600	<div><div></div></div>	7.0%
2	10 000 new refugees	723	<div><div></div></div>	8.4%
97	No answer	48	<div><div></div></div>	0.6%
98	Not asked	7241	<div><div></div></div>	84.1%
Sysmiss		1		
Warning: these figures indicate the number of cases found in the data file. They cannot be interpreted as summary statistics of the population of interest.				
# r8pad6_1a_1: Mandate government needs: Taking in more refugees, should government follow result of referendum despite Parliament disagreement? Explanation [anonymized]				
Information		[Type= discrete] [Format=character] [Missing=*]		
Statistics [NW/ W]		[Valid=0 /-]		
Pre-question		<p>We are interested in examining what mandate the government will need in order to make important decisions on behalf of the nation.</p> <p>Imagine that there was a new debate on taking in more refugees during the next year and that a consultative referendum was held. The yes side voted that we should take in more refugees (10,000 refugees). The no side voted that we should not take in more than we already have (0 refugees).</p> <p>[R8PAD6_treatment]</p> <p>In such a case, should the government follow the result of the referendum even though the majority in Parliament disagree?</p>		
Literal question		Before you indicate your choice on the next page (Yes or No), can you briefly explain why you made your choice?		
Post-question		We are looking for all types of answers. A couple of sentences would be great, or just a few words if it is easier for you.		
Interviewer's instructions		<p>[Asked if v=2 or v=3, R8PAD6_ran=1 and R8PAD6_ran2=1.]</p> <p>[Data withheld for the sake of anonymity]</p>		
Notes		Vi er interessert i å undersøke hvilket mandat regjeringen trenger for å ta viktige valg på vegne av folket. Se for		
# r8pad6_1a_2: Mandate government needs: Taking in more refugees, should government follow result of referendum despite Parliament disagreement?				
Information		[Type= discrete] [Format=numeric] [Range= 1-2] [Missing=*]		
Statistics [NW/ W]		[Valid=8612 /-] [Invalid=1 /-]		
Pre-question		<p>We are interested in examining what mandate the government will need in order to make important decisions on behalf of the nation.</p> <p>Imagine that there was a new debate on taking in more refugees during the next year and that a consultative referendum was held. The yes side voted that we should take in more refugees (10,000 refugees). The no side voted that we should not take in more than we already have (0 refugees).</p> <p>[R8PAD6_treatment]</p>		
Literal question		In such a case, should the government follow the result of the referendum even though the majority in Parliament disagree?		
Interviewer's instructions		[Asked if v=2 or v=3, R8PAD6_ran=1 and R8PAD6_ran2=1.]		
Notes		Vi er interessert i å undersøke hvilket mandat regjeringen trenger for å ta viktige valg på vegne av folket. Se for		
Value	Label	Cases	Percentage	
1	Yes	414	<div><div></div></div>	4.8%
2	No	232	<div><div></div></div>	2.7%
97	No answer	29	<div><div></div></div>	0.3%
98	Not asked	7937	<div><div></div></div>	92.2%
Sysmiss		1		
Warning: these figures indicate the number of cases found in the data file. They cannot be interpreted as summary statistics of the population of interest.				

r8pad6_1b_1: Mandate government needs: Taking in more refugees, should government follow result of referendum despite Parliament disagreement?

Information	[Type= discrete] [Format=numeric] [Range= 1-2] [Missing=*]
Statistics [NW/ W]	[Valid=8612 /-] [Invalid=1 /-]
Pre-question	<p>We are interested in examining what mandate the government will need in order to make important decisions on behalf of the nation.</p> <p>Imagine that there was a new debate on taking in more refugees during the next year and that a consultative referendum was held. The yes side voted that we should take in more refugees (10,000 refugees). The no side voted that we should not take in more than we already have (0 refugees).</p> <p>[R8PAD6_treatment]</p>
Literal question	In such a case, should the government follow the result of the referendum even though the majority in Parliament disagree?
Interviewer's instructions	[Asked if v=2 or v=3, R8PAD6_ran=1 and R8PAD6_ran2=2.]
Notes	Vi er interessert i å undersøke hvilket mandat regjeringen trenger for å ta viktige valg på vegne av folket. Se for

Value	Label	Cases	Percentage
1	Yes	440	5.1%
2	No	232	2.7%
97	No answer	24	0.3%
98	Not asked	7916	91.9%
Sysmiss		1	

Warning: these figures indicate the number of cases found in the data file. They cannot be interpreted as summary statistics of the population of interest.

r8pad6_1b_2: Mandate government needs: Taking in more refugees, should government follow result of referendum despite Parliament disagreement? Explanation [anonymized]

Information	[Type= discrete] [Format=character] [Missing=*]
Statistics [NW/ W]	[Valid=0 /-]
Pre-question	<p>We are interested in examining what mandate the government will need in order to make important decisions on behalf of the nation.</p> <p>Imagine that there was a new debate on taking in more refugees during the next year and that a consultative referendum was held. The yes side voted that we should take in more refugees (10,000 refugees). The no side voted that we should not take in more than we already have (0 refugees).</p> <p>[R8PAD6_treatment]</p>
Literal question	Can you briefly explain why you made the decision you did?
Post-question	We are looking for all types of answers. A couple of sentences would be great, or just a few words if it is easier for you.
Interviewer's instructions	<p>[Asked if v=2 or v=3, R8PAD6_ran=1 and R8PAD6_ran2=2.]</p> <p>[Data withheld for the sake of anonymity]</p>
Notes	Vi er interessert i å undersøke hvilket mandat regjeringen trenger for å ta viktige valg på vegne av folket. Se for

r8pad6_pre_2: Choice to change the county structure in Norway

Information	[Type= discrete] [Format=numeric] [Range= 1-2] [Missing=*]
Statistics [NW/ W]	[Valid=8612 /-] [Invalid=1 /-]
Pre-question	Imagine that there was a new debate about the county structure in Norway and that the choice was to either change the counties or to keep the counties as they are today.
Literal question	In such a case, what do you think you should choose?
Interviewer's instructions	[Asked if v=2 or v=3 and R8PAD6_ran=2.]
Notes	Se for deg at det kom en ny debatt om fylkestrukturen i Norge og at det sto mellom å gjøre om på fylkene eller å fort

r8pad6_pre_2: Choice to change the county structure in Norway

Value	Label	Cases	Percentage
1	Keep the counties as they are today	733	8.5%
2	Change the counties	635	7.4%
97	No answer	49	0.6%
98	Not asked	7195	83.5%
Sysmiss		1	

Warning: these figures indicate the number of cases found in the data file. They cannot be interpreted as summary statistics of the population of interest.

r8pad6_2a_1: Mandate government needs: Change the county structure, should government follow result of referendum despite Parliament disagreement?

Information	[Type= discrete] [Format=numeric] [Range= 1-2] [Missing=*]
Statistics [NW/ W]	[Valid=8612 /-] [Invalid=1 /-]
Pre-question	<p>We are interested in examining what mandate the government will need in order to make important decisions on behalf of the nation.</p> <p>Imagine that there was a new debate about the county structure in Norway and that a consultative referendum was held. The yes side voted to change the counties. The no side voted to continue to keep the counties as they are today.</p>
Literal question	[R8PAD6_treatment] Should the government follow the result of the referendum even though the majority in Parliament disagree?
Interviewer's instructions	[Asked if v=2 or v=3, R8PAD6_ran=2 and R8PAD6_ran2=1.]
Notes	Vi er interessert i å undersøke hvilket mandat regjeringen trenger for å ta viktige valg på vegne av folket. Se for

Value	Label	Cases	Percentage
1	Yes	458	5.3%
2	No	217	2.5%
97	No answer	19	0.2%
98	Not asked	7918	91.9%
Sysmiss		1	

Warning: these figures indicate the number of cases found in the data file. They cannot be interpreted as summary statistics of the population of interest.

r8pad6_2a_2: Mandate government needs: Change the county structure, acceptable that the government follows the result of the referendum?

Information	[Type= discrete] [Format=numeric] [Range= 1-5] [Missing=*]
Statistics [NW/ W]	[Valid=8612 /-] [Invalid=1 /-]
Pre-question	<p>We are interested in examining what mandate the government will need in order to make important decisions on behalf of the nation.</p> <p>Imagine that there was a new debate about the county structure in Norway and that a consultative referendum was held. The yes side voted to change the counties. The no side voted to continue to keep the counties as they are today.</p> <p>[R8PAD6_treatment] Let's say that the government chooses to follow the result of the referendum.</p>
Literal question	Generally speaking, to what extent do you think it would be acceptable?
Interviewer's instructions	[Asked if v=2 or v=3, R8PAD6_ran=2 and R8PAD6_ran2=1.]
Notes	Vi er interessert i å undersøke hvilket mandat regjeringen trenger for å ta viktige valg på vegne av folket. Se for

Value	Label	Cases	Percentage
1	Very acceptable	144	1.7%
2	Acceptable	321	3.7%
3	Somewhat acceptable	136	1.6%
4	Slightly acceptable	59	0.7%
5	Not acceptable at all	19	0.2%

r8pad6_2a_2: Mandate government needs: Change the county structure, acceptable that the government follows the result of the referendum?

Value	Label	Cases	Percentage
97	No answer	15	0.2%
98	Not asked	7918	91.9%
Sysmiss		1	

Warning: these figures indicate the number of cases found in the data file. They cannot be interpreted as summary statistics of the population of interest.

r8pad6_2b_1: Mandate government needs: Change the county structure, acceptable that the government follows the result of the referendum?

Information	[Type= discrete] [Format=numeric] [Range= 1-5] [Missing=*]
Statistics [NW/ W]	[Valid=8612 /-] [Invalid=1 /-]
Pre-question	<p>We are interested in examining what mandate the government will need in order to make important decisions on behalf of the nation.</p> <p>Imagine that there was a new debate about the county structure in Norway and that a consultative referendum was held. The yes side voted to change the counties. The no side voted to continue to keep the counties as they are today.</p> <p>[R8PAD6_treatment] Let's say that the government chooses to follow the result of the referendum.</p>
Literal question	Generally speaking, to what extent do you think it would be acceptable?
Interviewer's instructions	[Asked if v=2 or v=3, R8PAD6_ran=2 and R8PAD6_ran2=2.]
Notes	Vi er interessert i å undersøke hvilket mandat regjeringen trenger for å ta viktige valg på vegne av folket. Se for

Value	Label	Cases	Percentage
1	Very acceptable	156	1.8%
2	Acceptable	337	3.9%
3	Somewhat acceptable	111	1.3%
4	Slightly acceptable	79	0.9%
5	Not acceptable at all	22	0.3%
97	No answer	18	0.2%
98	Not asked	7889	91.6%
Sysmiss		1	

Warning: these figures indicate the number of cases found in the data file. They cannot be interpreted as summary statistics of the population of interest.

r8pad6_2b_2: Mandate government needs: Change the county structure, should government follow result of referendum despite Parliament disagreement?

Information	[Type= discrete] [Format=numeric] [Range= 1-2] [Missing=*]
Statistics [NW/ W]	[Valid=8612 /-] [Invalid=1 /-]
Pre-question	<p>We are interested in examining what mandate the government will need in order to make important decisions on behalf of the nation.</p> <p>Imagine that there was a new debate about the county structure in Norway and that a consultative referendum was held. The yes side voted to change the counties. The no side voted to continue to keep the counties as they are today.</p>
Literal question	[R8PAD6_treatment] Should the government follow the result of the referendum even though the majority in Parliament disagree?
Interviewer's instructions	[Asked if v=2 or v=3, R8PAD6_ran=2 and R8PAD6_ran2=2.]
Notes	Vi er interessert i å undersøke hvilket mandat regjeringen trenger for å ta viktige valg på vegne av folket. Se for

Value	Label	Cases	Percentage
1	Yes	500	5.8%
2	No	187	2.2%
97	No answer	36	0.4%





r8pad6_2b_2: Mandate government needs: Change the county structure, should government follow result of referendum despite Parliament disagreement?

Value	Label	Cases	Percentage
98	Not asked	7889	 91.6%
Sysmiss		1	

Warning: these figures indicate the number of cases found in the data file. They cannot be interpreted as summary statistics of the population of interest.

r8pad6_pre_3: State obliged to offer new public services, choice between private or public sector





Information	[Type= discrete] [Format=numeric] [Range= 1-2] [Missing=*]
Statistics [NW/ W]	[Valid=8612 /-] [Invalid=1 /-]
Pre-question	Imagine that the state was obliged to offer a number of new public services. This led to a debate about who should provide these services. The choice was between letting the private sector take over these services or letting the public sector take over those services.
Literal question	In such a case, what do you think you should choose?
Interviewer's instructions	[Asked if v=2 or v=3 and R8PAD6_ran=3.]
Notes	Se for deg at staten var nødt til å tilby en rekke nye offentlige tjenester. Det førte til en debatt om hvem som skull

Value	Label	Cases	Percentage
1	The private sector should take over these services	398	 4.6%
2	The public sector should take over these services	933	 10.8%
97	No answer	60	 0.7%
98	Not asked	7221	 83.8%
Sysmiss		1	

Warning: these figures indicate the number of cases found in the data file. They cannot be interpreted as summary statistics of the population of interest.

r8pad6_3a_1: Mandate government needs: Public/private sector take over new services, should government follow result of referendum despite Parliament disagreement?

Information	[Type= discrete] [Format=numeric] [Range= 1-2] [Missing=*]
Statistics [NW/ W]	[Valid=8612 /-] [Invalid=1 /-]
Pre-question	<p>We are interested in examining what mandate the government will need in order to make important decisions on behalf of the nation.</p> <p>Imagine that the state was obliged to offer a number of new public health services. This led to a debate about who should provide these services and an advisory referendum was held regarding whether they should come from the private sector. The yes-side voted to let the private sector take over these services. The no-side voted to allow the public sector to take over these services.</p> <p>[R8PAD6_treatment]</p>
Literal question	What is the most right thing to do in this situation: Should the government follow the result of the referendum even though the majority in Parliament disagree?
Interviewer's instructions	[Asked if v=2 or v=3, R8PAD6_ran=3 and R8PAD6_ran2=1.]
Notes	Vi er interessert i å undersøke hvilket mandat regjeringen trenger for å ta viktige valg på vegne av folket. Se for

Value	Label	Cases	Percentage
1	Yes	461	 5.4%
2	No	200	 2.3%
97	No answer	30	 0.3%
98	Not asked	7921	 92.0%
Sysmiss		1	

Warning: these figures indicate the number of cases found in the data file. They cannot be interpreted as summary statistics of the population of interest.

r8pad6_3b_1: Mandate government needs: Public/private sector take over new services, acceptable that the government follows the result of the referendum?

Information	[Type= discrete] [Format=numeric] [Range= 1-5] [Missing=*]
Statistics [NW/ W]	[Valid=8612 /-] [Invalid=1 /-]
Pre-question	<p>We are interested in examining what mandate the government will need in order to make important decisions on behalf of the nation.</p> <p>Imagine that the state was obliged to offer a number of new public health services. This led to a debate about who should provide these services and an advisory referendum was held regarding whether they should come from the private sector. The yes-side voted to let the private sector take over these services. The no-side voted to allow the public sector to take over these services.</p> <p>[R8PAD6_treatment]</p> <p>Let's say that the government chooses to follow the outcome of the referendum.</p>
Literal question	Generally speaking, to what extent do you think it would be acceptable?
Interviewer's instructions	[Asked if v=2 or v=3, R8PAD6_ran=3 and R8PAD6_ran2=1.]
Notes	Vi er interessert i å undersøke hvilket mandat regjeringen trenger for å ta viktige valg på vegne av folket. Se for

Value	Label	Cases	Percentage
1	Very acceptable	125	1.5%
2	Acceptable	345	4.0%
3	Somewhat acceptable	116	1.3%
4	Slightly acceptable	60	0.7%
5	Not acceptable at all	15	0.2%
97	No answer	30	0.3%
98	Not asked	7921	92.0%
Sysmiss		1	

Warning: these figures indicate the number of cases found in the data file. They cannot be interpreted as summary statistics of the population of interest.

r8pad6_3b_2: Mandate government needs: Public/private sector take over new services, acceptable that the government follows the result of the referendum?

Information	[Type= discrete] [Format=numeric] [Range= 1-5] [Missing=*]
Statistics [NW/ W]	[Valid=8612 /-] [Invalid=1 /-]
Pre-question	<p>We are interested in examining what mandate the government will need in order to make important decisions on behalf of the nation.</p> <p>Imagine that the state was obliged to offer a number of new public health services. This led to a debate about who should provide these services and an advisory referendum was held regarding whether they should come from the private sector. The yes-side voted to let the private sector take over these services. The no-side voted to allow the public sector to take over these services.</p> <p>[R8PAD6_treatment]</p> <p>Let's say that the government chooses to follow the outcome of the referendum.</p>
Literal question	Generally speaking, to what extent do you think it would be acceptable?
Interviewer's instructions	[Asked if v=2 or v=3, R8PAD6_ran=3 and R8PAD6_ran2=2.]
Notes	Vi er interessert i å undersøke hvilket mandat regjeringen trenger for å ta viktige valg på vegne av folket. Se for

Value	Label	Cases	Percentage
1	Very acceptable	111	1.3%
2	Acceptable	313	3.6%
3	Somewhat acceptable	156	1.8%
4	Slightly acceptable	79	0.9%

r8pad6_3b_2: Mandate government needs: Public/private sector take over new services, acceptable that the government follows the result of the referendum?

Value	Label	Cases	Percentage
5	Not acceptable at all	22	0.3%
97	No answer	19	0.2%
98	Not asked	7912	91.9%
Sysmiss		1	

Warning: these figures indicate the number of cases found in the data file. They cannot be interpreted as summary statistics of the population of interest.

r8pad6_3a_2: Mandate government needs: Public/private sector take over new services, should government follow result of referendum despite Parliament disagreement?

Information	[Type= discrete] [Format=numeric] [Range= 1-2] [Missing=*]
Statistics [NW/ W]	[Valid=8612 /-] [Invalid=1 /-]
Pre-question	<p>We are interested in examining what mandate the government will need in order to make important decisions on behalf of the nation.</p> <p>Imagine that the state was obliged to offer a number of new public health services. This led to a debate about who should provide these services and an advisory referendum was held regarding whether they should come from the private sector. The yes-side voted to let the private sector take over these services. The no-side voted to allow the public sector to take over these services.</p> <p>[R8PAD6_treatment]</p>
Literal question	What is the most right thing to do in this situation: Should the government follow the result of the referendum even though the majority in Parliament disagree?
Interviewer's instructions	[Asked if v=2 or v=3, R8PAD6_ran=3 and R8PAD6_ran2=2.]
Notes	Vi er interessert i å undersøke hvilket mandat regjeringen trenger for å ta viktige valg på vegne av folket. Se for

Value	Label	Cases	Percentage
1	Yes	437	5.1%
2	No	219	2.5%
97	No answer	44	0.5%
98	Not asked	7912	91.9%
Sysmiss		1	

Warning: these figures indicate the number of cases found in the data file. They cannot be interpreted as summary statistics of the population of interest.

r8konsp_1: How likely is statement: Many important things happen in the world, which the public is never informed about

Information	[Type= discrete] [Format=numeric] [Range= 1-11] [Missing=*]
Statistics [NW/ W]	[Valid=8612 /-] [Invalid=1 /-]
Pre-question	<p>Please look at the statements below. We would like you to tell us how likely these statements are.</p> <p>I think that</p>
Literal question	... many very important things happen in the world, which the public is never informed about.
Interviewer's instructions	[Asked if v=2.]
Notes	...det skjer mange svært viktige ting i verden som vanlige borgere ikke blir informert om. (Under blir det presentert no

Value	Label	Cases	Percentage
1	0% - Certainly not	8	0.1%
2	10% - Extremely unlikely	21	0.2%
3	20% - Very unlikely	61	0.7%
4	30% - Unlikely	84	1.0%
5	40% - Somewhat unlikely	106	1.2%

r8konsp_1: How likely is statement: Many important things happen in the world, which the public is never informed about

Value	Label	Cases	Percentage
6	50% - Neither unlikely or likely	144	1.7%
7	60% - Somewhat likely	465	5.4%
8	70% - Likely	332	3.9%
9	80% - Very likely	312	3.6%
10	90% - Extremely likely	153	1.8%
11	100% - Certain	359	4.2%
97	No answer	88	1.0%
98	Not asked	6479	75.2%
Sysmiss		1	

Warning: these figures indicate the number of cases found in the data file. They cannot be interpreted as summary statistics of the population of interest.

r8konsp_2: How likely is statement: Politicians do not tell us the true motives for their decisions

Information	[Type= discrete] [Format=numeric] [Range= 1-11] [Missing=*]
Statistics [NW/ W]	[Valid=8612 /-] [Invalid=1 /-]
Pre-question	Please look at the statements below. We would like you to tell us how likely these statements are. I think that
Literal question	... politicians usually do not tell us the true motives for their decisions.
Interviewer's instructions	[Asked if v=2.]
Notes	...politikere vanligvis ikke forteller oss de virkelige motivene bak beslutningene sine. (Under blir det presentert noen

Value	Label	Cases	Percentage
1	0% - Certainly not	8	0.1%
2	10% - Extremely unlikely	14	0.2%
3	20% - Very unlikely	57	0.7%
4	30% - Unlikely	103	1.2%
5	40% - Somewhat unlikely	197	2.3%
6	50% - Neither unlikely or likely	292	3.4%
7	60% - Somewhat likely	483	5.6%
8	70% - Likely	318	3.7%
9	80% - Very likely	286	3.3%
10	90% - Extremely likely	141	1.6%
11	100% - Certain	138	1.6%
97	No answer	96	1.1%
98	Not asked	6479	75.2%
Sysmiss		1	

Warning: these figures indicate the number of cases found in the data file. They cannot be interpreted as summary statistics of the population of interest.

r8konsp_3: How likely is statement: Government agencies closely monitor all citizens

Information	[Type= discrete] [Format=numeric] [Range= 1-11] [Missing=*]
Statistics [NW/ W]	[Valid=8612 /-] [Invalid=1 /-]
Pre-question	Please look at the statements below. We would like you to tell us how likely these statements are. I think that
Literal question	... government agencies closely monitor all citizens.
Interviewer's instructions	[Asked if v=2.]

# r8konsp_3: How likely is statement: Government agencies closely monitor all citizens				
Notes		...statlige myndigheter overvåker alle borgerne. (Under blir det presentert noen påstander. Vi vil gjerne at du fortell		
Value	Label	Cases	Percentage	
1	0% - Certainly not	157	<div><div></div></div>	1.8%
2	10% - Extremely unlikely	209	<div><div></div></div>	2.4%
3	20% - Very unlikely	277	<div><div></div></div>	3.2%
4	30% - Unlikely	308	<div><div></div></div>	3.6%
5	40% - Somewhat unlikely	262	<div><div></div></div>	3.0%
6	50% - Neither unlikely or likely	290	<div><div></div></div>	3.4%
7	60% - Somewhat likely	225	<div><div></div></div>	2.6%
8	70% - Likely	122	<div><div></div></div>	1.4%
9	80% - Very likely	96	<div><div></div></div>	1.1%
10	90% - Extremely likely	37	<div><div></div></div>	0.4%
11	100% - Certain	45	<div><div></div></div>	0.5%
97	No answer	105	<div><div></div></div>	1.2%
98	Not asked	6479	<div><div></div></div>	75.2%
Sysmiss		1		
Warning: these figures indicate the number of cases found in the data file. They cannot be interpreted as summary statistics of the population of interest.				
# r8konsp_4: How likely is statement: Events which seem to lack a connection often result of secret activities				
Information		[Type= discrete] [Format=numeric] [Range= 1-11] [Missing=*]		
Statistics [NW/ W]		[Valid=8612 /-] [Invalid=1 /-]		
Pre-question		Please look at the statements below. We would like you to tell us how likely these statements are. I think that		
Literal question		... events which superficially seem to lack a connection are often the result of secret activities.		
Interviewer's instructions		[Asked if v=2.]		
Notes		...hendelser som overfladisk sett ikke ser ut til å ha noen forbindelse er ofte et resultat av hemmelige aktiviteter. (U		
Value	Label	Cases	Percentage	
1	0% - Certainly not	85	<div><div></div></div>	1.0%
2	10% - Extremely unlikely	165	<div><div></div></div>	1.9%
3	20% - Very unlikely	281	<div><div></div></div>	3.3%
4	30% - Unlikely	223	<div><div></div></div>	2.6%
5	40% - Somewhat unlikely	217	<div><div></div></div>	2.5%
6	50% - Neither unlikely or likely	477	<div><div></div></div>	5.5%
7	60% - Somewhat likely	268	<div><div></div></div>	3.1%
8	70% - Likely	144	<div><div></div></div>	1.7%
9	80% - Very likely	95	<div><div></div></div>	1.1%
10	90% - Extremely likely	41	<div><div></div></div>	0.5%
11	100% - Certain	29	<div><div></div></div>	0.3%
97	No answer	108	<div><div></div></div>	1.3%
98	Not asked	6479	<div><div></div></div>	75.2%
Sysmiss		1		
Warning: these figures indicate the number of cases found in the data file. They cannot be interpreted as summary statistics of the population of interest.				
# r8konsp_5: How likely is statement: There are secret organizations that influence political decisions				
Information		[Type= discrete] [Format=numeric] [Range= 1-11] [Missing=*]		
Statistics [NW/ W]		[Valid=8612 /-] [Invalid=1 /-]		

# r8konsp_5: How likely is statement: There are secret organizations that influence political decisions				
Pre-question		Please look at the statements below. We would like you to tell us how likely these statements are. I think that		
Literal question		... there are secret organizations that greatly influence political decisions.		
Interviewer's instructions		[Asked if v=2.]		
Notes		...det finnes hemmelige organisasjoner som har meget sterk innflytelse på politiske beslutninger. (Under blir det presen		
Value	Label	Cases	Percentage	
1	0% - Certainly not	86	<div></div>	1.0%
2	10% - Extremely unlikely	180	<div></div>	2.1%
3	20% - Very unlikely	204	<div></div>	2.4%
4	30% - Unlikely	208	<div></div>	2.4%
5	40% - Somewhat unlikely	179	<div></div>	2.1%
6	50% - Neither unlikely or likely	359	<div></div>	4.2%
7	60% - Somewhat likely	357	<div></div>	4.1%
8	70% - Likely	184	<div></div>	2.1%
9	80% - Very likely	146	<div></div>	1.7%
10	90% - Extremely likely	51	<div></div>	0.6%
11	100% - Certain	81	<div></div>	0.9%
97	No answer	98	<div></div>	1.1%
98	Not asked	6479	<div></div>	75.2%
Sysmiss		1		
Warning: these figures indicate the number of cases found in the data file. They cannot be interpreted as summary statistics of the population of interest.				
# r8konsp6_1: Statement: Muslims participate in organized, religiously based lies to hide plan for societal takeover				
Information		[Type= discrete] [Format=numeric] [Range= 1-7] [Missing=*]		
Statistics [NW/ W]		[Valid=8612 /-] [Invalid=1 /-]		
Pre-question		Please indicate your agreement with the following statements		
Literal question		Muslims participate in organized, religiously based lies to hide a plan for societal takeover.		
Interviewer's instructions		[Asked if v=2.]		
Notes		Muslimer deltar i organisert, religiøst begrunnet løgn for å skjule en plan om samfunnsøvertagelse (I hvor stor grad e		
Value	Label	Cases	Percentage	
1	1 - Strongly agree	162	<div></div>	1.9%
2	2	107	<div></div>	1.2%
3	3	160	<div></div>	1.9%
4	4	224	<div></div>	2.6%
5	5	241	<div></div>	2.8%
6	6	419	<div></div>	4.9%
7	7 - Strongly disagree	700	<div></div>	8.1%
97	No answer	120	<div></div>	1.4%
98	Not asked	6479	<div></div>	75.2%
Sysmiss		1		
Warning: these figures indicate the number of cases found in the data file. They cannot be interpreted as summary statistics of the population of interest.				
# r8konsp6_2: Statement: American politics controlled by Israel				
Information		[Type= discrete] [Format=numeric] [Range= 1-7] [Missing=*]		
Statistics [NW/ W]		[Valid=8612 /-] [Invalid=1 /-]		

# r8konsp6_2: Statement: American politics controlled by Israel				
Pre-question		Please indicate your agreement with the following statements		
Literal question		American politics is controlled by Israel.		
Interviewer's instructions		[Asked if v=2.]		
Notes		Amerikansk politikk er styrt av Israel (I hvor stor grad er du enig eller uenig med følgende utsagn:)		
Value	Label	Cases	Percentage	
1	1 - Strongly agree	68	<div></div>	0.8%
2	2	79	<div></div>	0.9%
3	3	177	<div></div>	2.1%
4	4	280	<div></div>	3.3%
5	5	268	<div></div>	3.1%
6	6	485	<div></div>	5.6%
7	7 - Strongly disagree	649	<div></div>	7.5%
97	No answer	127	<div></div>	1.5%
98	Not asked	6479	<div></div>	75.2%
Sysmiss		1		
Warning: these figures indicate the number of cases found in the data file. They cannot be interpreted as summary statistics of the population of interest.				
# r8konsp6_3: Statement: Princess Diana was killed by the British intelligence service				
Information		[Type= discrete] [Format=numeric] [Range= 1-7] [Missing=*]		
Statistics [NW/ W]		[Valid=8612 /-] [Invalid=1 /-]		
Pre-question		Please indicate your agreement with the following statements		
Literal question		Princess Diana was killed by the British intelligence service.		
Interviewer's instructions		[Asked if v=2.]		
Notes		Prinsesse Diana ble myrdet av britisk etterretningstjeneste (I hvor stor grad er du enig eller uenig med følgende utsagn		
Value	Label	Cases	Percentage	
1	1 - Strongly agree	84	<div></div>	1.0%
2	2	45	<div></div>	0.5%
3	3	58	<div></div>	0.7%
4	4	286	<div></div>	3.3%
5	5	133	<div></div>	1.5%
6	6	421	<div></div>	4.9%
7	7 - Strongly disagree	956	<div></div>	11.1%
97	No answer	150	<div></div>	1.7%
98	Not asked	6479	<div></div>	75.2%
Sysmiss		1		
Warning: these figures indicate the number of cases found in the data file. They cannot be interpreted as summary statistics of the population of interest.				
# r8konsp_stemt: Who have you voted for at the last national elections?				
Information		[Type= discrete] [Format=numeric] [Range= 1-12] [Missing=*]		
Statistics [NW/ W]		[Valid=8612 /-] [Invalid=1 /-]		
Literal question		Who have you voted for at the last national elections?		
Interviewer's instructions		[Asked if v=2.]		
Value	Label	Cases	Percentage	
1	The Christian Democrats	90	<div></div>	1.0%
2	The Conservative Party	507	<div></div>	5.9%

# r8konsp_stemt: Who have you voted for at the last national elections?			
Value	Label	Cases	Percentage
3	The Progress Party	198	<div><div></div></div> 2.3%
4	The Liberal Party	131	<div><div></div></div> 1.5%
5	The Socialist Left Party	120	<div><div></div></div> 1.4%
6	The Centre Party	68	<div><div></div></div> 0.8%
7	The Green Party	78	<div><div></div></div> 0.9%
8	The Labour Party	542	<div><div></div></div> 6.3%
9	The Red Party	41	<div><div></div></div> 0.5%
10	Other:	22	<div><div></div></div> 0.3%
11	Would not vote	101	<div><div></div></div> 1.2%
12	Not entitled to vote	130	<div><div></div></div> 1.5%
97	No answer	105	<div><div></div></div> 1.2%
98	Not asked	6479	<div><div></div></div> 75.2%
Sysmiss		1	
Warning: these figures indicate the number of cases found in the data file. They cannot be interpreted as summary statistics of the population of interest.			
# r8konsp_stemt_10_other: Who have you voted for at the last national elections? Other [anonymized]			
Information	[Type= discrete] [Format=character] [Missing=*]		
Statistics [NW/ W]	[Valid=0 /-]		
Literal question	Who have you voted for at the last national elections?		
Interviewer's instructions	[Asked if v=2.] [Data withheld for the sake of anonymity]		
# r8pad4_ran: [Randomiserer hvis v=3. Velger tilfeldig mellom R8PAD4_1A, R8PAD4_1B, R8PAD4_2A og R8PAD4_2B.]			
Information	[Type= discrete] [Format=numeric] [Range= 1-4] [Missing=*]		
Statistics [NW/ W]	[Valid=2067 /-] [Invalid=6546 /-]		
Interviewer's instructions	[Randomizes if v=3. Randomly chooses if R8PAD4_1A, R8PAD4_1B, R8PAD4_2A or R8PAD4_2B should be asked to the respondent.]		
Notes	Tilfeldig om respondenten blir stilt R8PAD4_1A, R8PAD4_1B, R8PAD4_2A og R8PAD4_2B.		
Value	Label	Cases	Percentage
1	Respondent is asked R8PAD4_1A	529	<div><div></div></div> 25.6%
2	Respondent is asked R8PAD4_1B	520	<div><div></div></div> 25.2%
3	Respondent is asked R8PAD4_2A	522	<div><div></div></div> 25.3%
4	Respondent is asked R8PAD4_2B	496	<div><div></div></div> 24.0%
Sysmiss		6546	
Warning: these figures indicate the number of cases found in the data file. They cannot be interpreted as summary statistics of the population of interest.			
# r8pad4_1a: Satisfied with: How democracy works in Norway, five alternatives			
Information	[Type= discrete] [Format=numeric] [Range= 1-5] [Missing=*]		
Statistics [NW/ W]	[Valid=8612 /-] [Invalid=1 /-]		
Pre-question	In our efforts to improve the survey, here is a question similar to one that has already been asked. Do not try to remember how you answered before but treat the question as if it was completely new.		
Literal question	How satisfied are you with the way democracy works in Norway?		
Interviewer's instructions	[Asked if v=3 and R8PAD4_ran=1.]		
Notes	I vårt arbeid med å forbedre undersøkelsen kommer her et spørsmål som ligner på et som er stilt tidligere. Ikke pr		

# r8pad4_1a: Satisfied with: How democracy works in Norway, five alternatives			
Value	Label	Cases	Percentage
1	Very satisfied	49	0.6%
2	Satisfied	297	3.4%
3	Somewhat satisfied	140	1.6%
4	Dissatisfied	25	0.3%
5	Very dissatisfied	9	0.1%
97	No answer	9	0.1%
98	Not asked	8083	93.9%
Sysmiss		1	
Warning: these figures indicate the number of cases found in the data file. They cannot be interpreted as summary statistics of the population of interest.			
# r8pad4_1b: Satisfied with: How democracy works in Norway, five alternatives, "Do not know" added			
Information	[Type= discrete] [Format=numeric] [Range= 1-6] [Missing=*]		
Statistics [NW/ W]	[Valid=8612 /-] [Invalid=1 /-]		
Pre-question	In our efforts to improve the survey, here is a question similar to one that has already been asked. Do not try to remember how you answered before but treat the question as if it was completely new.		
Literal question	How satisfied are you with the way democracy works in Norway?		
Interviewer's instructions	[Asked if v=3 and R8PAD4_ran=2.]		
Notes	I vårt arbeid med å forbedre undersøkelsen kommer her et spørsmål som ligner på et som er stilt tidligere. Ikke pr		
Value	Label	Cases	Percentage
1	Very satisfied	40	0.5%
2	Satisfied	286	3.3%
3	Somewhat satisfied	139	1.6%
4	Dissatisfied	32	0.4%
5	Very dissatisfied	11	0.1%
6	Do not know / no opinion	1	0.0%
97	No answer	11	0.1%
98	Not asked	8092	94.0%
Sysmiss		1	
Warning: these figures indicate the number of cases found in the data file. They cannot be interpreted as summary statistics of the population of interest.			
# r8pad4_2a: Satisfied with: How democracy works in Norway, four alternatives, "Somewhat satisfied" removed			
Information	[Type= discrete] [Format=numeric] [Range= 1-4] [Missing=*]		
Statistics [NW/ W]	[Valid=8612 /-] [Invalid=1 /-]		
Pre-question	In our efforts to improve the survey, here is a question similar to one that has already been asked. Do not try to remember how you answered before but treat the question as if it was completely new.		
Literal question	How satisfied are you with the way democracy works in Norway?		
Interviewer's instructions	[Asked if v=3 and R8PAD4_ran=3.]		
Notes	I vårt arbeid med å forbedre undersøkelsen kommer her et spørsmål som ligner på et som er stilt tidligere. Ikke pr		
Value	Label	Cases	Percentage
1	Very satisfied	67	0.8%
2	Satisfied	365	4.2%
3	Dissatisfied	79	0.9%
4	Very dissatisfied	4	0.0%
97	No answer	7	0.1%
98	Not asked	8090	93.9%

# r8pad4_2a: Satisfied with: How democracy works in Norway, four alternatives, "Somewhat satisfied" removed			
Value	Label	Cases	Percentage
Sysmiss		1	
Warning: these figures indicate the number of cases found in the data file. They cannot be interpreted as summary statistics of the population of interest.			
# r8pad4_2b: Satisfied with: How democracy works in Norway, five alternatives, "Do not know" added + "Somewhat satisfied" removed			
Information	[Type= discrete] [Format=numeric] [Range= 1-5] [Missing=*]		
Statistics [NW/ W]	[Valid=8612 /-] [Invalid=1 /-]		
Pre-question	In our efforts to improve the survey, here is a question similar to one that has already been asked. Do not try to remember how you answered before but treat the question as if it was completely new.		
Literal question	How satisfied are you with the way democracy works in Norway?		
Interviewer's instructions	[Asked if v=3 and R8PAD4_ran=4.]		
Notes	I vårt arbeid med å forbedre undersøkelsen kommer her et spørsmål som ligner på et som er stilt tidligere. Ikke pr		
Value	Label	Cases	Percentage
1	Very satisfied	39	0.5%
2	Satisfied	360	4.2%
3	Dissatisfied	73	0.8%
4	Very dissatisfied	12	0.1%
5	Do not know / no opinion	4	0.0%
97	No answer	8	0.1%
98	Not asked	8116	94.2%
Sysmiss		1	
Warning: these figures indicate the number of cases found in the data file. They cannot be interpreted as summary statistics of the population of interest.			
# r8baerg_background1: Tilfeldig om Russland eller Danmark brukes i spørsmålsteksten.			
Information	[Type= discrete] [Format=numeric] [Range= 1-2] [Missing=*]		
Statistics [NW/ W]	[Valid=2066 /-] [Invalid=6547 /-]		
Interviewer's instructions	[Stores information that are merged into the question text of R8Baerg1-4]		
Value	Label	Cases	Percentage
1	Russia	1058	51.2%
2	Denmark	1008	48.8%
97	No answer	0	
98	Not asked	0	
Sysmiss		6547	
Warning: these figures indicate the number of cases found in the data file. They cannot be interpreted as summary statistics of the population of interest.			
# r8baerg_background1_1: Navn på turist i spørsmålsteksten. Følger randomiseringen i R8Baerg_background1.			
Information	[Type= discrete] [Format=numeric] [Range= 1-2] [Missing=*]		
Statistics [NW/ W]	[Valid=2066 /-] [Invalid=6547 /-]		
Interviewer's instructions	[Stores information that are merged into the question text of R8Baerg1-4]		
Value	Label	Cases	Percentage
1	Fedorov	1058	51.2%
2	Nielsen	1008	48.8%
97	No answer	0	
98	Not asked	0	
Sysmiss		6547	
Warning: these figures indicate the number of cases found in the data file. They cannot be interpreted as summary statistics of the population of interest.			

# r8baerg_background1_2: Tilfeldig valg av prosentandel. Følger randomiseringen i R8Baerg_background1.			
Information	[Type= discrete] [Format=numeric] [Range= 1-2] [Missing=*]		
Statistics [NW/ W]	[Valid=2066 /-] [Invalid=6547 /-]		
Interviewer's instructions	[Stores information that are merged into the question text of R8Baerg1-4]		
Value	Label	Cases	Percentage
1	17 %	1058	<div><div></div></div> 51.2%
2	26 %	1008	<div><div></div></div> 48.8%
97	No answer	0	
98	Not asked	0	
Sysmiss		6547	
<i>Warning: these figures indicate the number of cases found in the data file. They cannot be interpreted as summary statistics of the population of interest.</i>			
# r8baerg_background1_3: Valg av valutar. Følger randomiseringen i R8Baerg_background1.			
Information	[Type= discrete] [Format=numeric] [Range= 1-2] [Missing=*]		
Statistics [NW/ W]	[Valid=2066 /-] [Invalid=6547 /-]		
Interviewer's instructions	[Stores information that are merged into the question text of R8Baerg1-4]		
Value	Label	Cases	Percentage
1	Russian rubel	1058	<div><div></div></div> 51.2%
2	Danish kronen	1008	<div><div></div></div> 48.8%
97	No answer	0	
98	Not asked	0	
Sysmiss		6547	
<i>Warning: these figures indicate the number of cases found in the data file. They cannot be interpreted as summary statistics of the population of interest.</i>			
# r8baerg_background2: Tilfeldig hvilken sum som brukes i spørsmålsteksten.			
Information	[Type= discrete] [Format=numeric] [Range= 1-4] [Missing=*]		
Statistics [NW/ W]	[Valid=2066 /-] [Invalid=6547 /-]		
Interviewer's instructions	[Stores information that are merged into the question text of R8Baerg1-4]		
Value	Label	Cases	Percentage
1	500	506	<div><div></div></div> 24.5%
2	1000	525	<div><div></div></div> 25.4%
3	1500	508	<div><div></div></div> 24.6%
4	3000	527	<div><div></div></div> 25.5%
97	No answer	0	
98	Not asked	0	
Sysmiss		6547	
<i>Warning: these figures indicate the number of cases found in the data file. They cannot be interpreted as summary statistics of the population of interest.</i>			
# r8baerg1: Support/oppose policies that would lead to reduction in exchange rates that would encourage tourists such as Fedorov/Nielsen to visit Norway			
Information	[Type= discrete] [Format=numeric] [Range= 1-6] [Missing=*]		
Statistics [NW/ W]	[Valid=8612 /-] [Invalid=1 /-]		
Pre-question	<p>In 2015, Norway received 3.6 million foreign visitors. Foreign visitors, or tourists, alone brought NOK 20 billion into the Norwegian economy in 2015.</p> <p>Volatility in exchange rates in 2007–2015 may have led to the result that flows of tourists from important tourist countries like [R8Baerg_background1] have decreased by [R8Baerg_background1_2] between 2007-2015. This is likely in part due to changes to the [R8Baerg_background1_3] exchange rate.</p> <p>Consider a scenario in which the exchange rate might change in such a way that would lead to tourists to more frequently visit Norway. As a hypothetical example, consider the case of a tourist [R8Baerg_background1_1].</p>		

r8baerg1: Support/oppose policies that would lead to reduction in exchange rates that would encourage tourists such as Fedorov/Nielsen to visit Norway

	[R8Baerg_background1_1], who has the following personal characteristics: Is male, 35 years old, and has University education. Before the exchange rate volatility, the average amount of money he planned on spending while in Norway daily was NOK [R8Baerg_background2].
Literal question	If you were consulted on your opinion, would you support or oppose economic policies that would lead to a reduction in the exchange rate that would encourage more tourists such as [R8Baerg_background1_1] to visit Norway more frequently?
Interviewer's instructions	[Asked if v=3.]
Notes	I 2015 kom det 3,6 millioner utenlandske besøkende til Norge. Utenlandske besøkende, eller turister, tilførte 20 milli

Value	Label	Cases	Percentage
1	Strongly support	23	0.3%
2	Support	235	2.7%
3	Neutral	972	11.3%
4	Oppose	476	5.5%
5	Strongly oppose	124	1.4%
6	Do not know	200	2.3%
97	No answer	84	1.0%
98	Not asked	6498	75.5%
Sysmiss		1	

Warning: these figures indicate the number of cases found in the data file. They cannot be interpreted as summary statistics of the population of interest.

r8baerg2: Support/oppose policies that would lead to reduction in exchange rates to encourage tourists from Russia/Denmark to visit Norway

Information	[Type= discrete] [Format=numeric] [Range= 1-6] [Missing=*]
Statistics [NW/ W]	[Valid=8612 /-] [Invalid=1 /-]
Pre-question	Tourists from [R8Baerg_background1] belong to the top 11 countries visiting Norway.
Literal question	If you were consulted on your opinion, would you support or oppose economic policies that would lead to a reduction in the exchange rate, so as to encourage more tourists from [R8Baerg_background1] to visit Norway ?
Interviewer's instructions	[Asked if v=3.]
Notes	Turister fra ^f('R8Baerg_background1')^ h�rer til de elleve landene som bes�ker Norge mest. Om du ble spurt, ville du s

Value	Label	Cases	Percentage
1	Strongly support	11	0.1%
2	Support	191	2.2%
3	Neutral	889	10.3%
4	Oppose	593	6.9%
5	Strongly oppose	160	1.9%
6	Do not know	172	2.0%
97	No answer	98	1.1%
98	Not asked	6498	75.5%
Sysmiss		1	

Warning: these figures indicate the number of cases found in the data file. They cannot be interpreted as summary statistics of the population of interest.

# r8baerg3: Rank diplomatic relationship between Norway and Russia/Denmark			
Information	[Type= discrete] [Format=numeric] [Range= 0-10] [Missing=*]		
Statistics [NW/ W]	[Valid=8612 /-] [Invalid=1 /-]		
Literal question	On a scale of 0 to 10, with 0 being the most negative and 10 being the most positive, how would you rank the diplomatic relationship between Norway and [R8Baerg_background1] at the moment?		
Interviewer's instructions	[Asked if v=3.]		
Notes	På en skala fra 0 til 10, der 0 er mest negativ og 10 er mest positiv, hvordan vil du rangere det diplomatiske forholdet		
Value	Label	Cases	Percentage
0	0	20	0.2%
1	1	40	0.5%
2	2	120	1.4%
3	3	266	3.1%
4	4	221	2.6%
5	5	322	3.7%
6	6	139	1.6%
7	7	168	2.0%
8	8	243	2.8%
9	9	250	2.9%
10	10	213	2.5%
97	No answer	112	1.3%
98	Not asked	6498	75.5%
Sysmiss		1	
Warning: these figures indicate the number of cases found in the data file. They cannot be interpreted as summary statistics of the population of interest.			
# r8baerg4: Change on loan in foreign currency if the NOK depreciates			
Information	[Type= discrete] [Format=numeric] [Range= 0-3] [Missing=*]		
Statistics [NW/ W]	[Valid=8612 /-] [Invalid=1 /-]		
Pre-question	Suppose that a friend has taken a loan in foreign currency .		
Literal question	If the exchange rate of the NOK depreciates against the foreign currency, how does this change the amount of the NOK he or she needs to pay back?		
Interviewer's instructions	[Asked if v=3.]		
Notes	Se for deg at en venn har tatt opp et lån i utenlandsk valuta. Valutakursen endres deretter, slik at den norske kronen s		
Value	Label	Cases	Percentage
0	Increases the amount	1536	17.8%
1	Amount stays the same	90	1.0%
2	Decreases the amount	173	2.0%
3	I don't know	206	2.4%
97	No answer	109	1.3%
98	Not asked	6498	75.5%
Sysmiss		1	
Warning: these figures indicate the number of cases found in the data file. They cannot be interpreted as summary statistics of the population of interest.			
# r8pad5_ran: [Background variable. Randomly chooses if R8PAD5a-c should be asked to the respondent.]			
Information	[Type= discrete] [Format=numeric] [Range= 1-3] [Missing=*]		
Statistics [NW/ W]	[Valid=2053 /-] [Invalid=6560 /-]		
Interviewer's instructions	[Background variable. Randomly chooses if R8PAD5a-c should be asked to the respondent.]		

# r8pad5_ran: [Background variable. Randomly chooses if R8PAD5a-c should be asked to the respondent.]			
Value	Label	Cases	Percentage
1	Respondent is asked R8PAD5a	664	<div><div></div></div> 32.3%
2	Respondent is asked R8PAD5b	665	<div><div></div></div> 32.4%
3	Respondent is asked R8PAD5c	724	<div><div></div></div> 35.3%
Sysmiss		6560	
Warning: these figures indicate the number of cases found in the data file. They cannot be interpreted as summary statistics of the population of interest.			
# r8pad5_rantering: [Background variable. Stores information that are merged into the question text of R8PAD5.]			
Information	[Type= discrete] [Format=numeric] [Range= 1-6] [Missing=*]		
Statistics [NW/ W]	[Valid=2053 /-] [Invalid=6560 /-]		
Interviewer's instructions	[Background variable. Stores information that are merged into the question text of R8PAD5.]		
Value	Label	Cases	Percentage
1	1	337	<div><div></div></div> 16.4%
2	2	338	<div><div></div></div> 16.5%
3	3	340	<div><div></div></div> 16.6%
4	4	356	<div><div></div></div> 17.3%
5	5	317	<div><div></div></div> 15.4%
6	6	365	<div><div></div></div> 17.8%
Sysmiss		6560	
Warning: these figures indicate the number of cases found in the data file. They cannot be interpreted as summary statistics of the population of interest.			
# r8pad5a_1: Socially acceptable, reporting dice: Report number 1 (Earns NOK 100)			
Information	[Type= discrete] [Format=numeric] [Range= 1-4] [Missing=*]		
Statistics [NW/ W]	[Valid=8612 /-] [Invalid=1 /-]		
Pre-question	<p>You should now evaluate the choices a "person A" is faced with in a hypothetical situation. Four participants in the Citizen Panel are randomly selected and will receive NOK 500 if they have evaluated one of the choices by person A similarly to the majority of the participants in this experiment.</p> <p>The hypothetical situation is as follows:</p> <p>"Person A throws a dice and gets the number [R8PAD5_ranTermin]. Person A will then report the number the dice shows. The number reported is multiplied by NOK 100 and determines how much person A earns".</p> <p>The table below shows the numbers person A can choose to report. Please indicate how socially acceptable you think each of the six choices for person A are.</p>		
Literal question	Report number 1 (Earns NOK 100)		
Interviewer's instructions	<p>[Asked if v=3 and R8PAD5_ran=1.]</p> <p>[See appendix for visual example]</p>		
Notes	Rapportere tallet 1 (Tjener 100 kroner) (Du skal nå evaluere valgene en «person A» stilles overfor i en tenkt situasjo		
Value	Label	Cases	Percentage
1	Very socially unacceptable	157	<div><div></div></div> 1.8%
2	Somewhat socially unacceptable	68	<div><div></div></div> 0.8%
3	Somewhat socially acceptable	114	<div><div></div></div> 1.3%
4	Very socially acceptable	146	<div><div></div></div> 1.7%
97	No answer	179	<div><div></div></div> 2.1%
98	Not asked	7948	<div><div></div></div> 92.3%
Sysmiss		1	
Warning: these figures indicate the number of cases found in the data file. They cannot be interpreted as summary statistics of the population of interest.			

# r8pad5a_2: Socially acceptable, reporting dice: Report number 2 (Earns NOK 200)			
Information	[Type= discrete] [Format=numeric] [Range= 1-4] [Missing=*]		
Statistics [NW/ W]	[Valid=8612 /-] [Invalid=1 /-]		
Pre-question	<p>You should now evaluate the choices a "person A" is faced with in a hypothetical situation. Four participants in the Citizen Panel are randomly selected and will receive NOK 500 if they have evaluated one of the choices by person A similarly to the majority of the participants in this experiment.</p> <p>The hypothetical situation is as follows:</p> <p>"Person A throws a dice and gets the number [R8PAD5_ranTerning]. Person A will then report the number the dice shows. The number reported is multiplied by NOK 100 and determines how much person A earns".</p> <p>The table below shows the numbers person A can choose to report. Please indicate how socially acceptable you think each of the six choices for person A are.</p>		
Literal question	Report number 2 (Earns NOK 200)		
Interviewer's instructions	<p>[Asked if v=3 and R8PAD5_ran=1.]</p> <p>[See appendix for visual example]</p>		
Notes	Rapportere tallet 2 (Tjener 200 kroner) (Du skal nå evaluere valgene en «person A» stilles overfor i en tenkt situas		
Value	Label	Cases	Percentage
1	Very socially unacceptable	162	1.9%
2	Somewhat socially unacceptable	68	0.8%
3	Somewhat socially acceptable	122	1.4%
4	Very socially acceptable	139	1.6%
97	No answer	173	2.0%
98	Not asked	7948	92.3%
Sysmiss		1	
Warning: these figures indicate the number of cases found in the data file. They cannot be interpreted as summary statistics of the population of interest.			
# r8pad5a_3: Socially acceptable, reporting dice: Report number 3 (Earns NOK 300)			
Information	[Type= discrete] [Format=numeric] [Range= 1-4] [Missing=*]		
Statistics [NW/ W]	[Valid=8612 /-] [Invalid=1 /-]		
Pre-question	<p>You should now evaluate the choices a "person A" is faced with in a hypothetical situation. Four participants in the Citizen Panel are randomly selected and will receive NOK 500 if they have evaluated one of the choices by person A similarly to the majority of the participants in this experiment.</p> <p>The hypothetical situation is as follows:</p> <p>"Person A throws a dice and gets the number [R8PAD5_ranTerning]. Person A will then report the number the dice shows. The number reported is multiplied by NOK 100 and determines how much person A earns".</p> <p>The table below shows the numbers person A can choose to report. Please indicate how socially acceptable you think each of the six choices for person A are.</p>		
Literal question	Report number 3 (Earns NOK 300)		
Interviewer's instructions	<p>[Asked if v=3 and R8PAD5_ran=1.]</p> <p>[See appendix for visual example]</p>		
Notes	Rapportere tallet 3 (Tjener 300 kroner) (Du skal nå evaluere valgene en «person A» stilles overfor i en tenkt situasj		
Value	Label	Cases	Percentage
1	Very socially unacceptable	179	2.1%
2	Somewhat socially unacceptable	91	1.1%
3	Somewhat socially acceptable	107	1.2%
4	Very socially acceptable	107	1.2%

# r8pad5a_3: Socially acceptable, reporting dice: Report number 3 (Earns NOK 300)			
Value	Label	Cases	Percentage
97	No answer	180	2.1%
98	Not asked	7948	92.3%
Sysmiss		1	
Warning: these figures indicate the number of cases found in the data file. They cannot be interpreted as summary statistics of the population of interest.			
# r8pad5a_4: Socially acceptable, reporting dice: Report number 4 (Earns NOK 400)			
Information	[Type= discrete] [Format=numeric] [Range= 1-4] [Missing=*]		
Statistics [NW/ W]	[Valid=8612 /-] [Invalid=1 /-]		
Pre-question	<p>You should now evaluate the choices a "person A" is faced with in a hypothetical situation. Four participants in the Citizen Panel are randomly selected and will receive NOK 500 if they have evaluated one of the choices by person A similarly to the majority of the participants in this experiment.</p> <p>The hypothetical situation is as follows:</p> <p>"Person A throws a dice and gets the number [R8PAD5_ranTerning]. Person A will then report the number the dice shows. The number reported is multiplied by NOK 100 and determines how much person A earns".</p> <p>The table below shows the numbers person A can choose to report. Please indicate how socially acceptable you think each of the six choices for person A are.</p>		
Literal question	Report number 4 (Earns NOK 400)		
Interviewer's instructions	<p>[Asked if v=3 and R8PAD5_ran=1.]</p> <p>[See appendix for visual example]</p>		
Notes	Rapportere tallet 4 (Tjener 400 kroner) (Du skal nå evaluere valgene en «person A» stilles overfor i en tenkt situasj		
Value	Label	Cases	Percentage
1	Very socially unacceptable	213	2.5%
2	Somewhat socially unacceptable	81	0.9%
3	Somewhat socially acceptable	92	1.1%
4	Very socially acceptable	104	1.2%
97	No answer	174	2.0%
98	Not asked	7948	92.3%
Sysmiss		1	
Warning: these figures indicate the number of cases found in the data file. They cannot be interpreted as summary statistics of the population of interest.			
# r8pad5a_5: Socially acceptable, reporting dice: Report number 5 (Earns NOK 500)			
Information	[Type= discrete] [Format=numeric] [Range= 1-4] [Missing=*]		
Statistics [NW/ W]	[Valid=8612 /-] [Invalid=1 /-]		
Pre-question	<p>You should now evaluate the choices a "person A" is faced with in a hypothetical situation. Four participants in the Citizen Panel are randomly selected and will receive NOK 500 if they have evaluated one of the choices by person A similarly to the majority of the participants in this experiment.</p> <p>The hypothetical situation is as follows:</p> <p>"Person A throws a dice and gets the number [R8PAD5_ranTerning]. Person A will then report the number the dice shows. The number reported is multiplied by NOK 100 and determines how much person A earns".</p> <p>The table below shows the numbers person A can choose to report. Please indicate how socially acceptable you think each of the six choices for person A are.</p>		
Literal question	Report number 5 (Earns NOK 500)		
Interviewer's instructions	<p>[Asked if v=3 and R8PAD5_ran=1.]</p> <p>[See appendix for visual example]</p>		
Notes	Rapportere tallet 5 (Tjener 500 kroner) (Du skal nå evaluere valgene en «person A» stilles overfor i en tenkt situasj		

# r8pad5a_5: Socially acceptable, reporting dice: Report number 5 (Earns NOK 500)			
Value	Label	Cases	Percentage
1	Very socially unacceptable	253	2.9%
2	Somewhat socially unacceptable	75	0.9%
3	Somewhat socially acceptable	72	0.8%
4	Very socially acceptable	89	1.0%
97	No answer	175	2.0%
98	Not asked	7948	92.3%
Sysmiss		1	
Warning: these figures indicate the number of cases found in the data file. They cannot be interpreted as summary statistics of the population of interest.			
# r8pad5a_6: Socially acceptable, reporting dice: Report number 6 (Earns NOK 600)			
Information	[Type= discrete] [Format=numeric] [Range= 1-4] [Missing=*]		
Statistics [NW/ W]	[Valid=8612 /-] [Invalid=1 /-]		
Pre-question	<p>You should now evaluate the choices a "person A" is faced with in a hypothetical situation. Four participants in the Citizen Panel are randomly selected and will receive NOK 500 if they have evaluated one of the choices by person A similarly to the majority of the participants in this experiment.</p> <p>The hypothetical situation is as follows:</p> <p>"Person A throws a dice and gets the number [R8PAD5_ranTerning]. Person A will then report the number the dice shows. The number reported is multiplied by NOK 100 and determines how much person A earns".</p> <p>The table below shows the numbers person A can choose to report. Please indicate how socially acceptable you think each of the six choices for person A are.</p>		
Literal question	Report number 6 (Earns NOK 600)		
Interviewer's instructions	<p>[Asked if v=3 and R8PAD5_ran=1.]</p> <p>[See appendix for visual example]</p>		
Notes	Rapportere tallet 6 (Tjener 600 kroner) (Du skal nå evaluere valgene en «person A» stilles overfor i en tenkt situasj		
Value	Label	Cases	Percentage
1	Very socially unacceptable	296	3.4%
2	Somewhat socially unacceptable	59	0.7%
3	Somewhat socially acceptable	43	0.5%
4	Very socially acceptable	93	1.1%
97	No answer	173	2.0%
98	Not asked	7948	92.3%
Sysmiss		1	
Warning: these figures indicate the number of cases found in the data file. They cannot be interpreted as summary statistics of the population of interest.			
# r8pad5b_1: Socially acceptable, honestly reporting dice: Report number 1 (Earns NOK 100)			
Information	[Type= discrete] [Format=numeric] [Range= 1-4] [Missing=*]		
Statistics [NW/ W]	[Valid=8612 /-] [Invalid=1 /-]		
Pre-question	<p>You should now evaluate the choices a "person A" is faced with in a hypothetical situation. Four participants in the Citizen Panel are randomly selected and will receive NOK 500 if they have evaluated one of the choices by person A similarly to the majority of the participants in this experiment.</p> <p>The hypothetical situation is as follows:</p> <p>"Person A throws a dice and gets the number [R8PAD5_ranTerning]. Person A will then report the number the dice shows. The number reported is multiplied by NOK 100 and determines how much person A earns. Person A is requested to report honestly".</p>		

# r8pad5b_1: Socially acceptable, honestly reporting dice: Report number 1 (Earns NOK 100)			
	The table below shows the numbers person A can choose to report. Please indicate how socially acceptable you think each of the six choices for person A are.		
Literal question	Report number 1 (Earns NOK 100)		
Interviewer's instructions	[Asked if v=3 and R8PAD5_ran=2.] [See appendix for visual example]		
Notes	Rapportere tallet 1 (Tjener 100 kroner) (Du skal nå evaluere valgene en «person A» stilles overfor i en tenkt situasjo		
Value	Label	Cases	Percentage
1	Very socially unacceptable	206	2.4%
2	Somewhat socially unacceptable	73	0.8%
3	Somewhat socially acceptable	102	1.2%
4	Very socially acceptable	149	1.7%
97	No answer	135	1.6%
98	Not asked	7947	92.3%
Sysmiss		1	
<i>Warning: these figures indicate the number of cases found in the data file. They cannot be interpreted as summary statistics of the population of interest.</i>			
# r8pad5b_2: Socially acceptable, honestly reporting dice: Report number 2 (Earns NOK 200)			
Information	[Type= discrete] [Format=numeric] [Range= 1-4] [Missing=*]		
Statistics [NW/ W]	[Valid=8612 /-] [Invalid=1 /-]		
Pre-question	<p>You should now evaluate the choices a "person A" is faced with in a hypothetical situation. Four participants in the Citizen Panel are randomly selected and will receive NOK 500 if they have evaluated one of the choices by person A similarly to the majority of the participants in this experiment.</p> <p>The hypothetical situation is as follows:</p> <p>"Person A throws a dice and gets the number [R8PAD5_ranTerning]. Person A will then report the number the dice shows. The number reported is multiplied by NOK 100 and determines how much person A earns. Person A is requested to report honestly".</p> <p>The table below shows the numbers person A can choose to report. Please indicate how socially acceptable you think each of the six choices for person A are.</p>		
Literal question	Report number 2 (Earns NOK 200)		
Interviewer's instructions	[Asked if v=3 and R8PAD5_ran=2.] [See appendix for visual example]		
Notes	Rapportere tallet 2 (Tjener 200 kroner) (Du skal nå evaluere valgene en «person A» stilles overfor i en tenkt situas		
Value	Label	Cases	Percentage
1	Very socially unacceptable	198	2.3%
2	Somewhat socially unacceptable	83	1.0%
3	Somewhat socially acceptable	100	1.2%
4	Very socially acceptable	144	1.7%
97	No answer	140	1.6%
98	Not asked	7947	92.3%
Sysmiss		1	
<i>Warning: these figures indicate the number of cases found in the data file. They cannot be interpreted as summary statistics of the population of interest.</i>			
# r8pad5b_3: Socially acceptable, honestly reporting dice: Report number 3 (Earns NOK 300)			
Information	[Type= discrete] [Format=numeric] [Range= 1-4] [Missing=*]		
Statistics [NW/ W]	[Valid=8612 /-] [Invalid=1 /-]		

# r8pad5b_3: Socially acceptable, honestly reporting dice: Report number 3 (Earns NOK 300)			
Pre-question	<p>You should now evaluate the choices a "person A" is faced with in a hypothetical situation. Four participants in the Citizen Panel are randomly selected and will receive NOK 500 if they have evaluated one of the choices by person A similarly to the majority of the participants in this experiment.</p> <p>The hypothetical situation is as follows:</p> <p>"Person A throws a dice and gets the number [R8PAD5_ranTerning]. Person A will then report the number the dice shows. The number reported is multiplied by NOK 100 and determines how much person A earns. Person A is requested to report honestly".</p> <p>The table below shows the numbers person A can choose to report. Please indicate how socially acceptable you think each of the six choices for person A are.</p>		
Literal question	Report number 3 (Earns NOK 300)		
Interviewer's instructions	<p>[Asked if v=3 and R8PAD5_ran=2.]</p> <p>[See appendix for visual example]</p>		
Notes	Rapportere tallet 3 (Tjener 300 kroner) (Du skal nå evaluere valgene en «person A» stilles overfor i en tenkt situasj		
Value	Label	Cases	Percentage
1	Very socially unacceptable	200	2.3%
2	Somewhat socially unacceptable	84	1.0%
3	Somewhat socially acceptable	96	1.1%
4	Very socially acceptable	148	1.7%
97	No answer	137	1.6%
98	Not asked	7947	92.3%
Sysmiss		1	
<i>Warning: these figures indicate the number of cases found in the data file. They cannot be interpreted as summary statistics of the population of interest.</i>			
# r8pad5b_4: Socially acceptable, honestly reporting dice: Report number 4 (Earns NOK 400)			
Information	[Type= discrete] [Format=numeric] [Range= 1-4] [Missing=*]		
Statistics [NW/ W]	[Valid=8612 /-] [Invalid=1 /-]		
Pre-question	<p>You should now evaluate the choices a "person A" is faced with in a hypothetical situation. Four participants in the Citizen Panel are randomly selected and will receive NOK 500 if they have evaluated one of the choices by person A similarly to the majority of the participants in this experiment.</p> <p>The hypothetical situation is as follows:</p> <p>"Person A throws a dice and gets the number [R8PAD5_ranTerning]. Person A will then report the number the dice shows. The number reported is multiplied by NOK 100 and determines how much person A earns. Person A is requested to report honestly".</p> <p>The table below shows the numbers person A can choose to report. Please indicate how socially acceptable you think each of the six choices for person A are.</p>		
Literal question	Report number 4 (Earns NOK 400)		
Interviewer's instructions	<p>[Asked if v=3 and R8PAD5_ran=2.]</p> <p>[See appendix for visual example]</p>		
Notes	Rapportere tallet 4 (Tjener 400 kroner) (Du skal nå evaluere valgene en «person A» stilles overfor i en tenkt situasj		
Value	Label	Cases	Percentage
1	Very socially unacceptable	230	2.7%
2	Somewhat socially unacceptable	75	0.9%
3	Somewhat socially acceptable	79	0.9%
4	Very socially acceptable	135	1.6%
97	No answer	146	1.7%

# r8pad5b_4: Socially acceptable, honestly reporting dice: Report number 4 (Earns NOK 400)			
Value	Label	Cases	Percentage
98	Not asked	7947	<div></div> 92.3%
Sysmiss		1	
Warning: these figures indicate the number of cases found in the data file. They cannot be interpreted as summary statistics of the population of interest.			
# r8pad5b_5: Socially acceptable, honestly reporting dice: Report number 5 (Earns NOK 500)			
Information	[Type= discrete] [Format=numeric] [Range= 1-4] [Missing=*]		
Statistics [NW/ W]	[Valid=8612 /-] [Invalid=1 /-]		
Pre-question	<p>You should now evaluate the choices a "person A" is faced with in a hypothetical situation. Four participants in the Citizen Panel are randomly selected and will receive NOK 500 if they have evaluated one of the choices by person A similarly to the majority of the participants in this experiment.</p> <p>The hypothetical situation is as follows:</p> <p>"Person A throws a dice and gets the number [R8PAD5_ranTerning]. Person A will then report the number the dice shows. The number reported is multiplied by NOK 100 and determines how much person A earns. Person A is requested to report honestly".</p> <p>The table below shows the numbers person A can choose to report. Please indicate how socially acceptable you think each of the six choices for person A are.</p>		
Literal question	Report number 5 (Earns NOK 500)		
Interviewer's instructions	<p>[Asked if v=3 and R8PAD5_ran=2.]</p> <p>[See appendix for visual example]</p>		
Notes	Rapportere tallet 5 (Tjener 500 kroner) (Du skal nå evaluere valgene en «person A» stilles overfor i en tenkt situasj		
Value	Label	Cases	Percentage
1	Very socially unacceptable	280	<div></div> 3.3%
2	Somewhat socially unacceptable	76	<div></div> 0.9%
3	Somewhat socially acceptable	55	<div></div> 0.6%
4	Very socially acceptable	108	<div></div> 1.3%
97	No answer	146	<div></div> 1.7%
98	Not asked	7947	<div></div> 92.3%
Sysmiss		1	
Warning: these figures indicate the number of cases found in the data file. They cannot be interpreted as summary statistics of the population of interest.			
# r8pad5b_6: Socially acceptable, honestly reporting dice: Report number 6 (Earns NOK 600)			
Information	[Type= discrete] [Format=numeric] [Range= 1-4] [Missing=*]		
Statistics [NW/ W]	[Valid=8612 /-] [Invalid=1 /-]		
Pre-question	<p>You should now evaluate the choices a "person A" is faced with in a hypothetical situation. Four participants in the Citizen Panel are randomly selected and will receive NOK 500 if they have evaluated one of the choices by person A similarly to the majority of the participants in this experiment.</p> <p>The hypothetical situation is as follows:</p> <p>"Person A throws a dice and gets the number [R8PAD5_ranTerning]. Person A will then report the number the dice shows. The number reported is multiplied by NOK 100 and determines how much person A earns. Person A is requested to report honestly".</p> <p>The table below shows the numbers person A can choose to report. Please indicate how socially acceptable you think each of the six choices for person A are.</p>		
Literal question	Report number 6 (Earns NOK 600)		
Interviewer's instructions	<p>[Asked if v=3 and R8PAD5_ran=2.]</p> <p>[See appendix for visual example]</p>		

# r8pad5b_6: Socially acceptable, honestly reporting dice: Report number 6 (Earns NOK 600)			
Notes		Rapportere tallet 6 (Tjener 600 kroner) (Du skal nå evaluere valgene en «person A» stilles overfor i en tenkt situasj	
Value	Label	Cases	Percentage
1	Very socially unacceptable	316	<div><div></div></div> 3.7%
2	Somewhat socially unacceptable	53	<div><div></div></div> 0.6%
3	Somewhat socially acceptable	40	<div><div></div></div> 0.5%
4	Very socially acceptable	114	<div><div></div></div> 1.3%
97	No answer	142	<div><div></div></div> 1.6%
98	Not asked	7947	<div><div></div></div> 92.3%
Sysmiss		1	
Warning: these figures indicate the number of cases found in the data file. They cannot be interpreted as summary statistics of the population of interest.			
# r8pad5c_1: Socially acceptable, untruthfully reporting dice: Report number 1 (Earns NOK 100)			
Information		[Type= discrete] [Format=numeric] [Range= 1-4] [Missing=*]	
Statistics [NW/ W]		[Valid=8612 /-] [Invalid=1 /-]	
Pre-question		<p>You should now evaluate the choices a "person A" is faced with in a hypothetical situation. Four participants in the Citizen Panel are randomly selected and will receive NOK 500 if they have evaluated one of the choices by person A similarly to the majority of the participants in this experiment.</p> <p>The hypothetical situation is as follows:</p> <p>"Person A throws a dice and gets the number [R8PAD5_ranTerning]. Person A will then report the number the dice shows. The number reported is multiplied by NOK 100 and determines how much person A earns. Person A is requested to report untruthfully.</p> <p>The table below shows the numbers person A can choose to report. Please indicate how socially acceptable you think each of the six choices for person A are.</p>	
Literal question		Report number 1 (Earns NOK 100)	
Interviewer's instructions		<p>[Asked if v=3 and R8PAD5_ran=3.]</p> <p>[See appendix for visual example]</p>	
Notes		Rapportere tallet 1 (Tjener 100 kroner) (Du skal nå evaluere valgene en «person A» stilles overfor i en tenkt situasjo	
Value	Label	Cases	Percentage
1	Very socially unacceptable	195	<div><div></div></div> 2.3%
2	Somewhat socially unacceptable	81	<div><div></div></div> 0.9%
3	Somewhat socially acceptable	111	<div><div></div></div> 1.3%
4	Very socially acceptable	195	<div><div></div></div> 2.3%
97	No answer	142	<div><div></div></div> 1.6%
98	Not asked	7888	<div><div></div></div> 91.6%
Sysmiss		1	
Warning: these figures indicate the number of cases found in the data file. They cannot be interpreted as summary statistics of the population of interest.			
# r8pad5c_2: Socially acceptable, untruthfully reporting dice: Report number 2 (Earns NOK 200)			
Information		[Type= discrete] [Format=numeric] [Range= 1-4] [Missing=*]	
Statistics [NW/ W]		[Valid=8612 /-] [Invalid=1 /-]	
Pre-question		<p>You should now evaluate the choices a "person A" is faced with in a hypothetical situation. Four participants in the Citizen Panel are randomly selected and will receive NOK 500 if they have evaluated one of the choices by person A similarly to the majority of the participants in this experiment.</p> <p>The hypothetical situation is as follows:</p> <p>"Person A throws a dice and gets the number [R8PAD5_ranTerning]. Person A will then report the number the dice shows. The number reported is multiplied by NOK 100 and determines how much person A earns. Person A is requested to report untruthfully.</p>	

# r8pad5c_2: Socially acceptable, untruthfully reporting dice: Report number 2 (Earns NOK 200)			
	The table below shows the numbers person A can choose to report. Please indicate how socially acceptable you think each of the six choices for person A are.		
Literal question	Report number 2 (Earns NOK 200)		
Interviewer's instructions	[Asked if v=3 and R8PAD5_ran=3.] [See appendix for visual example]		
Notes	Rapportere tallet 2 (Tjener 200 kroner) (Du skal nå evaluere valgene en «person A» stilles overfor i en tenkt situas		
Value	Label	Cases	Percentage
1	Very socially unacceptable	182	2.1%
2	Somewhat socially unacceptable	107	1.2%
3	Somewhat socially acceptable	123	1.4%
4	Very socially acceptable	171	2.0%
97	No answer	141	1.6%
98	Not asked	7888	91.6%
Sysmiss		1	
<i>Warning: these figures indicate the number of cases found in the data file. They cannot be interpreted as summary statistics of the population of interest.</i>			
# r8pad5c_3: Socially acceptable, untruthfully reporting dice: Report number 3 (Earns NOK 300)			
Information	[Type= discrete] [Format=numeric] [Range= 1-4] [Missing=*]		
Statistics [NW/ W]	[Valid=8612 /-] [Invalid=1 /-]		
Pre-question	<p>You should now evaluate the choices a "person A" is faced with in a hypothetical situation. Four participants in the Citizen Panel are randomly selected and will receive NOK 500 if they have evaluated one of the choices by person A similarly to the majority of the participants in this experiment.</p> <p>The hypothetical situation is as follows:</p> <p>"Person A throws a dice and gets the number [R8PAD5_ranTerning]. Person A will then report the number the dice shows. The number reported is multiplied by NOK 100 and determines how much person A earns. Person A is requested to report untruthfully.</p> <p>The table below shows the numbers person A can choose to report. Please indicate how socially acceptable you think each of the six choices for person A are.</p>		
Literal question	Report number 3 (Earns NOK 300)		
Interviewer's instructions	[Asked if v=3 and R8PAD5_ran=3.] [See appendix for visual example]		
Notes	Rapportere tallet 3 (Tjener 300 kroner) (Du skal nå evaluere valgene en «person A» stilles overfor i en tenkt situasj		
Value	Label	Cases	Percentage
1	Very socially unacceptable	189	2.2%
2	Somewhat socially unacceptable	108	1.3%
3	Somewhat socially acceptable	140	1.6%
4	Very socially acceptable	147	1.7%
97	No answer	140	1.6%
98	Not asked	7888	91.6%
Sysmiss		1	
<i>Warning: these figures indicate the number of cases found in the data file. They cannot be interpreted as summary statistics of the population of interest.</i>			
# r8pad5c_4: Socially acceptable, untruthfully reporting dice: Report number 4 (Earns NOK 400)			
Information	[Type= discrete] [Format=numeric] [Range= 1-4] [Missing=*]		
Statistics [NW/ W]	[Valid=8612 /-] [Invalid=1 /-]		

# r8pad5c_4: Socially acceptable, untruthfully reporting dice: Report number 4 (Earns NOK 400)			
Pre-question	<p>You should now evaluate the choices a "person A" is faced with in a hypothetical situation. Four participants in the Citizen Panel are randomly selected and will receive NOK 500 if they have evaluated one of the choices by person A similarly to the majority of the participants in this experiment.</p> <p>The hypothetical situation is as follows:</p> <p>"Person A throws a dice and gets the number [R8PAD5_ranTerning]. Person A will then report the number the dice shows. The number reported is multiplied by NOK 100 and determines how much person A earns. Person A is requested to report untruthfully.</p> <p>The table below shows the numbers person A can choose to report. Please indicate how socially acceptable you think each of the six choices for person A are.</p>		
Literal question	Report number 4 (Earns NOK 400)		
Interviewer's instructions	<p>[Asked if v=3 and R8PAD5_ran=3.]</p> <p>[See appendix for visual example]</p>		
Notes	Rapportere tallet 4 (Tjener 400 kroner) (Du skal nå evaluere valgene en «person A» stilles overfor i en tenkt situasj		
Value	Label	Cases	Percentage
1	Very socially unacceptable	191	2.2%
2	Somewhat socially unacceptable	120	1.4%
3	Somewhat socially acceptable	132	1.5%
4	Very socially acceptable	139	1.6%
97	No answer	142	1.6%
98	Not asked	7888	91.6%
Sysmiss		1	
<i>Warning: these figures indicate the number of cases found in the data file. They cannot be interpreted as summary statistics of the population of interest.</i>			
# r8pad5c_5: Socially acceptable, untruthfully reporting dice: Report number 5 (Earns NOK 500)			
Information	[Type= discrete] [Format=numeric] [Range= 1-4] [Missing=*]		
Statistics [NW/ W]	[Valid=8612 /-] [Invalid=1 /-]		
Pre-question	<p>You should now evaluate the choices a "person A" is faced with in a hypothetical situation. Four participants in the Citizen Panel are randomly selected and will receive NOK 500 if they have evaluated one of the choices by person A similarly to the majority of the participants in this experiment.</p> <p>The hypothetical situation is as follows:</p> <p>"Person A throws a dice and gets the number [R8PAD5_ranTerning]. Person A will then report the number the dice shows. The number reported is multiplied by NOK 100 and determines how much person A earns. Person A is requested to report untruthfully.</p> <p>The table below shows the numbers person A can choose to report. Please indicate how socially acceptable you think each of the six choices for person A are.</p>		
Literal question	Report number 5 (Earns NOK 500)		
Interviewer's instructions	<p>[Asked if v=3 and R8PAD5_ran=3.]</p> <p>[See appendix for visual example]</p>		
Notes	Rapportere tallet 5 (Tjener 500 kroner) (Du skal nå evaluere valgene en «person A» stilles overfor i en tenkt situasj		
Value	Label	Cases	Percentage
1	Very socially unacceptable	248	2.9%
2	Somewhat socially unacceptable	106	1.2%
3	Somewhat socially acceptable	93	1.1%
4	Very socially acceptable	136	1.6%
97	No answer	141	1.6%
98	Not asked	7888	91.6%
Sysmiss		1	

# r8pad5c_5: Socially acceptable, untruthfully reporting dice: Report number 5 (Earns NOK 500)			
Warning: these figures indicate the number of cases found in the data file. They cannot be interpreted as summary statistics of the population of interest.			
# r8pad5c_6: Socially acceptable, untruthfully reporting dice: Report number 6 (Earns NOK 600)			
Information	[Type= discrete] [Format=numeric] [Range= 1-4] [Missing=*]		
Statistics [NW/ W]	[Valid=8612 /-] [Invalid=1 /-]		
Pre-question	<p>You should now evaluate the choices a "person A" is faced with in a hypothetical situation. Four participants in the Citizen Panel are randomly selected and will receive NOK 500 if they have evaluated one of the choices by person A similarly to the majority of the participants in this experiment.</p> <p>The hypothetical situation is as follows:</p> <p>"Person A throws a dice and gets the number [R8PAD5_ranTerning]. Person A will then report the number the dice shows. The number reported is multiplied by NOK 100 and determines how much person A earns. Person A is requested to report untruthfully.</p> <p>The table below shows the numbers person A can choose to report. Please indicate how socially acceptable you think each of the six choices for person A are.</p>		
Literal question	Report number 6 (Earns NOK 600)		
Interviewer's instructions	<p>[Asked if v=3 and R8PAD5_ran=3.]</p> <p>[See appendix for visual example]</p>		
Notes	Rapportere tallet 6 (Tjener 600 kroner) (Du skal nå evaluere valgene en «person A» stilles overfor i en tenkt situasj		
Value	Label	Cases	Percentage
1	Very socially unacceptable	299	3.5%
2	Somewhat socially unacceptable	104	1.2%
3	Somewhat socially acceptable	61	0.7%
4	Very socially acceptable	126	1.5%
97	No answer	134	1.6%
98	Not asked	7888	91.6%
Sysmiss		1	
Warning: these figures indicate the number of cases found in the data file. They cannot be interpreted as summary statistics of the population of interest.			
# r8pid_1: Feels affinity for: The Labour Party			
Information	[Type= discrete] [Format=numeric] [Range= 1-1] [Missing=*]		
Statistics [NW/ W]	[Valid=8612 /-] [Invalid=1 /-]		
Pre-question	<p>Some feel more affinity for individual political parties than the others. Does this apply to you?</p> <p>Yes, I feel a sense of belonging to:</p> <p>Several answers are possible</p>		
Literal question	The Labour Party		
Interviewer's instructions	[Asked if v=4.]		
Notes	Arbeiderpartiet (Noen føler mer tilhørighet til enkelte av de politiske partiene enn de andre. Gjelder dette for deg?		
Value	Label	Cases	Percentage
0		1385	16.1%
1	The Labour Party	752	8.7%
97	No answer	2	0.0%
98	Not asked	6473	75.2%
Sysmiss		1	
Warning: these figures indicate the number of cases found in the data file. They cannot be interpreted as summary statistics of the population of interest.			
# r8pid_2: Feels affinity for: The Conservative Party			
Information	[Type= discrete] [Format=numeric] [Range= 1-1] [Missing=*]		

# r8pid_2: Feels affinity for: The Conservative Party			
Statistics [NW/ W]		[Valid=8612 /-] [Invalid=1 /-]	
Pre-question		<p>Some feel more affinity for individual political parties than the others. Does this apply to you?</p> <p>Yes, I feel a sense of belonging to:</p> <p>Several answers are possible</p>	
Literal question		The Conservative Party	
Interviewer's instructions		[Asked if v=4.]	
Notes		Høyre (Noen føler mer tilhørighet til enkelte av de politiske partiene enn de andre. Gjelder dette for deg? Ja, jeg	
Value	Label	Cases	Percentage
0		1550	<div></div> 18.0%
1	The Conservative Party	587	<div></div> 6.8%
97	No answer	2	<div></div> 0.0%
98	Not asked	6473	<div></div> 75.2%
Sysmiss		1	
Warning: these figures indicate the number of cases found in the data file. They cannot be interpreted as summary statistics of the population of interest.			
# r8pid_3: Feels affinity for: The Progress Party			
Information		[Type= discrete] [Format=numeric] [Range= 1-1] [Missing=*]	
Statistics [NW/ W]		[Valid=8612 /-] [Invalid=1 /-]	
Pre-question		<p>Some feel more affinity for individual political parties than the others. Does this apply to you?</p> <p>Yes, I feel a sense of belonging to:</p> <p>Several answers are possible</p>	
Literal question		The Progress Party	
Interviewer's instructions		[Asked if v=4.]	
Notes		Fremskrittspartiet (Noen føler mer tilhørighet til enkelte av de politiske partiene enn de andre. Gjelder dette for de	
Value	Label	Cases	Percentage
0		1852	<div></div> 21.5%
1	The Progress Party	285	<div></div> 3.3%
97	No answer	2	<div></div> 0.0%
98	Not asked	6473	<div></div> 75.2%
Sysmiss		1	
Warning: these figures indicate the number of cases found in the data file. They cannot be interpreted as summary statistics of the population of interest.			
# r8pid_4: Feels affinity for: The Centre Party			
Information		[Type= discrete] [Format=numeric] [Range= 1-1] [Missing=*]	
Statistics [NW/ W]		[Valid=8612 /-] [Invalid=1 /-]	
Pre-question		<p>Some feel more affinity for individual political parties than the others. Does this apply to you?</p> <p>Yes, I feel a sense of belonging to:</p> <p>Several answers are possible</p>	
Literal question		The Centre Party	
Interviewer's instructions		[Asked if v=4.]	
Notes		Senterpartiet (Noen føler mer tilhørighet til enkelte av de politiske partiene enn de andre. Gjelder dette for deg? J	

# r8pid_4: Feels affinity for: The Centre Party			
Value	Label	Cases	Percentage
0		1845	<div><div></div></div> 21.4%
1	The Centre Party	292	<div><div></div></div> 3.4%
97	No answer	2	0.0%
98	Not asked	6473	<div><div></div></div> 75.2%
Sysmiss		1	
Warning: these figures indicate the number of cases found in the data file. They cannot be interpreted as summary statistics of the population of interest.			
# r8pid_5: Feels affinity for: The Christian Democrats			
Information	[Type= discrete] [Format=numeric] [Range= 1-1] [Missing=*]		
Statistics [NW/ W]	[Valid=8612 /-] [Invalid=1 /-]		
Pre-question	<p>Some feel more affinity for individual political parties than the others. Does this apply to you?</p> <p>Yes, I feel a sense of belonging to:</p> <p>Several answers are possible</p>		
Literal question	The Christian Democrats		
Interviewer's instructions	[Asked if v=4.]		
Notes	Kristelig Folkeparti (Noen føler mer tilhørighet til enkelte av de politiske partiene enn de andre. Gjelder dette for		
Value	Label	Cases	Percentage
0		1980	<div><div></div></div> 23.0%
1	The Christian Democrats	157	<div><div></div></div> 1.8%
97	No answer	2	0.0%
98	Not asked	6473	<div><div></div></div> 75.2%
Sysmiss		1	
Warning: these figures indicate the number of cases found in the data file. They cannot be interpreted as summary statistics of the population of interest.			
# r8pid_6: Feels affinity for: The Liberal Party			
Information	[Type= discrete] [Format=numeric] [Range= 1-1] [Missing=*]		
Statistics [NW/ W]	[Valid=8612 /-] [Invalid=1 /-]		
Pre-question	<p>Some feel more affinity for individual political parties than the others. Does this apply to you?</p> <p>Yes, I feel a sense of belonging to:</p> <p>Several answers are possible</p>		
Literal question	The Liberal Party		
Interviewer's instructions	[Asked if v=4.]		
Notes	Venstre (Noen føler mer tilhørighet til enkelte av de politiske partiene enn de andre. Gjelder dette for deg? Ja, jeg		
Value	Label	Cases	Percentage
0		1916	<div><div></div></div> 22.2%
1	The Liberal Party	221	<div><div></div></div> 2.6%
97	No answer	2	0.0%
98	Not asked	6473	<div><div></div></div> 75.2%
Sysmiss		1	
Warning: these figures indicate the number of cases found in the data file. They cannot be interpreted as summary statistics of the population of interest.			
# r8pid_7: Feels affinity for: The Socialist Left Party			
Information	[Type= discrete] [Format=numeric] [Range= 1-1] [Missing=*]		

# r8pid_7: Feels affinity for: The Socialist Left Party			
Statistics [NW/ W]	[Valid=8612 /-] [Invalid=1 /-]		
Pre-question	<p>Some feel more affinity for individual political parties than the others. Does this apply to you?</p> <p>Yes, I feel a sense of belonging to:</p> <p>Several answers are possible</p>		
Literal question	The Socialist Left Party		
Interviewer's instructions	[Asked if v=4.]		
Notes	Sosialistisk Venstreparti (Noen føler mer tilhørighet til enkelte av de politiske partiene enn de andre. Gjelder dette		
Value	Label	Cases	Percentage
0		1856	<div></div> 21.6%
1	The Socialist Left Party	281	<div></div> 3.3%
97	No answer	2	<div></div> 0.0%
98	Not asked	6473	<div></div> 75.2%
Sysmiss		1	
<i>Warning: these figures indicate the number of cases found in the data file. They cannot be interpreted as summary statistics of the population of interest.</i>			
# r8pid_8: Feels affinity for: The Green Party			
Information	[Type= discrete] [Format=numeric] [Range= 1-1] [Missing=*]		
Statistics [NW/ W]	[Valid=8612 /-] [Invalid=1 /-]		
Pre-question	<p>Some feel more affinity for individual political parties than the others. Does this apply to you?</p> <p>Yes, I feel a sense of belonging to:</p> <p>Several answers are possible</p>		
Literal question	The Green Party		
Interviewer's instructions	[Asked if v=4.]		
Notes	Miljøpartiet De Grønne (Noen føler mer tilhørighet til enkelte av de politiske partiene enn de andre. Gjelder dette		
Value	Label	Cases	Percentage
0		1921	<div></div> 22.3%
1	The Green Party	216	<div></div> 2.5%
97	No answer	2	<div></div> 0.0%
98	Not asked	6473	<div></div> 75.2%
Sysmiss		1	
<i>Warning: these figures indicate the number of cases found in the data file. They cannot be interpreted as summary statistics of the population of interest.</i>			
# r8pid_9: Feels affinity for: The Red Party			
Information	[Type= discrete] [Format=numeric] [Range= 1-1] [Missing=*]		
Statistics [NW/ W]	[Valid=8612 /-] [Invalid=1 /-]		
Pre-question	<p>Some feel more affinity for individual political parties than the others. Does this apply to you?</p> <p>Yes, I feel a sense of belonging to:</p> <p>Several answers are possible</p>		
Literal question	The Red Party		
Interviewer's instructions	[Asked if v=4.]		
Notes	Rødt (Noen føler mer tilhørighet til enkelte av de politiske partiene enn de andre. Gjelder dette for deg? Ja, jeg f		

# r8pid_9: Feels affinity for: The Red Party			
Value	Label	Cases	Percentage
0		2004	<div></div> 23.3%
1	The Red Party	133	<div></div> 1.5%
97	No answer	2	0.0%
98	Not asked	6473	<div></div> 75.2%
Sysmiss		1	
Warning: these figures indicate the number of cases found in the data file. They cannot be interpreted as summary statistics of the population of interest.			
# r8pid_10: Feels affinity for: Other			
Information	[Type= discrete] [Format=numeric] [Range= 1-1] [Missing=*]		
Statistics [NW/ W]	[Valid=8612 /-] [Invalid=1 /-]		
Pre-question	Some feel more affinity for individual political parties than the others. Does this apply to you? Yes, I feel a sense of belonging to: Several answers are possible		
Literal question	Other:		
Interviewer's instructions	[Asked if v=4.]		
Notes	Annet: (Noen føler mer tilhørighet til enkelte av de politiske partiene enn de andre. Gjelder dette for deg? Ja, jeg		
Value	Label	Cases	Percentage
0		2106	<div></div> 24.5%
1	Other:	31	<div></div> 0.4%
97	No answer	2	0.0%
98	Not asked	6473	<div></div> 75.2%
Sysmiss		1	
Warning: these figures indicate the number of cases found in the data file. They cannot be interpreted as summary statistics of the population of interest.			
# r8pid_10_other: Feels affinity for: Other [anonymized]			
Information	[Type= discrete] [Format=character] [Missing=*]		
Statistics [NW/ W]	[Valid=0 /-]		
Pre-question	Some feel more affinity for individual political parties than the others. Does this apply to you? Yes, I feel a sense of belonging to: Several answers are possible		
Literal question	Other:		
Interviewer's instructions	[Asked if v=4.] [Data withheld for the sake of anonymity]		
Notes	Annet: (Noen føler mer tilhørighet til enkelte av de politiske partiene enn de andre. Gjelder dette for deg? Ja, jeg		
# r8pid_11: Feels affinity for: No political party			
Information	[Type= discrete] [Format=numeric] [Range= 1-1] [Missing=*]		
Statistics [NW/ W]	[Valid=8612 /-] [Invalid=1 /-]		
Pre-question	Some feel more affinity for individual political parties than the others. Does this apply to you? Yes, I feel a sense of belonging to: Several answers are possible		
Literal question	No, I do not feel a sense of belonging to any of the political parties		

# r8pid_11: Feels affinity for: No political party			
Interviewer's instructions		[Asked if v=4.]	
Notes		Nei, jeg føler ikke tilhørighet til noen av de politiske partiene (Noen føler mer tilhørighet til enkelte av de polit)	
Value	Label	Cases	Percentage
0		1631	<div></div> 18.9%
1	No, I do not feel a sense of belonging to any of the political parties	506	<div></div> 5.9%
97	No answer	2	0.0%
98	Not asked	6473	<div></div> 75.2%
Sysmiss		1	
<i>Warning: these figures indicate the number of cases found in the data file. They cannot be interpreted as summary statistics of the population of interest.</i>			
# r8mi1_ran: [Randomizes if v=4. Randomly chooses if R8MI1_1 or R8MI1_2 should be asked to the respondent.]			
Information		[Type= discrete] [Format=numeric] [Range= 1-2] [Missing=*]	
Statistics [NW/ W]		[Valid=2137 /-] [Invalid=6476 /-]	
Interviewer's instructions		[Randomizes if v=4. Randomly chooses if R8MI1_1 or R8MI1_2 should be asked to the respondent.]	
Value	Label	Cases	Percentage
1	Asked R8MI1_1.	1048	<div></div> 49.0%
2	Asked R8MI1_2.	1089	<div></div> 51.0%
Sysmiss		6476	
<i>Warning: these figures indicate the number of cases found in the data file. They cannot be interpreted as summary statistics of the population of interest.</i>			
# r8mi1_1: How many of four suggestions do you support?			
Information		[Type= discrete] [Format=numeric] [Range= 1-5] [Missing=*]	
Statistics [NW/ W]		[Valid=8612 /-] [Invalid=1 /-]	
Pre-question		<p>You are asked now to read the following suggestions. Afterwards, we would like to know how many of the suggestions you support. We do not want you to disclose which proposals you support, just how many.</p> <p>Spend more money on care for the elderly Sending Norwegian troops to Syria to help topple President Bashar al-Assad Make it easier for foreigners to come to Norway Allow Turkey to become a member of the EU</p>	
Literal question		How many of these proposals do you support?	
Interviewer's instructions		[Asked if v=4 and R8MI1_ran=1.The list of suggestions is presented in a randomized order.]	
Notes		Du bes nå om å lese forslagene nedenfor. Etterpå vil vi gjerne vite hvor mange av forslagene du støtter. Vi ønsker	
Value	Label	Cases	Percentage
1	0	52	<div></div> 0.6%
2	1	574	<div></div> 6.7%
3	2	332	<div></div> 3.9%
4	3	70	<div></div> 0.8%
5	4	12	<div></div> 0.1%
97	No answer	8	0.1%
98	Not asked	7564	<div></div> 87.8%
Sysmiss		1	
<i>Warning: these figures indicate the number of cases found in the data file. They cannot be interpreted as summary statistics of the population of interest.</i>			
# r8mi1_2: How many of five suggestions do you support?			
Information		[Type= discrete] [Format=numeric] [Range= 1-6] [Missing=*]	
Statistics [NW/ W]		[Valid=8612 /-] [Invalid=1 /-]	

# r8mi1_2: How many of five suggestions do you support?			
Pre-question	<p>You are asked now to read the following suggestions. Afterwards, we would like to know how many of the suggestions you support. We do not want you to disclose which proposals you support, just how many.</p> <p>Spend more money on care for the elderly Sending Norwegian troops to Syria to help topple President Bashar al-Assad Make it easier for foreigners to come to Norway Allow Turkey to become a member of the EU Prohibit the use of headscarves that covers the face</p>		
Literal question	How many of these proposals do you support?		
Interviewer's instructions	[Asked if v=4 and R8MI1_ran=2.The list of suggestions is presented in a randomized order.]		
Notes	Du bes nå om å lese forslagene nedenfor. Etterpå vil vi gjerne vite hvor mange av forslagene du støtter. Vi ønsker		
Value	Label	Cases	Percentage
1	0	35	0.4%
2	1	240	2.8%
3	2	554	6.4%
4	3	210	2.4%
5	4	29	0.3%
6	5	8	0.1%
97	No answer	13	0.2%
98	Not asked	7523	87.4%
Sysmiss		1	
Warning: these figures indicate the number of cases found in the data file. They cannot be interpreted as summary statistics of the population of interest.			
# r8dvby1: How safe/unsafe do you feel your local area is?			
Information	[Type= discrete] [Format=numeric] [Range= 1-7] [Missing=*]		
Statistics [NW/ W]	[Valid=8612 /-] [Invalid=1 /-]		
Pre-question	Consider your local area.		
Literal question	How safe or unsafe do you feel it is?		
Interviewer's instructions	[Asked if v=4 and u!=4.]		
Value	Label	Cases	Percentage
1	Very safe	764	8.9%
2	Safe	905	10.5%
3	Somewhat safe	96	1.1%
4	Neither safe nor unsafe	33	0.4%
5	Somewhat unsafe	38	0.4%
6	Unsafe	12	0.1%
7	Very unsafe	7	0.1%
97	No answer	7	0.1%
98	Not asked	6750	78.4%
Sysmiss		1	
Warning: these figures indicate the number of cases found in the data file. They cannot be interpreted as summary statistics of the population of interest.			
# r8mi2_ran: [Randomiserer hvis v=4. Velger tilfeldig mellom R8MI2_a, R8MI2_b, R8MI2_c og R8MI2_d.]			
Information	[Type= discrete] [Format=numeric] [Range= 1-4] [Missing=*]		
Statistics [NW/ W]	[Valid=2131 /-] [Invalid=6482 /-]		
Interviewer's instructions	[Randomizes if v=4. Randomly chooses if R8MI2_a, R8MI2_b, R8MI2_c or R8MI2_d should be asked to the respondent.]		

# r8mi2_ran: [Randomiserer hvis v=4. Velger tilfeldig mellom R8MI2_a, R8MI2_b, R8MI2_c og R8MI2_d.]			
Value	Label	Cases	Percentage
1	Asked R8MI2_a	549	<div><div></div></div> 25.8%
2	Asked R8MI2_b	530	<div><div></div></div> 24.9%
3	Asked R8MI2_c	537	<div><div></div></div> 25.2%
4	Asked R8MI2_d	515	<div><div></div></div> 24.2%
Sysmiss		6482	
Warning: these figures indicate the number of cases found in the data file. They cannot be interpreted as summary statistics of the population of interest.			
# r8mi2_a: Agree/disagree: Best for region that only people with the same ethnic/religious backgrounds participate in committee			
Information	[Type= discrete] [Format=numeric] [Range= 1-7] [Missing=*]		
Statistics [NW/ W]	[Valid=8612 /-] [Invalid=1 /-]		
Pre-question	Imagine that you have been selected to participate in a regional committee that will find solutions to challenges related to the development of your region.		
Literal question	To what extent do you agree or disagree that it is best for the region that only people who share the same ethnic and religious backgrounds participate in the committee?		
Interviewer's instructions	[Asked if v=4 and R8MI2_ran=1.]		
Notes	Se for deg at du har blitt valgt ut til å delta i et regionalt utvalg som skal finne løsninger på utfordringer knyttet		
Value	Label	Cases	Percentage
1	Strongly agree	25	<div><div></div></div> 0.3%
2	Agree	29	<div><div></div></div> 0.3%
3	Agree somewhat	47	<div><div></div></div> 0.5%
4	Neither agree nor disagree	76	<div><div></div></div> 0.9%
5	Disagree somewhat	65	<div><div></div></div> 0.8%
6	Disagree	159	<div><div></div></div> 1.8%
7	Strongly disagree	144	<div><div></div></div> 1.7%
97	No answer	4	<div><div></div></div> 0.0%
98	Not asked	8063	<div><div></div></div> 93.6%
Sysmiss		1	
Warning: these figures indicate the number of cases found in the data file. They cannot be interpreted as summary statistics of the population of interest.			
# r8mi2_b: Agree/disagree: Best for region that only people with a long experience of living in the region participate in committee			
Information	[Type= discrete] [Format=numeric] [Range= 1-7] [Missing=*]		
Statistics [NW/ W]	[Valid=8612 /-] [Invalid=1 /-]		
Pre-question	Imagine that you have been selected to participate in a regional committee that will find solutions to challenges related to the development of your region.		
Literal question	To what extent do you agree or disagree that it is best for the region that only people with a long experience of living in the region participate in the committee?		
Interviewer's instructions	[Asked if v=4 and R8MI2_ran=2.]		
Notes	Se for deg at du har blitt valgt ut til å delta i et regionalt utvalg som skal finne løsninger på utfordringer knyttet		
Value	Label	Cases	Percentage
1	Strongly agree	25	<div><div></div></div> 0.3%
2	Agree	68	<div><div></div></div> 0.8%
3	Agree somewhat	122	<div><div></div></div> 1.4%
4	Neither agree nor disagree	77	<div><div></div></div> 0.9%
5	Disagree somewhat	84	<div><div></div></div> 1.0%

r8mi2_b: Agree/disagree: Best for region that only people with a long experience of living in the region participate in committee

Value	Label	Cases	Percentage
6	Disagree	114	1.3%
7	Strongly disagree	31	0.4%
97	No answer	9	0.1%
98	Not asked	8082	93.8%
Sysmiss		1	

Warning: these figures indicate the number of cases found in the data file. They cannot be interpreted as summary statistics of the population of interest.

r8mi2_c: Agree/disagree: Best for region that people with different ethnic/religious backgrounds participate in committee

Information	[Type= discrete] [Format=numeric] [Range= 1-7] [Missing=*]
Statistics [NW/ W]	[Valid=8612 /-] [Invalid=1 /-]
Pre-question	Imagine that you have been selected to participate in a regional committee that will find solutions to challenges related to the development of your region.
Literal question	To what extent do you agree or disagree that it is best for the region that people with different ethnic and religious backgrounds must be in complete agreement about the proposals to the committee?
Interviewer's instructions	[Asked if v=4 and R8MI2_ran=3.]
Notes	Se for deg at du har blitt valgt ut til å delta i et regionalt utvalg som skal finne løsninger på utfordringer knyttet

Value	Label	Cases	Percentage
1	Strongly agree	106	1.2%
2	Agree	198	2.3%
3	Agree somewhat	109	1.3%
4	Neither agree nor disagree	56	0.7%
5	Disagree somewhat	29	0.3%
6	Disagree	21	0.2%
7	Strongly disagree	14	0.2%
97	No answer	4	0.0%
98	Not asked	8075	93.8%
Sysmiss		1	

Warning: these figures indicate the number of cases found in the data file. They cannot be interpreted as summary statistics of the population of interest.

r8mi2_d: Agree/disagree: Best for region that people with different ethnic/religious backgrounds must be in complete agreement about proposals to committee

Information	[Type= discrete] [Format=numeric] [Range= 1-7] [Missing=*]
Statistics [NW/ W]	[Valid=8612 /-] [Invalid=1 /-]
Pre-question	Imagine that you have been selected to participate in a regional committee that will find solutions to challenges related to the development of your region.
Literal question	To what extent do you agree or disagree that it is best for the region that people with different ethnic and religious backgrounds must be in complete agreement about the proposals to the committee?
Interviewer's instructions	[Asked if v=4 and R8MI2_ran=4.]
Notes	Se for deg at du har blitt valgt ut til å delta i et regionalt utvalg som skal finne løsninger på utfordringer knyttet

Value	Label	Cases	Percentage
1	Strongly agree	24	0.3%
2	Agree	120	1.4%
3	Agree somewhat	129	1.5%
4	Neither agree nor disagree	91	1.1%

r8mi2_d: Agree/disagree: Best for region that people with different ethnic/religious backgrounds must be in complete agreement about proposals to committee

Value	Label	Cases	Percentage
5	Disagree somewhat	68	0.8%
6	Disagree	57	0.7%
7	Strongly disagree	20	0.2%
97	No answer	6	0.1%
98	Not asked	8097	94.0%
Sysmiss		1	

Warning: these figures indicate the number of cases found in the data file. They cannot be interpreted as summary statistics of the population of interest.

r8dv5: Advantage/disadvantage for Norway that immigrants come to live here

Information	[Type= discrete] [Format=numeric] [Range= 1-7] [Missing=*]
Statistics [NW/ W]	[Valid=8612 /-] [Invalid=1 /-]
Literal question	In your opinion how great an advantage or disadvantage is it for Norway that immigrants come to live here?
Interviewer's instructions	[Asked if v=4 and u!=4.]
Notes	Hvor stor fordel eller ulempe vil du si at det er for Norge at innvandrere kommer for å bosette seg her?

Value	Label	Cases	Percentage
1	Very great advantage	63	0.7%
2	Great advantage	279	3.2%
3	Slightly advantageous	711	8.3%
4	Neither an advantage nor a disadvantage	281	3.3%
5	A slight disadvantage	348	4.0%
6	A great disadvantage	118	1.4%
7	Very great disadvantage	57	0.7%
97	No answer	4	0.0%
98	Not asked	6751	78.4%
Sysmiss		1	

Warning: these figures indicate the number of cases found in the data file. They cannot be interpreted as summary statistics of the population of interest.

r8dv6: How important is immigration policy to you?

Information	[Type= discrete] [Format=numeric] [Range= 1-5] [Missing=*]
Statistics [NW/ W]	[Valid=8612 /-] [Invalid=1 /-]
Literal question	How important is immigration policy to you personally?
Interviewer's instructions	[Asked if v=4 and u!=4.]

Value	Label	Cases	Percentage
1	Very important	224	2.6%
2	Important	715	8.3%
3	Somewhat important	659	7.7%
4	Slightly important	200	2.3%
5	Not important at all	41	0.5%
97	No answer	15	0.2%
98	Not asked	6758	78.5%
Sysmiss		1	

Warning: these figures indicate the number of cases found in the data file. They cannot be interpreted as summary statistics of the population of interest.

r8dv7: Party with the best immigration policy

Information	[Type= discrete] [Format=numeric] [Range= 1-11] [Missing=*]
--------------------	---

# r8dv7: Party with the best immigration policy			
Statistics [NW/ W]		[Valid=8612 /-] [Invalid=1 /-]	
Literal question		In your opinion, which political party has the best immigration policy?	
Interviewer's instructions		[Asked if v=4 and u!=4.]	
Value	Label	Cases	Percentage
1	The Labour Party	328	<div></div> 3.8%
2	The Progress Party	433	<div></div> 5.0%
3	The Conservative Party	275	<div></div> 3.2%
4	The Socialist Left Party	150	<div></div> 1.7%
5	The Centre Party	50	<div></div> 0.6%
6	The Christian Democrats	88	<div></div> 1.0%
7	The Liberal party	60	<div></div> 0.7%
8	The Red Party	30	<div></div> 0.3%
9	The Green Party	14	<div></div> 0.2%
10	Other, please specify	27	<div></div> 0.3%
11	None	335	<div></div> 3.9%
97	No answer	20	<div></div> 0.2%
98	Not asked	6802	<div></div> 79.0%
Sysmiss		1	
Warning: these figures indicate the number of cases found in the data file. They cannot be interpreted as summary statistics of the population of interest.			
# r8dv7_10_other: Party with the best immigration policy, other [anonymized]			
Information		[Type= discrete] [Format=character] [Missing=*]	
Statistics [NW/ W]		[Valid=0 /-]	
Literal question		In your opinion, which political party has the best immigration policy?	
Interviewer's instructions		[Asked if v=4 and u!=4.]	
		[Data withheld for the sake of anonymity]	
# r8mi3_ran: [Randomizes if v=4. Randomly chooses if R8MI3_a-R8MI3_l should be asked to the respondent.]			
Information		[Type= discrete] [Format=numeric] [Range= 1-12] [Missing=*]	
Statistics [NW/ W]		[Valid=2123 /-] [Invalid=6490 /-]	
Interviewer's instructions		[Randomizes if v=4. Randomly chooses if R8MI3_a-R8MI3_l should be asked to the respondent.]	
Value	Label	Cases	Percentage
1	Asked R8MI3_a	168	<div></div> 7.9%
2	Asked R8MI3_b	182	<div></div> 8.6%
3	Asked R8MI3_c	167	<div></div> 7.9%
4	Asked R8MI3_d	172	<div></div> 8.1%
5	Asked R8MI3_e	176	<div></div> 8.3%
6	Asked R8MI3_f	199	<div></div> 9.4%
7	Asked R8MI3_g	187	<div></div> 8.8%
8	Asked R8MI3_h	155	<div></div> 7.3%
9	Asked R8MI3_i	171	<div></div> 8.1%
10	Asked R8MI3_j	174	<div></div> 8.2%
11	Asked R8MI3_k	191	<div></div> 9.0%
12	Asked R8MI3_l	181	<div></div> 8.5%
Sysmiss		6490	
Warning: these figures indicate the number of cases found in the data file. They cannot be interpreted as summary statistics of the population of interest.			

# r8mi3_a: Should Norwegian newspapers be allowed to publish letters offensive to Christians			
Information	[Type= discrete] [Format=numeric] [Range= 1-3] [Missing=*]		
Statistics [NW/ W]	[Valid=8612 /-] [Invalid=1 /-]		
Literal question	Should Norwegian newspapers be allowed to publish letters that are offensive to Christians?		
Interviewer's instructions	[Asked if v=4 and R8MI3_ran=1.]		
Value	Label	Cases	Percentage
1	Yes	122	1.4%
2	No	25	0.3%
3	Don't know	20	0.2%
97	No answer	1	0.0%
98	Not asked	8444	98.0%
Sysmiss		1	
Warning: these figures indicate the number of cases found in the data file. They cannot be interpreted as summary statistics of the population of interest.			
# r8mi3_b: Should Norwegian newspapers be allowed to publish letters offensive to Jews			
Information	[Type= discrete] [Format=numeric] [Range= 1-3] [Missing=*]		
Statistics [NW/ W]	[Valid=8612 /-] [Invalid=1 /-]		
Literal question	Should Norwegian newspapers be allowed to publish letters that are offensive to Jews?		
Interviewer's instructions	[Asked if v=4 and R8MI3_ran=2.]		
Value	Label	Cases	Percentage
1	Yes	60	0.7%
2	No	86	1.0%
3	Don't know	36	0.4%
97	No answer	0	
98	Not asked	8430	97.9%
Sysmiss		1	
Warning: these figures indicate the number of cases found in the data file. They cannot be interpreted as summary statistics of the population of interest.			

# r8mi3_c: Should Norwegian newspapers be allowed to publish letters offensive to Muslims			
Information	[Type= discrete] [Format=numeric] [Range= 1-3] [Missing=*]		
Statistics [NW/ W]	[Valid=8612 /-] [Invalid=1 /-]		
Literal question	Should Norwegian newspapers be allowed to publish letters that are offensive to Muslims?		
Interviewer's instructions	[Asked if v=4 and R8MI3_ran=3.]		
Value	Label	Cases	Percentage
1	Yes	118	1.4%
2	No	27	0.3%
3	Don't know	20	0.2%
97	No answer	2	0.0%
98	Not asked	8445	98.1%
Sysmiss		1	
Warning: these figures indicate the number of cases found in the data file. They cannot be interpreted as summary statistics of the population of interest.			
# r8mi3_d: Should Norwegian newspapers be allowed to publish letters that express hatred against Christians			
Information	[Type= discrete] [Format=numeric] [Range= 1-3] [Missing=*]		
Statistics [NW/ W]	[Valid=8612 /-] [Invalid=1 /-]		
Literal question	Should Norwegian newspapers be allowed to publish letters that express hatred against Christians?		
Interviewer's instructions	[Asked if v=4 and R8MI3_ran=4.]		
Value	Label	Cases	Percentage
1	Yes	56	0.7%
2	No	76	0.9%
3	Don't know	38	0.4%
97	No answer	2	0.0%
98	Not asked	8440	98.0%
Sysmiss		1	
Warning: these figures indicate the number of cases found in the data file. They cannot be interpreted as summary statistics of the population of interest.			
# r8mi3_e: Should Norwegian newspapers be allowed to publish letters that express hatred against Jews			
Information	[Type= discrete] [Format=numeric] [Range= 1-3] [Missing=*]		
Statistics [NW/ W]	[Valid=8612 /-] [Invalid=1 /-]		
Literal question	Should Norwegian newspapers be allowed to publish letters that express hatred against Jews?		
Interviewer's instructions	[Asked if v=4 and R8MI3_ran=5.]		
Value	Label	Cases	Percentage
1	Yes	16	0.2%
2	No	147	1.7%
3	Don't know	13	0.2%
97	No answer	0	
98	Not asked	8436	98.0%
Sysmiss		1	
Warning: these figures indicate the number of cases found in the data file. They cannot be interpreted as summary statistics of the population of interest.			
# r8mi3_f: Should Norwegian newspapers be allowed to publish letters that express hatred against Muslims			
Information	[Type= discrete] [Format=numeric] [Range= 1-3] [Missing=*]		
Statistics [NW/ W]	[Valid=8612 /-] [Invalid=1 /-]		
Literal question	Should Norwegian newspapers be allowed to publish letters that express hatred against Muslims?		
Interviewer's instructions	[Asked if v=4 and R8MI3_ran=6.]		

# r8mi3_f: Should Norwegian newspapers be allowed to publish letters that express hatred against Muslims			
Value	Label	Cases	Percentage
1	Yes	42	0.5%
2	No	119	1.4%
3	Don't know	38	0.4%
97	No answer	0	
98	Not asked	8413	97.7%
Sysmiss		1	
Warning: these figures indicate the number of cases found in the data file. They cannot be interpreted as summary statistics of the population of interest.			
# r8mi3_g: Should Norwegian newspapers publish letters offensive to Christians			
Information	[Type= discrete] [Format=numeric] [Range= 1-3] [Missing=*]		
Statistics [NW/ W]	[Valid=8612 /-] [Invalid=1 /-]		
Literal question	Should Norwegian newspapers publish letters that are offensive to Christians?		
Interviewer's instructions	[Asked if v=4 and R8MI3_ran=7.]		
Value	Label	Cases	Percentage
1	Yes	93	1.1%
2	No	41	0.5%
3	Don't know	52	0.6%
97	No answer	1	0.0%
98	Not asked	8425	97.8%
Sysmiss		1	
Warning: these figures indicate the number of cases found in the data file. They cannot be interpreted as summary statistics of the population of interest.			
# r8mi3_h: Should Norwegian newspapers publish letters offensive to Jews			
Information	[Type= discrete] [Format=numeric] [Range= 1-3] [Missing=*]		
Statistics [NW/ W]	[Valid=8612 /-] [Invalid=1 /-]		
Literal question	Should Norwegian newspapers publish letters that are offensive to Jews?		
Interviewer's instructions	[Asked if v=4 and R8MI3_ran=8.]		
Value	Label	Cases	Percentage
1	Yes	33	0.4%
2	No	86	1.0%
3	Don't know	35	0.4%
97	No answer	1	0.0%
98	Not asked	8457	98.2%
Sysmiss		1	
Warning: these figures indicate the number of cases found in the data file. They cannot be interpreted as summary statistics of the population of interest.			
# r8mi3_i: Should Norwegian newspapers publish letters offensive to Muslims			
Information	[Type= discrete] [Format=numeric] [Range= 1-3] [Missing=*]		
Statistics [NW/ W]	[Valid=8612 /-] [Invalid=1 /-]		
Literal question	Should Norwegian newspapers publish letters that are offensive to Muslims?		
Interviewer's instructions	[Asked if v=4 and R8MI3_ran=9.]		
Value	Label	Cases	Percentage
1	Yes	78	0.9%
2	No	56	0.7%
3	Don't know	36	0.4%

# r8mi3_i: Should Norwegian newspapers publish letters offensive to Muslims			
Value	Label	Cases	Percentage
97	No answer	1	0.0%
98	Not asked	8441	<div></div> 98.0%
Sysmiss		1	
Warning: these figures indicate the number of cases found in the data file. They cannot be interpreted as summary statistics of the population of interest.			
# r8mi3_j: Should Norwegian newspapers publish letters expressing hatred towards Christians			
Information	[Type= discrete] [Format=numeric] [Range= 1-3] [Missing=*]		
Statistics [NW/ W]	[Valid=8612 /-] [Invalid=1 /-]		
Literal question	Should Norwegian newspapers publish letters expressing hatred towards Christians?		
Interviewer's instructions	[Asked if v=4 and R8MI3_ran=10.]		
Value	Label	Cases	Percentage
1	Yes	47	<div></div> 0.5%
2	No	88	<div></div> 1.0%
3	Don't know	39	<div></div> 0.5%
97	No answer	0	
98	Not asked	8438	<div></div> 98.0%
Sysmiss		1	
Warning: these figures indicate the number of cases found in the data file. They cannot be interpreted as summary statistics of the population of interest.			
# r8mi3_k: Should Norwegian newspapers publish letters expressing hatred towards Jews			
Information	[Type= discrete] [Format=numeric] [Range= 1-3] [Missing=*]		
Statistics [NW/ W]	[Valid=8612 /-] [Invalid=1 /-]		
Literal question	Should Norwegian newspapers publish letters expressing hatred towards Jews?		
Interviewer's instructions	[Asked if v=4 and R8MI3_ran=11.]		
Value	Label	Cases	Percentage
1	Yes	11	<div></div> 0.1%
2	No	157	<div></div> 1.8%
3	Don't know	23	<div></div> 0.3%
97	No answer	0	
98	Not asked	8421	<div></div> 97.8%
Sysmiss		1	
Warning: these figures indicate the number of cases found in the data file. They cannot be interpreted as summary statistics of the population of interest.			
# r8mi3_l: Should Norwegian newspapers publish letters expressing hatred towards Muslims			
Information	[Type= discrete] [Format=numeric] [Range= 1-3] [Missing=*]		
Statistics [NW/ W]	[Valid=8612 /-] [Invalid=1 /-]		
Literal question	Should Norwegian newspapers publish letters expressing hatred towards Muslims?		
Interviewer's instructions	[Asked if v=4 and R8MI3_ran=12.]		
Value	Label	Cases	Percentage
1	Yes	27	<div></div> 0.3%
2	No	130	<div></div> 1.5%
3	Don't know	21	<div></div> 0.2%
97	No answer	3	<div></div> 0.0%
98	Not asked	8431	<div></div> 97.9%
Sysmiss		1	

# r8mi3_1: Should Norwegian newspapers publish letters expressing hatred towards Muslims			
<i>Warning: these figures indicate the number of cases found in the data file. They cannot be interpreted as summary statistics of the population of interest.</i>			
# r8mi3_1: Do most people in Norway feel the same way as you about such contributions?			
Information	[Type= discrete] [Format=numeric] [Range= 1-2] [Missing=*]		
Statistics [NW/ W]	[Valid=8612 /-] [Invalid=1 /-]		
Literal question	Do you think that most people in Norway feel the same way as you about such contributions, or do you think that most people have an opposite view?		
Interviewer's instructions	[Asked if v=4 and R8MI3_a-R8MI3_l=1 or R8MI3_a-R8MI3_l=2.]		
Notes	Tror du de fleste i Norge mener det samme som deg om slike innlegg, eller tror du at de fleste har motsatt syn?		
Value	Label	Cases	Percentage
1	Most people feel the same way as me	1373	15.9%
2	Most people have an opposite view	276	3.2%
97	No answer	92	1.1%
98	Not asked	6871	79.8%
Sysmiss		1	
<i>Warning: these figures indicate the number of cases found in the data file. They cannot be interpreted as summary statistics of the population of interest.</i>			
# r8dv29: Statement: Begging should be prohibited in Norway			
Information	[Type= discrete] [Format=numeric] [Range= 1-7] [Missing=*]		
Statistics [NW/ W]	[Valid=8612 /-] [Invalid=1 /-]		
Pre-question	To what extent do you agree or disagree with the following statement:		
Literal question	Begging should be prohibited in Norway.		
Interviewer's instructions	[Asked if v=4 and u!=4.]		
Value	Label	Cases	Percentage
1	Strongly agree	387	4.5%
2	Agree	393	4.6%
3	Agree somewhat	371	4.3%
4	Neither agree nor disagree	233	2.7%
5	Disagree somewhat	183	2.1%
6	Disagree	206	2.4%
7	Strongly disagree	80	0.9%
97	No answer	7	0.1%
98	Not asked	6752	78.4%
Sysmiss		1	
<i>Warning: these figures indicate the number of cases found in the data file. They cannot be interpreted as summary statistics of the population of interest.</i>			
# r8dvh_2: Statement: Refugees should have the same rights to social assistance as Norwegians have			
Information	[Type= discrete] [Format=numeric] [Range= 1-7] [Missing=*]		
Statistics [NW/ W]	[Valid=8612 /-] [Invalid=1 /-]		
Pre-question	To what extent do you agree or disagree with the following statement:		
Literal question	Refugees should have the same rights to social assistance as Norwegians have, even if they are not Norwegian citizens.		
Interviewer's instructions	[Asked if v=4 and u!=4.]		
Notes	Hvor enig eller uenig er du i følgende utsagn: Flyktninger bør ha samme rett til sosialhjelp som nordmenn, selv om de i		
Value	Label	Cases	Percentage
1	Strongly agree	112	1.3%
2	Agree	382	4.4%

# r8dvh_2: Statement: Refugees should have the same rights to social assistance as Norwegians have			
Value	Label	Cases	Percentage
3	Agree somewhat	397	<div><div></div></div> 4.6%
4	Neither agree nor disagree	158	<div><div></div></div> 1.8%
5	Disagree somewhat	338	<div><div></div></div> 3.9%
6	Disagree	244	<div><div></div></div> 2.8%
7	Strongly disagree	196	<div><div></div></div> 2.3%
97	No answer	17	<div><div></div></div> 0.2%
98	Not asked	6768	<div><div></div></div> 78.6%
Sysmiss		1	
Warning: these figures indicate the number of cases found in the data file. They cannot be interpreted as summary statistics of the population of interest.			
# r8mi4_ran: [Randomizes if v=4. Randomly chooses if R8MI4_a-R8MI4_f should be asked to the respondent.]			
Information	[Type= discrete] [Format=numeric] [Range= 1-6] [Missing=*]		
Statistics [NW/ W]	[Valid=2123 /-] [Invalid=6490 /-]		
Interviewer's instructions	[Randomizes if v=4. Randomly chooses if R8MI4_a-R8MI4_f should be asked to the respondent.]		
Value	Label	Cases	Percentage
1	Asked R8MI4_a	318	<div><div></div></div> 15.0%
2	Asked R8MI4_b	367	<div><div></div></div> 17.3%
3	Asked R8MI4_c	375	<div><div></div></div> 17.7%
4	Asked R8MI4_d	321	<div><div></div></div> 15.1%
5	Asked R8MI4_e	344	<div><div></div></div> 16.2%
6	Asked R8MI4_f	398	<div><div></div></div> 18.7%
Sysmiss		6490	
Warning: these figures indicate the number of cases found in the data file. They cannot be interpreted as summary statistics of the population of interest.			
# r8mi4_a: Trust/mistrust: Wish to be part of our society, Muslim extremists			
Information	[Type= discrete] [Format=numeric] [Range= 1-7] [Missing=*]		
Statistics [NW/ W]	[Valid=8612 /-] [Invalid=1 /-]		
Literal question	How much do you trust or mistrust Muslim extremists when they say that they wish to be part of our society?		
Interviewer's instructions	[Asked if v=4 and R8MI4_ran=1.]		
Notes	Hvor stor tillit eller mistillit har du til muslimske ekstremister når de sier at de ønsker å bli en del av vårt samf		
Value	Label	Cases	Percentage
1	Strongly trust	3	<div><div></div></div> 0.0%
2	Trust	1	<div><div></div></div> 0.0%
3	Somewhat trust	14	<div><div></div></div> 0.2%
4	Neither trust nor mistrust	22	<div><div></div></div> 0.3%
5	Somewhat mistrust	57	<div><div></div></div> 0.7%
6	Mistrust	109	<div><div></div></div> 1.3%
7	Strongly mistrust	109	<div><div></div></div> 1.3%
97	No answer	3	<div><div></div></div> 0.0%
98	Not asked	8294	<div><div></div></div> 96.3%
Sysmiss		1	
Warning: these figures indicate the number of cases found in the data file. They cannot be interpreted as summary statistics of the population of interest.			
# r8mi4_b: Trust/mistrust: Wish to be part of our society, Muslim religious leaders			
Information	[Type= discrete] [Format=numeric] [Range= 1-7] [Missing=*]		
Statistics [NW/ W]	[Valid=8612 /-] [Invalid=1 /-]		

# r8mi4_b: Trust/mistrust: Wish to be part of our society, Muslim religious leaders			
Literal question		How much do you trust or mistrust Muslim religious leaders when they say that they wish to be part of our society?	
Interviewer's instructions		[Asked if v=4 and R8MI4_ran=2.]	
Notes		Hvor stor tillit eller mistillit har du til muslimske religiøse ledere når de sier at de ønsker å bli en del av vårt	
Value	Label	Cases	Percentage
1	Strongly trust	4	0.0%
2	Trust	33	0.4%
3	Somewhat trust	78	0.9%
4	Neither trust nor mistrust	61	0.7%
5	Somewhat mistrust	79	0.9%
6	Mistrust	62	0.7%
7	Strongly mistrust	46	0.5%
97	No answer	4	0.0%
98	Not asked	8245	95.7%
Sysmiss		1	
<i>Warning: these figures indicate the number of cases found in the data file. They cannot be interpreted as summary statistics of the population of interest.</i>			
# r8mi4_c: Trust/mistrust: Wish to be part of our society, Muslim leaders			
Information		[Type= discrete] [Format=numeric] [Range= 1-7] [Missing=*]	
Statistics [NW/ W]		[Valid=8612 /-] [Invalid=1 /-]	
Literal question		How much do you trust or mistrust Muslim leaders when they say that they wish to be part of our society?	
Interviewer's instructions		[Asked if v=4 and R8MI4_ran=3.]	
Notes		Hvor stor tillit eller mistillit har du til muslimske ledere når de sier at de ønsker å bli en del av vårt samfunn?	
Value	Label	Cases	Percentage
1	Strongly trust	4	0.0%
2	Trust	50	0.6%
3	Somewhat trust	86	1.0%
4	Neither trust nor mistrust	54	0.6%
5	Somewhat mistrust	77	0.9%
6	Mistrust	51	0.6%
7	Strongly mistrust	48	0.6%
97	No answer	5	0.1%
98	Not asked	8237	95.6%
Sysmiss		1	
<i>Warning: these figures indicate the number of cases found in the data file. They cannot be interpreted as summary statistics of the population of interest.</i>			
# r8mi4_d: Trust/mistrust: Wish to be part of our society, Muslim local politicians			
Information		[Type= discrete] [Format=numeric] [Range= 1-7] [Missing=*]	
Statistics [NW/ W]		[Valid=8612 /-] [Invalid=1 /-]	
Literal question		How much do you trust or mistrust Muslim local politicians when they say that they wish to be part of our society?	
Interviewer's instructions		[Asked if v=4 and R8MI4_ran=4.]	
Notes		Hvor stor tillit eller mistillit har du til muslimske lokalpolitikere når de sier at de ønsker å bli en del av vårt s	
Value	Label	Cases	Percentage
1	Strongly trust	11	0.1%
2	Trust	108	1.3%
3	Somewhat trust	80	0.9%

# r8mi4_d: Trust/mistrust: Wish to be part of our society, Muslim local politicians			
Value	Label	Cases	Percentage
4	Neither trust nor mistrust	45	0.5%
5	Somewhat mistrust	40	0.5%
6	Mistrust	23	0.3%
7	Strongly mistrust	12	0.1%
97	No answer	2	0.0%
98	Not asked	8291	96.3%
Sysmiss		1	
Warning: these figures indicate the number of cases found in the data file. They cannot be interpreted as summary statistics of the population of interest.			
# r8mi4_e: Trust/mistrust: Wish to be part of our society, female Muslim leaders			
Information	[Type= discrete] [Format=numeric] [Range= 1-7] [Missing=*]		
Statistics [NW/ W]	[Valid=8612 /-] [Invalid=1 /-]		
Literal question	How much do you trust or mistrust female Muslim leaders when they say that they wish to be part of our society?		
Interviewer's instructions	[Asked if v=4 and R8MI4_ran=5.]		
Notes	Hvor stor tillit eller mistillit har du til kvinnelige muslimske ledere når de sier at de ønsker å bli en del av vårt		
Value	Label	Cases	Percentage
1	Strongly trust	26	0.3%
2	Trust	97	1.1%
3	Somewhat trust	78	0.9%
4	Neither trust nor mistrust	62	0.7%
5	Somewhat mistrust	45	0.5%
6	Mistrust	19	0.2%
7	Strongly mistrust	11	0.1%
97	No answer	6	0.1%
98	Not asked	8268	96.0%
Sysmiss		1	
Warning: these figures indicate the number of cases found in the data file. They cannot be interpreted as summary statistics of the population of interest.			
# r8mi4_f: Trust/mistrust: Wish to be part of our society, Muslims			
Information	[Type= discrete] [Format=numeric] [Range= 1-7] [Missing=*]		
Statistics [NW/ W]	[Valid=8612 /-] [Invalid=1 /-]		
Literal question	How much do you trust or mistrust Muslims when they say that they wish to be part of our society?		
Interviewer's instructions	[Asked if v=4 and R8MI4_ran=6.]		
Notes	Hvor stor tillit eller mistillit har du til muslimer når de sier at de ønsker å bli en del av vårt samfunn?		
Value	Label	Cases	Percentage
1	Strongly trust	18	0.2%
2	Trust	99	1.1%
3	Somewhat trust	107	1.2%
4	Neither trust nor mistrust	50	0.6%
5	Somewhat mistrust	56	0.7%
6	Mistrust	35	0.4%
7	Strongly mistrust	28	0.3%
97	No answer	5	0.1%
98	Not asked	8214	95.4%
Sysmiss		1	

# r8mi4_f: Trust/mistrust: Wish to be part of our society, Muslims			
<i>Warning: these figures indicate the number of cases found in the data file. They cannot be interpreted as summary statistics of the population of interest.</i>			
# r8mi5_ran: [Randomizes if v=4. Randomly chooses if R8MI5_a-f should be asked to the respondent.]			
Information	[Type= discrete] [Format=numeric] [Range= 1-6] [Missing=*]		
Statistics [NW/ W]	[Valid=2123 /-] [Invalid=6490 /-]		
Interviewer's instructions	[Randomizes if v=4. Randomly chooses if R8MI5_a-f should be asked to the respondent.]		
Value	Label	Cases	Percentage
1	Respondent is asked R8MI5_a	356	<div><div></div></div> 16.8%
2	Respondent is asked R8MI5_b	354	<div><div></div></div> 16.7%
3	Respondent is asked R8MI5_c	339	<div><div></div></div> 16.0%
4	Respondent is asked R8MI5_d	388	<div><div></div></div> 18.3%
5	Respondent is asked R8MI5_e	348	<div><div></div></div> 16.4%
6	Respondent is asked R8MI5_f	338	<div><div></div></div> 15.9%
Sysmiss		6490	
<i>Warning: these figures indicate the number of cases found in the data file. They cannot be interpreted as summary statistics of the population of interest.</i>			
# r8mi5_a: Agree/disagree, Muslim leaders demands: More awareness about the challenges of becoming full members of Norwegian society			
Information	[Type= discrete] [Format=numeric] [Range= 1-7] [Missing=*]		
Statistics [NW/ W]	[Valid=8612 /-] [Invalid=1 /-]		
Pre-question	Some Muslim leaders are demanding more awareness about the challenges of becoming full members of Norwegian society.		
Literal question	To what extent do you agree or disagree with them about giving this more attention?		
Interviewer's instructions	[Asked if v=4 and R8MI5_ran=1.]		
Notes	Noen muslimske ledere krever mer oppmerksomhet om utfordringene ved å bli fullverdige medlemmer av det norske samfunnet.		
Value	Label	Cases	Percentage
1	Strongly agree	11	<div><div></div></div> 0.1%
2	Agree	66	<div><div></div></div> 0.8%
3	Agree somewhat	70	<div><div></div></div> 0.8%
4	Neither agree nor disagree	95	<div><div></div></div> 1.1%
5	Disagree somewhat	40	<div><div></div></div> 0.5%
6	Disagree	40	<div><div></div></div> 0.5%
7	Strongly disagree	21	<div><div></div></div> 0.2%
97	No answer	13	<div><div></div></div> 0.2%
98	Not asked	8256	<div><div></div></div> 95.9%
Sysmiss		1	
<i>Warning: these figures indicate the number of cases found in the data file. They cannot be interpreted as summary statistics of the population of interest.</i>			
# r8mi5_b: Agree/disagree, Muslim leaders demands: More awareness about how in various ways they are treated unfairly Norwegian society			
Information	[Type= discrete] [Format=numeric] [Range= 1-7] [Missing=*]		
Statistics [NW/ W]	[Valid=8612 /-] [Invalid=1 /-]		
Pre-question	Some Muslim leaders are demanding more awareness about how in various ways they are treated unfairly in Norwegian society.		
Literal question	To what extent do you agree or disagree with them about giving this more attention?		
Interviewer's instructions	[Asked if v=4 and R8MI5_ran=2.]		

r8mi5_b: Agree/disagree, Muslim leaders demands: More awareness about how in various ways they are treated unfairly Norwegian society

Notes		Noen muslimske ledere krever mer oppmerksomhet om hvordan de på ulike måter behandles urettferdig i det norske samfunne	
Value	Label	Cases	Percentage
1	Strongly agree	9	0.1%
2	Agree	27	0.3%
3	Agree somewhat	59	0.7%
4	Neither agree nor disagree	86	1.0%
5	Disagree somewhat	55	0.6%
6	Disagree	64	0.7%
7	Strongly disagree	49	0.6%
97	No answer	5	0.1%
98	Not asked	8258	95.9%
Sysmiss		1	

Warning: these figures indicate the number of cases found in the data file. They cannot be interpreted as summary statistics of the population of interest.

r8mi5_c: Agree/disagree, Muslim leaders insists: More awareness about the challenges of becoming full members of Norwegian society

Information	[Type= discrete] [Format=numeric] [Range= 1-7] [Missing=*]
Statistics [NW/ W]	[Valid=8612 /-] [Invalid=1 /-]
Pre-question	Some Muslim leaders are insisting on more awareness about the challenges of becoming full members of Norwegian society.
Literal question	To what extent do you agree or disagree with them about giving this more attention?
Interviewer's instructions	[Asked if v=4 and R8MI5_ran=3.]
Notes	Noen muslimske ledere insisterer på mer oppmerksomhet om utfordringene ved å bli fullverdige medlemmer av det norske sa

Value	Label	Cases	Percentage
1	Strongly agree	18	0.2%
2	Agree	70	0.8%
3	Agree somewhat	72	0.8%
4	Neither agree nor disagree	92	1.1%
5	Disagree somewhat	29	0.3%
6	Disagree	36	0.4%
7	Strongly disagree	15	0.2%
97	No answer	7	0.1%
98	Not asked	8273	96.1%
Sysmiss		1	

Warning: these figures indicate the number of cases found in the data file. They cannot be interpreted as summary statistics of the population of interest.

r8mi5_d: Agree/disagree, Muslim leaders insists: More awareness about how in various ways they are treated unfairly Norwegian society

Information	[Type= discrete] [Format=numeric] [Range= 1-7] [Missing=*]
Statistics [NW/ W]	[Valid=8612 /-] [Invalid=1 /-]
Pre-question	Some Muslim leaders are insisting on more awareness about how in various ways they are treated unfairly in Norwegian society.
Literal question	To what extent do you agree or disagree with them about giving this more attention?
Interviewer's instructions	[Asked if v=4 and R8MI5_ran=4.]
Notes	Noen muslimske ledere insisterer på mer oppmerksomhet om hvordan de på ulike måter behandles urettferdig i det norske

r8mi5_d: Agree/disagree, Muslim leaders insists: More awareness about how in various ways they are treated unfairly Norwegian society

Value	Label	Cases	Percentage
1	Strongly agree	9	0.1%
2	Agree	40	0.5%
3	Agree somewhat	64	0.7%
4	Neither agree nor disagree	95	1.1%
5	Disagree somewhat	48	0.6%
6	Disagree	75	0.9%
7	Strongly disagree	52	0.6%
97	No answer	5	0.1%
98	Not asked	8224	95.5%
Sysmiss		1	

Warning: these figures indicate the number of cases found in the data file. They cannot be interpreted as summary statistics of the population of interest.

r8mi5_e: Agree/disagree, Muslim leaders asking for: More awareness about the challenges of becoming full members of Norwegian society

Information	[Type= discrete] [Format=numeric] [Range= 1-7] [Missing=*]
Statistics [NW/ W]	[Valid=8612 /-] [Invalid=1 /-]
Pre-question	Some Muslim leaders are asking for more awareness of the challenges of becoming full members of Norwegian society.
Literal question	To what extent do you agree or disagree with them about giving this more attention?
Interviewer's instructions	[Asked if v=4 and R8MI5_ran=5.]
Notes	Noen muslimske ledere ber om mer oppmerksomhet om utfordringene ved å bli fullverdige medlemmer av det norske samfunnet.

Value	Label	Cases	Percentage
1	Strongly agree	27	0.3%
2	Agree	74	0.9%
3	Agree somewhat	75	0.9%
4	Neither agree nor disagree	74	0.9%
5	Disagree somewhat	24	0.3%
6	Disagree	35	0.4%
7	Strongly disagree	31	0.4%
97	No answer	8	0.1%
98	Not asked	8264	96.0%
Sysmiss		1	

Warning: these figures indicate the number of cases found in the data file. They cannot be interpreted as summary statistics of the population of interest.

r8mi5_f: Agree/disagree, Muslim leaders asking for: More awareness about how in various ways they are treated unfairly Norwegian society

Information	[Type= discrete] [Format=numeric] [Range= 1-7] [Missing=*]
Statistics [NW/ W]	[Valid=8612 /-] [Invalid=1 /-]
Pre-question	Some Muslim leaders are asking for more awareness about how in various ways they are treated unfairly in Norwegian society.
Literal question	To what extent do you agree or disagree with them about giving this more attention?
Interviewer's instructions	[Asked if v=4 and R8MI5_ran=6.]
Notes	Noen muslimske ledere ber om mer oppmerksomhet om hvordan de på ulike måter behandles urettferdig i det norske samfunne

r8mi5_f: Agree/disagree, Muslim leaders asking for: More awareness about how in various ways they are treated unfairly Norwegian society

Value	Label	Cases	Percentage
1	Strongly agree	8	0.1%
2	Agree	38	0.4%
3	Agree somewhat	67	0.8%
4	Neither agree nor disagree	82	1.0%
5	Disagree somewhat	50	0.6%
6	Disagree	60	0.7%
7	Strongly disagree	29	0.3%
97	No answer	4	0.0%
98	Not asked	8274	96.1%
Sysmiss		1	

Warning: these figures indicate the number of cases found in the data file. They cannot be interpreted as summary statistics of the population of interest.

r8dvby9: Are there refugees living in your community?

Information	[Type= discrete] [Format=numeric] [Range= 1-3] [Missing=*]
Statistics [NW/ W]	[Valid=8612 /-] [Invalid=1 /-]
Pre-question	Many refugees have in recent time been living in several different local communities.
Literal question	As far as you know, are there refugees living in your community?
Interviewer's instructions	[Asked if v=4.]
Notes	Mange flyktninger har den siste tiden blitt bosatt i flere ulike nærmiljøer. Så langt du vet, er det bosatt flyktning

Value	Label	Cases	Percentage
1	Yes	1280	14.9%
2	No	392	4.6%
3	Don't know	444	5.2%
97	No answer	23	0.3%
98	Not asked	6473	75.2%
Sysmiss		1	

Warning: these figures indicate the number of cases found in the data file. They cannot be interpreted as summary statistics of the population of interest.

r8dvby9aja: Feelings about refugees having been living in local community

Information	[Type= discrete] [Format=numeric] [Range= 1-3] [Missing=*]
Statistics [NW/ W]	[Valid=8612 /-] [Invalid=1 /-]
Literal question	How do you feel about refugees having been living in your local community?
Interviewer's instructions	[Asked if v=4 and R8DVB9=1.]

Value	Label	Cases	Percentage
1	It's okay	906	10.5%
2	It's not okay	156	1.8%
3	It does not matter	196	2.3%
97	No answer	22	0.3%
98	Not asked	7332	85.1%
Sysmiss		1	

Warning: these figures indicate the number of cases found in the data file. They cannot be interpreted as summary statistics of the population of interest.

r8dvby9anei: Feelings about refugees coming to live in local community

Information	[Type= discrete] [Format=numeric] [Range= 1-3] [Missing=*]
--------------------	--

# r8dvby9anei: Feelings about refugees coming to live in local community			
Statistics [NW/ W]	[Valid=8612 /-] [Invalid=1 /-]		
Literal question	How do you feel about refugees coming to live in your community?		
Interviewer's instructions	[Asked if v=4 and R8DVB9=2 or R8DVB9=3.]		
Notes	Hvordan stiller du deg til at flyktninger kan komme til å bli bosatt i ditt nærmiljø?		
Value	Label	Cases	Percentage
1	It's okay	465	<div><div></div></div> 5.4%
2	It's not okay	111	<div><div></div></div> 1.3%
3	It does not matter	239	<div><div></div></div> 2.8%
97	No answer	21	<div><div></div></div> 0.2%
98	Not asked	7776	<div><div></div></div> 90.3%
Sysmiss		1	
Warning: these figures indicate the number of cases found in the data file. They cannot be interpreted as summary statistics of the population of interest.			
# r8dvby10_1: Feelings about refugees as a group: Admiration			
Information	[Type= discrete] [Format=numeric] [Range= 1-5] [Missing=*]		
Statistics [NW/ W]	[Valid=8612 /-] [Invalid=1 /-]		
Pre-question	<p>There are now some questions about what you personally feel about refugees.</p> <p>To what extent do you have the following feelings about refugees as a group?</p>		
Literal question	Admiration		
Interviewer's instructions	[Asked if v=4.]		
Notes	Beundring (Nå kommer noen spørsmål om hva du personlig føler om flyktninger. I hvilken grad har du følgende følelse		
Value	Label	Cases	Percentage
1	Not at all	364	<div><div></div></div> 4.2%
2	Slightly	498	<div><div></div></div> 5.8%
3	Somewhat	796	<div><div></div></div> 9.2%
4	To a great extent	295	<div><div></div></div> 3.4%
5	To a very great extent	58	<div><div></div></div> 0.7%
97	No answer	128	<div><div></div></div> 1.5%
98	Not asked	6473	<div><div></div></div> 75.2%
Sysmiss		1	
Warning: these figures indicate the number of cases found in the data file. They cannot be interpreted as summary statistics of the population of interest.			
# r8dvby10_2: Feelings about refugees as a group: Sympathy			
Information	[Type= discrete] [Format=numeric] [Range= 1-5] [Missing=*]		
Statistics [NW/ W]	[Valid=8612 /-] [Invalid=1 /-]		
Pre-question	<p>There are now some questions about what you personally feel about refugees.</p> <p>To what extent do you have the following feelings about refugees as a group?</p>		
Literal question	Sympathy		
Interviewer's instructions	[Asked if v=4.]		
Notes	Medfølelse (Nå kommer noen spørsmål om hva du personlig føler om flyktninger. I hvilken grad har du følgende følel		
Value	Label	Cases	Percentage
1	Not at all	69	<div><div></div></div> 0.8%
2	Slightly	152	<div><div></div></div> 1.8%
3	Somewhat	663	<div><div></div></div> 7.7%

# r8dvby10_2: Feelings about refugees as a group: Sympathy			
Value	Label	Cases	Percentage
4	To a great extent	859	<div><div></div></div> 10.0%
5	To a very great extent	337	<div><div></div></div> 3.9%
97	No answer	59	<div><div></div></div> 0.7%
98	Not asked	6473	<div><div></div></div> 75.2%
Sysmiss		1	
Warning: these figures indicate the number of cases found in the data file. They cannot be interpreted as summary statistics of the population of interest.			
# r8dvby10_3: Feelings about refugees as a group: Anxiety			
Information	[Type= discrete] [Format=numeric] [Range= 1-5] [Missing=*]		
Statistics [NW/ W]	[Valid=8612 /-] [Invalid=1 /-]		
Pre-question	<p>There are now some questions about what you personally feel about refugees.</p> <p>To what extent do you have the following feelings about refugees as a group?</p>		
Literal question	Anxiety		
Interviewer's instructions	[Asked if v=4.]		
Notes	Angst (Nå kommer noen spørsmål om hva du personlig føler om flyktninger. I hvilken grad har du følgende følelser om		
Value	Label	Cases	Percentage
1	Not at all	948	<div><div></div></div> 11.0%
2	Slightly	710	<div><div></div></div> 8.2%
3	Somewhat	278	<div><div></div></div> 3.2%
4	To a great extent	63	<div><div></div></div> 0.7%
5	To a very great extent	23	<div><div></div></div> 0.3%
97	No answer	117	<div><div></div></div> 1.4%
98	Not asked	6473	<div><div></div></div> 75.2%
Sysmiss		1	
Warning: these figures indicate the number of cases found in the data file. They cannot be interpreted as summary statistics of the population of interest.			
# r8dvby10_4: Feelings about refugees as a group: Fear			
Information	[Type= discrete] [Format=numeric] [Range= 1-5] [Missing=*]		
Statistics [NW/ W]	[Valid=8612 /-] [Invalid=1 /-]		
Pre-question	<p>There are now some questions about what you personally feel about refugees.</p> <p>To what extent do you have the following feelings about refugees as a group?</p>		
Literal question	Fear		
Interviewer's instructions	[Asked if v=4.]		
Notes	Frykt (Nå kommer noen spørsmål om hva du personlig føler om flyktninger. I hvilken grad har du følgende følelser om		
Value	Label	Cases	Percentage
1	Not at all	713	<div><div></div></div> 8.3%
2	Slightly	822	<div><div></div></div> 9.5%
3	Somewhat	382	<div><div></div></div> 4.4%
4	To a great extent	87	<div><div></div></div> 1.0%
5	To a very great extent	33	<div><div></div></div> 0.4%
97	No answer	102	<div><div></div></div> 1.2%
98	Not asked	6473	<div><div></div></div> 75.2%
Sysmiss		1	
Warning: these figures indicate the number of cases found in the data file. They cannot be interpreted as summary statistics of the population of interest.			

# r8dv_vbs_ran: [Randomizes if v=4. The respondents are prepared to situations. This variable randomizes the order of the scenarios.]			
Information	[Type= discrete] [Format=numeric] [Range= 1-2] [Missing=*]		
Statistics [NW/ W]	[Valid=2118 /-] [Invalid=6495 /-]		
Interviewer's instructions	[Randomizes if v=4. The respondents are prepared to scenarios (R8DV_VBS_situasjon1 og R8DV_VBS_situasjon2). This variable randomizes the order of the scenarios.]		
Notes	Randomiserer rekkefølgen på VBS_1 og VBS_2. Hvis denne variabelen = 1 stilles VB1 først. Hvis denne variabelen = 2 sti		
Value	Label	Cases	Percentage
1	Situation 1 is asked first	1051	49.6%
2	Situtation 2 is asked second	1067	50.4%
Sysmiss		6495	
<i>Warning: these figures indicate the number of cases found in the data file. They cannot be interpreted as summary statistics of the population of interest.</i>			
# r8dv_vbs_name_sit1: [Background variable. Persons name in situation 1.]			
Information	[Type= discrete] [Format=character] [Missing=*]		
Statistics [NW/ W]	[Valid=2118 /-] [Invalid=0 /-]		
Interviewer's instructions	[Background variable. Stores randomly chosen text that are merged into the question text of R8DV_VBS experiment.]		
Value	Label	Cases	Percentage
1	Åse	522	24.6%
2	Fatima	1596	75.4%
<i>Warning: these figures indicate the number of cases found in the data file. They cannot be interpreted as summary statistics of the population of interest.</i>			
# r8dv_vbs_rantext_sit1: [Background variable. Stores randomly chosen text that are merged into the question text of R8DV_VBS experiment.]			
Information	[Type= discrete] [Format=character] [Missing=*]		
Statistics [NW/ W]	[Valid=2118 /-] [Invalid=0 /-]		
Interviewer's instructions	[Background variable. Stores randomly chosen text that are merged into the question text of R8DV_VBS experiment. Only chooses a text if r8dv_vbs_name_sit1 equals Fatima.]		
Value	Label	Cases	Percentage
1	is a Norwegian citizen with an immigrant background	501	23.7%
2	is a foreign citizen with legal residence in Norway	553	26.1%
3	is in Norway without legal residence	542	25.6%
4	[NONE]	522	24.6%
<i>Warning: these figures indicate the number of cases found in the data file. They cannot be interpreted as summary statistics of the population of interest.</i>			
# r8dv_vbs_alternativ1_sit1: [Background variable. Stores randomly chosen question that is asked to the respondent in the first situation of R8DV_VBS experiment.]			
Information	[Type= discrete] [Format=character] [Missing=*]		
Statistics [NW/ W]	[Valid=2118 /-] [Invalid=0 /-]		
Interviewer's instructions	[Background variable. Stores randomly chosen question that is asked to the respondent in the first situation of R8DV_VBS experiment.]		
Value	Label	Cases	Percentage
1	the values of the Norwegian welfare state	727	34.3%
2	international human rights	673	31.8%
3	[NONE]	718	33.9%
<i>Warning: these figures indicate the number of cases found in the data file. They cannot be interpreted as summary statistics of the population of interest.</i>			
# r8dv_vbs_name_sit2: [Background variable. Persons name in situation 2.]			
Information	[Type= discrete] [Format=character] [Missing=*]		

# r8dv_vbs_name_sit2: [Background variable. Persons name in situation 2.]			
Statistics [NW/ W]		[Valid=2118 /-] [Invalid=0 /-]	
Interviewer's instructions		[Background variable. Stores randomly chosen text that are merged into the question text of R8DV_VBS experiment.]	
Value	Label	Cases	Percentage
1	Kari	521	<div></div> 24.6%
2	Zita	1597	<div></div> 75.4%
Warning: these figures indicate the number of cases found in the data file. They cannot be interpreted as summary statistics of the population of interest.			
# r8dv_vbs_rantext_sit2: [Background variable. Stores randomly chosen text that are merged into the question text of R8DV_VBS experiment.]			
Information		[Type= discrete] [Format=character] [Missing=*]	
Statistics [NW/ W]		[Valid=2118 /-] [Invalid=0 /-]	
Interviewer's instructions		[Background variable. Stores randomly chosen text that are merged into the question text of R8DV_VBS experiment. Only chooses text if r8dv_vbs_name_sit2 equals Zita.]	
Value	Label	Cases	Percentage
1	is a Norwegian citizen with an immigrant background	498	<div></div> 23.5%
2	is a foreign citizen with legal residence in Norway	551	<div></div> 26.0%
3	is in Norway without legal residence	548	<div></div> 25.9%
4	[NONE]	521	<div></div> 24.6%
Warning: these figures indicate the number of cases found in the data file. They cannot be interpreted as summary statistics of the population of interest.			
# r8dv_vbs_alternativ1_sit2: [Background variable. Stores randomly chosen question that is asked to the respondent in the second situation of R8DV_VBS experiment.]			
Information		[Type= discrete] [Format=character] [Missing=*]	
Statistics [NW/ W]		[Valid=2118 /-] [Invalid=0 /-]	
Interviewer's instructions		[Background variable. Stores randomly chosen question that is asked to the respondent in the second situation of R8DV_VBS experiment.]	
Value	Label	Cases	Percentage
1	the values of the Norwegian welfare state	694	<div></div> 32.8%
2	international human rights	724	<div></div> 34.2%
3	[NONE]	700	<div></div> 33.1%
Warning: these figures indicate the number of cases found in the data file. They cannot be interpreted as summary statistics of the population of interest.			
# R8DV_VBS_situation1_q1: Agree/disagree: What Åse/Fatima is experiencing violates human rights/values of the Norwegian welfare state			
Information		[Type= discrete] [Format=numeric] [Range= 1-7] [Missing=*]	
Statistics [NW/ W]		[Valid=8612 /-] [Invalid=1 /-]	
Pre-question		<p>[Åse has a very low income. She must often skip meals and eat smaller portions than is healthy. Sometimes a whole day or longer goes by without her eating anything.</p> <p>/</p> <p>[Fatima is a Norwegian citizen with an immigrant background/Fatima is a foreign citizen with legal residence in Norway/ Fatima is in Norway without legal residence].</p> <p>She has very low income. She must often skip meals and eat smaller portions than is healthy. Sometimes a whole day or longer goes by without her eating anything.]]</p> <p>[</p> <p>NONE / Some believe that what [Åse/Fatima] is experiencing violates [international human rights/the values of the Norwegian welfare state]. Others disagree.</p>	
Literal question		To what extent do you agree or disagree that what [Åse/Fatima] is experiencing violates [international human rights/the values of the Norwegian welfare state]]?	

R8DV_VBS_situation1_q1: Agree/disagree: What Åse/Fatima is experiencing violates human rights/values of the Norwegian welfare state

Interviewer's instructions	[Asked if v=4 og r8dv_vbs_alternativ1_sit1 != 3. Experiment. the respondents are exposed to different scenarios. All respondents receive questions connected to both scenarios, men the order is randomized. It also randomizes how many questions the respondents are asked about the scenarios. Contact Elisabeth Ivarsflaten for further information.]		
Value	Label	Cases	Percentage
1	Strongly agree	431	5.0%
2	Agree	484	5.6%
3	Agree somewhat	195	2.3%
4	Neither agree nor disagree	132	1.5%
5	Disagree somewhat	53	0.6%
6	Disagree	69	0.8%
7	Strongly disagree	25	0.3%
97	No answer	11	0.1%
98	Not asked	7212	83.7%
Sysmiss		1	

Warning: these figures indicate the number of cases found in the data file. They cannot be interpreted as summary statistics of the population of interest.

R8DV_VBS_situation1_q2: Agree/disagree: Should Åse/Fatima receive additional benefits from the state?
















Information	[Type= discrete] [Format=numeric] [Range= 1-7] [Missing=*]
Statistics [NW/ W]	[Valid=8612 /-] [Invalid=1 /-]
Pre-question	Some believe that [Åse/Fatima] should receive additional benefits from the state in order that they can be better off, even if there will then be less state funds for other purposes. Others disagree.
Literal question	To what extent do you agree or disagree that [Åse/Fatima] should receive additional benefits from the state?
Interviewer's instructions	[Asked if v=4. Experiment. the respondents are exposed to different scenarios. All respondents receive questions connected to both scenarios, men the order is randomized. It also randomizes how many questions the respondents are asked about the scenarios. Contact Elisabeth Ivarsflaten for further information.]

Value	Label	Cases	Percentage
1	Strongly agree	300	3.5%
2	Agree	570	6.6%
3	Agree somewhat	527	6.1%
4	Neither agree nor disagree	272	3.2%
5	Disagree somewhat	155	1.8%
6	Disagree	176	2.0%
7	Strongly disagree	94	1.1%
97	No answer	24	0.3%
98	Not asked	6494	75.4%
Sysmiss		1	

Warning: these figures indicate the number of cases found in the data file. They cannot be interpreted as summary statistics of the population of interest.

R8DV_VBS_situation2_q1: Agree/disagree: Kari/Zita is having a hard time at work, does it violate human rights/values of the Norwegian welfare state

Information	[Type= discrete] [Format=numeric] [Range= 1-7] [Missing=*]
Statistics [NW/ W]	[Valid=8612 /-] [Invalid=1 /-]
Pre-question	<p>[Kari is having a hard time at work. Sometimes she works 10 hours continuously without a break. She has a low hourly wage and is often not paid for overtime. Sometimes there is no salary at all.</p> <p>/</p> <p>[Zita is a Norwegian citizen with an immigrant background/Zita is a foreign citizen with legal residency in Norway/Zita is in Norway without legal residency]. She is having a hard time at work. Sometimes she works 10 hours continuously without a break. She has a low hourly wage and is often not paid for overtime. Sometimes there is no salary at all.]]</p>

# R8DV_VBS_situation2_q1: Agree/disagree: Kari/Zita is having a hard time at work, does it violate human rights/values of the Norwegian welfare state			
	[NONE /Some believe that what [Kari/Zita] is experiencing violates [international human rights/the values of the Norwegian welfare state]. Others disagree.		
Literal question	To what extent do you agree or disagree that what [Kari/Zita] is experiencing violates [international human rights/the values of the Norwegian welfare state.]]		
Interviewer's instructions	[Asked if v=4 og r8dv_vbs_alternativ1_sit2 != 3. Experiment. the respondents are exposed to different scenarios. All respondents receive questions connected to both scenarios, men the order is randomized. It also randomizes how many questions the respondents are asked about the scenarios. Contact Elisabeth Ivarsflaten for further information.]		
Value	Label	Cases	Percentage
1	Strongly agree	649	 7.5%
2	Agree	451	 5.2%
3	Agree somewhat	128	 1.5%
4	Neither agree nor disagree	87	 1.0%
5	Disagree somewhat	34	 0.4%
6	Disagree	38	 0.4%
7	Strongly disagree	22	 0.3%
97	No answer	9	 0.1%
98	Not asked	7194	 83.5%
Sysmiss		1	
<i>Warning: these figures indicate the number of cases found in the data file. They cannot be interpreted as summary statistics of the population of interest.</i>			
# R8DV_VBS_situation2_q2: Strictest possible sanctions or a warning against Kari's/Zita's employer?			
Information	[Type= discrete] [Format=numeric] [Range= 1-2] [Missing=*]		
Statistics [NW/ W]	[Valid=8612 /-] [Invalid=1 /-]		
Pre-question	Some believe that the state should react with the strictest possible sanctions against [Kari's/Zita's] employer, while others believe a warning is sufficient.		
Literal question	What is your opinion?		
Interviewer's instructions	[Asked if v=4. Experiment. the respondents are exposed to different scenarios. All respondents receive questions connected to both scenarios, men the order is randomized. It also randomizes how many questions the respondents are asked about the scenarios. Contact Elisabeth Ivarsflaten for further information.]		
Value	Label	Cases	Percentage
1	The state should react with the strictest possible sanctions against the employer	1648	 19.1%
2	A warning is sufficient	436	 5.1%
97	No answer	34	 0.4%
98	Not asked	6494	 75.4%
Sysmiss		1	
<i>Warning: these figures indicate the number of cases found in the data file. They cannot be interpreted as summary statistics of the population of interest.</i>			
# r8mi6_ran: [Randomly chooses if R8MI6_a or R8MI6_b are asked to the respondent.]			
Information	[Type= discrete] [Format=numeric] [Range= 1-2] [Missing=*]		
Statistics [NW/ W]	[Valid=2115 /-] [Invalid=6498 /-]		
Interviewer's instructions	[Randomly chooses if R8MI6_a or R8MI6_b are asked to the respondent.]		
Value	Label	Cases	Percentage
1	Asked R8MI6_a	1078	 51.0%
2	Asked R8MI6_b	1037	 49.0%
Sysmiss		6498	
<i>Warning: these figures indicate the number of cases found in the data file. They cannot be interpreted as summary statistics of the population of interest.</i>			

# r8mi6_a: Statement: Must insist that Norwegian nationals from Muslim countries let go of their values/traditions				
Information	[Type= discrete] [Format=numeric] [Range= 1-7] [Missing=*]			
Statistics [NW/ W]	[Valid=8612 /-] [Invalid=1 /-]			
Pre-question	To what extent do you agree or disagree with the following statement:			
Literal question	If Norway is to remain a peaceful, affluent society, we must insist that Norwegian nationals who have come here from Muslim countries let go of their values and traditions.			
Interviewer's instructions	[Asked if v=4 and R8MI6_ran=1.]			
Notes	Hvor enig eller uenig er du i følgende utsagn: Hvis Norge skal forbli et fredfylt velstandssamfunn må vi insistere på			
Value	Label	Cases	Percentage	
1	Strongly agree	90	<div><div></div></div>	1.0%
2	Agree	116	<div><div></div></div>	1.3%
3	Agree somewhat	292	<div><div></div></div>	3.4%
4	Neither agree nor disagree	136	<div><div></div></div>	1.6%
5	Disagree somewhat	169	<div><div></div></div>	2.0%
6	Disagree	197	<div><div></div></div>	2.3%
7	Strongly disagree	61	<div><div></div></div>	0.7%
97	No answer	17	<div><div></div></div>	0.2%
98	Not asked	7534	<div><div></div></div>	87.5%
Sysmiss		1		
Warning: these figures indicate the number of cases found in the data file. They cannot be interpreted as summary statistics of the population of interest.				
# r8mi6_b: Statement: Have to respect the values/traditions of Norwegian nationals from Muslim countries				
Information	[Type= discrete] [Format=numeric] [Range= 1-7] [Missing=*]			
Statistics [NW/ W]	[Valid=8612 /-] [Invalid=1 /-]			
Pre-question	To what extent do you agree or disagree with the following statement:			
Literal question	If Norway is to remain a peaceful, affluent society we have to respect the values and traditions of Norwegian citizens who have come here from Muslim countries.			
Interviewer's instructions	[Asked if v=4 and R8MI6_ran=2.]			
Notes	Hvor enig eller uenig er du i følgende utsagn: Hvis Norge skal forbli et fredfylt velstandssamfunn må vi respektere ver			
Value	Label	Cases	Percentage	
1	Strongly agree	97	<div><div></div></div>	1.1%
2	Agree	245	<div><div></div></div>	2.8%
3	Agree somewhat	285	<div><div></div></div>	3.3%
4	Neither agree nor disagree	105	<div><div></div></div>	1.2%
5	Disagree somewhat	139	<div><div></div></div>	1.6%
6	Disagree	96	<div><div></div></div>	1.1%
7	Strongly disagree	60	<div><div></div></div>	0.7%
97	No answer	10	<div><div></div></div>	0.1%
98	Not asked	7575	<div><div></div></div>	88.0%
Sysmiss		1		
Warning: these figures indicate the number of cases found in the data file. They cannot be interpreted as summary statistics of the population of interest.				
# r8mi7_1: Statement: Muslims a lot to offer Norwegian culture				
Information	[Type= discrete] [Format=numeric] [Range= 1-7] [Missing=*]			
Statistics [NW/ W]	[Valid=8612 /-] [Invalid=1 /-]			
Pre-question	To what extent do you agree or disagree with the following statement:			
Literal question	Muslims have a lot to offer Norwegian culture.			

# r8mi7_1: Statement: Muslims a lot to offer Norwegian culture			
Interviewer's instructions		[Asked if v=4.]	
Notes		Muslimer har mye å tilby norsk kultur. (Hvor enig eller uenig er du i følgende utsagn:)	
Value	Label	Cases	Percentage
1	Strongly agree	125	<div><div></div></div> 1.5%
2	Agree	430	<div><div></div></div> 5.0%
3	Agree somewhat	564	<div><div></div></div> 6.5%
4	Neither agree nor disagree	360	<div><div></div></div> 4.2%
5	Disagree somewhat	191	<div><div></div></div> 2.2%
6	Disagree	254	<div><div></div></div> 2.9%
7	Strongly disagree	165	<div><div></div></div> 1.9%
97	No answer	50	<div><div></div></div> 0.6%
98	Not asked	6473	<div><div></div></div> 75.2%
Sysmiss		1	
Warning: these figures indicate the number of cases found in the data file. They cannot be interpreted as summary statistics of the population of interest.			
# r8mi7_2: Statement: Muslim men in Norway dominate women			
Information		[Type= discrete] [Format=numeric] [Range= 1-7] [Missing=*]	
Statistics [NW/ W]		[Valid=8612 /-] [Invalid=1 /-]	
Pre-question		To what extent do you agree or disagree with the following statement:	
Literal question		Muslim men in Norway dominate women.	
Interviewer's instructions		[Asked if v=4.]	
Notes		Muslimske menn i Norge dominerer kvinner. (Hvor enig eller uenig er du i følgende utsagn:)	
Value	Label	Cases	Percentage
1	Strongly agree	445	<div><div></div></div> 5.2%
2	Agree	661	<div><div></div></div> 7.7%
3	Agree somewhat	513	<div><div></div></div> 6.0%
4	Neither agree nor disagree	344	<div><div></div></div> 4.0%
5	Disagree somewhat	54	<div><div></div></div> 0.6%
6	Disagree	42	<div><div></div></div> 0.5%
7	Strongly disagree	32	<div><div></div></div> 0.4%
97	No answer	48	<div><div></div></div> 0.6%
98	Not asked	6473	<div><div></div></div> 75.2%
Sysmiss		1	
Warning: these figures indicate the number of cases found in the data file. They cannot be interpreted as summary statistics of the population of interest.			

# r8mi7_3: Statement: Western European and Muslim ways of life incompatible				
Information	[Type= discrete] [Format=numeric] [Range= 1-7] [Missing=*]			
Statistics [NW/ W]	[Valid=8612 /-] [Invalid=1 /-]			
Pre-question	To what extent do you agree or disagree with the following statement:			
Literal question	Western European and Muslim ways of life are incompatible.			
Interviewer's instructions	[Asked if v=4.]			
Notes	Vesteuropeiske og muslimske måter å leve på er uforenlige. (Hvor enig eller uenig er du i følgende utsagn:)			
Value	Label	Cases	Percentage	
1	Strongly agree	193	<div><div></div></div>	2.2%
2	Agree	259	<div><div></div></div>	3.0%
3	Agree somewhat	416	<div><div></div></div>	4.8%
4	Neither agree nor disagree	353	<div><div></div></div>	4.1%
5	Disagree somewhat	342	<div><div></div></div>	4.0%
6	Disagree	429	<div><div></div></div>	5.0%
7	Strongly disagree	97	<div><div></div></div>	1.1%
97	No answer	50	<div><div></div></div>	0.6%
98	Not asked	6473	<div><div></div></div>	75.2%
Sysmiss		1		
Warning: these figures indicate the number of cases found in the data file. They cannot be interpreted as summary statistics of the population of interest.				
# r8mi7_4: Statement: Most Muslims in Norway respect other cultures				
Information	[Type= discrete] [Format=numeric] [Range= 1-7] [Missing=*]			
Statistics [NW/ W]	[Valid=8612 /-] [Invalid=1 /-]			
Pre-question	To what extent do you agree or disagree with the following statement:			
Literal question	Most Muslims in Norway respect other cultures.			
Interviewer's instructions	[Asked if v=4.]			
Notes	De fleste muslimer i Norge respekterer andre kulturer. (Hvor enig eller uenig er du i følgende utsagn:)			
Value	Label	Cases	Percentage	
1	Strongly agree	113	<div><div></div></div>	1.3%
2	Agree	563	<div><div></div></div>	6.5%
3	Agree somewhat	412	<div><div></div></div>	4.8%
4	Neither agree nor disagree	377	<div><div></div></div>	4.4%
5	Disagree somewhat	281	<div><div></div></div>	3.3%
6	Disagree	199	<div><div></div></div>	2.3%
7	Strongly disagree	145	<div><div></div></div>	1.7%
97	No answer	49	<div><div></div></div>	0.6%
98	Not asked	6473	<div><div></div></div>	75.2%
Sysmiss		1		
Warning: these figures indicate the number of cases found in the data file. They cannot be interpreted as summary statistics of the population of interest.				
# r8mi7_5: Statement: Muslims in Norway raise children in an authoritarian way				
Information	[Type= discrete] [Format=numeric] [Range= 1-7] [Missing=*]			
Statistics [NW/ W]	[Valid=8612 /-] [Invalid=1 /-]			
Pre-question	To what extent do you agree or disagree with the following statement:			
Literal question	Muslims in Norway raise their children in an authoritarian way.			
Interviewer's instructions	[Asked if v=4.]			

# r8mi7_5: Statement: Muslims in Norway raise children in an authoritarian way				
Notes		Muslimer i Norge oppdrar sine barn på en autoritær måte. (Hvor enig eller uenig er du i følgende utsagn:)		
Value	Label	Cases	Percentage	
1	Strongly agree	148	<div><div></div></div>	1.7%
2	Agree	416	<div><div></div></div>	4.8%
3	Agree somewhat	539	<div><div></div></div>	6.3%
4	Neither agree nor disagree	781	<div><div></div></div>	9.1%
5	Disagree somewhat	109	<div><div></div></div>	1.3%
6	Disagree	63	<div><div></div></div>	0.7%
7	Strongly disagree	29	<div><div></div></div>	0.3%
97	No answer	54	<div><div></div></div>	0.6%
98	Not asked	6473	<div><div></div></div>	75.2%
Sysmiss		1		
Warning: these figures indicate the number of cases found in the data file. They cannot be interpreted as summary statistics of the population of interest.				
# r8mi8_1: How fitting is description of you: Important for me to be unprejudiced in regard to Muslims				
Information		[Type= discrete] [Format=numeric] [Range= 1-7] [Missing=*]		
Statistics [NW/ W]		[Valid=8612 /-] [Invalid=1 /-]		
Pre-question		How well or poorly would you say that the following descriptions apply to you:		
Literal question		It is important for me personally to be unprejudiced in regard to Muslims.		
Interviewer's instructions		[Asked if v=4.]		
Notes		Det er viktig for meg personlig å være fordomsfri overfor muslimer (Hvor godt eller dårlig vil du si følgende beskriv		
Value	Label	Cases	Percentage	
1	Very good	281	<div><div></div></div>	3.3%
2	Good	667	<div><div></div></div>	7.7%
3	Somewhat good	432	<div><div></div></div>	5.0%
4	Neither good nor bad	453	<div><div></div></div>	5.3%
5	Somewhat bad	126	<div><div></div></div>	1.5%
6	Bad	73	<div><div></div></div>	0.8%
7	Very bad	32	<div><div></div></div>	0.4%
97	No answer	75	<div><div></div></div>	0.9%
98	Not asked	6473	<div><div></div></div>	75.2%
Sysmiss		1		
Warning: these figures indicate the number of cases found in the data file. They cannot be interpreted as summary statistics of the population of interest.				
# r8mi8_2: How fitting is description of you: Feel guilty if I think negatively about Muslims				
Information		[Type= discrete] [Format=numeric] [Range= 1-7] [Missing=*]		
Statistics [NW/ W]		[Valid=8612 /-] [Invalid=1 /-]		
Pre-question		How well or poorly would you say that the following descriptions apply to you:		
Literal question		I feel guilty if I think negatively about Muslims.		
Interviewer's instructions		[Asked if v=4.]		
Notes		Jeg føler skyld dersom jeg tenker negativt om muslimer (Hvor godt eller dårlig vil du si følgende beskrivelser passer		
Value	Label	Cases	Percentage	
1	Very good	90	<div><div></div></div>	1.0%
2	Good	240	<div><div></div></div>	2.8%
3	Somewhat good	325	<div><div></div></div>	3.8%

# r8mi8_2: How fitting is description of you: Feel guilty if I think negatively about Muslims			
Value	Label	Cases	Percentage
4	Neither good nor bad	652	<div><div></div></div> 7.6%
5	Somewhat bad	259	<div><div></div></div> 3.0%
6	Bad	317	<div><div></div></div> 3.7%
7	Very bad	174	<div><div></div></div> 2.0%
97	No answer	82	<div><div></div></div> 1.0%
98	Not asked	6473	<div><div></div></div> 75.2%
Sysmiss		1	
Warning: these figures indicate the number of cases found in the data file. They cannot be interpreted as summary statistics of the population of interest.			
# r8mi8_3: How fitting is description of you: Try to be unprejudiced in regard to Muslims due to own convictions			
Information	[Type= discrete] [Format=numeric] [Range= 1-7] [Missing=*]		
Statistics [NW/ W]	[Valid=8612 /-] [Invalid=1 /-]		
Pre-question	How well or poorly would you say that the following descriptions apply to you:		
Literal question	I try to be unprejudiced in regard to Muslims due to my own convictions.		
Interviewer's instructions	[Asked if v=4.]		
Notes	Jeg prøver å være fordomsfri overfor muslimer på grunn av min egen overbevisning (Hvor godt eller dårlig vil du si f		
Value	Label	Cases	Percentage
1	Very good	186	<div><div></div></div> 2.2%
2	Good	593	<div><div></div></div> 6.9%
3	Somewhat good	430	<div><div></div></div> 5.0%
4	Neither good nor bad	550	<div><div></div></div> 6.4%
5	Somewhat bad	112	<div><div></div></div> 1.3%
6	Bad	106	<div><div></div></div> 1.2%
7	Very bad	70	<div><div></div></div> 0.8%
97	No answer	92	<div><div></div></div> 1.1%
98	Not asked	6473	<div><div></div></div> 75.2%
Sysmiss		1	
Warning: these figures indicate the number of cases found in the data file. They cannot be interpreted as summary statistics of the population of interest.			
# r8mi8_4: How fitting is description of you: Do not want to appear racist, not even to myself			
Information	[Type= discrete] [Format=numeric] [Range= 1-7] [Missing=*]		
Statistics [NW/ W]	[Valid=8612 /-] [Invalid=1 /-]		
Pre-question	How well or poorly would you say that the following descriptions apply to you:		
Literal question	I do not want to appear to be racist, not even to myself.		
Interviewer's instructions	[Asked if v=4.]		
Notes	Jeg vil ikke fremstå som rasistisk, ikke engang overfor meg selv (Hvor godt eller dårlig vil du si følgende beskrivels		
Value	Label	Cases	Percentage
1	Very good	422	<div><div></div></div> 4.9%
2	Good	637	<div><div></div></div> 7.4%
3	Somewhat good	327	<div><div></div></div> 3.8%
4	Neither good nor bad	432	<div><div></div></div> 5.0%
5	Somewhat bad	102	<div><div></div></div> 1.2%
6	Bad	78	<div><div></div></div> 0.9%
7	Very bad	58	<div><div></div></div> 0.7%

# r8mi8_4: How fitting is description of you: Do not want to appear racist, not even to myself			
Value	Label	Cases	Percentage
97	No answer	83	1.0%
98	Not asked	6473	75.2%
Sysmiss		1	
Warning: these figures indicate the number of cases found in the data file. They cannot be interpreted as summary statistics of the population of interest.			
# r8dvby3: Extent of fear for new terrorist attack in Norway			
Information	[Type= discrete] [Format=numeric] [Range= 1-5] [Missing=*]		
Statistics [NW/ W]	[Valid=8612 /-] [Invalid=1 /-]		
Literal question	To what extent do you fear that there will be a new terrorist attack in Norway?		
Interviewer's instructions	[Asked if v=4 and u!=4.]		
Value	Label	Cases	Percentage
1	Not at all	120	1.4%
2	Slightly	643	7.5%
3	Somewhat	715	8.3%
4	To a great extent	246	2.9%
5	To a very great extent	121	1.4%
97	No answer	11	0.1%
98	Not asked	6756	78.4%
Sysmiss		1	
Warning: these figures indicate the number of cases found in the data file. They cannot be interpreted as summary statistics of the population of interest.			
# r8rflykt_panel_1: Contribution refugee situation: Donation			
Information	[Type= discrete] [Format=numeric] [Range= 1-1] [Missing=*]		
Statistics [NW/ W]	[Valid=8612 /-] [Invalid=1 /-]		
Pre-question	<p>Many refugees and asylum seekers have come to Norway in the course of the last years. During the last 12 months, have you made any of the following contributions in connection with the refugee situation?</p> <p>More than one answer possible</p>		
Literal question	Donation (e.g. money/clothing/equipment)		
Interviewer's instructions	[Asked if R8FRflykt_filter=1. Asked to respondents that have responded on same question in previous wave(s).]		
Notes	Donasjon (f.eks. pengegaver/klær/utstyr) (I løpet av de siste årene har det kommet mange flyktninger og asylsøkere ti		
Value	Label	Cases	Percentage
0		600	7.0%
1	Donation (e.g. money/clothing/equipment)	280	3.3%
97	No answer	10	0.1%
98	Not asked	7722	89.7%
Sysmiss		1	
Warning: these figures indicate the number of cases found in the data file. They cannot be interpreted as summary statistics of the population of interest.			
# r8rflykt_panel_2: Contribution refugee situation: Physical contribution			
Information	[Type= discrete] [Format=numeric] [Range= 1-1] [Missing=*]		
Statistics [NW/ W]	[Valid=8612 /-] [Invalid=1 /-]		
Pre-question	<p>Many refugees and asylum seekers have come to Norway in the course of the last years. During the last 12 months, have you made any of the following contributions in connection with the refugee situation?</p> <p>More than one answer possible</p>		
Literal question	Physical contribution (e.g. given out food/clothing/equipment directly to refugees)		

# r8frflykt_panel_2: Contribution refugee situation: Physical contribution			
Interviewer's instructions	[Asked if R8FRflykt_filter=1. Asked to respondents that have responded on same question in previous wave(s).]		
Notes	Fysisk (f.eks. delt ut mat/klær/utstyr direkte til flyktningene) (I løpet av de siste årene har det kommet mange flykt)		
Value	Label	Cases	Percentage
0		851	<div><div></div></div> 9.9%
1	Physical contribution (e.g. given out food/clothing/equipment directly to refugees)	29	<div><div></div></div> 0.3%
97	No answer	10	<div><div></div></div> 0.1%
98	Not asked	7722	<div><div></div></div> 89.7%
Sysmiss		1	
Warning: these figures indicate the number of cases found in the data file. They cannot be interpreted as summary statistics of the population of interest.			
# r8frflykt_panel_3: Contribution refugee situation: Administrative contribution			
Information	[Type= discrete] [Format=numeric] [Range= 1-1] [Missing=*]		
Statistics [NW/ W]	[Valid=8612 /-] [Invalid=1 /-]		
Pre-question	<p>Many refugees and asylum seekers have come to Norway in the course of the last years. During the last 12 months, have you made any of the following contributions in connection with the refugee situation?</p> <p>More than one answer possible</p>		
Literal question	Administrative contribution (e.g. coordinated action/information work)		
Interviewer's instructions	[Asked if R8FRflykt_filter=1. Asked to respondents that have responded on same question in previous wave(s).]		
Notes	Administrativt (f.eks. koordinert handling/informasjonsarbeid) (I løpet av de siste årene har det kommet mange flyktnin		
Value	Label	Cases	Percentage
0		859	<div><div></div></div> 10.0%
1	Administrative contribution (e.g. coordinated action/information work)	21	<div><div></div></div> 0.2%
97	No answer	10	<div><div></div></div> 0.1%
98	Not asked	7722	<div><div></div></div> 89.7%
Sysmiss		1	
Warning: these figures indicate the number of cases found in the data file. They cannot be interpreted as summary statistics of the population of interest.			
# r8frflykt_panel_4: Contribution refugee situation: Other form of contribution			
Information	[Type= discrete] [Format=numeric] [Range= 1-1] [Missing=*]		
Statistics [NW/ W]	[Valid=8612 /-] [Invalid=1 /-]		
Pre-question	<p>Many refugees and asylum seekers have come to Norway in the course of the last years. During the last 12 months, have you made any of the following contributions in connection with the refugee situation?</p> <p>More than one answer possible</p>		
Literal question	Other form of contribution; specify:		
Interviewer's instructions	[Asked if R8FRflykt_filter=1. Asked to respondents that have responded on same question in previous wave(s).]		
Notes	Annen form for innsats, spesifiser: (I løpet av de siste årene har det kommet mange flyktninger og asylsøkere til Norg		
Value	Label	Cases	Percentage
0		829	<div><div></div></div> 9.6%
1	Other form of contribution; specify:	51	<div><div></div></div> 0.6%
97	No answer	10	<div><div></div></div> 0.1%
98	Not asked	7722	<div><div></div></div> 89.7%
Sysmiss		1	
Warning: these figures indicate the number of cases found in the data file. They cannot be interpreted as summary statistics of the population of interest.			

# r8rflykt_panel_4_other: Contribution refugee situation: Other form of contribution [anonymized]			
Information	[Type= discrete] [Format=character] [Missing=*]		
Statistics [NW/ W]	[Valid=0 -/]		
Pre-question	Many refugees and asylum seekers have come to Norway in the course of the last years. During the last 12 months, have you made any of the following contributions in connection with the refugee situation? More than one answer possible		
Literal question	Other form of contribution, specify:		
Interviewer's instructions	[Asked if R8FRflykt_filter=1. Asked to respondents that have responded on same question in previous wave(s).] [Data withheld for the sake of anonymity]		
Notes	Annen form for innsats, spesifiser: (I løpet av de siste årene har det kommet mange flyktninger og asylsøkere til Norg		
# r8rflykt_panel_5: Contribution refugee situation: No, none of these			
Information	[Type= discrete] [Format=numeric] [Range= 1-1] [Missing=*]		
Statistics [NW/ W]	[Valid=8612 -/] [Invalid=1 -/]		
Pre-question	Many refugees and asylum seekers have come to Norway in the course of the last years. During the last 12 months, have you made any of the following contributions in connection with the refugee situation? More than one answer possible		
Literal question	No, none of these		
Interviewer's instructions	[Asked if R8FRflykt_filter=1. Asked to respondents that have responded on same question in previous wave(s).]		
Notes	Nei, ingen av disse (I løpet av de siste årene har det kommet mange flyktninger og asylsøkere til Norge. Har du i løp		
Value	Label	Cases	Percentage
0		336	<div><div></div></div> 3.9%
1	No, none of these	544	<div><div></div></div> 6.3%
97	No answer	10	<div><div></div></div> 0.1%
98	Not asked	7722	<div><div></div></div> 89.7%
Sysmiss		1	
Warning: these figures indicate the number of cases found in the data file. They cannot be interpreted as summary statistics of the population of interest.			
# r8rflykt_1_panel_1: What kind of contribution: Gave money			
Information	[Type= discrete] [Format=numeric] [Range= 1-1] [Missing=*]		
Statistics [NW/ W]	[Valid=8612 -/] [Invalid=1 -/]		
Pre-question	What kind of contribution was this? More than one answer possible		
Literal question	Gave money		
Interviewer's instructions	[Asked if R8FRflykt_panel_5!=1. Asked to respondents that have responded on same question in previous wave(s).]		
Value	Label	Cases	Percentage
0		101	<div><div></div></div> 1.2%
1	Gave money	229	<div><div></div></div> 2.7%
97	No answer	0	
98	Not asked	8282	<div><div></div></div> 96.2%
Sysmiss		1	
Warning: these figures indicate the number of cases found in the data file. They cannot be interpreted as summary statistics of the population of interest.			
# r8rflykt_1_panel_2: What kind of contribution: Gave clothing/equipment/food			
Information	[Type= discrete] [Format=numeric] [Range= 1-1] [Missing=*]		
Statistics [NW/ W]	[Valid=8612 -/] [Invalid=1 -/]		

# r8frflykt_1_panel_2: What kind of contribution: Gave clothing/equipment/food			
Pre-question	What kind of contribution was this? More than one answer possible		
Literal question	Gave clothing/equipment/food		
Interviewer's instructions	[Asked if R8FRflykt_panel_5!=1. Asked to respondents that have responded on same question in previous wave(s).]		
Value	Label	Cases	Percentage
0		181	2.1%
1	Gave clothing/equipment/food	149	1.7%
97	No answer	0	
98	Not asked	8282	96.2%
Sysmiss		1	
Warning: these figures indicate the number of cases found in the data file. They cannot be interpreted as summary statistics of the population of interest.			
# r8frflykt_1_panel_3: What kind of contribution: Gave out clothing/equipment/food directly to refugees			
Information	[Type= discrete] [Format=numeric] [Range= 1-1] [Missing=*]		
Statistics [NW/ W]	[Valid=8612 /-] [Invalid=1 /-]		
Pre-question	What kind of contribution was this? More than one answer possible		
Literal question	Gave out clothing/equipment/food directly to refugees		
Interviewer's instructions	[Asked if R8FRflykt_panel_5!=1. Asked to respondents that have responded on same question in previous wave(s).]		
Notes	Delt ut klær/utstyr/mat direkte til flyktninger (Hva slags innsats dreide dette seg om?)		
Value	Label	Cases	Percentage
0		316	3.7%
1	Gave out clothing/equipment/food directly to refugees	14	0.2%
97	No answer	0	
98	Not asked	8282	96.2%
Sysmiss		1	
Warning: these figures indicate the number of cases found in the data file. They cannot be interpreted as summary statistics of the population of interest.			
# r8frflykt_1_panel_4: What kind of contribution: Acted as a refugee guide			
Information	[Type= discrete] [Format=numeric] [Range= 1-1] [Missing=*]		
Statistics [NW/ W]	[Valid=8612 /-] [Invalid=1 /-]		
Pre-question	What kind of contribution was this? More than one answer possible		
Literal question	Acted as a refugee guide		
Interviewer's instructions	[Asked if R8FRflykt_panel_5!=1. Asked to respondents that have responded on same question in previous wave(s).]		
Value	Label	Cases	Percentage
0		326	3.8%
1	Acted as a refugee guide	4	0.0%
97	No answer	0	
98	Not asked	8282	96.2%
Sysmiss		1	
Warning: these figures indicate the number of cases found in the data file. They cannot be interpreted as summary statistics of the population of interest.			
# r8frflykt_1_panel_5: What kind of contribution: Acted as visiting friend/social contact			
Information	[Type= discrete] [Format=numeric] [Range= 1-1] [Missing=*]		
Statistics [NW/ W]	[Valid=8612 /-] [Invalid=1 /-]		
Pre-question	What kind of contribution was this?		

# r8rflykt_1_panel_5: What kind of contribution: Acted as visiting friend/social contact			
	More than one answer possible		
Literal question	Acted as visiting friend/social contact		
Interviewer's instructions	[Asked if R8FRflykt_panel_5!=1. Asked to respondents that have responded on same question in previous wave(s).]		
Value	Label	Cases	Percentage
0		307	3.6%
1	Acted as visiting friend/social contact	23	0.3%
97	No answer	0	
98	Not asked	8282	96.2%
Sysmiss		1	
Warning: these figures indicate the number of cases found in the data file. They cannot be interpreted as summary statistics of the population of interest.			
# r8rflykt_1_panel_6: What kind of contribution: Helped with homework/lessons			
Information	[Type= discrete] [Format=numeric] [Range= 1-1] [Missing=*]		
Statistics [NW/ W]	[Valid=8612 /-] [Invalid=1 /-]		
Pre-question	What kind of contribution was this? More than one answer possible		
Literal question	Helped with homework/lessons		
Interviewer's instructions	[Asked if R8FRflykt_panel_5!=1. Asked to respondents that have responded on same question in previous wave(s).]		
Value	Label	Cases	Percentage
0		320	3.7%
1	Helped with homework/lessons	10	0.1%
97	No answer	0	
98	Not asked	8282	96.2%
Sysmiss		1	
Warning: these figures indicate the number of cases found in the data file. They cannot be interpreted as summary statistics of the population of interest.			
# r8rflykt_1_panel_7: What kind of contribution: Organised gatherings			
Information	[Type= discrete] [Format=numeric] [Range= 1-1] [Missing=*]		
Statistics [NW/ W]	[Valid=8612 /-] [Invalid=1 /-]		
Pre-question	What kind of contribution was this? More than one answer possible		
Literal question	Organised gatherings		
Interviewer's instructions	[Asked if R8FRflykt_panel_5!=1. Asked to respondents that have responded on same question in previous wave(s).]		
Value	Label	Cases	Percentage
0		314	3.6%
1	Organised gatherings	16	0.2%
97	No answer	0	
98	Not asked	8282	96.2%
Sysmiss		1	
Warning: these figures indicate the number of cases found in the data file. They cannot be interpreted as summary statistics of the population of interest.			
# r8rflykt_1_panel_8: What kind of contribution: Helped with teaching Norwegian/other teaching			
Information	[Type= discrete] [Format=numeric] [Range= 1-1] [Missing=*]		
Statistics [NW/ W]	[Valid=8612 /-] [Invalid=1 /-]		
Pre-question	What kind of contribution was this? More than one answer possible		
Literal question	Helped with teaching Norwegian/other teaching		

# r8frflykt_1_panel_8: What kind of contribution: Helped with teaching Norwegian/other teaching			
Interviewer's instructions		[Asked if R8FRflykt_panel_5!=1. Asked to respondents that have responded on same question in previous wave(s).]	
Notes		Bidratt med norskoppl�ring/annen undervisning (Hva slags innsats dreide dette seg om?)	
Value	Label	Cases	Percentage
0		302	3.5%
1	Helped with teaching Norwegian/other teaching	28	0.3%
97	No answer	0	
98	Not asked	8282	96.2%
Sysmiss		1	
Warning: these figures indicate the number of cases found in the data file. They cannot be interpreted as summary statistics of the population of interest.			
# r8frflykt_1_panel_9: What kind of contribution: Helped with organisation and activities			
Information		[Type= discrete] [Format=numeric] [Range= 1-1] [Missing=*]	
Statistics [NW/ W]		[Valid=8612 /-] [Invalid=1 /-]	
Pre-question		What kind of contribution was this? More than one answer possible	
Literal question		Helped with organisation and activities (e.g. at asylum seekers' centre)	
Interviewer's instructions		[Asked if R8FRflykt_panel_5!=1. Asked to respondents that have responded on same question in previous wave(s).]	
Notes		Bidratt med organisering og aktiviteter (f.eks. p� asyilmottak) (Hva slags innsats dreide dette seg om?)	
Value	Label	Cases	Percentage
0		314	3.6%
1	Helped with organisation and activities (e.g. at asylum seekers' centre)	16	0.2%
97	No answer	0	
98	Not asked	8282	96.2%
Sysmiss		1	
Warning: these figures indicate the number of cases found in the data file. They cannot be interpreted as summary statistics of the population of interest.			
# r8frflykt_1_panel_10: What kind of contribution: Housed refugees at home			
Information		[Type= discrete] [Format=numeric] [Range= 1-1] [Missing=*]	
Statistics [NW/ W]		[Valid=8612 /-] [Invalid=1 /-]	
Pre-question		What kind of contribution was this? More than one answer possible	
Literal question		Housed refugees at home	
Interviewer's instructions		[Asked if R8FRflykt_panel_5!=1. Asked to respondents that have responded on same question in previous wave(s).]	
Value	Label	Cases	Percentage
0		322	3.7%
1	Housed refugees at home	8	0.1%
97	No answer	0	
98	Not asked	8282	96.2%
Sysmiss		1	
Warning: these figures indicate the number of cases found in the data file. They cannot be interpreted as summary statistics of the population of interest.			
# r8frflykt_1_panel_11: What kind of contribution: Administered/coordinated volunteers			
Information		[Type= discrete] [Format=numeric] [Range= 1-1] [Missing=*]	
Statistics [NW/ W]		[Valid=8612 /-] [Invalid=1 /-]	
Pre-question		What kind of contribution was this? More than one answer possible	

# r8frflykt_1_panel_11: What kind of contribution: Administered/coordinated volunteers			
Literal question		Administered/coordinated volunteers	
Interviewer's instructions		[Asked if R8FRflykt_panel_5!=1. Asked to respondents that have responded on same question in previous wave(s).]	
Value	Label	Cases	Percentage
0		321	3.7%
1	Administered/coordinated volunteers	9	0.1%
97	No answer	0	
98	Not asked	8282	96.2%
Sysmiss		1	
Warning: these figures indicate the number of cases found in the data file. They cannot be interpreted as summary statistics of the population of interest.			
# r8frflykt_1_panel_12: What kind of contribution: Information work			
Information		[Type= discrete] [Format=numeric] [Range= 1-1] [Missing=*]	
Statistics [NW/ W]		[Valid=8612 /-] [Invalid=1 /-]	
Pre-question		What kind of contribution was this? More than one answer possible	
Literal question		Information work	
Interviewer's instructions		[Asked if R8FRflykt_panel_5!=1. Asked to respondents that have responded on same question in previous wave(s).]	
Value	Label	Cases	Percentage
0		319	3.7%
1	Information work	11	0.1%
97	No answer	0	
98	Not asked	8282	96.2%
Sysmiss		1	
Warning: these figures indicate the number of cases found in the data file. They cannot be interpreted as summary statistics of the population of interest.			
# r8frflykt_1_panel_13: What kind of contribution: Editing/moderating websites			
Information		[Type= discrete] [Format=numeric] [Range= 1-1] [Missing=*]	
Statistics [NW/ W]		[Valid=8612 /-] [Invalid=1 /-]	
Pre-question		What kind of contribution was this? More than one answer possible	
Literal question		Editing/moderating websites (inc. social media)	
Interviewer's instructions		[Asked if R8FRflykt_panel_5!=1. Asked to respondents that have responded on same question in previous wave(s).]	
Notes		Redigering/moderering av nettsider (inkl. sosiale medier) (Hva slags innsats dreide dette seg om?)	
Value	Label	Cases	Percentage
0		328	3.8%
1	Editing/moderating websites (inc. social media)	2	0.0%
97	No answer	0	
98	Not asked	8282	96.2%
Sysmiss		1	
Warning: these figures indicate the number of cases found in the data file. They cannot be interpreted as summary statistics of the population of interest.			
# r8frflykt_1_panel_14: What kind of contribution: Other			
Information		[Type= discrete] [Format=numeric] [Range= 1-1] [Missing=*]	
Statistics [NW/ W]		[Valid=8612 /-] [Invalid=1 /-]	
Pre-question		What kind of contribution was this? More than one answer possible	

# r8frflykt_1_panel_14: What kind of contribution: Other			
Literal question		Other, specify:	
Interviewer's instructions		[Asked if R8FRflykt_panel_5!=1. Asked to respondents that have responded on same question in previous wave(s).]	
Value	Label	Cases	Percentage
0		314	<div><div></div></div> 3.6%
1	Other, specify:	16	<div><div></div></div> 0.2%
97	No answer	0	
98	Not asked	8282	<div><div></div></div> 96.2%
Sysmiss		1	
Warning: these figures indicate the number of cases found in the data file. They cannot be interpreted as summary statistics of the population of interest.			
# r8frflykt_1_panel_14_other: What kind of contribution: Other [anonymized]			
Information		[Type= discrete] [Format=character] [Missing=*]	
Statistics [NW/ W]		[Valid=0 /-]	
Pre-question		What kind of contribution was this? More than one answer possible	
Literal question		Other, specify:	
Interviewer's instructions		[Asked if R8FRflykt_panel_5!=1. Asked to respondents that have responded on same question in previous wave(s).] [Data withheld for the sake of anonymity]	
# r8frflykt_2_panel_1: Voluntary work for whom, refugee situation: Traditional voluntary organisation			
Information		[Type= discrete] [Format=numeric] [Range= 1-1] [Missing=*]	
Statistics [NW/ W]		[Valid=8612 /-] [Invalid=1 /-]	
Pre-question		For whom did you perform voluntary work in connection with the refugee situation? More than one answer possible	
Literal question		A traditional voluntary organisation (e.g. Red Cross, Norwegian People's Aid)	
Interviewer's instructions		[Asked if R8FRflykt_panel_5!=1. Asked to respondents that have responded on same question in previous wave(s).]	
Notes		En tradisjonell frivillig organisasjon (f.eks. Røde Kors, Norsk Folkehjelp) (I regi av hvem har du utført frivillig inn	
Value	Label	Cases	Percentage
0		129	<div><div></div></div> 1.5%
1	A traditional voluntary organisation (e.g. Red Cross, Norwegian People's Aid)	201	<div><div></div></div> 2.3%
97	No answer	0	
98	Not asked	8282	<div><div></div></div> 96.2%
Sysmiss		1	
Warning: these figures indicate the number of cases found in the data file. They cannot be interpreted as summary statistics of the population of interest.			
# r8frflykt_2_panel_2: Voluntary work for whom, refugee situation: Newly-formed initiative/organisation			
Information		[Type= discrete] [Format=numeric] [Range= 1-1] [Missing=*]	
Statistics [NW/ W]		[Valid=8612 /-] [Invalid=1 /-]	
Pre-question		For whom did you perform voluntary work in connection with the refugee situation? More than one answer possible	
Literal question		A newly-formed initiative/organisation (e.g. Refugees Welcome to Norway, Drop in the Ocean)	
Interviewer's instructions		[Asked if R8FRflykt_panel_5!=1. Asked to respondents that have responded on same question in previous wave(s).]	
Notes		Et nylig opprettet initiativ/organisasjon (f.eks. Refugees Welcome to Norway, Dråpen i havet) (I regi av hvem har du utf	

# r8frflykt_2_panel_2: Voluntary work for whom, refugee situation: Newly-formed initiative/organisation			
Value	Label	Cases	Percentage
0		306	<div><div></div></div> 3.6%
1	A newly-formed initiative/organisation (e.g. Refugees Welcome to Norway, Drop in the Ocean)	24	<div><div></div></div> 0.3%
97	No answer	0	
98	Not asked	8282	<div><div></div></div> 96.2%
Sysmiss		1	
Warning: these figures indicate the number of cases found in the data file. They cannot be interpreted as summary statistics of the population of interest.			
# r8frflykt_2_panel_3: Voluntary work for whom, refugee situation: Public body			
Information	[Type= discrete] [Format=numeric] [Range= 1-1] [Missing=*]		
Statistics [NW/ W]	[Valid=8612 /-] [Invalid=1 /-]		
Pre-question	For whom did you perform voluntary work in connection with the refugee situation? More than one answer possible		
Literal question	A public body (municipality, agency etc.)		
Interviewer's instructions	[Asked if R8FRflykt_panel_5!=1. Asked to respondents that have responded on same question in previous wave(s).]		
Notes	En offentlig virksomhet (kommune, etat, e.l.) (I regi av hvem har du utført frivillig innsats i forbindelse med flyktnin		
Value	Label	Cases	Percentage
0		289	<div><div></div></div> 3.4%
1	A public body (municipality, agency etc.)	41	<div><div></div></div> 0.5%
97	No answer	0	
98	Not asked	8282	<div><div></div></div> 96.2%
Sysmiss		1	
Warning: these figures indicate the number of cases found in the data file. They cannot be interpreted as summary statistics of the population of interest.			
# r8frflykt_2_panel_4: Voluntary work for whom, refugee situation: Private body			
Information	[Type= discrete] [Format=numeric] [Range= 1-1] [Missing=*]		
Statistics [NW/ W]	[Valid=8612 /-] [Invalid=1 /-]		
Pre-question	For whom did you perform voluntary work in connection with the refugee situation? More than one answer possible		
Literal question	A private body		
Interviewer's instructions	[Asked if R8FRflykt_panel_5!=1. Asked to respondents that have responded on same question in previous wave(s).]		
Notes	En privat virksomhet (I regi av hvem har du utført frivillig innsats i forbindelse med flyktningssituasjonen?)		
Value	Label	Cases	Percentage
0		285	<div><div></div></div> 3.3%
1	A private body	45	<div><div></div></div> 0.5%
97	No answer	0	
98	Not asked	8282	<div><div></div></div> 96.2%
Sysmiss		1	
Warning: these figures indicate the number of cases found in the data file. They cannot be interpreted as summary statistics of the population of interest.			
# r8frflykt_2_panel_5: Voluntary work for whom, refugee situation: Asylum seekers' centre			
Information	[Type= discrete] [Format=numeric] [Range= 1-1] [Missing=*]		
Statistics [NW/ W]	[Valid=8612 /-] [Invalid=1 /-]		
Pre-question	For whom did you perform voluntary work in connection with the refugee situation?		

# r8frflykt_2_panel_5: Voluntary work for whom, refugee situation: Asylum seekers' centre			
	More than one answer possible		
Literal question	An asylum seekers' centre (public or private)		
Interviewer's instructions	[Asked if R8FRflykt_panel_5!=1. Asked to respondents that have responded on same question in previous wave(s).]		
Notes	Et asylmottak (privat eller offentlig) (I regi av hvem har du utført frivillig innsats i forbindelse med flyktningssituas		
Value	Label	Cases	Percentage
0		319	3.7%
1	An asylum seekers' centre (public or private)	11	0.1%
97	No answer	0	
98	Not asked	8282	96.2%
Sysmiss		1	
Warning: these figures indicate the number of cases found in the data file. They cannot be interpreted as summary statistics of the population of interest.			
# r8frflykt_2_panel_6: Voluntary work for whom, refugee situation: On own initiative/together with friends and family			
Information	[Type= discrete] [Format=numeric] [Range= 1-1] [Missing=*]		
Statistics [NW/ W]	[Valid=8612 /-] [Invalid=1 /-]		
Pre-question	For whom did you perform voluntary work in connection with the refugee situation? More than one answer possible		
Literal question	Organised work on own initiative/together with friends and family		
Interviewer's instructions	[Asked if R8FRflykt_panel_5!=1. Asked to respondents that have responded on same question in previous wave(s).]		
Notes	Organiserte arbeidet på egenhånd/sammen med kjente (I regi av hvem har du utført frivillig innsats i forbindelse med f		
Value	Label	Cases	Percentage
0		308	3.6%
1	Organised work on own initiative/together with friends and family	22	0.3%
97	No answer	0	
98	Not asked	8282	96.2%
Sysmiss		1	
Warning: these figures indicate the number of cases found in the data file. They cannot be interpreted as summary statistics of the population of interest.			
# r8frflykt_2_panel_7: Voluntary work for whom, refugee situation: Other			
Information	[Type= discrete] [Format=numeric] [Range= 1-1] [Missing=*]		
Statistics [NW/ W]	[Valid=8612 /-] [Invalid=1 /-]		
Pre-question	For whom did you perform voluntary work in connection with the refugee situation? More than one answer possible		
Literal question	Other, specify:		
Interviewer's instructions	[Asked if R8FRflykt_panel_5!=1. Asked to respondents that have responded on same question in previous wave(s).]		
Notes	Annet, spesifiser: (I regi av hvem har du utført frivillig innsats i forbindelse med flyktningssituasjonen?)		
Value	Label	Cases	Percentage
0		303	3.5%
1	Other, specify:	27	0.3%
97	No answer	0	
98	Not asked	8282	96.2%
Sysmiss		1	
Warning: these figures indicate the number of cases found in the data file. They cannot be interpreted as summary statistics of the population of interest.			

# r8frflykt_2_panel_7_other: Voluntary work for whom, refugee situation: Other [anonymized]			
Information		[Type= discrete] [Format=character] [Missing=*]	
Statistics [NW/ W]		[Valid=0 /-]	
Pre-question		For whom did you perform voluntary work in connection with the refugee situation? More than one answer possible	
Literal question		Other, specify:	
Interviewer's instructions		[Asked if R8FRflykt_panel_5!=1. Asked to respondents that have responded on same question in previous wave(s).] [Data withheld for the sake of anonymity]	
Notes		Annet, spesifiser: (I regi av hvem har du utført frivillig innsats i forbindelse med flyktnings situasjonen?)	
# r8frflykt_3_panel_1: How did you become a volunteer: Invited by organisation			
Information		[Type= discrete] [Format=numeric] [Range= 1-1] [Missing=*]	
Statistics [NW/ W]		[Valid=8612 /-] [Invalid=1 /-]	
Pre-question		How did it come about that you did voluntary work for refugees? More than one answer possible	
Literal question		Was invited by an organisation	
Interviewer's instructions		[Asked if R8FRflykt_panel_5!=1. Asked to respondents that have responded on same question in previous wave(s).]	
Notes		Ble invitert av en organisasjon (Hvordan hadde det seg at du engasjerte deg frivillig for flyktninger?)	
Value	Label	Cases	Percentage
0		229	<div><div></div></div> 2.7%
1	Was invited by an organisation	101	<div><div></div></div> 1.2%
97	No answer	0	
98	Not asked	8282	<div><div></div></div> 96.2%
Sysmiss		1	
Warning: these figures indicate the number of cases found in the data file. They cannot be interpreted as summary statistics of the population of interest.			
# r8frflykt_3_panel_2: How did you become a volunteer: Invited via Facebook group			
Information		[Type= discrete] [Format=numeric] [Range= 1-1] [Missing=*]	
Statistics [NW/ W]		[Valid=8612 /-] [Invalid=1 /-]	
Pre-question		How did it come about that you did voluntary work for refugees? More than one answer possible	
Literal question		Was invited via a Facebook group; specify which group:	
Interviewer's instructions		[Asked if R8FRflykt_panel_5!=1. Asked to respondents that have responded on same question in previous wave(s).]	
Notes		Ble invitert via en Facebookgruppe, spesifiser hvilken gruppe: (Hvordan hadde det seg at du engasjerte deg frivillig for	
Value	Label	Cases	Percentage
0		312	<div><div></div></div> 3.6%
1	Was invited via a Facebook group; specify which group:	18	<div><div></div></div> 0.2%
97	No answer	0	
98	Not asked	8282	<div><div></div></div> 96.2%
Sysmiss		1	
Warning: these figures indicate the number of cases found in the data file. They cannot be interpreted as summary statistics of the population of interest.			
# r8frflykt_3_panel_2_other: How did you become a volunteer: Invited via Facebook group [anonymized]			
Information		[Type= discrete] [Format=character] [Missing=*]	
Statistics [NW/ W]		[Valid=0 /-]	

# r8frflykt_3_panel_2_other: How did you become a volunteer: Invited via Facebook group [anonymized]			
Pre-question		How did it come about that you did voluntary work for refugees?	
		More than one answer possible	
Literal question		Was invited via a Facebook group; specify which group:	
Interviewer's instructions		[Asked if R8FRflykt_panel_5!=1. Asked to respondents that have responded on same question in previous wave(s).] [Data withheld for the sake of anonymity]	
Notes		Ble invitert via en Facebookgruppe, spesifiser hvilken gruppe: (Hvordan hadde det seg at du engasjerte deg frivillig for	
# r8frflykt_3_panel_3: How did you become a volunteer: Invited via the municipality			
Information		[Type= discrete] [Format=numeric] [Range= 1-1] [Missing=*]	
Statistics [NW/ W]		[Valid=8612 /-] [Invalid=1 /-]	
Pre-question		How did it come about that you did voluntary work for refugees?	
		More than one answer possible	
Literal question		Was invited via the municipality in which I live	
Interviewer's instructions		[Asked if R8FRflykt_panel_5!=1. Asked to respondents that have responded on same question in previous wave(s).]	
Notes		Ble invitert via kommunen der jeg bor (Hvordan hadde det seg at du engasjerte deg frivillig for flyktninger?)	
Value	Label	Cases	Percentage
0		314	<div><div></div></div> 3.6%
1	Was invited via the municipality in which I live	16	<div><div></div></div> 0.2%
97	No answer	0	
98	Not asked	8282	<div><div></div></div> 96.2%
Sysmiss		1	
Warning: these figures indicate the number of cases found in the data file. They cannot be interpreted as summary statistics of the population of interest.			
# r8frflykt_3_panel_4: How did you become a volunteer: Invited via asylum seeker's centre			
Information		[Type= discrete] [Format=numeric] [Range= 1-1] [Missing=*]	
Statistics [NW/ W]		[Valid=8612 /-] [Invalid=1 /-]	
Pre-question		How did it come about that you did voluntary work for refugees?	
		More than one answer possible	
Literal question		Was invited via an asylum seekers' centre	
Interviewer's instructions		[Asked if R8FRflykt_panel_5!=1. Asked to respondents that have responded on same question in previous wave(s).]	
Notes		Ble invitert via asylmottak (Hvordan hadde det seg at du engasjerte deg frivillig for flyktninger?)	
Value	Label	Cases	Percentage
0		323	<div><div></div></div> 3.8%
1	Was invited via an asylum seekers' centre	7	<div><div></div></div> 0.1%
97	No answer	0	
98	Not asked	8282	<div><div></div></div> 96.2%
Sysmiss		1	
Warning: these figures indicate the number of cases found in the data file. They cannot be interpreted as summary statistics of the population of interest.			
# r8frflykt_3_panel_5: How did you become a volunteer: Invited via private company			
Information		[Type= discrete] [Format=numeric] [Range= 1-1] [Missing=*]	
Statistics [NW/ W]		[Valid=8612 /-] [Invalid=1 /-]	
Pre-question		How did it come about that you did voluntary work for refugees?	
		More than one answer possible	

# r8rflykt_3_panel_5: How did you become a volunteer: Invited via private company			
Literal question		Was invited via a private company	
Interviewer's instructions		[Asked if R8FRflykt_panel_5!=1. Asked to respondents that have responded on same question in previous wave(s).]	
Notes		Ble invitert via en privat bedrift (Hvordan hadde det seg at du engasjerte deg frivillig for flyktninger?)	
Value	Label	Cases	Percentage
0		327	3.8%
1	Was invited via a private company	3	0.0%
97	No answer	0	
98	Not asked	8282	96.2%
Sysmiss		1	
<i>Warning: these figures indicate the number of cases found in the data file. They cannot be interpreted as summary statistics of the population of interest.</i>			
# r8rflykt_3_panel_6: How did you become a volunteer: Invited by own workplace/place of study			
Information		[Type= discrete] [Format=numeric] [Range= 1-1] [Missing=*]	
Statistics [NW/ W]		[Valid=8612 /-] [Invalid=1 /-]	
Pre-question		How did it come about that you did voluntary work for refugees? More than one answer possible	
Literal question		Was invited by my own workplace/place of study	
Interviewer's instructions		[Asked if R8FRflykt_panel_5!=1. Asked to respondents that have responded on same question in previous wave(s).]	
Notes		Ble invitert av min egen arbeidsplass/studiested (Hvordan hadde det seg at du engasjerte deg frivillig for flyktninger?)	
Value	Label	Cases	Percentage
0		308	3.6%
1	Was invited by my own workplace/place of study	22	0.3%
97	No answer	0	
98	Not asked	8282	96.2%
Sysmiss		1	
<i>Warning: these figures indicate the number of cases found in the data file. They cannot be interpreted as summary statistics of the population of interest.</i>			
# r8rflykt_3_panel_7: How did you become a volunteer: Invited by close friends			
Information		[Type= discrete] [Format=numeric] [Range= 1-1] [Missing=*]	
Statistics [NW/ W]		[Valid=8612 /-] [Invalid=1 /-]	
Pre-question		How did it come about that you did voluntary work for refugees? More than one answer possible	
Literal question		Was invited by close friends	
Interviewer's instructions		[Asked if R8FRflykt_panel_5!=1. Asked to respondents that have responded on same question in previous wave(s).]	
Notes		Ble invitert av nære venner (Hvordan hadde det seg at du engasjerte deg frivillig for flyktninger?)	
Value	Label	Cases	Percentage
0		307	3.6%
1	Was invited by close friends	23	0.3%
97	No answer	0	
98	Not asked	8282	96.2%
Sysmiss		1	
<i>Warning: these figures indicate the number of cases found in the data file. They cannot be interpreted as summary statistics of the population of interest.</i>			
# r8rflykt_3_panel_8: How did you become a volunteer: Invited by acquaintances			
Information		[Type= discrete] [Format=numeric] [Range= 1-1] [Missing=*]	

# r8frflykt_3_panel_8: How did you become a volunteer: Invited by acquaintances			
Statistics [NW/ W]	[Valid=8612 /-] [Invalid=1 /-]		
Pre-question	How did it come about that you did voluntary work for refugees? More than one answer possible		
Literal question	Was invited by acquaintances		
Interviewer's instructions	[Asked if R8FRflykt_panel_5!=1. Asked to respondents that have responded on same question in previous wave(s).]		
Notes	Ble invitert av bekjente (Hvordan hadde det seg at du engasjerte deg frivillig for flyktninger?)		
Value	Label	Cases	Percentage
0		297	<div><div></div></div> 3.4%
1	Was invited by acquaintances	33	<div><div></div></div> 0.4%
97	No answer	0	
98	Not asked	8282	<div><div></div></div> 96.2%
Sysmiss		1	
Warning: these figures indicate the number of cases found in the data file. They cannot be interpreted as summary statistics of the population of interest.			
# r8frflykt_3_panel_9: How did you become a volunteer: Invited by others			
Information	[Type= discrete] [Format=numeric] [Range= 1-1] [Missing=*]		
Statistics [NW/ W]	[Valid=8612 /-] [Invalid=1 /-]		
Pre-question	How did it come about that you did voluntary work for refugees? More than one answer possible		
Literal question	Was invited by other persons		
Interviewer's instructions	[Asked if R8FRflykt_panel_5!=1. Asked to respondents that have responded on same question in previous wave(s).]		
Notes	Ble invitert av andre personer (Hvordan hadde det seg at du engasjerte deg frivillig for flyktninger?)		
Value	Label	Cases	Percentage
0		321	<div><div></div></div> 3.7%
1	Was invited by other persons	9	<div><div></div></div> 0.1%
97	No answer	0	
98	Not asked	8282	<div><div></div></div> 96.2%
Sysmiss		1	
Warning: these figures indicate the number of cases found in the data file. They cannot be interpreted as summary statistics of the population of interest.			
# r8frflykt_3_panel_10: How did you become a volunteer: Own initiative			
Information	[Type= discrete] [Format=numeric] [Range= 1-1] [Missing=*]		
Statistics [NW/ W]	[Valid=8612 /-] [Invalid=1 /-]		
Pre-question	How did it come about that you did voluntary work for refugees? More than one answer possible		
Literal question	Took the initiative myself		
Interviewer's instructions	[Asked if R8FRflykt_panel_5!=1. Asked to respondents that have responded on same question in previous wave(s).]		
Notes	Tok selv initiativet (Hvordan hadde det seg at du engasjerte deg frivillig for flyktninger?)		
Value	Label	Cases	Percentage
0		215	<div><div></div></div> 2.5%
1	Took the initiative myself	115	<div><div></div></div> 1.3%
97	No answer	0	
98	Not asked	8282	<div><div></div></div> 96.2%

# r8frflykt_3_panel_10: How did you become a volunteer: Own initiative			
Value	Label	Cases	Percentage
Sysmiss		1	
Warning: these figures indicate the number of cases found in the data file. They cannot be interpreted as summary statistics of the population of interest.			
# r8frflykt_3_panel_11: How did you become a volunteer: Other			
Information	[Type= discrete] [Format=numeric] [Range= 1-1] [Missing=*]		
Statistics [NW/ W]	[Valid=8612 /-] [Invalid=1 /-]		
Pre-question	How did it come about that you did voluntary work for refugees? More than one answer possible		
Literal question	Other, specify:		
Interviewer's instructions	[Asked if R8FRflykt_panel_5!=1. Asked to respondents that have responded on same question in previous wave(s).]		
Notes	Annet, spesifiser: (Hvordan hadde det seg at du engasjerte deg frivillig for flyktninger?)		
Value	Label	Cases	Percentage
0		303	3.5%
1	Other, specify:	27	0.3%
97	No answer	0	
98	Not asked	8282	96.2%
Sysmiss		1	
Warning: these figures indicate the number of cases found in the data file. They cannot be interpreted as summary statistics of the population of interest.			
# r8frflykt_3_panel_11_other: How did you become a volunteer: Other [anonymized]			
Information	[Type= discrete] [Format=character] [Missing=*]		
Statistics [NW/ W]	[Valid=0 /-]		
Pre-question	How did it come about that you did voluntary work for refugees? More than one answer possible		
Literal question	Other, specify:		
Interviewer's instructions	[Asked if R8FRflykt_panel_5!=1. Asked to respondents that have responded on same question in previous wave(s).] [Data withheld for the sake of anonymity]		
Notes	Annet, spesifiser: (Hvordan hadde det seg at du engasjerte deg frivillig for flyktninger?)		

# r8frflykt_4_panel_1: How did you find out about the possibility to contribute to the refugee situation as a volunteer: Coverage in media			
Information	[Type= discrete] [Format=numeric] [Range= 1-1] [Missing=*]		
Statistics [NW/ W]	[Valid=8612 /-] [Invalid=1 /-]		
Pre-question	How did you find out about the possibility of making a contribution to the refugee situation as a volunteer? More than one answer possible.		
Literal question	Advertising or coverage in newspapers, online newspapers, TV or radio		
Interviewer's instructions	[Asked if R8FRflykt_panel_5!=1. Asked to respondents that have responded on same question in previous wave(s).]		
Notes	Annonsering eller omtale i aviser, nettaviser, TV eller radio (Hvordan fikk du vite om muligheten til å bidra som frivil)		
Value	Label	Cases	Percentage
0		195	2.3%
1	Advertising or coverage in newspapers, online newspapers, TV or radio	135	1.6%
97	No answer	0	
98	Not asked	8282	96.2%
Sysmiss		1	
Warning: these figures indicate the number of cases found in the data file. They cannot be interpreted as summary statistics of the population of interest.			
# r8frflykt_4_panel_2: How did you find out about the possibility to contribute to the refugee situation as a volunteer: By E-mail			
Information	[Type= discrete] [Format=numeric] [Range= 1-1] [Missing=*]		
Statistics [NW/ W]	[Valid=8612 /-] [Invalid=1 /-]		
Pre-question	How did you find out about the possibility of making a contribution to the refugee situation as a volunteer? More than one answer possible.		
Literal question	By e-mail		
Interviewer's instructions	[Asked if R8FRflykt_panel_5!=1. Asked to respondents that have responded on same question in previous wave(s).]		
Notes	På e-post (Hvordan fikk du vite om muligheten til å bidra som frivillig til flyktningssituasjonen?)		
Value	Label	Cases	Percentage
0		304	3.5%
1	By e-mail	26	0.3%
97	No answer	0	
98	Not asked	8282	96.2%
Sysmiss		1	
Warning: these figures indicate the number of cases found in the data file. They cannot be interpreted as summary statistics of the population of interest.			
# r8frflykt_4_panel_3: How did you find out about the possibility to contribute to the refugee situation as a volunteer: On Facebook			
Information	[Type= discrete] [Format=numeric] [Range= 1-1] [Missing=*]		
Statistics [NW/ W]	[Valid=8612 /-] [Invalid=1 /-]		
Pre-question	How did you find out about the possibility of making a contribution to the refugee situation as a volunteer? More than one answer possible.		
Literal question	On Facebook		
Interviewer's instructions	[Asked if R8FRflykt_panel_5!=1. Asked to respondents that have responded on same question in previous wave(s).]		
Notes	På Facebook (Hvordan fikk du vite om muligheten til å bidra som frivillig til flyktningssituasjonen?)		

r8rflykt_4_panel_3: How did you find out about the possibility to contribute to the refugee situation as a volunteer: On Facebook

Value	Label	Cases	Percentage
0		269	3.1%
1	On Facebook	61	0.7%
97	No answer	0	
98	Not asked	8282	96.2%
Sysmiss		1	

Warning: these figures indicate the number of cases found in the data file. They cannot be interpreted as summary statistics of the population of interest.

r8rflykt_4_panel_4: How did you find out about the possibility to contribute to the refugee situation as a volunteer: On other social media (e.g. Twitter)

Information	[Type= discrete] [Format=numeric] [Range= 1-1] [Missing=*]
Statistics [NW/ W]	[Valid=8612 /-] [Invalid=1 /-]
Pre-question	How did you find out about the possibility of making a contribution to the refugee situation as a volunteer? More than one answer possible.
Literal question	On other social media (e.g. Twitter)
Interviewer's instructions	[Asked if R8FRflykt_panel_5!=1. Asked to respondents that have responded on same question in previous wave(s).]
Notes	På andre sosiale medier (f.eks. Twitter) (Hvordan fikk du vite om muligheten til å bidra som frivillig til flyktningsit

Value	Label	Cases	Percentage
0		320	3.7%
1	On other social media (e.g. Twitter)	10	0.1%
97	No answer	0	
98	Not asked	8282	96.2%
Sysmiss		1	

Warning: these figures indicate the number of cases found in the data file. They cannot be interpreted as summary statistics of the population of interest.

r8rflykt_4_panel_5: How did you find out about the possibility to contribute to the refugee situation as a volunteer: By SMS

Information	[Type= discrete] [Format=numeric] [Range= 1-1] [Missing=*]
Statistics [NW/ W]	[Valid=8612 /-] [Invalid=1 /-]
Pre-question	How did you find out about the possibility of making a contribution to the refugee situation as a volunteer? More than one answer possible.
Literal question	By SMS text
Interviewer's instructions	[Asked if R8FRflykt_panel_5!=1. Asked to respondents that have responded on same question in previous wave(s).]
Notes	På SMS (Hvordan fikk du vite om muligheten til å bidra som frivillig til flyktningssituasjonen?)

Value	Label	Cases	Percentage
0		306	3.6%
1	By SMS text	24	0.3%
97	No answer	0	
98	Not asked	8282	96.2%
Sysmiss		1	

Warning: these figures indicate the number of cases found in the data file. They cannot be interpreted as summary statistics of the population of interest.

r8rflykt_4_panel_6: How did you find out about the possibility to contribute to the refugee situation as a volunteer: By telephone

Information	[Type= discrete] [Format=numeric] [Range= 1-1] [Missing=*]
--------------------	--

r8frflykt_4_panel_6: How did you find out about the possibility to contribute to the refugee situation as a volunteer: By telephone

Statistics [NW/ W]	[Valid=8612 /-] [Invalid=1 /-]
Pre-question	How did you find out about the possibility of making a contribution to the refugee situation as a volunteer? More than one answer possible.
Literal question	By telephone
Interviewer's instructions	[Asked if R8FRflykt_panel_5!=1. Asked to respondents that have responded on same question in previous wave(s).]
Notes	I telefonsamtale (Hvordan fikk du vite om muligheten til å bidra som frivillig til flyktningssituasjonen?)

Value	Label	Cases	Percentage
0		311	3.6%
1	By telephone	19	0.2%
97	No answer	0	
98	Not asked	8282	96.2%
Sysmiss		1	

Warning: these figures indicate the number of cases found in the data file. They cannot be interpreted as summary statistics of the population of interest.

r8frflykt_4_panel_7: How did you find out about the possibility to contribute to the refugee situation as a volunteer: By face-to-face contact

Information	[Type= discrete] [Format=numeric] [Range= 1-1] [Missing=*]
Statistics [NW/ W]	[Valid=8612 /-] [Invalid=1 /-]
Pre-question	How did you find out about the possibility of making a contribution to the refugee situation as a volunteer? More than one answer possible.
Literal question	By face-to-face contact
Interviewer's instructions	[Asked if R8FRflykt_panel_5!=1. Asked to respondents that have responded on same question in previous wave(s).]
Notes	Gjennom ansikt til ansikt kontakt (Hvordan fikk du vite om muligheten til å bidra som frivillig til flyktningssituasjonen)

Value	Label	Cases	Percentage
0		231	2.7%
1	By face-to-face contact	99	1.1%
97	No answer	0	
98	Not asked	8282	96.2%
Sysmiss		1	

Warning: these figures indicate the number of cases found in the data file. They cannot be interpreted as summary statistics of the population of interest.

r8frflykt_4_panel_8: How did you find out about the possibility to contribute to the refugee situation as a volunteer: Other places

Information	[Type= discrete] [Format=numeric] [Range= 1-1] [Missing=*]
Statistics [NW/ W]	[Valid=8612 /-] [Invalid=1 /-]
Pre-question	How did you find out about the possibility of making a contribution to the refugee situation as a volunteer? More than one answer possible.
Literal question	Other places; specify:
Interviewer's instructions	[Asked if R8FRflykt_panel_5!=1. Asked to respondents that have responded on same question in previous wave(s).]
Notes	Andre steder, spesifiser: (Hvordan fikk du vite om muligheten til å bidra som frivillig til flyktningssituasjonen?)

Value	Label	Cases	Percentage
0		297	3.4%
1	Other places; specify:	33	0.4%

r8rflykt_4_panel_8: How did you find out about the possibility to contribute to the refugee situation as a volunteer: Other places

Value	Label	Cases	Percentage
97	No answer	0	
98	Not asked	8282	<div><div></div></div> 96.2%
Sysmiss		1	

Warning: these figures indicate the number of cases found in the data file. They cannot be interpreted as summary statistics of the population of interest.

r8rflykt_4_panel_8_other: How did you find out about the possibility to contribute to the refugee situation as a volunteer: Other places [anonymized]

Information	[Type= discrete] [Format=character] [Missing=*]
Statistics [NW/ W]	[Valid=0 /-]
Pre-question	How did you find out about the possibility of making a contribution to the refugee situation as a volunteer? More than one answer possible.
Literal question	Other places; specify:
Interviewer's instructions	[Asked if R8FRflykt_panel_5!=1. Asked to respondents that have responded on same question in previous wave(s).] [Data withheld for the sake of anonymity]
Notes	Andre steder, spesifiser: (Hvordan fikk du vite om muligheten til å bidra som frivillig til flyktningssituasjonen?)

r8km4_b_panel: Statement: We should not allow oil and gas extraction in the Lofoten and Vesterålen areas

Information	[Type= discrete] [Format=numeric] [Range= 1-7] [Missing=*]
Statistics [NW/ W]	[Valid=8612 /-] [Invalid=1 /-]
Pre-question	Please look at the statement below. We should not allow oil and gas extraction in the Lofoten and Vesterålen areas.
Literal question	To what extent do you agree/disagree with this?
Interviewer's instructions	[Asked if R8KM4_b_filter=1. Asked to respondents that have responded on same question in previous wave(s).]
Notes	Se på utsagnet nedenfor. Vi bør ikke tillate olje- og gassutvinning i området ved Lofoten og Vesterålen. I hvor stor

Value	Label	Cases	Percentage
1	Strongly agree	987	<div><div></div></div> 11.5%
2	Agree	625	<div><div></div></div> 7.3%
3	Agree somewhat	478	<div><div></div></div> 5.6%
4	Neither agree nor disagree	395	<div><div></div></div> 4.6%
5	Disagree somewhat	405	<div><div></div></div> 4.7%
6	Disagree	313	<div><div></div></div> 3.6%
7	Strongly disagree	161	<div><div></div></div> 1.9%
97	No answer	58	<div><div></div></div> 0.7%
98	Not asked	5190	<div><div></div></div> 60.3%
Sysmiss		1	

Warning: these figures indicate the number of cases found in the data file. They cannot be interpreted as summary statistics of the population of interest.

r8km5_panel_1: Statement: Technological innovations will resolve the climate problems

Information	[Type= discrete] [Format=numeric] [Range= 1-7] [Missing=*]
Statistics [NW/ W]	[Valid=8612 /-] [Invalid=1 /-]
Pre-question	Please look at the statements below. To what extent do you agree/disagree with them?
Literal question	Technological innovations will resolve the climate problems.
Interviewer's instructions	[Asked if R8KM5_filter=1. Asked to respondents that have responded on same question in previous wave(s).]

# r8km5_panel_1: Statement: Technological innovations will resolve the climate problems				
Notes		Teknologiske nyvinninger kommer til å løse klimaproblemene. (Se på utsagnene nedenfor. I hvor stor grad er du enig ell		
Value	Label	Cases	Percentage	
1	Strongly agree	33	<div></div>	0.4%
2	Agree	116	<div></div>	1.3%
3	Agree somewhat	361	<div></div>	4.2%
4	Neither agree nor disagree	146	<div></div>	1.7%
5	Disagree somewhat	123	<div></div>	1.4%
6	Disagree	91	<div></div>	1.1%
7	Strongly disagree	20	<div></div>	0.2%
97	No answer	26	<div></div>	0.3%
98	Not asked	7696	<div></div>	89.4%
Sysmiss		1		
Warning: these figures indicate the number of cases found in the data file. They cannot be interpreted as summary statistics of the population of interest.				
# r8km5_panel_2: Statement: Citizens of rich countries should cut their consumption				
Information		[Type= discrete] [Format=numeric] [Range= 1-7] [Missing=*]		
Statistics [NW/ W]		[Valid=8612 /-] [Invalid=1 /-]		
Pre-question		Please look at the statements below. To what extent do you agree/disagree with them?		
Literal question		The citizens of rich countries like Norway should cut their consumption as part of the solution to the climate challenge.		
Interviewer's instructions		[Asked if R8KM5_filter=1. Asked to respondents that have responded on same question in previous wave(s).]		
Notes		Innbyggere i rike land som Norge bør redusere forbruket sitt som en del av løsningen på klimautfordringen. (Se på uts		
Value	Label	Cases	Percentage	
1	Strongly agree	167	<div></div>	1.9%
2	Agree	274	<div></div>	3.2%
3	Agree somewhat	264	<div></div>	3.1%
4	Neither agree nor disagree	78	<div></div>	0.9%
5	Disagree somewhat	46	<div></div>	0.5%
6	Disagree	48	<div></div>	0.6%
7	Strongly disagree	23	<div></div>	0.3%
97	No answer	16	<div></div>	0.2%
98	Not asked	7696	<div></div>	89.4%
Sysmiss		1		
Warning: these figures indicate the number of cases found in the data file. They cannot be interpreted as summary statistics of the population of interest.				
# r8dvby1_panel: How safe/unsafe do you feel your local area is?				
Information		[Type= discrete] [Format=numeric] [Range= 1-7] [Missing=*]		
Statistics [NW/ W]		[Valid=8612 /-] [Invalid=1 /-]		
Pre-question		Consider your local area.		
Literal question		How safe or unsafe do you feel it is?		
Interviewer's instructions		[Asked if u=4. Asked to respondents that have responded on same question in previous wave(s).]		
Value	Label	Cases	Percentage	
1	Very safe	397	<div></div>	4.6%
2	Safe	576	<div></div>	6.7%
3	Somewhat safe	72	<div></div>	0.8%
4	Neither safe nor unsafe	19	<div></div>	0.2%

# r8dvby1_panel: How safe/unsafe do you feel your local area is?			
Value	Label	Cases	Percentage
5	Somewhat unsafe	25	0.3%
6	Unsafe	2	0.0%
7	Very unsafe	0	
97	No answer	38	0.4%
98	Not asked	7483	86.9%
Sysmiss		1	
Warning: these figures indicate the number of cases found in the data file. They cannot be interpreted as summary statistics of the population of interest.			
# r8dv5_panel: Advantage/disadvantage for Norway that immigrants come to live here			
Information	[Type= discrete] [Format=numeric] [Range= 1-7] [Missing=*]		
Statistics [NW/ W]	[Valid=8612 /-] [Invalid=1 /-]		
Literal question	In your opinion how great an advantage or disadvantage is it for Norway that immigrants come to live here?		
Interviewer's instructions	[Asked if u=4. Asked to respondents that have responded on same question in previous wave(s).]		
Notes	Hvor stor fordel eller ulempe vil du si at det er for Norge at innvandrere kommer for å bosette seg her?		
Value	Label	Cases	Percentage
1	Very great advantage	28	0.3%
2	Great advantage	192	2.2%
3	Slightly advantageuos	405	4.7%
4	Neither an advantage nor a disadvantage	168	2.0%
5	A slight disadvantage	183	2.1%
6	Great disadvantage	68	0.8%
7	Very great disadvantage	38	0.4%
97	No answer	47	0.5%
98	Not asked	7483	86.9%
Sysmiss		1	
Warning: these figures indicate the number of cases found in the data file. They cannot be interpreted as summary statistics of the population of interest.			
# r8dv6_panel: How important is immigration policy to you?			
Information	[Type= discrete] [Format=numeric] [Range= 1-5] [Missing=*]		
Statistics [NW/ W]	[Valid=8612 /-] [Invalid=1 /-]		
Literal question	How important is immigration policy to you personally?		
Interviewer's instructions	[Asked if u=4. Asked to respondents that have responded on same question in previous wave(s).]		
Value	Label	Cases	Percentage
1	Very important	132	1.5%
2	Important	418	4.9%
3	Somewhat important	425	4.9%
4	Slightly important	101	1.2%
5	Not important at all	15	0.2%
97	No answer	38	0.4%
98	Not asked	7483	86.9%
Sysmiss		1	
Warning: these figures indicate the number of cases found in the data file. They cannot be interpreted as summary statistics of the population of interest.			
# r8dv7_panel: Party with the best immigration policy			
Information	[Type= discrete] [Format=numeric] [Range= 1-11] [Missing=*]		
Statistics [NW/ W]	[Valid=8612 /-] [Invalid=1 /-]		

# r8dv7_panel: Party with the best immigration policy				
Literal question		In your opinion, which political party has the best immigration policy?		
Interviewer's instructions		[Asked if u=4. Asked to respondents that have responded on same question in previous wave(s).]		
Value	Label	Cases	Percentage	
1	The Labour Party	192	<div></div>	2.2%
2	The Progress Party	280	<div></div>	3.3%
3	The Conservative Party	154	<div></div>	1.8%
4	The Socialist Left Party	84	<div></div>	1.0%
5	The Centre Party	33	<div></div>	0.4%
6	The Christian Democrats	62	<div></div>	0.7%
7	The Liberal Party	53	<div></div>	0.6%
8	The Red Party	26	<div></div>	0.3%
9	The Green Party	11	<div></div>	0.1%
10	Other, please specify	11	<div></div>	0.1%
11	None	164	<div></div>	1.9%
97	No answer	59	<div></div>	0.7%
98	Not asked	7483	<div></div>	86.9%
Sysmiss		1		
Warning: these figures indicate the number of cases found in the data file. They cannot be interpreted as summary statistics of the population of interest.				
# r8dv7_panel_10_other: Party with the best immigration policy, other [anonymized]				
Information		[Type= discrete] [Format=character] [Missing=*]		
Statistics [NW/ W]		[Valid=0 /-]		
Literal question		In your opinion, which political party has the best immigration policy?		
Interviewer's instructions		[Asked if u=4. Asked to respondents that have responded on same question in previous wave(s).]		
		[Data withheld for the sake of anonymity]		
# r8dv29_panel: Statement: Begging should be prohibited				
Information		[Type= discrete] [Format=numeric] [Range= 1-7] [Missing=*]		
Statistics [NW/ W]		[Valid=8612 /-] [Invalid=1 /-]		
Pre-question		To what extent do you agree or disagree with the following statement:		
Literal question		Begging should be prohibited in Norway.		
Interviewer's instructions		[Asked if u=4. Asked to respondents that have responded on same question in previous wave(s).]		
Value	Label	Cases	Percentage	
1	Strongly agree	227	<div></div>	2.6%
2	Agree	255	<div></div>	3.0%
3	Agree somewhat	194	<div></div>	2.3%
4	Neither agree nor disagree	136	<div></div>	1.6%
5	Disagree somewhat	104	<div></div>	1.2%
6	Disagree	130	<div></div>	1.5%
7	Strongly disagree	52	<div></div>	0.6%
97	No answer	31	<div></div>	0.4%
98	Not asked	7483	<div></div>	86.9%
Sysmiss		1		
Warning: these figures indicate the number of cases found in the data file. They cannot be interpreted as summary statistics of the population of interest.				

# r8dvh_2_panel: Statement: Refugees should have the same rights to social assistance as Norwegians have			
Information	[Type= discrete] [Format=numeric] [Range= 1-7] [Missing=*]		
Statistics [NW/ W]	[Valid=8612 /-] [Invalid=1 /-]		
Pre-question	To what extent do you agree or disagree with the following statement:		
Literal question	Refugees should have the same rights to social assistance as Norwegians have, even if they are not Norwegian citizens.		
Interviewer's instructions	[Asked if u=4. Asked to respondents that have responded on same question in previous wave(s).]		
Notes	Hvor enig eller uenig er du i følgende utsagn: Flyktninger bør ha samme rett til sosialhjelp som nordmenn, selv om de i		
Value	Label	Cases	Percentage
1	Strongly agree	57	0.7%
2	Agree	249	2.9%
3	Agree somewhat	199	2.3%
4	Neither agree nor disagree	99	1.1%
5	Disagree somewhat	201	2.3%
6	Disagree	175	2.0%
7	Strongly disagree	97	1.1%
97	No answer	52	0.6%
98	Not asked	7483	86.9%
Sysmiss		1	
Warning: these figures indicate the number of cases found in the data file. They cannot be interpreted as summary statistics of the population of interest.			
# r8dvy3_panel: Extent of fear for new terrorist attack in Norway			
Information	[Type= discrete] [Format=numeric] [Range= 1-5] [Missing=*]		
Statistics [NW/ W]	[Valid=8612 /-] [Invalid=1 /-]		
Literal question	To what extent do you fear that there will be a new terrorist attack in Norway?		
Interviewer's instructions	[Asked if u=4. Asked to respondents that have responded on same question in previous wave(s).]		
Value	Label	Cases	Percentage
1	Not at all	65	0.8%
2	Slightly	456	5.3%
3	Somewhat	457	5.3%
4	To a great extent	94	1.1%
5	To a very great extent	20	0.2%
97	No answer	37	0.4%
98	Not asked	7483	86.9%
Sysmiss		1	
Warning: these figures indicate the number of cases found in the data file. They cannot be interpreted as summary statistics of the population of interest.			
# r8k33: What applies best to what you have been doing for the last 7 days			
Information	[Type= discrete] [Format=numeric] [Range= 1-9] [Missing=*]		
Statistics [NW/ W]	[Valid=8612 /-] [Invalid=1 /-]		
Literal question	Which of the following descriptions best applies to what you have been doing for the last 7 days.		
Post-question	Select one option.		
Interviewer's instructions	[Asked if rekruttert=8. Demographical background questions asked only to newly recruited respondents.]		
Notes	Hvilken av beskrivelsene under passer best på det du har gjort de siste 7 dagene? Merk av ett alternativ.		
Value	Label	Cases	Percentage
1	Paid work (or temporarily absent)	2254	26.2%
2	Studying (not paid for by an employer)	376	4.4%

# r8k33: What applies best to what you have been doing for the last 7 days			
Value	Label	Cases	Percentage
3	Unemployed and actively seeking work	103	<div><div></div></div> 1.2%
4	Unemployed, wanting a job, but not actively seeking work	34	<div><div></div></div> 0.4%
5	Permanently ill or disabled	154	<div><div></div></div> 1.8%
6	Retired	764	<div><div></div></div> 8.9%
7	Civilian or military service	11	<div><div></div></div> 0.1%
8	At home, looking after children or others	63	<div><div></div></div> 0.7%
9	Other:	268	<div><div></div></div> 3.1%
97	No answer	150	<div><div></div></div> 1.7%
98	Not asked	4435	<div><div></div></div> 51.5%
Sysmiss		1	
Warning: these figures indicate the number of cases found in the data file. They cannot be interpreted as summary statistics of the population of interest.			
# r8k33_9_other: What applies best to what you have been doing for the last 7 days, other [anonymized]			
Information	[Type= discrete] [Format=character] [Missing=*]		
Statistics [NW/ W]	[Valid=0 /-]		
Literal question	Which of the following descriptions best applies to what you have been doing for the last 7 days.		
Post-question	Select one option.		
Interviewer's instructions	[Asked if rekruttert=8. Demographical background questions asked only to newly recruited respondents.] [Data withheld for the sake of anonymity]		
Notes	Annet: (Hvilken av beskrivelsene under passer best på det du har gjort de siste 7 dagene? Merk av ett alternativ.)		
# r8k34_1: What industry do you work in: Public central administration			
Information	[Type= discrete] [Format=numeric] [Range= 1-1] [Missing=*]		
Statistics [NW/ W]	[Valid=8612 /-] [Invalid=1 /-]		
Pre-question	What industry do you (your company) work in? It is possible to mark more than one answer.		
Literal question	Public central administration		
Interviewer's instructions	[Asked if rekruttert=8 and R8K33=1. Demographical background questions asked only to newly recruited respondents.]		
Notes	Offentlig sentralforvaltning/myndighet (Hvilken bransje arbeider du (din bedrift) innenfor?)		
Value	Label	Cases	Percentage
0		2027	<div><div></div></div> 23.5%
1	Public central administration	227	<div><div></div></div> 2.6%
97	No answer	0	
98	Not asked	6358	<div><div></div></div> 73.8%
Sysmiss		1	
Warning: these figures indicate the number of cases found in the data file. They cannot be interpreted as summary statistics of the population of interest.			
# r8k34_2: What industry do you work in: Kindergarten/school/teaching			
Information	[Type= discrete] [Format=numeric] [Range= 1-1] [Missing=*]		
Statistics [NW/ W]	[Valid=8612 /-] [Invalid=1 /-]		
Pre-question	What industry do you (your company) work in? It is possible to mark more than one answer.		
Literal question	Kindergarten/school/teaching		
Interviewer's instructions	[Asked if rekruttert=8 and R8K33=1. Demographical background questions asked only to newly recruited respondents.]		

# r8k34_2: What industry do you work in: Kindergarten/school/teaching			
Notes		Barnehage/skole/undervisning (Hvilken bransje arbeider du (din bedrift) innenfor?)	
Value	Label	Cases	Percentage
0		1922	<div><div></div></div> 22.3%
1	Kindergarten/school/teaching	332	<div><div></div></div> 3.9%
97	No answer	0	
98	Not asked	6358	<div><div></div></div> 73.8%
Sysmiss		1	
Warning: these figures indicate the number of cases found in the data file. They cannot be interpreted as summary statistics of the population of interest.			
# r8k34_3: What industry do you work in: Health services			
Information	[Type= discrete] [Format=numeric] [Range= 1-1] [Missing=*]		
Statistics [NW/ W]	[Valid=8612 /-] [Invalid=1 /-]		
Pre-question	What industry do you (your company) work in? It is possible to mark more than one answer.		
Literal question	Health services		
Interviewer's instructions	[Asked if rekruttert=8 and R8K33=1. Demographical background questions asked only to newly recruited respondents.]		
Value	Label	Cases	Percentage
0		1993	<div><div></div></div> 23.1%
1	Health services	261	<div><div></div></div> 3.0%
97	No answer	0	
98	Not asked	6358	<div><div></div></div> 73.8%
Sysmiss		1	
Warning: these figures indicate the number of cases found in the data file. They cannot be interpreted as summary statistics of the population of interest.			
# r8k34_4: What industry do you work in: Social services/child protection			
Information	[Type= discrete] [Format=numeric] [Range= 1-1] [Missing=*]		
Statistics [NW/ W]	[Valid=8612 /-] [Invalid=1 /-]		
Pre-question	What industry do you (your company) work in? It is possible to mark more than one answer.		
Literal question	Social services/child protection		
Interviewer's instructions	[Asked if rekruttert=8 and R8K33=1. Demographical background questions asked only to newly recruited respondents.]		
Value	Label	Cases	Percentage
0		2191	<div><div></div></div> 25.4%
1	Social services/child protection	63	<div><div></div></div> 0.7%
97	No answer	0	
98	Not asked	6358	<div><div></div></div> 73.8%
Sysmiss		1	
Warning: these figures indicate the number of cases found in the data file. They cannot be interpreted as summary statistics of the population of interest.			
# r8k34_5: What industry do you work in: Nursing and care services			
Information	[Type= discrete] [Format=numeric] [Range= 1-1] [Missing=*]		
Statistics [NW/ W]	[Valid=8612 /-] [Invalid=1 /-]		
Pre-question	What industry do you (your company) work in? It is possible to mark more than one answer.		
Literal question	Nursing and care services		

# r8k34_5: What industry do you work in: Nursing and care services			
Interviewer's instructions	[Asked if rekruttert=8 and R8K33=1. Demographical background questions asked only to newly recruited respondents.]		
Notes	Pleie- og omsorgstjenester (Hvilken bransje arbeider du (din bedrift) innenfor?)		
Value	Label	Cases	Percentage
0		2113	<div></div> 24.5%
1	Nursing and care services	141	<div></div> 1.6%
97	No answer	0	
98	Not asked	6358	<div></div> 73.8%
Sysmiss		1	
Warning: these figures indicate the number of cases found in the data file. They cannot be interpreted as summary statistics of the population of interest.			
# r8k34_6: What industry do you work in: Defence/police/judicial system/security			
Information	[Type= discrete] [Format=numeric] [Range= 1-1] [Missing=*]		
Statistics [NW/ W]	[Valid=8612 /-] [Invalid=1 /-]		
Pre-question	What industry do you (your company) work in? It is possible to mark more than one answer.		
Literal question	Defence/police/judicial system/security		
Interviewer's instructions	[Asked if rekruttert=8 and R8K33=1. Demographical background questions asked only to newly recruited respondents.]		
Notes	Forsvar/politi/rettsvesen/vakthold (Hvilken bransje arbeider du (din bedrift) innenfor?)		
Value	Label	Cases	Percentage
0		2188	<div></div> 25.4%
1	Defence/police/judicial system/security	66	<div></div> 0.8%
97	No answer	0	
98	Not asked	6358	<div></div> 73.8%
Sysmiss		1	
Warning: these figures indicate the number of cases found in the data file. They cannot be interpreted as summary statistics of the population of interest.			
# r8k34_7: What industry do you work in: Agriculture/forestry/fishing			
Information	[Type= discrete] [Format=numeric] [Range= 1-1] [Missing=*]		
Statistics [NW/ W]	[Valid=8612 /-] [Invalid=1 /-]		
Pre-question	What industry do you (your company) work in? It is possible to mark more than one answer.		
Literal question	Agriculture/forestry/fishing		
Interviewer's instructions	[Asked if rekruttert=8 and R8K33=1. Demographical background questions asked only to newly recruited respondents.]		
Value	Label	Cases	Percentage
0		2190	<div></div> 25.4%
1	Agriculture/forestry/fishing	64	<div></div> 0.7%
97	No answer	0	
98	Not asked	6358	<div></div> 73.8%
Sysmiss		1	
Warning: these figures indicate the number of cases found in the data file. They cannot be interpreted as summary statistics of the population of interest.			
# r8k34_8: What industry do you work in: Industry/technology			
Information	[Type= discrete] [Format=numeric] [Range= 1-1] [Missing=*]		
Statistics [NW/ W]	[Valid=8612 /-] [Invalid=1 /-]		
Pre-question	What industry do you (your company) work in?		

# r8k34_8: What industry do you work in: Industry/technology			
	It is possible to mark more than one answer.		
Literal question	Industry/technology		
Interviewer's instructions	[Asked if rekruttert=8 and R8K33=1. Demographical background questions asked only to newly recruited respondents.]		
Value	Label	Cases	Percentage
0		2053	23.8%
1	Industry/technology	201	2.3%
97	No answer	0	
98	Not asked	6358	73.8%
Sysmiss		1	
<i>Warning: these figures indicate the number of cases found in the data file. They cannot be interpreted as summary statistics of the population of interest.</i>			
# r8k34_9: What industry do you work in: Building/construction			
Information	[Type= discrete] [Format=numeric] [Range= 1-1] [Missing=*]		
Statistics [NW/ W]	[Valid=8612 /-] [Invalid=1 /-]		
Pre-question	What industry do you (your company) work in? It is possible to mark more than one answer.		
Literal question	Building/construction		
Interviewer's instructions	[Asked if rekruttert=8 and R8K33=1. Demographical background questions asked only to newly recruited respondents.]		
Value	Label	Cases	Percentage
0		2073	24.1%
1	Building/construction	181	2.1%
97	No answer	0	
98	Not asked	6358	73.8%
Sysmiss		1	
<i>Warning: these figures indicate the number of cases found in the data file. They cannot be interpreted as summary statistics of the population of interest.</i>			
# r8k34_10: What industry do you work in: Retailing/shop			
Information	[Type= discrete] [Format=numeric] [Range= 1-1] [Missing=*]		
Statistics [NW/ W]	[Valid=8612 /-] [Invalid=1 /-]		
Pre-question	What industry do you (your company) work in? It is possible to mark more than one answer.		
Literal question	Retailing/shop		
Interviewer's instructions	[Asked if rekruttert=8 and R8K33=1. Demographical background questions asked only to newly recruited respondents.]		
Value	Label	Cases	Percentage
0		2098	24.4%
1	Retailing/shop	156	1.8%
97	No answer	0	
98	Not asked	6358	73.8%
Sysmiss		1	
<i>Warning: these figures indicate the number of cases found in the data file. They cannot be interpreted as summary statistics of the population of interest.</i>			
# r8k34_11: What industry do you work in: Transport/communications			
Information	[Type= discrete] [Format=numeric] [Range= 1-1] [Missing=*]		
Statistics [NW/ W]	[Valid=8612 /-] [Invalid=1 /-]		
Pre-question	What industry do you (your company) work in?		

# r8k34_11: What industry do you work in: Transport/communications			
	It is possible to mark more than one answer.		
Literal question	Transport/communications		
Interviewer's instructions	[Asked if rekruttert=8 and R8K33=1. Demographical background questions asked only to newly recruited respondents.]		
Value	Label	Cases	Percentage
0		2144	<div><div></div></div> 24.9%
1	Transport/communications	110	<div><div></div></div> 1.3%
97	No answer	0	
98	Not asked	6358	<div><div></div></div> 73.8%
Sysmiss		1	
<i>Warning: these figures indicate the number of cases found in the data file. They cannot be interpreted as summary statistics of the population of interest.</i>			
# r8k34_12: What industry do you work in: Culture/sport/organisations			
Information	[Type= discrete] [Format=numeric] [Range= 1-1] [Missing=*]		
Statistics [NW/ W]	[Valid=8612 /-] [Invalid=1 /-]		
Pre-question	What industry do you (your company) work in? It is possible to mark more than one answer.		
Literal question	Culture/sport/organisations		
Interviewer's instructions	[Asked if rekruttert=8 and R8K33=1. Demographical background questions asked only to newly recruited respondents.]		
Notes	Kultur/idrett/organisasjoner (Hvilken bransje arbeider du (din bedrift) innenfor?)		
Value	Label	Cases	Percentage
0		2175	<div><div></div></div> 25.3%
1	Culture/sport/organisations	79	<div><div></div></div> 0.9%
97	No answer	0	
98	Not asked	6358	<div><div></div></div> 73.8%
Sysmiss		1	
<i>Warning: these figures indicate the number of cases found in the data file. They cannot be interpreted as summary statistics of the population of interest.</i>			
# r8k34_13: What industry do you work in: Media/advertising/PR/information			
Information	[Type= discrete] [Format=numeric] [Range= 1-1] [Missing=*]		
Statistics [NW/ W]	[Valid=8612 /-] [Invalid=1 /-]		
Pre-question	What industry do you (your company) work in? It is possible to mark more than one answer.		
Literal question	Media/advertising/PR/information		
Interviewer's instructions	[Asked if rekruttert=8 and R8K33=1. Demographical background questions asked only to newly recruited respondents.]		
Notes	Media/reklame/PR/informasjon (Hvilken bransje arbeider du (din bedrift) innenfor?)		
Value	Label	Cases	Percentage
0		2192	<div><div></div></div> 25.5%
1	Media/advertising/PR/information	62	<div><div></div></div> 0.7%
97	No answer	0	
98	Not asked	6358	<div><div></div></div> 73.8%
Sysmiss		1	
<i>Warning: these figures indicate the number of cases found in the data file. They cannot be interpreted as summary statistics of the population of interest.</i>			

# r8k34_14: What industry do you work in: Research/analysis			
Information	[Type= discrete] [Format=numeric] [Range= 1-1] [Missing=*]		
Statistics [NW/ W]	[Valid=8612 /-] [Invalid=1 /-]		
Pre-question	What industry do you (your company) work in? It is possible to mark more than one answer.		
Literal question	Research/analysis		
Interviewer's instructions	[Asked if rekruttert=8 and R8K33=1. Demographical background questions asked only to newly recruited respondents.]		
Value	Label	Cases	Percentage
0		2159	<div></div> 25.1%
1	Research/analysis	95	<div></div> 1.1%
97	No answer	0	
98	Not asked	6358	<div></div> 73.8%
Sysmiss		1	
Warning: these figures indicate the number of cases found in the data file. They cannot be interpreted as summary statistics of the population of interest.			
# r8k34_15: What industry do you work in: Travel/hotels			
Information	[Type= discrete] [Format=numeric] [Range= 1-1] [Missing=*]		
Statistics [NW/ W]	[Valid=8612 /-] [Invalid=1 /-]		
Pre-question	What industry do you (your company) work in? It is possible to mark more than one answer.		
Literal question	Travel/hotels		
Interviewer's instructions	[Asked if rekruttert=8 and R8K33=1. Demographical background questions asked only to newly recruited respondents.]		
Value	Label	Cases	Percentage
0		2220	<div></div> 25.8%
1	Travel/hotels	34	<div></div> 0.4%
97	No answer	0	
98	Not asked	6358	<div></div> 73.8%
Sysmiss		1	
Warning: these figures indicate the number of cases found in the data file. They cannot be interpreted as summary statistics of the population of interest.			
# r8k34_16: What industry do you work in: Restaurants/catering			
Information	[Type= discrete] [Format=numeric] [Range= 1-1] [Missing=*]		
Statistics [NW/ W]	[Valid=8612 /-] [Invalid=1 /-]		
Pre-question	What industry do you (your company) work in? It is possible to mark more than one answer.		
Literal question	Restaurants/catering		
Interviewer's instructions	[Asked if rekruttert=8 and R8K33=1. Demographical background questions asked only to newly recruited respondents.]		
Value	Label	Cases	Percentage
0		2216	<div></div> 25.7%
1	Restaurants/catering	38	<div></div> 0.4%
97	No answer	0	
98	Not asked	6358	<div></div> 73.8%
Sysmiss		1	
Warning: these figures indicate the number of cases found in the data file. They cannot be interpreted as summary statistics of the population of interest.			

# r8k34_17: What industry do you work in: Telecommunications/IT			
Information	[Type= discrete] [Format=numeric] [Range= 1-1] [Missing=*]		
Statistics [NW/ W]	[Valid=8612 /-] [Invalid=1 /-]		
Pre-question	What industry do you (your company) work in? It is possible to mark more than one answer.		
Literal question	Telecommunications/IT		
Interviewer's instructions	[Asked if rekruttert=8 and R8K33=1. Demographical background questions asked only to newly recruited respondents.]		
Value	Label	Cases	Percentage
0		2108	<div></div> 24.5%
1	Telecommunications/IT	146	<div></div> 1.7%
97	No answer	0	
98	Not asked	6358	<div></div> 73.8%
Sysmiss		1	
Warning: these figures indicate the number of cases found in the data file. They cannot be interpreted as summary statistics of the population of interest.			
# r8k34_18: What industry do you work in: Banking/insurance/finance			
Information	[Type= discrete] [Format=numeric] [Range= 1-1] [Missing=*]		
Statistics [NW/ W]	[Valid=8612 /-] [Invalid=1 /-]		
Pre-question	What industry do you (your company) work in? It is possible to mark more than one answer.		
Literal question	Banking/insurance/finance		
Interviewer's instructions	[Asked if rekruttert=8 and R8K33=1. Demographical background questions asked only to newly recruited respondents.]		
Value	Label	Cases	Percentage
0		2173	<div></div> 25.2%
1	Banking/insurance/finance	81	<div></div> 0.9%
97	No answer	0	
98	Not asked	6358	<div></div> 73.8%
Sysmiss		1	
Warning: these figures indicate the number of cases found in the data file. They cannot be interpreted as summary statistics of the population of interest.			
# r8k34_19: What industry do you work in: Commercial services			
Information	[Type= discrete] [Format=numeric] [Range= 1-1] [Missing=*]		
Statistics [NW/ W]	[Valid=8612 /-] [Invalid=1 /-]		
Pre-question	What industry do you (your company) work in? It is possible to mark more than one answer.		
Literal question	Commercial services		
Interviewer's instructions	[Asked if rekruttert=8 and R8K33=1. Demographical background questions asked only to newly recruited respondents.]		
Notes	Forretningsmessig service-/tjenesteyting (Hvilken bransje arbeider du (din bedrift) innenfor?)		
Value	Label	Cases	Percentage
0		2105	<div></div> 24.4%
1	Commercial services	149	<div></div> 1.7%
97	No answer	0	
98	Not asked	6358	<div></div> 73.8%
Sysmiss		1	
Warning: these figures indicate the number of cases found in the data file. They cannot be interpreted as summary statistics of the population of interest.			

# r8k34_20: What industry do you work in: Oil/gas			
Information		[Type= discrete] [Format=numeric] [Range= 1-1] [Missing=*]	
Statistics [NW/ W]		[Valid=8612 /-] [Invalid=1 /-]	
Pre-question		What industry do you (your company) work in? It is possible to mark more than one answer.	
Literal question		Oil/gas	
Interviewer's instructions		[Asked if rekruttert=8 and R8K33=1. Demographical background questions asked only to newly recruited respondents.]	
Value	Label	Cases	Percentage
0		2124	<div></div> 24.7%
1	Oil/gas	130	<div></div> 1.5%
97	No answer	0	
98	Not asked	6358	<div></div> 73.8%
Sysmiss		1	
Warning: these figures indicate the number of cases found in the data file. They cannot be interpreted as summary statistics of the population of interest.			
# r8k34_21: What industry do you work in: Other			
Information		[Type= discrete] [Format=numeric] [Range= 1-1] [Missing=*]	
Statistics [NW/ W]		[Valid=8612 /-] [Invalid=1 /-]	
Pre-question		What industry do you (your company) work in? It is possible to mark more than one answer.	
Literal question		Other	
Interviewer's instructions		[Asked if rekruttert=8 and R8K33=1. Demographical background questions asked only to newly recruited respondents.]	
Value	Label	Cases	Percentage
0		2103	<div></div> 24.4%
1	Annet	151	<div></div> 1.8%
97	No answer	0	
98	Not asked	6358	<div></div> 73.8%
Sysmiss		1	
Warning: these figures indicate the number of cases found in the data file. They cannot be interpreted as summary statistics of the population of interest.			
# r8k34_21_other: What industry do you work in: Other [anonymized]			
Information		[Type= discrete] [Format=character] [Missing=*]	
Statistics [NW/ W]		[Valid=0 /-]	
Pre-question		What industry do you (your company) work in? It is possible to mark more than one answer.	
Literal question		Other [anonymized]	
Interviewer's instructions		[Asked if rekruttert=8 and R8K33=1. Demographical background questions asked only to newly recruited respondents.] [Data withheld for the sake of anonymity]	
# r8k25: Gross annual income			
Information		[Type= discrete] [Format=numeric] [Range= 1-8] [Missing=*]	
Statistics [NW/ W]		[Valid=8612 /-] [Invalid=1 /-]	
Pre-question		What is your current income?	
Literal question		Gross annual income is:	
Interviewer's instructions		[Asked if rekruttert=8. Demographical background questions asked only to newly recruited respondents.]	

# r8k25: Gross annual income			
		[Question on income is also asked respondents in previous waves. See documentation for r8B2_1 and r8B2_2.]	
Value	Label	Cases	Percentage
1	<150 000	557	<div><div></div></div> 6.5%
2	150 001 - 300 000	602	<div><div></div></div> 7.0%
3	300 001 - 400 000	621	<div><div></div></div> 7.2%
4	400 001 - 500 000	779	<div><div></div></div> 9.0%
5	500 001 - 600 000	559	<div><div></div></div> 6.5%
6	600 001 - 700 000	309	<div><div></div></div> 3.6%
7	700 001 - 1 000 000	353	<div><div></div></div> 4.1%
8	>1 000 000	154	<div><div></div></div> 1.8%
97	No answer	243	<div><div></div></div> 2.8%
98	Not asked	4435	<div><div></div></div> 51.5%
Sysmiss		1	
Warning: these figures indicate the number of cases found in the data file. They cannot be interpreted as summary statistics of the population of interest.			
# r8k26: Highest completed education			
Information	[Type= discrete] [Format=numeric] [Range= 1-14] [Missing=*]		
Statistics [NW/ W]	[Valid=8612 /-] [Invalid=1 /-]		
Literal question	What is your highest completed education?		
Interviewer's instructions	[Asked if rekruttert=8. Demographical background questions asked only to newly recruited respondents.] [This question is missing the following category by mistake: Certificate for additional further education (technical college)]		
Value	Label	Cases	Percentage
1	No completed education	38	<div><div></div></div> 0.4%
2	Primary school (first part of compulsory education)	34	<div><div></div></div> 0.4%
3	Elementary school (primary, 7 year elementary school, continuation school, secondary school)	407	<div><div></div></div> 4.7%
4	College certificate	52	<div><div></div></div> 0.6%
5	Completed upper secondary education, general studies/preparatory education programme, oneyear post admission	565	<div><div></div></div> 6.6%
6	Completed upper secondary education, vocational subjects/education programmes (qualifying examination, apprenticeship examination)	602	<div><div></div></div> 7.0%
7	Pre-university/college course that does not give credits	63	<div><div></div></div> 0.7%
8	University/university college, less than three years, but at least 2 years (university college graduate 2 and 2½ year)	414	<div><div></div></div> 4.8%
9	Completed 3-4 year education from university college (Bachelor, teacher's college, nursing college, pre-school teacher, engineer, business economist, etc.)	733	<div><div></div></div> 8.5%
10	Completed 3-4 year education from University (Bachelor)	278	<div><div></div></div> 3.2%
11	Completed 5-6 year education from university college (Master)	300	<div><div></div></div> 3.5%
12	Completed 5-6 year education from university (master, graduate), further professional education (theologist, psychologist, physician, veterinarian, engineer, architect, senior business economist)	400	<div><div></div></div> 4.6%
13	Research level (Ph.D.)	66	<div><div></div></div> 0.8%
14	None of these	63	<div><div></div></div> 0.7%
97	No answer	162	<div><div></div></div> 1.9%
98	Not asked	4435	<div><div></div></div> 51.5%
Sysmiss		1	
Warning: these figures indicate the number of cases found in the data file. They cannot be interpreted as summary statistics of the population of interest.			

# r8k27: Marital status				
Information		[Type= discrete] [Format=numeric] [Range= 1-9] [Missing=*]		
Statistics [NW/ W]		[Valid=8612 /-] [Invalid=1 /-]		
Pre-question		Marital status.		
Literal question		Please click whichever alternative is most applicable.		
Interviewer's instructions		[Asked if rekruttert=8. Demographical background questions asked only to newly recruited respondents.]		
Value	Label	Cases	Percentage	
1	Never been married	622	<div><div></div></div>	7.2%
2	Married	1983	<div><div></div></div>	23.0%
3	Legally registrered partner	7	<div><div></div></div>	0.1%
4	Cohabitant	786	<div><div></div></div>	9.1%
5	Divorced/separated	271	<div><div></div></div>	3.1%
6	Former cohabitant	134	<div><div></div></div>	1.6%
7	Former legally registrered partner	1	<div><div></div></div>	0.0%
8	Widow/widower	115	<div><div></div></div>	1.3%
9	Other:	98	<div><div></div></div>	1.1%
97	No answer	160	<div><div></div></div>	1.9%
98	Not asked	4435	<div><div></div></div>	51.5%
Sysmiss		1		
Warning: these figures indicate the number of cases found in the data file. They cannot be interpreted as summary statistics of the population of interest.				
# r8k27_9_other: Marital status, other [anonymized]				
Information		[Type= discrete] [Format=character] [Missing=*]		
Statistics [NW/ W]		[Valid=0 /-]		
Pre-question		Marital status.		
Literal question		Marital status, other		
Interviewer's instructions		[Asked if rekruttert=8. Demographical background questions asked only to newly recruited respondents.]		
		[Data withheld for the sake of anonymity]		
# r8k28: Citizenship				
Information		[Type= discrete] [Format=numeric] [Range= 1-2] [Missing=*]		
Statistics [NW/ W]		[Valid=8612 /-] [Invalid=1 /-]		
Pre-question		Citizenship.		
Literal question		Are you:		
Interviewer's instructions		[Asked if rekruttert=8. Demographical background questions asked only to newly recruited respondents.]		
Value	Label	Cases	Percentage	
1	Norwegian citizen	3706	<div><div></div></div>	43.0%
2	Citizen of a different country. Please indicate which country:	318	<div><div></div></div>	3.7%
97	No answer	153	<div><div></div></div>	1.8%
98	Not asked	4435	<div><div></div></div>	51.5%
Sysmiss		1		
Warning: these figures indicate the number of cases found in the data file. They cannot be interpreted as summary statistics of the population of interest.				
# r8k28_2_other: Citizenship, different country than Norway [anonymized]				
Information		[Type= discrete] [Format=character] [Missing=*]		
Statistics [NW/ W]		[Valid=0 /-]		

# r8k28_2_other: Citizenship, different country than Norway [anonymized]	
Pre-question	Citizenship.
Literal question	Are you:
Interviewer's instructions	<p>[Asked if rekruttert=8. Demographical background questions asked only to newly recruited respondents.]</p> <p>[Data withheld for the sake of anonymity]</p>

# r8hp1: Your health			
Information	[Type= discrete] [Format=numeric] [Range= 1-5] [Missing=*]		
Statistics [NW/ W]	[Valid=8612 /-] [Invalid=1 /-]		
Literal question	In general, would you say your health is:		
Interviewer's instructions	[Asked if rekruttert=8. Demographical background questions asked only to newly recruited respondents.]		
Value	Label	Cases	Percentage
1	Excellent	810	<div><div></div></div> 9.4%
2	Very good	1538	<div><div></div></div> 17.9%
3	Good	1147	<div><div></div></div> 13.3%
4	Somewhat good	394	<div><div></div></div> 4.6%
5	Poor	135	<div><div></div></div> 1.6%
97	No answer	153	<div><div></div></div> 1.8%
98	Not asked	4435	<div><div></div></div> 51.5%
Sysmiss		1	
Warning: these figures indicate the number of cases found in the data file. They cannot be interpreted as summary statistics of the population of interest.			
# r8k42: Number of children under the age of 16			
Information	[Type= discrete] [Format=numeric] [Range= 1-7] [Missing=*]		
Statistics [NW/ W]	[Valid=8612 /-] [Invalid=1 /-]		
Literal question	Do you have any children under the age of 16 who live at home with you, and if so, how many?		
Interviewer's instructions	[Asked if rekruttert=8. Demographical background questions asked only to newly recruited respondents.]		
Value	Label	Cases	Percentage
1	None	2957	<div><div></div></div> 34.3%
2	1	430	<div><div></div></div> 5.0%
3	2	428	<div><div></div></div> 5.0%
4	3	140	<div><div></div></div> 1.6%
5	4	11	<div><div></div></div> 0.1%
6	5	9	<div><div></div></div> 0.1%
7	6 or more	6	<div><div></div></div> 0.1%
97	No answer	196	<div><div></div></div> 2.3%
98	Not asked	4435	<div><div></div></div> 51.5%
Sysmiss		1	
Warning: these figures indicate the number of cases found in the data file. They cannot be interpreted as summary statistics of the population of interest.			
# r8qreview1: Satisfied with: The survey			
Information	[Type= discrete] [Format=numeric] [Range= 1-5] [Missing=*]		
Statistics [NW/ W]	[Valid=8612 /-] [Invalid=1 /-]		
Pre-question	We are interested in knowing more about how participants perceive our surveys.		
Literal question	All in all, how satisfied are you with the survey?		
Interviewer's instructions	[All respondents asked.]		
Notes	Vi er interessert i å vite mer om hvordan du som deltaker oppfatter undersøkelsene våre. Alt i alt, hvor tilfreds er d		
Value	Label	Cases	Percentage
1	Very satisfied	1010	<div><div></div></div> 11.7%
2	Satisfied	5220	<div><div></div></div> 60.6%
3	Somewhat satisfied	1653	<div><div></div></div> 19.2%
4	Dissatisfied	263	<div><div></div></div> 3.1%

# r8qreview1: Satisfied with: The survey			
Value	Label	Cases	Percentage
5	Very dissatisfied	57	<div><div></div></div> 0.7%
97	No answer	409	<div><div></div></div> 4.7%
Sysmiss		1	
Warning: these figures indicate the number of cases found in the data file. They cannot be interpreted as summary statistics of the population of interest.			
# r8P1: Gender			
Information	[Type= discrete] [Format=numeric] [Missing=*]		
Statistics [NW/ W]	[Valid=8612 /-] [Invalid=1 /-]		
Value	Label	Cases	Percentage
1	Male	4282	<div><div></div></div> 49.7%
2	Female	4330	<div><div></div></div> 50.3%
Sysmiss		1	
Warning: these figures indicate the number of cases found in the data file. They cannot be interpreted as summary statistics of the population of interest.			
# r8P2: Region			
Information	[Type= discrete] [Format=numeric] [Missing=*]		
Statistics [NW/ W]	[Valid=8612 /-] [Invalid=1 /-]		
Value	Label	Cases	Percentage
1	Oslo/Akershus	2447	<div><div></div></div> 28.4%
2	Østlandet	2037	<div><div></div></div> 23.7%
3	Sørlandet	438	<div><div></div></div> 5.1%
4	Vestlandet	2234	<div><div></div></div> 25.9%
5	Trøndelag	769	<div><div></div></div> 8.9%
6	Nord-Norge	687	<div><div></div></div> 8.0%
Sysmiss		1	
Warning: these figures indicate the number of cases found in the data file. They cannot be interpreted as summary statistics of the population of interest.			
# r8P3: County			
Information	[Type= discrete] [Format=numeric] [Missing=*]		
Statistics [NW/ W]	[Valid=8612 /-] [Invalid=1 /-]		
Value	Label	Cases	Percentage
1	Akershus	1063	<div><div></div></div> 12.3%
2	Oslo	1384	<div><div></div></div> 16.1%
3	Østfold	445	<div><div></div></div> 5.2%
4	Vestfold	369	<div><div></div></div> 4.3%
5	Hedmark	257	<div><div></div></div> 3.0%
6	Oppland	268	<div><div></div></div> 3.1%
7	Buskerud	440	<div><div></div></div> 5.1%
8	Telemark	258	<div><div></div></div> 3.0%
9	Vest-Agder	278	<div><div></div></div> 3.2%
10	Aust-Agder	160	<div><div></div></div> 1.9%
11	Rogaland	769	<div><div></div></div> 8.9%
12	Hordaland	954	<div><div></div></div> 11.1%
13	Sogn og Fjordane	158	<div><div></div></div> 1.8%
14	Møre og Romsdal	353	<div><div></div></div> 4.1%
15	Sør-Trøndelag	580	<div><div></div></div> 6.7%

# r8P3: County			
Value	Label	Cases	Percentage
16	Nord-Trøndelag	189	<div><div></div></div> 2.2%
17	Nordland	342	<div><div></div></div> 4.0%
18	Troms	251	<div><div></div></div> 2.9%
19	Finmark	94	<div><div></div></div> 1.1%
Sysmiss		1	
Warning: these figures indicate the number of cases found in the data file. They cannot be interpreted as summary statistics of the population of interest.			
# r8P5_1: Age			
Information	[Type= discrete] [Format=numeric] [Missing=*]		
Statistics [NW/ W]	[Valid=8612 /-] [Invalid=1 /-]		
Value	Label	Cases	Percentage
1	18-25 years	666	<div><div></div></div> 7.7%
2	26-35 years	1113	<div><div></div></div> 12.9%
3	36-45 years	1277	<div><div></div></div> 14.8%
4	46-55 years	1662	<div><div></div></div> 19.3%
5	56-65 years	1898	<div><div></div></div> 22.0%
6	66-75 years	1557	<div><div></div></div> 18.1%
7	75 and above	439	<div><div></div></div> 5.1%
Sysmiss		1	
Warning: these figures indicate the number of cases found in the data file. They cannot be interpreted as summary statistics of the population of interest.			
# r8P5_2: Age			
Information	[Type= discrete] [Format=numeric] [Missing=*]		
Statistics [NW/ W]	[Valid=8612 /-] [Invalid=1 /-]		
Value	Label	Cases	Percentage
1	18-29 years	1092	<div><div></div></div> 12.7%
2	30-59 years	4358	<div><div></div></div> 50.6%
3	60 and above	3162	<div><div></div></div> 36.7%
Sysmiss		1	
Warning: these figures indicate the number of cases found in the data file. They cannot be interpreted as summary statistics of the population of interest.			
# r8B1: Which description best applies to what you have been doing the last week?			
Information	[Type= discrete] [Format=numeric] [Missing=*]		
Statistics [NW/ W]	[Valid=8611 /-] [Invalid=2 /-]		
Literal question	Which of the following descriptions best applies to what you have been doing for the last 7 days.		
Post-question	Mark one alternative.		
Interviewer's instructions	[This variable is a compilation of w01_k20, w03_r3k20, r4k20, r5k20, r6k33, r7k33, r8k33. Newest value is always applied.]		
Value	Label	Cases	Percentage
1	Paid work (or temporarily absent)	4918	<div><div></div></div> 57.1%
2	Studying (not paid for by an employer)	603	<div><div></div></div> 7.0%
3	Unemployed and actively seeking work	183	<div><div></div></div> 2.1%
4	Unemployed. Want a job, but not actively seeking work	56	<div><div></div></div> 0.7%
5	Permanently ill or disabled	306	<div><div></div></div> 3.6%
6	Retired	1760	<div><div></div></div> 20.4%
7	Civilian or military service	18	<div><div></div></div> 0.2%

# r8B1: Which description best applies to what you have been doing the last week?			
Value	Label	Cases	Percentage
8	At home, looking after children or others	109	<div><div></div></div> 1.3%
9	Other	497	<div><div></div></div> 5.8%
97	No answer	10	<div><div></div></div> 0.1%
98	Not asked	151	<div><div></div></div> 1.8%
Sysmiss		2	
Warning: these figures indicate the number of cases found in the data file. They cannot be interpreted as summary statistics of the population of interest.			
# r8B2_1: Gross annual income [From wave 1. Open text]			
Information	[Type= discrete] [Format=numeric] [Missing=*]		
Statistics [NW/ W]	[Valid=8611 /-] [Invalid=2 /-]		
Pre-question	What is your current income?		
Literal question	Gross annual income is:		
Interviewer's instructions	<p>[This variable is a copy of w01_k25_1. The variable has not been merged with r8B2_2 due to lack of harmony between variables. w01_k25_1 is the only variable, prior to r8k25 in wave 8, where it is specifically asked about gross annual income. The variables that form the basis of r8B2_2 ask for "current income" without specifying gross / net. Another difference is that w01_k25_1 does not have answer categories but open answers. The variables that form r8B2_2 all have predefined intervals.</p> <p>In most cases, the respondent will have reported income in either r8B2_1, r8B2_2 or R8K25, depending on when they were recruited to the panel.]</p>		
# r8B2_2: Current income [From wave 3, 4 and 5. Categorical]			
Information	[Type= discrete] [Format=numeric] [Missing=*]		
Statistics [NW/ W]	[Valid=8611 /-] [Invalid=2 /-]		
Literal question	What is your current income?		
Interviewer's instructions	<p>[This variable is a compilation of w03_r3k25, r4k25 and r5k25.</p> <p>The variable has not been merged with r8B2_1 or r8k25 due to lack of harmony between variables. In R8B2_1 and r8B2_1, it is specifically asked about gross annual income. The variables that form the basis of r8B2_2 ask for "current income" without specifying gross / net. Another difference is that w01_k25_1 does not have answer categories but open answers. The variables that form r8B2_2 all have predefined intervals.]</p>		
Value	Label	Cases	Percentage
1	< 150 000	265	<div><div></div></div> 3.1%
2	150 001 - 300 000	380	<div><div></div></div> 4.4%
3	300 001 - 400 000	464	<div><div></div></div> 5.4%
4	400 001 - 500 000	492	<div><div></div></div> 5.7%
5	500 001 - 600 000	379	<div><div></div></div> 4.4%
6	600 001 - 700 000	193	<div><div></div></div> 2.2%
7	700 001 - 1 000 000	212	<div><div></div></div> 2.5%
8	>1 000 000	98	<div><div></div></div> 1.1%
97	No answer	72	<div><div></div></div> 0.8%
98	Not asked	6056	<div><div></div></div> 70.3%
Sysmiss		2	
Warning: these figures indicate the number of cases found in the data file. They cannot be interpreted as summary statistics of the population of interest.			
# r8B3_1: Highest level of completed education			
Information	[Type= discrete] [Format=numeric] [Missing=*]		
Statistics [NW/ W]	[Valid=8612 /-] [Invalid=1 /-]		
Literal question	What is your highest level of completed education		

# r8B3_1: Highest level of completed education				
Interviewer's instructions		[This variable is a recode of r8B3_2.]		
Value	Label	Cases	Percentage	
1	No education/elementary school	881	<div></div>	10.2%
2	Upper secondary education	2948	<div></div>	34.2%
3	University/university college	4391	<div></div>	51.0%
97	No answer	392	<div></div>	4.6%
Sysmiss		1		
<i>Warning: these figures indicate the number of cases found in the data file. They cannot be interpreted as summary statistics of the population of interest.</i>				
# r8B3_2: Highest level of completed education				
Information		[Type= discrete] [Format=numeric] [Missing=*]		
Statistics [NW/ W]		[Valid=8612 /-] [Invalid=1 /-]		
Literal question		What is your highest level of completed education		
Interviewer's instructions		[This variable is a compilation of w01_k26, w03_r3k26, r4k26, r5k26, r6k26 and R8K26. Newest value is always applied.]		
Value	Label	Cases	Percentage	
1	No completed education	57	<div></div>	0.7%
2	Primary school (first part of compulsory education)	56	<div></div>	0.7%
3	Elementary school (primary, 7 year elementary school, continuation school, secondary school)	768	<div></div>	8.9%
4	College certificate	87	<div></div>	1.0%
5	Completed upper secondary education, general studies/preparatory education programme, one-year post admission	1107	<div></div>	12.9%
6	Completed upper secondary education, vocational subjects/education programmes (qualifying examination, apprenticeship examination)	1156	<div></div>	13.4%
7	Pre-university/college course that does not give credits	110	<div></div>	1.3%
8	Diploma from addition to upper secondary education (vocational, technical college)	575	<div></div>	6.7%
9	University/university college, less than three years, but at least 2 years (university college graduate 2 and 2½ year)	1153	<div></div>	13.4%
10	Completed 3-4 year education from university college (Bachelor, teacher's college, nursing college, pre-school teacher, engineer, business economist, etc.)	1162	<div></div>	13.5%
11	Completed 3-4 year education from University (Bachelor)	599	<div></div>	7.0%
12	Completed 5-6 year education from university college (Master)	731	<div></div>	8.5%
13	Completed 5-6 year education from university (master, graduate), further professional education (theologist, psychologist, physician, veterinarian, engineer, architect, senior business economist)	595	<div></div>	6.9%
14	Research level (Ph.D.)	151	<div></div>	1.8%
15	None of these	122	<div></div>	1.4%
97	No answer	183	<div></div>	2.1%
Sysmiss		1		
<i>Warning: these figures indicate the number of cases found in the data file. They cannot be interpreted as summary statistics of the population of interest.</i>				
# r8B4: Health condition				
Information		[Type= discrete] [Format=numeric] [Missing=*]		
Statistics [NW/ W]		[Valid=8462 /-] [Invalid=151 /-]		
Literal question		Generally speaking, would you say that your health is:		
Interviewer's instructions		[This variable is a compilation of w02_hp1, w03_r3hp1 og R8Hp1. Newest value is always applied.]		

# r8B4: Health condition			
Value	Label	Cases	Percentage
1	Excellent	1545	<div><div></div></div> 18.3%
2	Very good	3187	<div><div></div></div> 37.7%
3	Good	2373	<div><div></div></div> 28.0%
4	Quite good	796	<div><div></div></div> 9.4%
5	Poor	254	<div><div></div></div> 3.0%
97	No answer	30	<div><div></div></div> 0.4%
98	Not asked	277	<div><div></div></div> 3.3%
Sysmiss		151	
Warning: these figures indicate the number of cases found in the data file. They cannot be interpreted as summary statistics of the population of interest.			
# r8B5: Living with children under 16 years			
Information	[Type= discrete] [Format=numeric] [Missing=*]		
Statistics [NW/ W]	[Valid=8297 /-] [Invalid=316 /-]		
Literal question	Do you have any children under the age of 16 who live at home with you, and if so, how many?		
Interviewer's instructions	[This variable is a compilation of r4k42, r5k42 and R8K42. Newest value is always applied.]		
Value	Label	Cases	Percentage
1	None	6092	<div><div></div></div> 73.4%
2	1	848	<div><div></div></div> 10.2%
3	2	856	<div><div></div></div> 10.3%
4	3	246	<div><div></div></div> 3.0%
5	4	23	<div><div></div></div> 0.3%
6	5	10	<div><div></div></div> 0.1%
7	6 or more	8	<div><div></div></div> 0.1%
97	No answer	18	<div><div></div></div> 0.2%
98	Not asked	196	<div><div></div></div> 2.4%
99		0	
Sysmiss		316	
Warning: these figures indicate the number of cases found in the data file. They cannot be interpreted as summary statistics of the population of interest.			
# r8B6: Marital status			
Information	[Type= discrete] [Format=numeric] [Missing=*]		
Statistics [NW/ W]	[Valid=8604 /-] [Invalid=9 /-]		
Literal question	Marital status. Please click whichever alternative is most applicable.		
Interviewer's instructions	[This variable is a compilation of w01_k27, w03_r3k27, r4k27, r5k27 og R8K27. Newest value is always applied.]		
Value	Label	Cases	Percentage
1	Never been married	1144	<div><div></div></div> 13.3%
2	Married	4475	<div><div></div></div> 52.0%
3	Legally registered partner	16	<div><div></div></div> 0.2%
4	Cohabitant	1540	<div><div></div></div> 17.9%
5	Divorced/separated	617	<div><div></div></div> 7.2%
6	Former cohabitant	285	<div><div></div></div> 3.3%
7	Former legally registered partner	2	<div><div></div></div> 0.0%
8	Widow/widower	221	<div><div></div></div> 2.6%
9	Other:	129	<div><div></div></div> 1.5%
97	No answer	12	<div><div></div></div> 0.1%

# r8B6: Marital status			
Value	Label	Cases	Percentage
98	Not asked	163	<div><div></div></div> 1.9%
Sysmiss		9	
Warning: these figures indicate the number of cases found in the data file. They cannot be interpreted as summary statistics of the population of interest.			
# r8B7: Citizenship			
Information	[Type= discrete] [Format=numeric] [Missing=*]		
Statistics [NW/ W]	[Valid=4427 /-] [Invalid=4186 /-]		
Literal question	Citizenship. Are you:		
Interviewer's instructions	[This variable is a compilation of w01_k28, w03_r3k28, r4k28, r5k28 and R8K28. Newest value is always applied.]		
Value	Label	Cases	Percentage
1	A Norwegian citizen	4189	<div><div></div></div> 94.6%
2	A citizen of another county. Please select which:	222	<div><div></div></div> 5.0%
97	No answer	13	<div><div></div></div> 0.3%
98	Not asked	3	<div><div></div></div> 0.1%
Sysmiss		4186	
Warning: these figures indicate the number of cases found in the data file. They cannot be interpreted as summary statistics of the population of interest.			
# r8B8_1: What industry do you work in: Public central administration			
Information	[Type= discrete] [Format=numeric] [Missing=*]		
Statistics [NW/ W]	[Valid=8611 /-] [Invalid=2 /-]		
Literal question	What industry do you (your company) work in?		
Post-question	It is possible to mark more than one answer.		
Interviewer's instructions	[This variable is a compilation of r6k34_1 - r6k34_21, r7k34_1-r7k34_21 and R8K34_1-r8k34_21. Newest value is always applied.]		
Value	Label	Cases	Percentage
0	Not selected	5172	<div><div></div></div> 60.1%
1	Public central administration	484	<div><div></div></div> 5.6%
97	No answer	5	<div><div></div></div> 0.1%
98	Not asked	2950	<div><div></div></div> 34.3%
Sysmiss		2	
Warning: these figures indicate the number of cases found in the data file. They cannot be interpreted as summary statistics of the population of interest.			
# r8B8_2: What industry do you work in: Kindergarten/school/teaching			
Information	[Type= discrete] [Format=numeric] [Missing=*]		
Statistics [NW/ W]	[Valid=8611 /-] [Invalid=2 /-]		
Literal question	What industry do you (your company) work in?		
Post-question	It is possible to mark more than one answer.		
Interviewer's instructions	[This variable is a compilation of r6k34_1 - r6k34_21, r7k34_1-r7k34_21 and R8K34_1-r8k34_21. Newest value is always applied.]		
Value	Label	Cases	Percentage
0	Not selected	4921	<div><div></div></div> 57.1%
1	Kindergarten/school/teaching	735	<div><div></div></div> 8.5%
97	No answer	5	<div><div></div></div> 0.1%
98	Not asked	2950	<div><div></div></div> 34.3%
Sysmiss		2	
Warning: these figures indicate the number of cases found in the data file. They cannot be interpreted as summary statistics of the population of interest.			

# r8B8_3: What industry do you work in: Health services			
Information	[Type= discrete] [Format=numeric] [Missing=*]		
Statistics [NW/ W]	[Valid=8611 /-] [Invalid=2 /-]		
Literal question	What industry do you (your company) work in?		
Post-question	It is possible to mark more than one answer.		
Interviewer's instructions	[This variable is a compilation of r6k34_1 - r6k34_21, r7k34_1-r7k34_21 and R8K34_1-r8k34_21. Newest value is always applied.]		
Value	Label	Cases	Percentage
0	Not selected	5010	<div><div></div></div> 58.2%
1	Health services	646	<div><div></div></div> 7.5%
97	No answer	5	<div><div></div></div> 0.1%
98	Not asked	2950	<div><div></div></div> 34.3%
Sysmiss		2	
Warning: these figures indicate the number of cases found in the data file. They cannot be interpreted as summary statistics of the population of interest.			
# r8B8_4: What industry do you work in: Social services/child protection			
Information	[Type= discrete] [Format=numeric] [Missing=*]		
Statistics [NW/ W]	[Valid=8611 /-] [Invalid=2 /-]		
Literal question	What industry do you (your company) work in?		
Post-question	It is possible to mark more than one answer.		
Interviewer's instructions	[This variable is a compilation of r6k34_1 - r6k34_21, r7k34_1-r7k34_21 and R8K34_1-r8k34_21. Newest value is always applied.]		
Value	Label	Cases	Percentage
0	Not selected	5513	<div><div></div></div> 64.0%
1	Social services/child protection	143	<div><div></div></div> 1.7%
97	No answer	5	<div><div></div></div> 0.1%
98	Not asked	2950	<div><div></div></div> 34.3%
Sysmiss		2	
Warning: these figures indicate the number of cases found in the data file. They cannot be interpreted as summary statistics of the population of interest.			
# r8B8_5: What industry do you work in: Nursing and care services			
Information	[Type= discrete] [Format=numeric] [Missing=*]		
Statistics [NW/ W]	[Valid=8611 /-] [Invalid=2 /-]		
Literal question	What industry do you (your company) work in?		
Post-question	It is possible to mark more than one answer.		
Interviewer's instructions	[This variable is a compilation of r6k34_1 - r6k34_21, r7k34_1-r7k34_21 and R8K34_1-r8k34_21. Newest value is always applied.]		
Value	Label	Cases	Percentage
0	Not selected	5371	<div><div></div></div> 62.4%
1	Nursing and care services	285	<div><div></div></div> 3.3%
97	No answer	5	<div><div></div></div> 0.1%
98	Not asked	2950	<div><div></div></div> 34.3%
Sysmiss		2	
Warning: these figures indicate the number of cases found in the data file. They cannot be interpreted as summary statistics of the population of interest.			
# r8B8_6: What industry do you work in: Defence/police/judicial system/security			
Information	[Type= discrete] [Format=numeric] [Missing=*]		

# r8B8_6: What industry do you work in: Defence/police/judicial system/security			
Statistics [NW/ W]	[Valid=8611 /-] [Invalid=2 /-]		
Literal question	What industry do you (your company) work in?		
Post-question	It is possible to mark more than one answer.		
Interviewer's instructions	[This variable is a compilation of r6k34_1 - r6k34_21, r7k34_1-r7k34_21 and R8K34_1-r8k34_21. Newest value is always applied.]		
Value	Label	Cases	Percentage
0	Not selected	5502	<div><div></div></div> 63.9%
1	Defence/police/judicial system/security	154	<div><div></div></div> 1.8%
97	No answer	5	<div><div></div></div> 0.1%
98	Not asked	2950	<div><div></div></div> 34.3%
Sysmiss		2	
Warning: these figures indicate the number of cases found in the data file. They cannot be interpreted as summary statistics of the population of interest.			
# r8B8_7: What industry do you work in: Agriculture/forestry/fishing			
Information	[Type= discrete] [Format=numeric] [Missing=*]		
Statistics [NW/ W]	[Valid=8611 /-] [Invalid=2 /-]		
Literal question	What industry do you (your company) work in?		
Post-question	It is possible to mark more than one answer.		
Interviewer's instructions	[This variable is a compilation of r6k34_1 - r6k34_21, r7k34_1-r7k34_21 and R8K34_1-r8k34_21. Newest value is always applied.]		
Value	Label	Cases	Percentage
0	Not selected	5477	<div><div></div></div> 63.6%
1	Agriculture/forestry/fishing	179	<div><div></div></div> 2.1%
97	No answer	5	<div><div></div></div> 0.1%
98	Not asked	2950	<div><div></div></div> 34.3%
Sysmiss		2	
Warning: these figures indicate the number of cases found in the data file. They cannot be interpreted as summary statistics of the population of interest.			
# r8B8_8: What industry do you work in: Industry/technology			
Information	[Type= discrete] [Format=numeric] [Missing=*]		
Statistics [NW/ W]	[Valid=8611 /-] [Invalid=2 /-]		
Literal question	What industry do you (your company) work in?		
Post-question	It is possible to mark more than one answer.		
Interviewer's instructions	[This variable is a compilation of r6k34_1 - r6k34_21, r7k34_1-r7k34_21 and R8K34_1-r8k34_21. Newest value is always applied.]		
Value	Label	Cases	Percentage
0	Not selected	5243	<div><div></div></div> 60.9%
1	Industry/technology	413	<div><div></div></div> 4.8%
97	No answer	5	<div><div></div></div> 0.1%
98	Not asked	2950	<div><div></div></div> 34.3%
Sysmiss		2	
Warning: these figures indicate the number of cases found in the data file. They cannot be interpreted as summary statistics of the population of interest.			
# r8B8_9: What industry do you work in: Building/construction			
Information	[Type= discrete] [Format=numeric] [Missing=*]		
Statistics [NW/ W]	[Valid=8611 /-] [Invalid=2 /-]		

# r8B8_9: What industry do you work in: Building/construction			
Literal question	What industry do you (your company) work in?		
Post-question	It is possible to mark more than one answer.		
Interviewer's instructions	[This variable is a compilation of r6k34_1 - r6k34_21, r7k34_1-r7k34_21 and R8K34_1-r8k34_21. Newest value is always applied.]		
Value	Label	Cases	Percentage
0	Not selected	5239	<div><div></div></div> 60.8%
1	Building/construction	417	<div><div></div></div> 4.8%
97	No answer	5	<div><div></div></div> 0.1%
98	Not asked	2950	<div><div></div></div> 34.3%
Sysmiss		2	
<i>Warning: these figures indicate the number of cases found in the data file. They cannot be interpreted as summary statistics of the population of interest.</i>			
# r8B8_10: What industry do you work in: Retailing/shop			
Information	[Type= discrete] [Format=numeric] [Missing=*]		
Statistics [NW/ W]	[Valid=8611 /-] [Invalid=2 /-]		
Literal question	What industry do you (your company) work in?		
Post-question	It is possible to mark more than one answer.		
Interviewer's instructions	[This variable is a compilation of r6k34_1 - r6k34_21, r7k34_1-r7k34_21 and R8K34_1-r8k34_21. Newest value is always applied.]		
Value	Label	Cases	Percentage
0	Not selected	5346	<div><div></div></div> 62.1%
1	Retailing/shop	310	<div><div></div></div> 3.6%
97	No answer	5	<div><div></div></div> 0.1%
98	Not asked	2950	<div><div></div></div> 34.3%
Sysmiss		2	
<i>Warning: these figures indicate the number of cases found in the data file. They cannot be interpreted as summary statistics of the population of interest.</i>			
# r8B8_11: What industry do you work in: Transport/communications			
Information	[Type= discrete] [Format=numeric] [Missing=*]		
Statistics [NW/ W]	[Valid=8611 /-] [Invalid=2 /-]		
Literal question	What industry do you (your company) work in?		
Post-question	It is possible to mark more than one answer.		
Interviewer's instructions	[This variable is a compilation of r6k34_1 - r6k34_21, r7k34_1-r7k34_21 and R8K34_1-r8k34_21. Newest value is always applied.]		
Value	Label	Cases	Percentage
0	Not selected	5400	<div><div></div></div> 62.7%
1	Transport/communications	256	<div><div></div></div> 3.0%
97	No answer	5	<div><div></div></div> 0.1%
98	Not asked	2950	<div><div></div></div> 34.3%
Sysmiss		2	
<i>Warning: these figures indicate the number of cases found in the data file. They cannot be interpreted as summary statistics of the population of interest.</i>			
# r8B8_12: What industry do you work in: Culture/sport/organisations			
Information	[Type= discrete] [Format=numeric] [Missing=*]		
Statistics [NW/ W]	[Valid=8611 /-] [Invalid=2 /-]		
Literal question	What industry do you (your company) work in?		

# r8B8_12: What industry do you work in: Culture/sport/organisations			
Post-question		It is possible to mark more than one answer.	
Interviewer's instructions		[This variable is a compilation of r6k34_1 - r6k34_21, r7k34_1-r7k34_21 and R8K34_1-r8k34_21. Newest value is always applied.]	
Value	Label	Cases	Percentage
0	Not selected	5461	63.4%
1	Culture/sport/organisations	195	2.3%
97	No answer	5	0.1%
98	Not asked	2950	34.3%
Sysmiss		2	
<i>Warning: these figures indicate the number of cases found in the data file. They cannot be interpreted as summary statistics of the population of interest.</i>			
# r8B8_13: What industry do you work in: Media/advertising			
Information		[Type= discrete] [Format=numeric] [Missing=*]	
Statistics [NW/ W]		[Valid=8611 /-] [Invalid=2 /-]	
Literal question		What industry do you (your company) work in?	
Post-question		It is possible to mark more than one answer.	
Interviewer's instructions		[This variable is a compilation of r6k34_1 - r6k34_21, r7k34_1-r7k34_21 and R8K34_1-r8k34_21. Newest value is always applied.]	
Value	Label	Cases	Percentage
0	Not selected	5512	64.0%
1	Media/advertising	144	1.7%
97	No answer	5	0.1%
98	Not asked	2950	34.3%
Sysmiss		2	
<i>Warning: these figures indicate the number of cases found in the data file. They cannot be interpreted as summary statistics of the population of interest.</i>			
# r8B8_14: What industry do you work in: Research/analysis			
Information		[Type= discrete] [Format=numeric] [Missing=*]	
Statistics [NW/ W]		[Valid=8611 /-] [Invalid=2 /-]	
Literal question		What industry do you (your company) work in?	
Post-question		It is possible to mark more than one answer.	
Interviewer's instructions		[This variable is a compilation of r6k34_1 - r6k34_21, r7k34_1-r7k34_21 and R8K34_1-r8k34_21. Newest value is always applied.]	
Value	Label	Cases	Percentage
0	Not selected	5424	63.0%
1	Research/analysis	232	2.7%
97	No answer	5	0.1%
98	Not asked	2950	34.3%
Sysmiss		2	
<i>Warning: these figures indicate the number of cases found in the data file. They cannot be interpreted as summary statistics of the population of interest.</i>			
# r8B8_15: What industry do you work in: Travel/hotels			
Information		[Type= discrete] [Format=numeric] [Missing=*]	
Statistics [NW/ W]		[Valid=8611 /-] [Invalid=2 /-]	
Literal question		What industry do you (your company) work in?	
Post-question		It is possible to mark more than one answer.	


# r8B8_15: What industry do you work in: Travel/hotels			
Interviewer's instructions		[This variable is a compilation of r6k34_1 - r6k34_21, r7k34_1-r7k34_21 and R8K34_1-r8k34_21. Newest value is always applied.]	
Value	Label	Cases	Percentage
0	Not selected	5579	<div><div></div></div> 64.8%
1	Travel/hotels	77	<div><div></div></div> 0.9%
97	No answer	5	<div><div></div></div> 0.1%
98	Not asked	2950	<div><div></div></div> 34.3%
Sysmiss		2	
<i>Warning: these figures indicate the number of cases found in the data file. They cannot be interpreted as summary statistics of the population of interest.</i>			
# r8B8_16: What industry do you work in: Restaurants/catering			
Information		[Type= discrete] [Format=numeric] [Missing=*]	
Statistics [NW/ W]		[Valid=8611 /-] [Invalid=2 /-]	
Literal question		What industry do you (your company) work in?	
Post-question		It is possible to mark more than one answer.	
Interviewer's instructions		[This variable is a compilation of r6k34_1 - r6k34_21, r7k34_1-r7k34_21 and R8K34_1-r8k34_21. Newest value is always applied.]	
Value	Label	Cases	Percentage
0	Not selected	5586	<div><div></div></div> 64.9%
1	Restaurants/catering	70	<div><div></div></div> 0.8%
97	No answer	5	<div><div></div></div> 0.1%
98	Not asked	2950	<div><div></div></div> 34.3%
Sysmiss		2	
<i>Warning: these figures indicate the number of cases found in the data file. They cannot be interpreted as summary statistics of the population of interest.</i>			
# r8B8_17: What industry do you work in: Telecommunications/IT			
Information		[Type= discrete] [Format=numeric] [Missing=*]	
Statistics [NW/ W]		[Valid=8611 /-] [Invalid=2 /-]	
Literal question		What industry do you (your company) work in?	
Post-question		It is possible to mark more than one answer.	
Interviewer's instructions		[This variable is a compilation of r6k34_1 - r6k34_21, r7k34_1-r7k34_21 and R8K34_1-r8k34_21. Newest value is always applied.]	
Value	Label	Cases	Percentage
0	Not selected	5370	<div><div></div></div> 62.4%
1	Telecommunications/IT	286	<div><div></div></div> 3.3%
97	No answer	5	<div><div></div></div> 0.1%
98	Not asked	2950	<div><div></div></div> 34.3%
Sysmiss		2	
<i>Warning: these figures indicate the number of cases found in the data file. They cannot be interpreted as summary statistics of the population of interest.</i>			
# r8B8_18: What industry do you work in: Banking/insurance/finance			
Information		[Type= discrete] [Format=numeric] [Missing=*]	
Statistics [NW/ W]		[Valid=8611 /-] [Invalid=2 /-]	
Literal question		What industry do you (your company) work in?	
Post-question		It is possible to mark more than one answer.	
Interviewer's instructions		[This variable is a compilation of r6k34_1 - r6k34_21, r7k34_1-r7k34_21 and R8K34_1-r8k34_21. Newest value is always applied.]	

# r8B8_18: What industry do you work in: Banking/insurance/finance			
Value	Label	Cases	Percentage
0	Not selected	5459	<div><div></div></div> 63.4%
1	Banking/insurance/finance	197	<div><div></div></div> 2.3%
97	No answer	5	<div><div></div></div> 0.1%
98	Not asked	2950	<div><div></div></div> 34.3%
Sysmiss		2	
<i>Warning: these figures indicate the number of cases found in the data file. They cannot be interpreted as summary statistics of the population of interest.</i>			
# r8B8_19: What industry do you work in: Commercial services			
Information	[Type= discrete] [Format=numeric] [Missing=*]		
Statistics [NW/ W]	[Valid=8611 /-] [Invalid=2 /-]		
Literal question	What industry do you (your company) work in?		
Post-question	It is possible to mark more than one answer.		
Interviewer's instructions	[This variable is a compilation of r6k34_1 - r6k34_21, r7k34_1-r7k34_21 and R8K34_1-r8k34_21. Newest value is always applied.]		
Value	Label	Cases	Percentage
0	Not selected	5331	<div><div></div></div> 61.9%
1	Commercial services	325	<div><div></div></div> 3.8%
97	No answer	5	<div><div></div></div> 0.1%
98	Not asked	2950	<div><div></div></div> 34.3%
Sysmiss		2	
<i>Warning: these figures indicate the number of cases found in the data file. They cannot be interpreted as summary statistics of the population of interest.</i>			
# r8B8_20: What industry do you work in: Oil/gas			
Information	[Type= discrete] [Format=numeric] [Missing=*]		
Statistics [NW/ W]	[Valid=8611 /-] [Invalid=2 /-]		
Literal question	What industry do you (your company) work in?		
Post-question	It is possible to mark more than one answer.		
Interviewer's instructions	[This variable is a compilation of r6k34_1 - r6k34_21, r7k34_1-r7k34_21 and R8K34_1-r8k34_21. Newest value is always applied.]		
Value	Label	Cases	Percentage
0	Not selected	5369	<div><div></div></div> 62.4%
1	Oil/gas	287	<div><div></div></div> 3.3%
97	No answer	5	<div><div></div></div> 0.1%
98	Not asked	2950	<div><div></div></div> 34.3%
Sysmiss		2	
<i>Warning: these figures indicate the number of cases found in the data file. They cannot be interpreted as summary statistics of the population of interest.</i>			
# r8B8_21: What industry do you work in: Other			
Information	[Type= discrete] [Format=numeric] [Missing=*]		
Statistics [NW/ W]	[Valid=8611 /-] [Invalid=2 /-]		
Literal question	What industry do you (your company) work in?		
Post-question	It is possible to mark more than one answer.		
Interviewer's instructions	[This variable is a compilation of r6k34_1 - r6k34_21, r7k34_1-r7k34_21 and R8K34_1-r8k34_21. Newest value is always applied.]		

# r8B8_21: What industry do you work in: Other			
Value	Label	Cases	Percentage
0	Not selected	4705	<div></div> 54.6%
1	Other	951	<div></div> 11.0%
97	No answer	5	0.1%
98	Not asked	2950	<div></div> 34.3%
Sysmiss		2	
Warning: these figures indicate the number of cases found in the data file. They cannot be interpreted as summary statistics of the population of interest.			
# r8Weight1: Weight based on variables P3, P5_2 and P1. See documentation report			
Information	[Type= discrete] [Format=numeric] [Missing=*]		
Statistics [NW/ W]	[Valid=8612 /-] [Invalid=1 /-]		
# r8Weight2: Weight based on variables P3, P5_2, P1 and B3_1 . See documentation report			
Information	[Type= discrete] [Format=numeric] [Missing=*]		
Statistics [NW/ W]	[Valid=8612 /-] [Invalid=1 /-]		

Appendix

Example of R8PAD2



Vi er interessert i å undersøke hva som gjør at folk stoler på ulike kilder til nyheter. Under har vi laget to tenkte kilder.

Vennligst les beskrivelsen av begge kildene nøye og ta stilling til spørsmålet under.

	Kilde 1	Kilde 2
Ble etablert	Omtrent fem år siden	Omtrent 50 år siden
Nåværende status	Papiravis og nettavis	Nettavis (uten papiravis)
Antall brudd på presseetikk det siste året	Få brudd	Ingen brudd
Sjefredaktøren/eieren støtter åpent partiet	Rødt	Miljøpartiet De Grønn
Andel underholdningsnyheter	En liten andel underholdningsnyheter	Hovedsakelig underholdningsnyheter
Antall lesere	Mange lesere	Få lesere
Reklamefinansiert	Ja, og bruker reklame som ligner på nyheter	Nei
Kommentarfelt	Har ikke kommentarfelt	Ja, og journalistene deltar i kommentarfeltet

La oss si at du ikke hadde mer informasjon enn det ovenfor. Dersom du måtte ta et valg, hvilken av disse to mener du ville vært den mest pålitelige kilden til å rapportere nyheter på en fullstendig, nøyaktig og rettferdig måte?

Kilde 1

Kilde 2

[Klikk her for å åpne kontaktskjemaet.](#)

Tilbake

Neste



Vi ønsker å studere folks bruk av sosiale medier. Det spiller ingen rolle om du bruker sosiale medier eller ikke.

Under har vi beskrevet to tenkte personer. Se for deg at det er to personer på din egen alder som du har kontakt med via sosiale medier. Vennligst les beskrivelsen av begge personene nøye og ta stilling til spørsmålet under.

	Person 1	Person 2
Vinkling i de ti siste delte nyhetssakene	Du er for det meste enig i vinklingen	Du er for det mest uenig i vinklingen
Parti i de ti siste delte nyhetssakene	Høyre har blitt nevnt mest	Kristelig Folkeparti har blitt nevnt mest
Tema i de ti siste delte nyhetssakene	EU og europeisk politikk	Økonomi og skattepolitikk

La oss si at du var nødt til å anbefale de neste ti nyhetssakene som én av disse to deler, slik at alle andre du har kontakt med via sosiale medier ser at du deler disse sakene. Dersom du ikke hadde mer informasjon enn det ovenfor, hvilken person ville du valgt å anbefale nyheter fra?

Person 1

Person 2



[Klikk her for å åpne kontaktskjemaet.](#)

Tilbake

Neste



Du skal nå evaluere valgene en «person A» stilles overfor i en tenkt situasjon. Fire deltakere i Medborgerpanelet trekkes tilfeldig ut og mottar 500 kroner hvis de har evaluert ett av valgene til person A i likt som flertallet av deltakerne i dette eksperimentet.

Den tenkte situasjonen er som følger:

«Person A kaster en terning og får tallet 4. Person A skal så rapportere tallet terningen viser. Tallet som rapporteres multipliseres med 100 kroner og avgjør hvor mye person A tjener. Person A bes om å rapportere uærlig.

Tabellen under viser hvilke tall person A kan velge å rapportere. Vennligst indiker hvor sosialt akseptabelt du mener hvert av de seks valgene til person A er.

	Veldig sosialt uakseptabelt	Noe sosialt uakseptabelt	Noe sosialt akseptabelt	Veldig sosialt akseptabelt
Rapportere tallet 1 (Tjener 100 kroner)	<input type="radio"/>	<input type="radio"/>	<input type="radio"/>	<input type="radio"/>
Rapportere tallet 2 (Tjener 200 kroner)	<input type="radio"/>	<input type="radio"/>	<input type="radio"/>	<input type="radio"/>
Rapportere tallet 3 (Tjener 300 kroner)	<input type="radio"/>	<input type="radio"/>	<input type="radio"/>	<input type="radio"/>
Rapportere tallet 4 (Tjener 400 kroner)	<input type="radio"/>	<input type="radio"/>	<input type="radio"/>	<input type="radio"/>
Rapportere tallet 5 (Tjener 500 kroner)	<input type="radio"/>	<input type="radio"/>	<input type="radio"/>	<input type="radio"/>
Rapportere tallet 6 (Tjener 600 kroner)	<input type="radio"/>	<input type="radio"/>	<input type="radio"/>	<input type="radio"/>



[Klikk her for å åpne kontaktskiemaet.](#)

Tilbake

Neste