

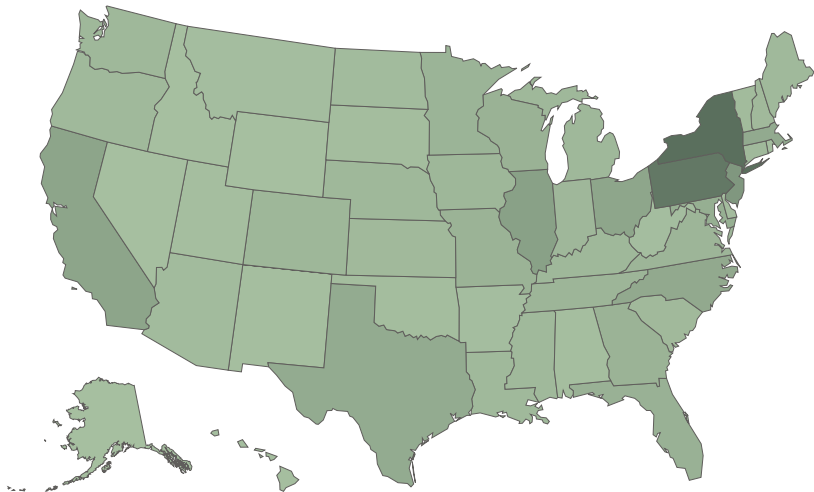
Month

January

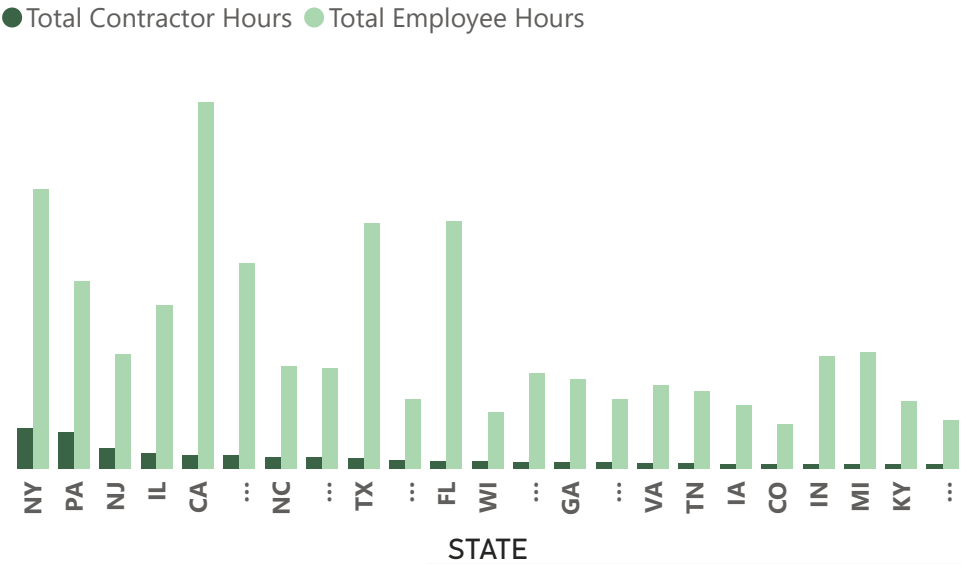
February

March

Staffing Pattern



Contractor Vs Employee Usage by State



Staffing Trends and Insights for Clipboard Health, 2024 Q1.

14.63K

Total Providers

52

Total States

5092

Total Cities

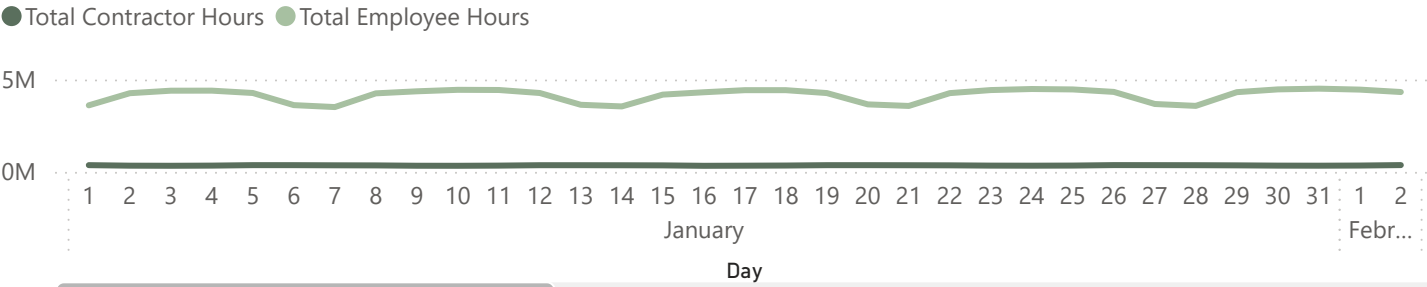
31M

Total Contractor Hours

377.48M

Total Employee Hours

Staffing Trend Over Time



Top Understaffed Facilities

PROVNAME	STATE	CITY	Staff-to-Resident Ratio
ST CATHERINE OF SIENA	NJ	CALDWELL	0.02
PARKVIEW HOME, INC.	NE	DODGE	0.23
MEYER CARE CENTER	MO	HIGGINSVILLE	0.26
GULF COAST VILLAGE	FL	CAPE CORAL	0.32
TRADEWATER POINTE	KY	DAWSON SPRINGS	0.32
BERRIEN NURSING CENTER	GA	NASHVILLE	0.47
MORRISON NURSING HOME	NH	WHITEFIELD	0.49
ASBURY TOWERS HEALTH CARE CENTER	IN	GREENCASTLE	0.52
LAWRENCE COUNTY MANOR	MO	MOUNT VERNON	0.52
OAKLAND NURSING CENTER	MI	SOUTHFIELD	0.56
EAST PORTLAND CARE CENTER	OR	PORTLAND	0.59
ORCHARDS OF EAST LIVERPOOL, THE	OH	EAST LIVERPOOL	0.60
COALINGA REGIONAL MEDICAL CTR DP/SNF	CA	COALINGA	0.61
ESTATES OF PERRYVILLE, LLC, THE	MO	PERRYVILLE	0.62

Total 3.68