




From Manual Tester to Automation Engineer: A Guide For Everyone




Where Do I Start?

A blue parallelogram and a light green parallelogram are positioned on the left side of the slide, overlapping each other and the dark background.

```
driver.find_element_by_css_selector('
.button.c_button.s_button').click()
```

A blue parallelogram and a light green parallelogram are positioned on the left side of the slide, overlapping each other and the dark background. The blue shape is on the left, and the green shape is to its right, partially overlapping it.

Automate One Thing

A blue parallelogram and a light green parallelogram are positioned on the left side of the slide, overlapping each other and the dark blue background. The blue shape is on the left, and the green shape is to its right, partially overlapping it.

Write 1 test that passes
Write 1 test that fails



Developer Tools

<https://developers.google.com/web/tools/chrome-devtools>

<https://developer.mozilla.org/en-US/docs/Tools>

<https://support.apple.com/en-md/guide/safari/sfri20948/mac>



Selenium IDE

<https://www.seleniumhq.org/selenium-ide/>

<https://www.softwaretestinghelp.com/selenium-ide-script-selenium-tutorial-3/> (tutorial)



Cypress

<https://docs.cypress.io/guides/getting-started/writing-your-first-test.html>



Selenium

<https://www.guru99.com/selenium-python.html>




Cucumber

<https://cucumber.io/>

A decorative graphic on the left side of the slide consisting of two overlapping parallelograms. The front one is blue and the back one is a light green color. They are positioned diagonally, with the blue one in front of the green one.

Pick a new language

How do I click a button

A blue parallelogram and a light green parallelogram are positioned on the left side of the slide, overlapping each other and the dark background.

```
driver.find_element_by_css_selector('
.button.c_button.s_button').click()
```



Helpful Sites

- <https://www.guru99.com/selenium-tutorial.html> (selenium/JAVA)
- <https://www.softwaretestinghelp.com/automation-testing-tutorial-1/>
(General automation)



Thank You

Mike@MikeRoznik.com

<https://github.com/mikeroznik/KWSQA2019>

