

Project 4

Team: Benjamin Morris, Michael Corbett, Michael Dennison

Note: We used NodeJS with Express instead of PHP. We are also using server-side rendering. In order to view our site, node will need to be installed with the project dependencies. Also, because we are using server-side rendering, our controller is loading the dropdown lists (e.g. states and store products), not AJAX per instructor's permission.

NodeJS Installation:

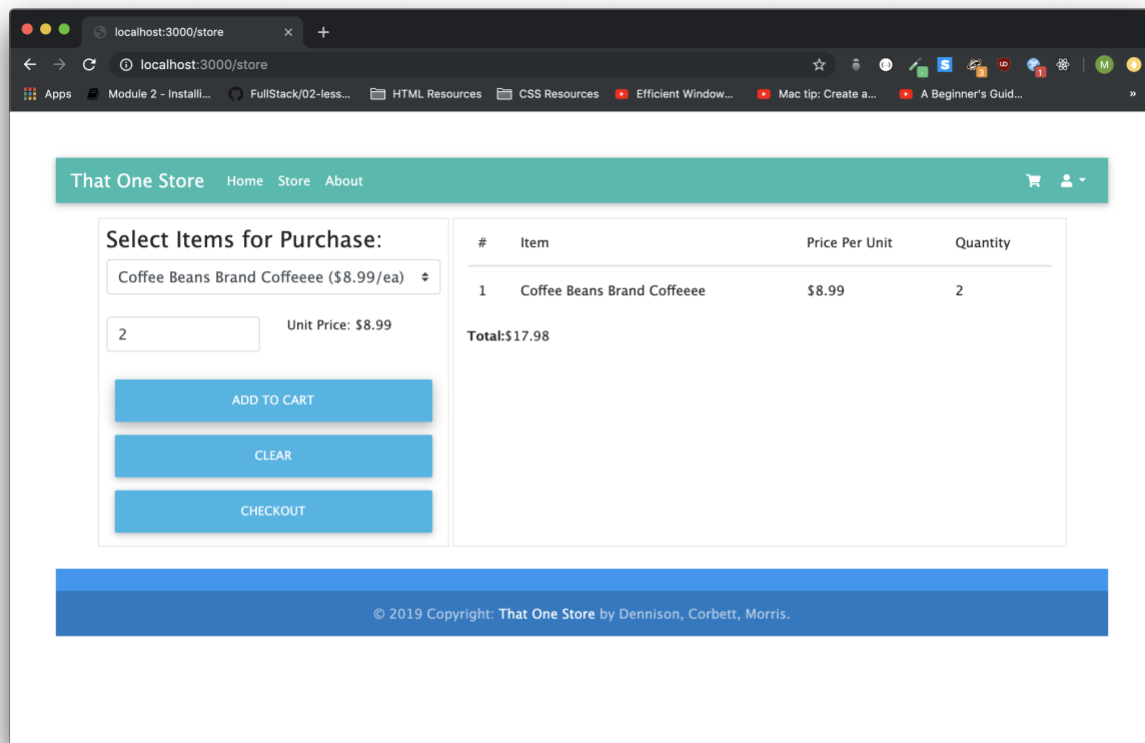
<https://nodejs.org/en/>

Once node is installed, unzip cs3320.zip and cd into the cs3320 directory. Once you've cd into the directory, run 'npm i' or 'npm install' to install our projects dependencies. After they have installed, run 'npm start' and open your browser to <http://localhost:3000> to view our site.

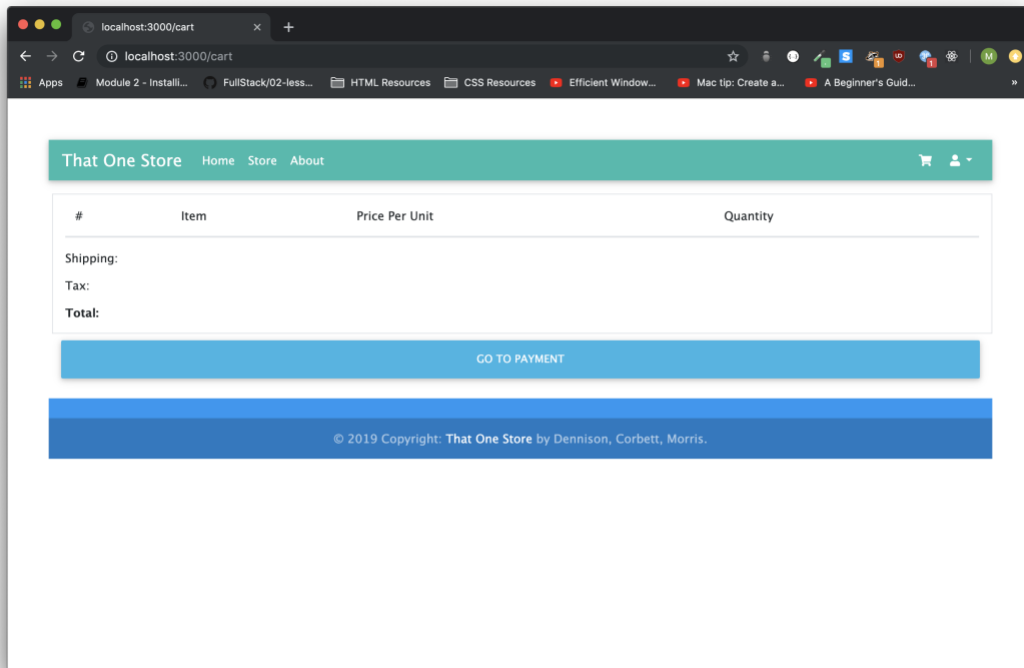
See additional information here: <https://github.com/miketdennison/cs3320>

We've also provided live gifs of our site working in the screenshots folder with our project (dynamic_store_example.gif).

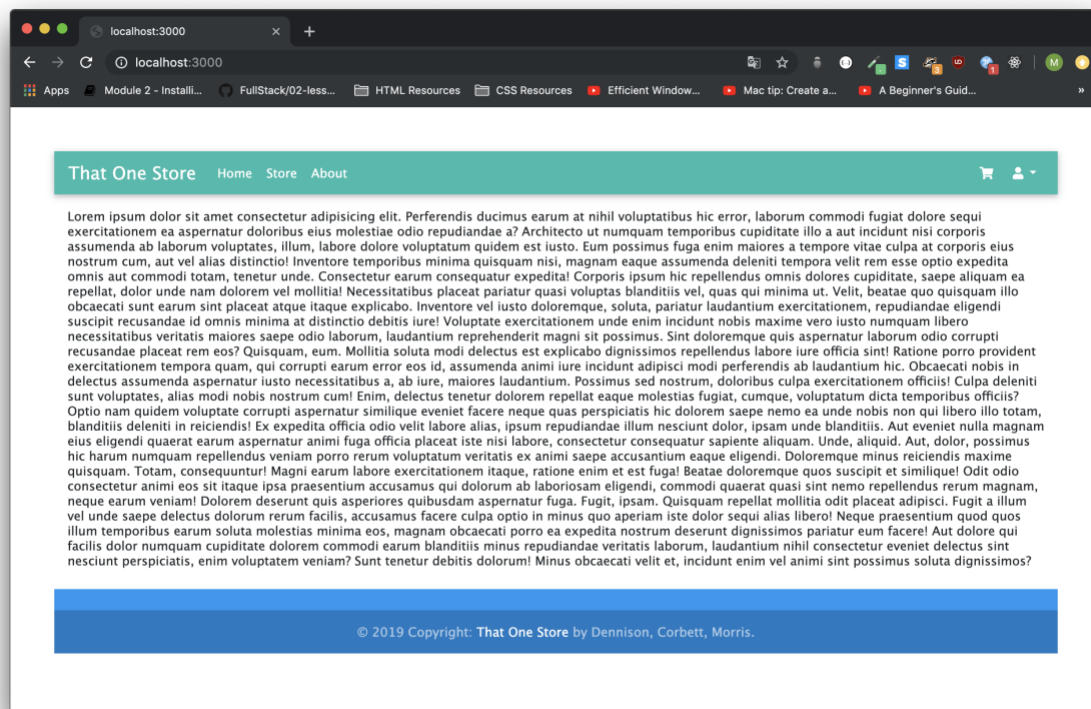
Store:



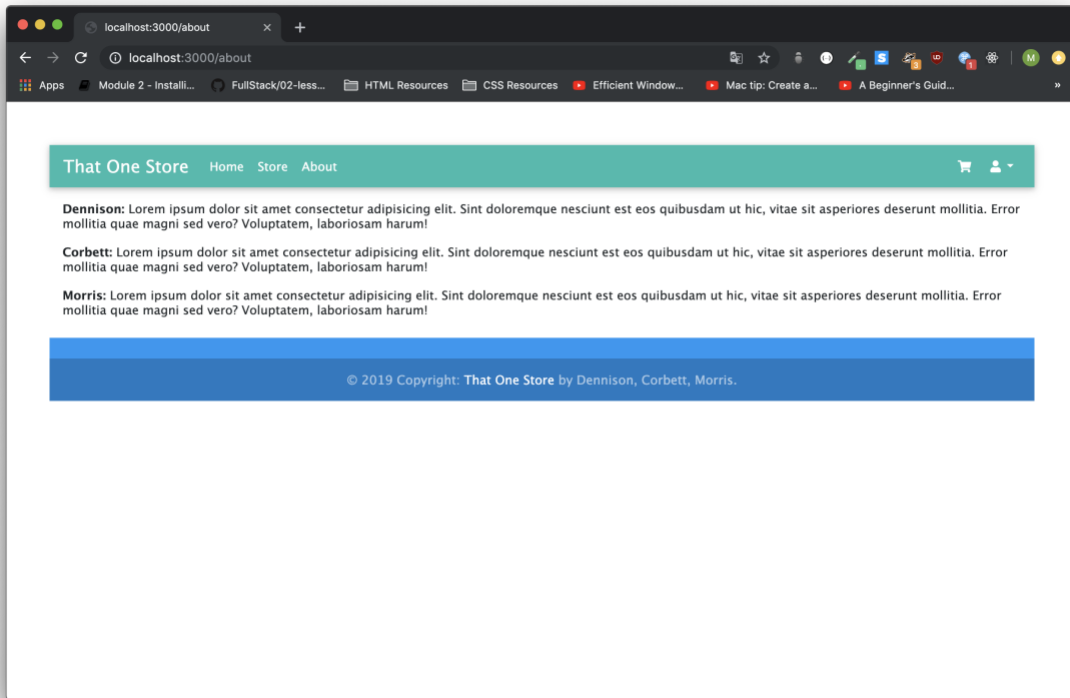
Cart:



Home:



About:



Register:

The screenshot shows a web browser window at localhost:3000/register. The page has the same teal header as the 'About' page. The main content area is titled 'Sign up' and contains a registration form with the following fields: 'First name', 'Last name', 'Address 1', 'Address 2', 'City', 'State' (a dropdown menu), 'Zip', 'E-mail', 'Phone number', and 'Password'. The form is enclosed in a light gray border.

Login:

The screenshot shows a web browser at localhost:3000/login. The page has a teal header with 'That One Store' and navigation links 'Home', 'Store', and 'About'. A shopping cart icon and a user profile icon are on the right. The main content area is titled 'Sign in' and contains two input fields for 'E-mail' and 'Password'. Below these is a checkbox for 'Remember me' and a link for 'Forgot password?'. A blue 'SIGN IN' button is centered. Below the button, it says 'Not a member? Register' and 'or sign in with:' followed by social media icons for Facebook, Twitter, LinkedIn, and GitHub. A blue footer bar contains the copyright notice: '© 2019 Copyright: That One Store by Dennison, Corbett, Morris.'

That One Store Home Store About

Sign in

E-mail

Password

☐ Remember me [Forgot password?](#)

SIGN IN

Not a member? [Register](#)

or sign in with:

[f](#) [t](#) [in](#) [G](#)

© 2019 Copyright: That One Store by Dennison, Corbett, Morris.

Account:

The screenshot shows a web browser at localhost:3000/account. The page has the same teal header as the login page. The main content area is titled 'Account' and contains several input fields: 'First name' and 'Last name' (side-by-side), 'Address 1', 'Address 2', 'City', 'State' (a dropdown menu), 'Zip', 'E-mail', and 'Phone number'.

That One Store Home Store About

Account

First name Last name

Address 1

Address 2

City

State

Zip

E-mail

Phone number

Shipping:

localhost:3000/shipping

That One Store Home Store About

Shipping Information

First name Last name

Address 1

Address 2

City

State

Zip

SUBMIT

© 2019 Copyright: That One Store by Dennison, Corbett, Morris.