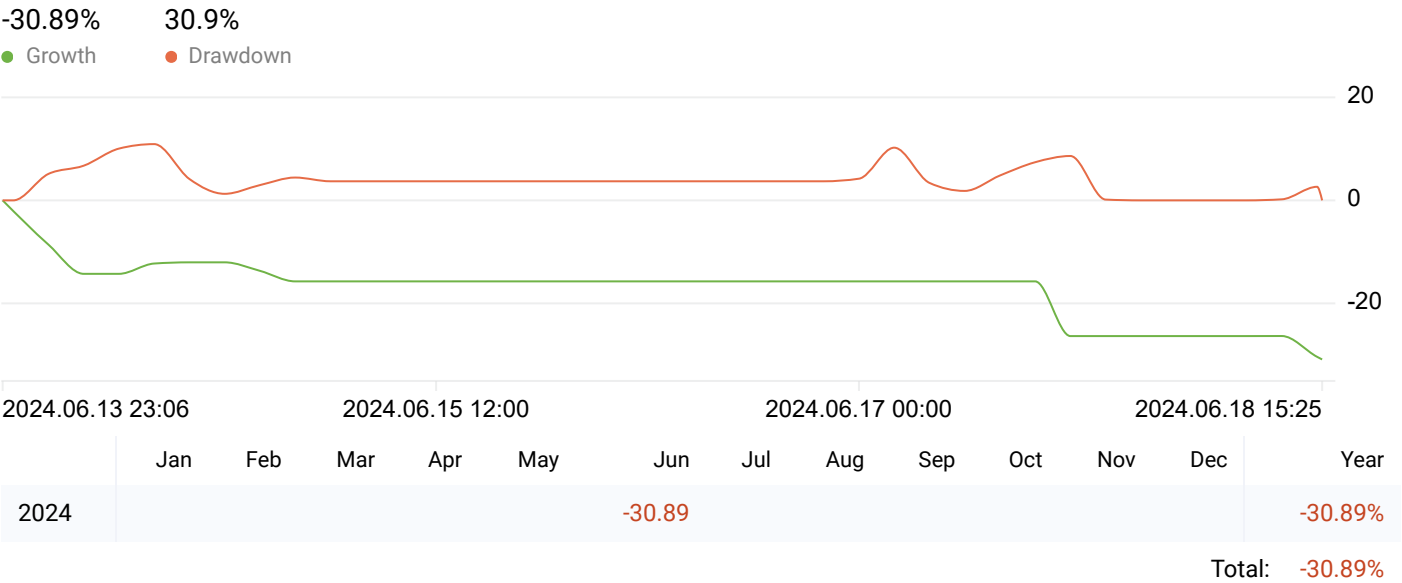
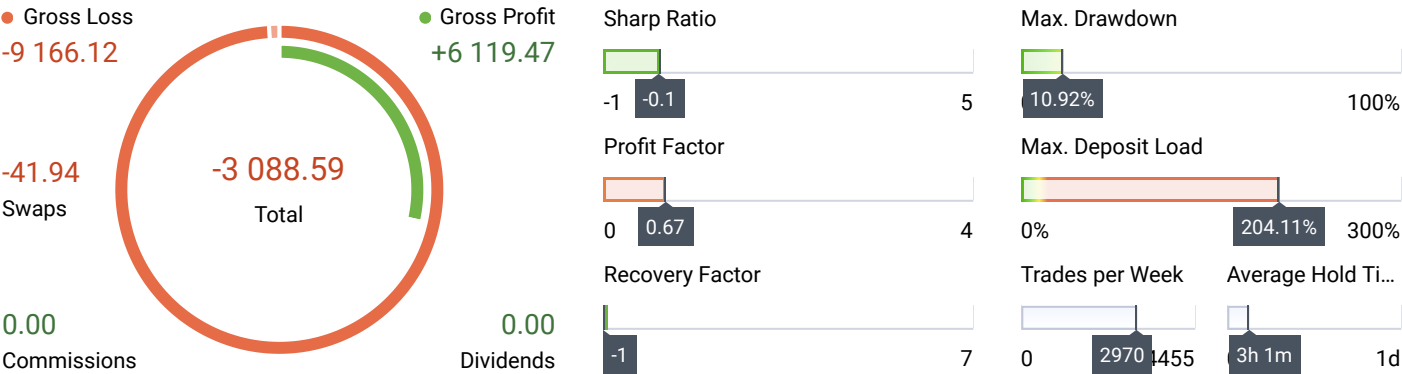
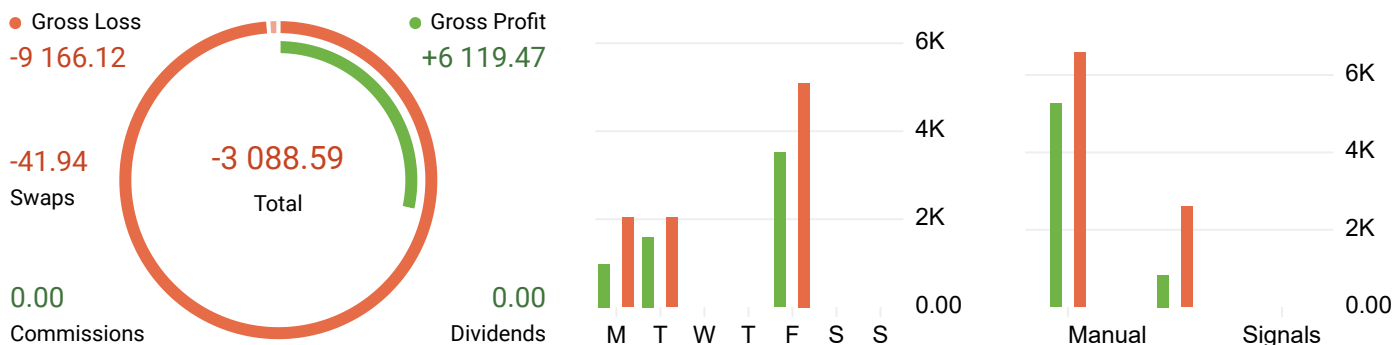



USD	-30.89%	98%	10 000.00 (1)	0.00 (0)	0.00	0.00	0.00
Currency	Gain	Trading Activity	Deposits	Withdrawals	Dividends	Corrections	Credit

1. Summary



6 093.39	0.00	-41.94	-9 181.98	0.00
● Profit	Dividends	Swaps	● Loss	Commissions



USD	-30.89%	98%	10 000.00 (1)	0.00 (0)	0.00	0.00	0.00
Currency	Gain	Trading Activity	Deposits	Withdrawals	Dividends	Corrections	Credit

3. Long & Short

0 (0%)

2 970 (100%)

Long

Short

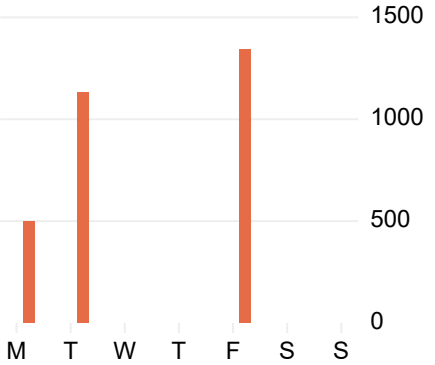


Long

Short

0 (0%)

2 970 (100%)



Trading Robots


Trading Signals

222


0




Netto P/L: -3 088.59



Commissions: 0.00



Trades: 2 970



Average P/L: -0.52




Average Profit: 1.03



Win Trades: 1 163



Average P/L: -0.0062%



Average Profit: 0.0125%

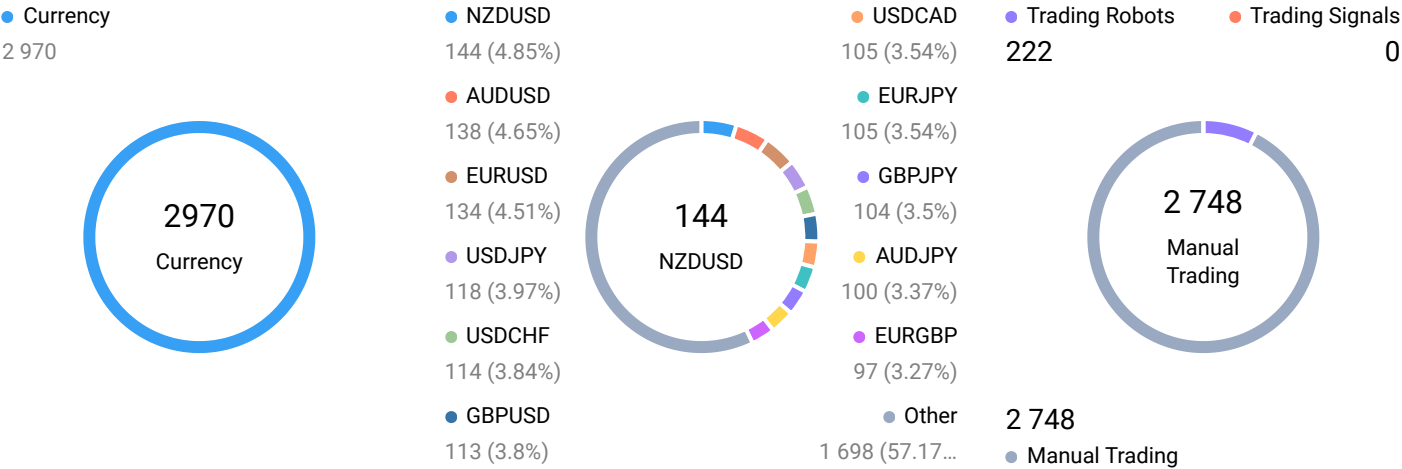
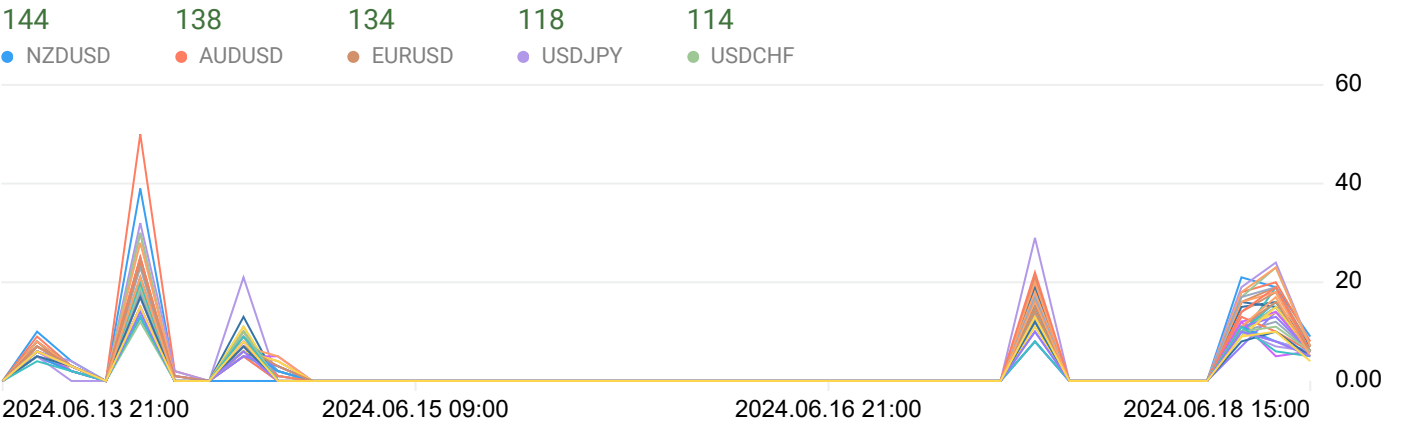
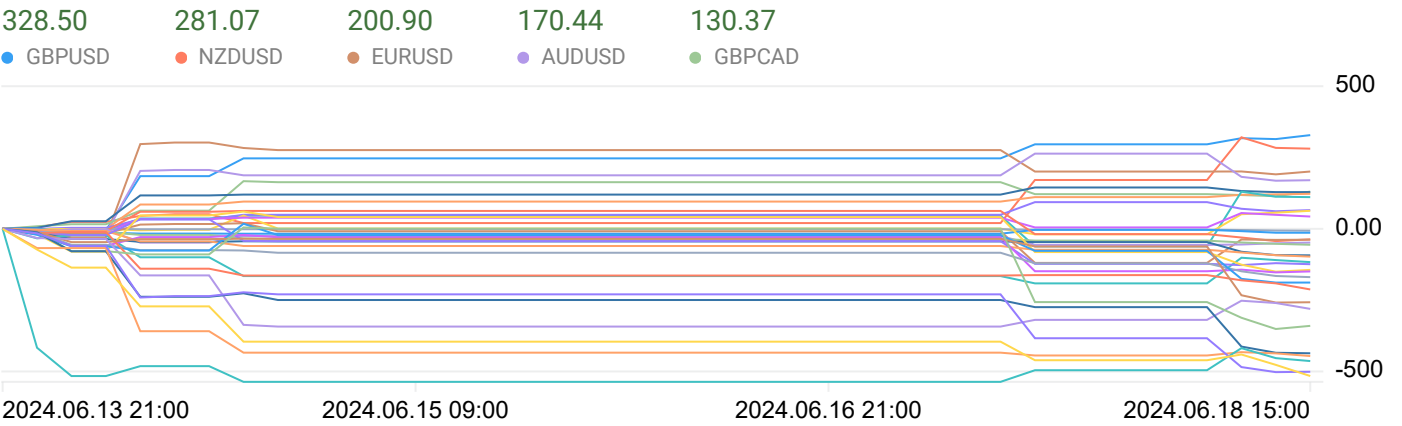


Win Trades: 39.16%



USD	-30.89%	98%	10 000.00 (1)	0.00 (0)	0.00	0.00	0.00
Currency	Gain	Trading Activity	Deposits	Withdrawals	Dividends	Corrections	Credit

4. Symbols



Profit Factor by Symbols



0.00 2.10 4.21

Netto Profit by Symbols



-515.94 0.00 515.94

Fees by Symbols



0.00 0.00

USD	-30.89%	98%	10 000.00 (1)	0.00 (0)	0.00	0.00	0.00
Currency	Gain	Trading Activity	Deposits	Withdrawals	Dividends	Corrections	Credit

5. Risks

