

Filter by Competition

Premier League

Filter by Season

2000/01

Filter by Matchweek





















All Matchweeks

Filter by Home or Away

All Matches

RESET FILTERS

Premier League

More	Position	Club	Played	Won	Drawn	Lost	GF	GA	GD	Points	Form
▼	1 +	 Manchester United	38	24	8	6	79	31	48	80	<div><div>D</div><div>W</div><div>L</div><div>L</div><div>L</div></div>
▼	2 +	 Arsenal	38	20	10	8	63	38	25	70	<div><div>W</div><div>W</div><div>W</div><div>D</div><div>L</div></div>
▼	3 +	 Liverpool	38	20	9	9	71	39	32	69	<div><div>W</div><div>W</div><div>W</div><div>D</div><div>W</div></div>
▼	4 +	 Leeds United	38	20	8	10	64	43	21	68	<div><div>W</div><div>W</div><div>L</div><div>W</div><div>W</div></div>
▼	5 +	 Ipswich Town	38	20	6	12	57	42	15	66	<div><div>W</div><div>W</div><div>L</div><div>W</div><div>D</div></div>
▼	6 +	 Chelsea	38	17	10	11	68	45	23	61	<div><div>L</div><div>L</div><div>W</div><div>D</div><div>W</div></div>
▼	7 +	 Sunderland	38	15	12	11	46	41	5	57	<div><div>L</div><div>D</div><div>W</div><div>W</div><div>D</div></div>
▼	8 +	 Aston Villa	38	13	15	10	46	43	3	54	<div><div>D</div><div>D</div><div>D</div><div>W</div><div>L</div></div>
▼	9 +	 Charlton Athletic	38	14	10	14	50	57	-7	52	<div><div>D</div><div>W</div><div>W</div><div>L</div><div>L</div></div>
▼	10 +	 Southampton	38	14	10	14	40	48	-8	52	<div><div>L</div><div>D</div><div>L</div><div>W</div><div>W</div></div>
▼	11 +	 Newcastle United	38	14	9	15	44	50	-6	51	<div><div>W</div><div>D</div><div>L</div><div>D</div><div>W</div></div>
▼	12 -	 Tottenham Hotspur	38	13	10	15	47	54	-7	49	<div><div>L</div><div>L</div><div>D</div><div>L</div><div>W</div></div>
▼	13 -	 Leicester City	38	14	6	18	39	51	-12	48	<div><div>L</div><div>L</div><div>L</div><div>W</div><div>L</div></div>
▼	14 -	 Middlesbrough	38	9	15	14	44	44	0	42	<div><div>L</div><div>W</div><div>L</div><div>D</div><div>W</div></div>
▼	15 -	 West Ham United	38	10	12	16	45	50	-5	42	<div><div>L</div><div>L</div><div>L</div><div>W</div><div>L</div></div>
▼	16 -	 Everton	38	11	9	18	45	59	-14	42	<div><div>L</div><div>L</div><div>W</div><div>L</div><div>D</div></div>
▼	17 -	 Derby County	38	10	12	16	37	59	-22	42	<div><div>W</div><div>L</div><div>L</div><div>W</div><div>D</div></div>
▼	18 +	 Manchester City	38	8	10	20	41	65	-24	34	<div><div>W</div><div>D</div><div>W</div><div>L</div><div>L</div></div>
▼	19 +	 Coventry City	38	8	10	20	36	63	-27	34	<div><div>W</div><div>L</div><div>L</div><div>L</div><div>D</div></div>
▼	20 +	 Bradford City	38	5	11	22	30	70	-40	26	<div><div>L</div><div>L</div><div>D</div><div>L</div><div>D</div></div>