

uid-reports

milad

December 23, 2025

Contents

1 daily provider report from csv files 1

1.1 personal information 1

1.1.1 all providers combined 1

1.1.2 each provider 4

1.2 personal image 7

1.2.1 all providers 7

1.2.2 hourly 7

1.3 each provider 9

1.3.1 yekta 9

1.3.2 finotech 9

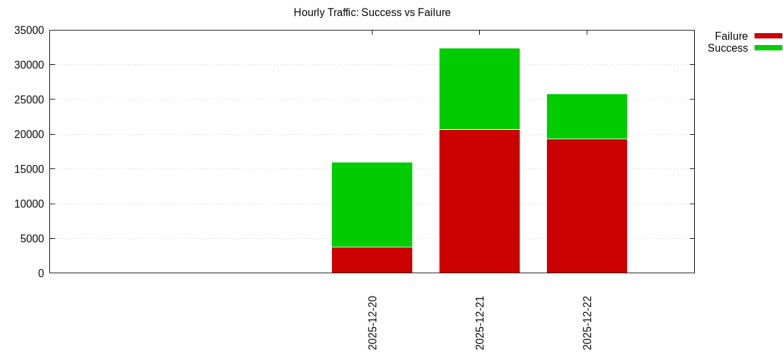
1 daily provider report from csv files

1.1 personal information

1.1.1 all providers combined

1. daily report

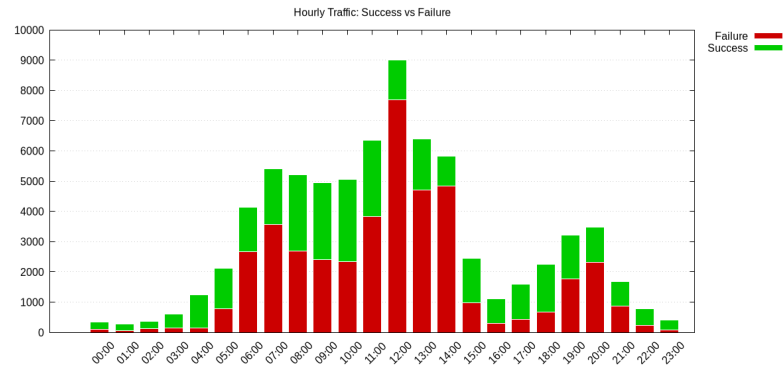
day	failureCount	successCount	allCount	successratio
2025-12-20	3708	12303	16011	0.77
2025-12-21	20684	11716	32400	0.36
2025-12-22	19348	6489	25837	0.25




2. aggregate hourly report

hourslot	failureCount	successCount	allCount	successratio
00:00	108	243	351	0.69
01:00	51	227	278	0.82
02:00	134	230	364	0.63
03:00	137	466	603	0.77
04:00	145	1093	1238	0.88
05:00	773	1342	2115	0.63
06:00	2663	1463	4126	0.35
07:00	3577	1833	5410	0.34
08:00	2679	2533	5212	0.49
09:00	2410	2528	4938	0.51
10:00	2341	2723	5064	0.54
11:00	3839	2508	6347	0.4
12:00	7688	1319	9007	0.15
13:00	4698	1705	6403	0.27
14:00	4840	982	5822	0.17
15:00	985	1461	2446	0.6
16:00	295	808	1103	0.73
17:00	437	1152	1589	0.72
18:00	666	1589	2255	0.7
19:00	1765	1456	3221	0.45
20:00	2321	1167	3488	0.33
21:00	860	821	1681	0.49
22:00	241	540	781	0.69
23:00	87	319	406	0.79

hour _{slot}	failureCount	successCount	success _{ratio}
00:00	108	243	0.69
01:00	51	227	0.82
02:00	134	230	0.63
03:00	137	466	0.77
04:00	145	1093	0.88
05:00	773	1342	0.63
06:00	2663	1463	0.35
07:00	3577	1833	0.34
08:00	2679	2533	0.49
09:00	2410	2528	0.51
10:00	2341	2723	0.54
11:00	3839	2508	0.4
12:00	7688	1319	0.15
13:00	4698	1705	0.27
14:00	4840	982	0.17
15:00	985	1461	0.6
16:00	295	808	0.73
17:00	437	1152	0.72
18:00	666	1589	0.7
19:00	1765	1456	0.45
20:00	2321	1167	0.33
21:00	860	821	0.49
22:00	241	540	0.69
23:00	87	319	0.79



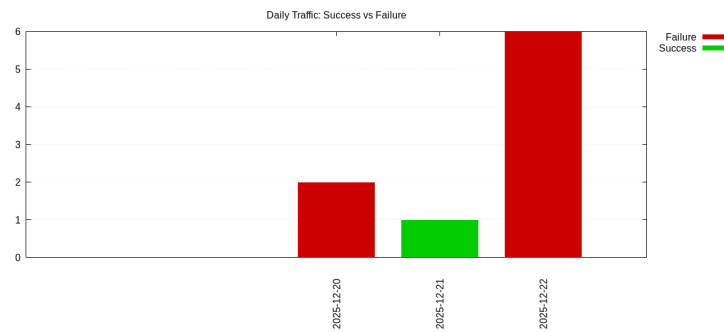
3. hourly report



1.1.2 each provider

1. yekta

(a) daily report



2. finotech response

3. comparison of finotech vs yekta when yekta fails

hour _{slot}	failureCount	successCount	success _{ratio}
12-20-00:00	12	71	0.86
12-20-01:00	7	77	0.92
12-20-02:00	43	85	0.66
12-20-03:00	41	167	0.8
12-20-04:00	13	412	0.97
12-20-05:00	6	483	0.99
12-20-06:00	15	654	0.98
12-20-07:00	66	874	0.93
12-20-08:00	76	957	0.93
12-20-09:00	39	777	0.95
12-20-10:00	7	1013	0.99
12-20-11:00	379	1316	0.78
12-20-12:00	843	888	0.51
12-20-13:00	695	578	0.45
12-20-14:00	0	1	1.0
12-20-15:00	14	0	0.0
12-20-16:00	0	4	1.0
12-20-17:00	54	384	0.88
12-20-18:00	327	841	0.72
12-20-19:00	459	1008	0.69
12-20-20:00	315	790	0.71
12-20-21:00	166	467	0.74
12-20-22:00	88	295	0.77
12-20-23:00	43	161	0.79
12-21-00:00	51	94	0.65
12-21-01:00	34	86	0.72
12-21-02:00	71	95	0.57
12-21-03:00	67	207	0.76
12-21-04:00	79	491	0.86
12-21-05:00	133	641	0.83
12-21-06:00	152	729	0.83
12-21-07:00	236	875	0.79
12-21-08:00	296	992	0.77
12-21-09:00	596	1001	0.63
12-21-10:00	379	867	0.7
12-21-11:00	2448	355	0.13
12-21-12:00	3206	166	0.05
12-21-13:00	3536	100	0.03
12-21-14:00	3645	102	0.03
12-21-15:00	535	1013	0.65
12-21-16:00	295	804	0.73
12-21-17:00	383	768	0.67
12-21-18:00	339	748	0.69
12-21-19:00	1306	448	0.26
12-21-20:00	2006	377	0.16
12-21-21:00	694	354	0.34
12-21-22:00	153	245	0.62

```

gnuplot> set output
gnuplot>
gnuplot> day failureCount successCount allCount success_ratio
-----
2025-12-20 4528 11483 16011 0.72
2025-12-21 21873 10527 32400 0.32
2025-12-22 19480 6357 25837 0.25

```

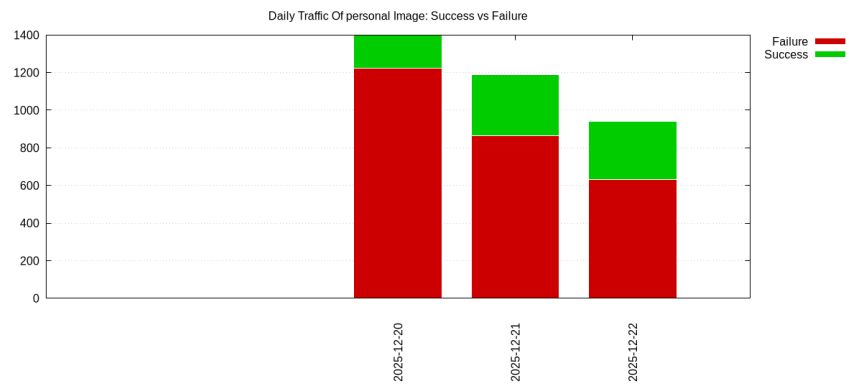
day	failureCount	successCount	allCount	success_ratio
2025-12-20	0	820	820	1.0
2025-12-21	44	1180	1224	0.96
2025-12-22	1	131	132	0.99

day	failureCount	successCount	allCount	success_ratio
2025-12-20	0	820	820	1.0
2025-12-21	44	1180	1224	0.96
2025-12-22	1	131	132	0.99

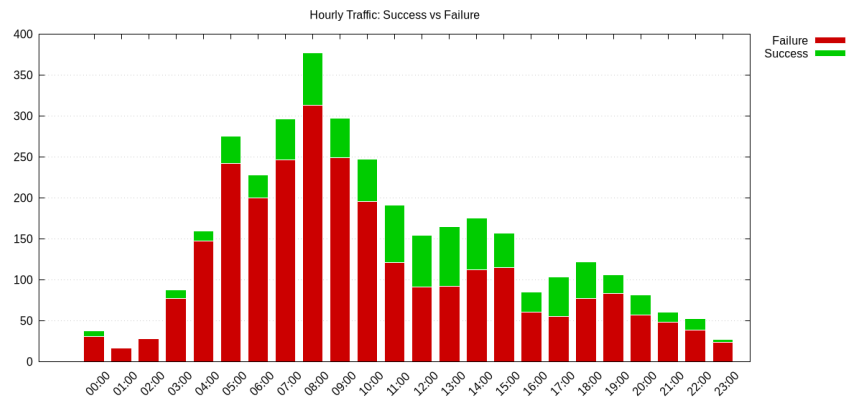
day	failureCount	successCount	allCount	success_ratio
2025-12-20	1222	176	1398	0.13
2025-12-21	863	324	1187	0.27
2025-12-22	630	312	942	0.33

1.2 personal image

1.2.1 all providers



1.2.2 hourly

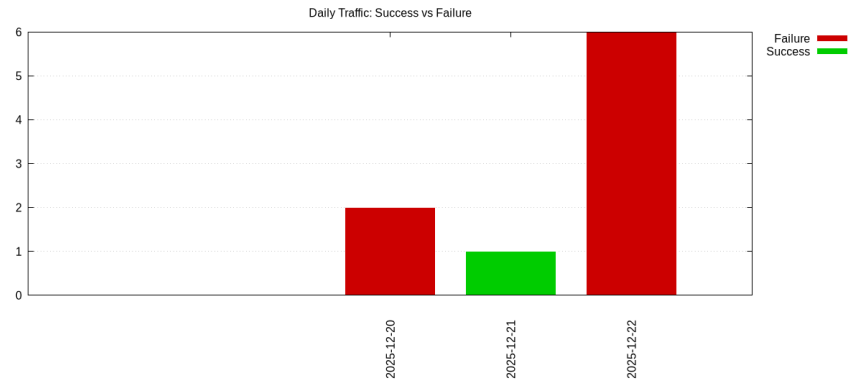


hour _{slot}	failureCount	successCount	allCount	success _{ratio}
00:00	30	7	37	0.19
01:00	16	1	17	0.06
02:00	28	1	29	0.03
03:00	77	10	87	0.11
04:00	147	12	159	0.08
05:00	242	33	275	0.12
06:00	200	28	228	0.12
07:00	246	50	296	0.17
08:00	313	64	377	0.17
09:00	249	48	297	0.16
10:00	195	52	247	0.21
11:00	121	70	191	0.37
12:00	91	63	154	0.41
13:00	92	73	165	0.44
14:00	112	63	175	0.36
15:00	115	42	157	0.27
16:00	60	25	85	0.29
17:00	55	48	103	0.47
18:00	77	45	122	0.37
19:00	83	23	106	0.22
20:00	57	24	81	0.3
21:00	48	12	60	0.2
22:00	38	14	52	0.27
23:00	23	4	27	0.15

day	failureCount	successCount	allCount	success _{ratio}
2025-12-20	2	0	2	0.0
2025-12-21	0	1	1	1.0
2025-12-22	6	0	6	0.0

1.3 each provider

1.3.1 yekta



1.3.2 fnotech

day	failureCount	successCount	allCount	success_ratio
2025-12-20	1222	176	1398	0.13
2025-12-21	864	323	1187	0.27
2025-12-22	630	312	942	0.33

