

# Reporte de Ventas

## Mayo

Sucursal

All

Rubro

All

Total Cant. Ventas

16.004

Productos Comercializados

220

Total Ventas ARS

276M

CMV

168M

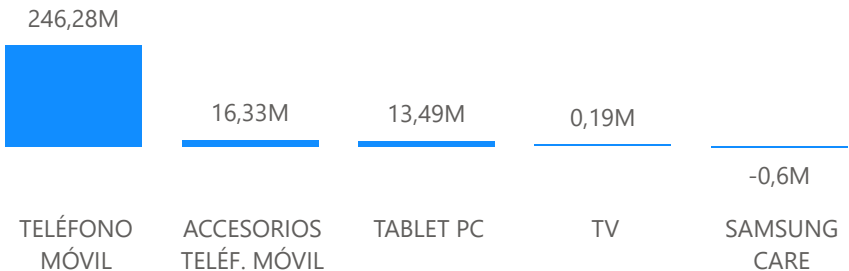
Rentabilidad

\$108M

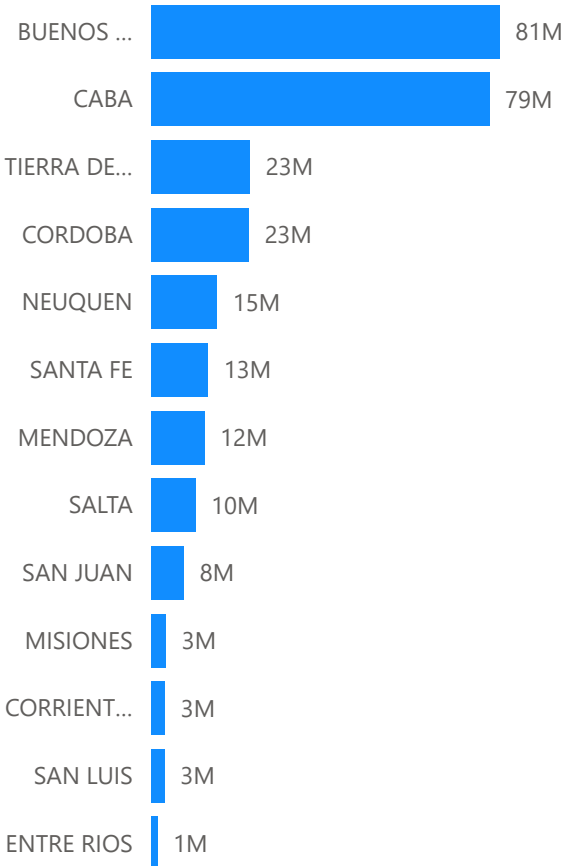
Margen

64 %

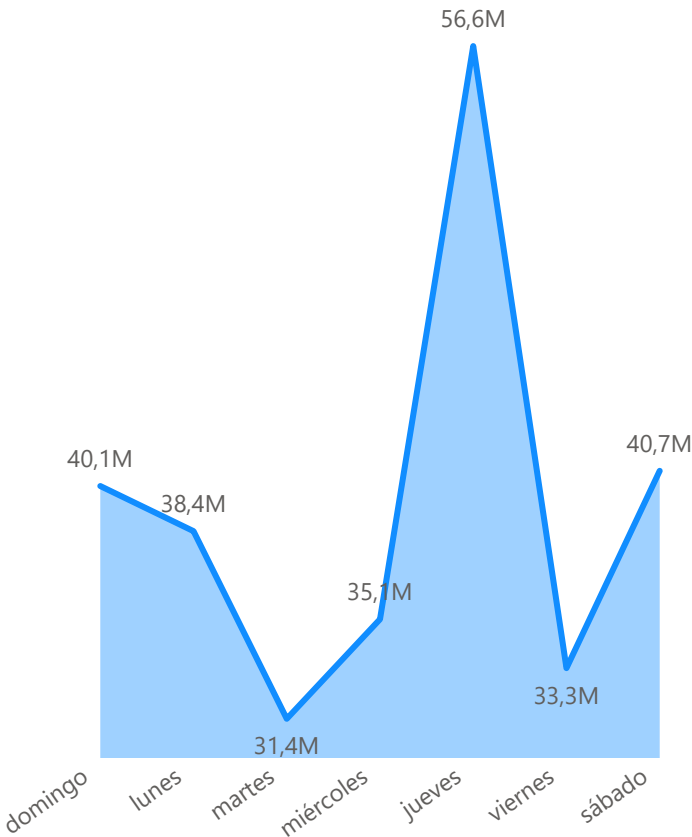
Facturación por Rubro



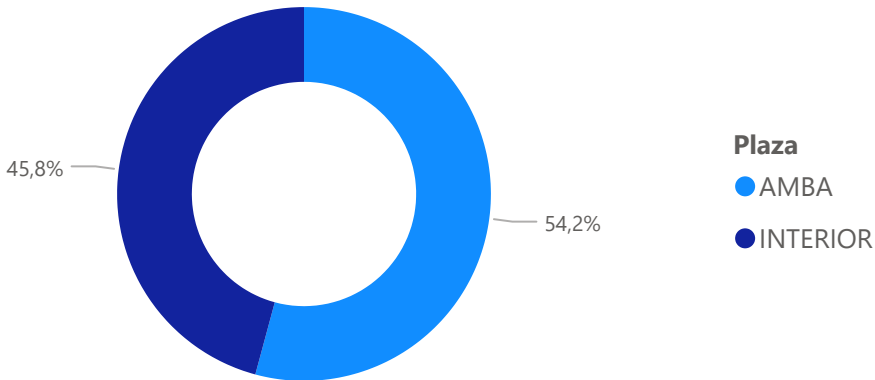
Facturación por Provincia



Sum of Total Fact by Día Semana



Ventas por Plaza



# Reporte de Ventas por Región

Sucursal

All

Producto

All

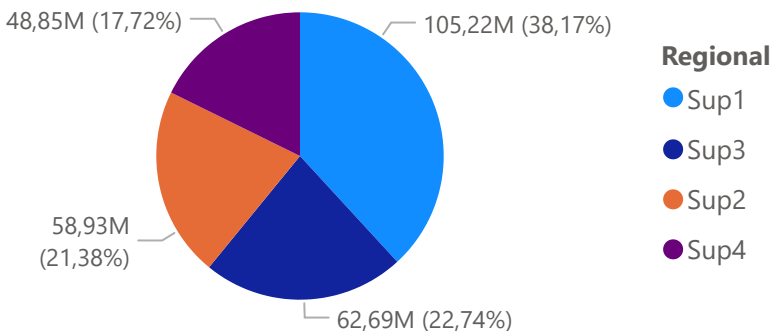
Rentabilidad

\$108M

Margen

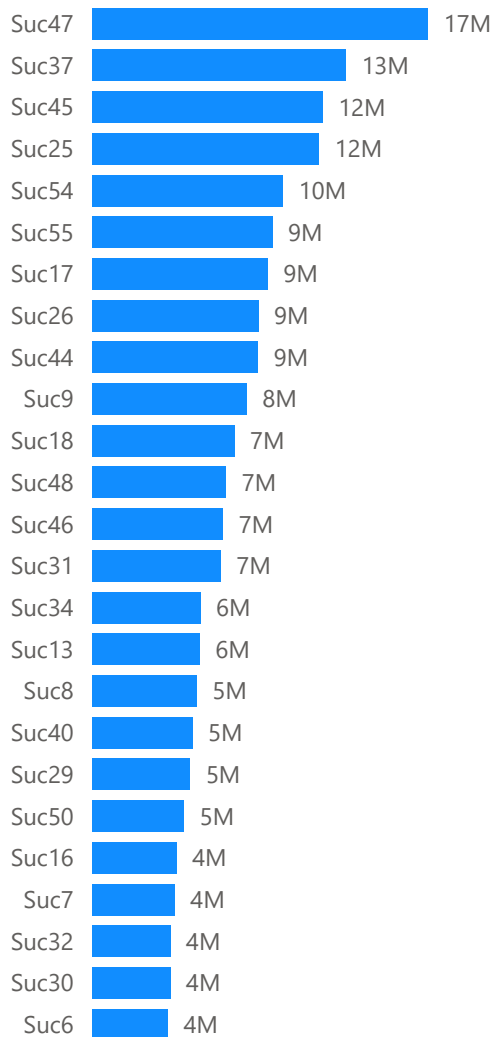
64 %

Sum of Total Fact by Regional



Provincia	Sum of Total Fact	Rentabilidad	Margen
BUENOS AIRES	81.096.061,90	\$42.064.607	↓ 108 %
CORDOBA	22.730.317,45	\$22.595.463	↑ 16755 %
TIERRA DEL FUEGO	23.029.970,56	\$20.387.445	↓ 772 %
SANTA FE	13.232.295,55	\$12.987.138	↓ 5297 %
MENDOZA	12.389.330,93	\$12.268.444	! 10149 %
SALTA	10.268.015,61	\$10.186.210	↑ 12452 %
CABA	78.689.029,69	\$9.133.399	↓ 13 %
MISIONES	3.460.767,89	\$3.384.018	↓ 4409 %
SAN LUIS	3.165.223,99	\$3.145.300	↑ 15787 %
NEUQUEN	15.315.644,15	\$3.089.900	↓ 25 %
CORRIENTES	3.220.915,83	\$2.741.312	↓ 572 %
ENTRE RIOS	1.464.093,95	\$882.968	↓ 152 %
SAN JUAN	7.627.182,33	(\$35.347.110)	↓ -82 %
Total	275.688.849,83	\$107.519.094	64 %

Ventas por Sucursal



Sub Rubro	Total Fact	Rentabilidad	Margen
VIDRIOS TEMPLADOS	6.557,29	\$4.443	↑ 210 %
MEMORIAS	12.337,16	\$6.909	↑ 127 %
FUNDAS	4.725.499,86	\$2.505.662	↑ 113 %
KEYBOARD	32.087,79	\$16.200	↑ 102 %
CARGADORES Y CABLES	1.383.685,76	\$675.046	↑ 95 %
WEARABLES SMARTWATCH	7.699.666,88	\$3.456.950	↑ 81 %
WEARABLES AUDIO	2.291.788,08	\$1.023.910	↑ 81 %
TABLETAS	13.493.182,81	\$5.871.096	↑ 77 %
SERIE AL	77.345.780,99	\$32.496.609	↑ 72 %
SERIE J	76.853,54	\$32.134	↑ 72 %
GEL	6.681,75	\$2.780	↑ 71 %
DOCKS	12.491,39	\$5.149	↑ 70 %
FULL HD SMART TV	69.915,37	\$28.463	↑ 69 %
SERIE AH	58.822.388,57	\$23.117.777	↑ 65 %
FILM PROTECTOR	123,97	\$45	↑ 57 %
CORREA SMARTWATCH	35.241,25	\$12.485	↑ 55 %
SERIE S	86.214.987,19	\$30.392.310	↑ 54 %
SERIE F	8.851.187,52	\$3.091.927	↑ 54 %
SERIE N	14.971.130,27	\$5.228.479	↑ 54 %
PARLANTES	1.338,35	\$375	↓ 39 %
PARLANTES JBL	47.759,03	\$5.863	↓ 14 %
REPARACION	357.255,59	\$357.256	
REPOSICION	-961.714,68	(\$961.715)	
UHD 4K SMART TV	120.493,88	\$120.494	
WEARABLES DOCKS	6.286,61	(\$103)	↓ -2 %
AURICULARES JBL	35.241,69	(\$11.138)	↓ -24 %
AURICULARES	30.601,93	(\$10.034)	↓ -25 %
Total	275.688.849,83	\$107.519.094	64 %