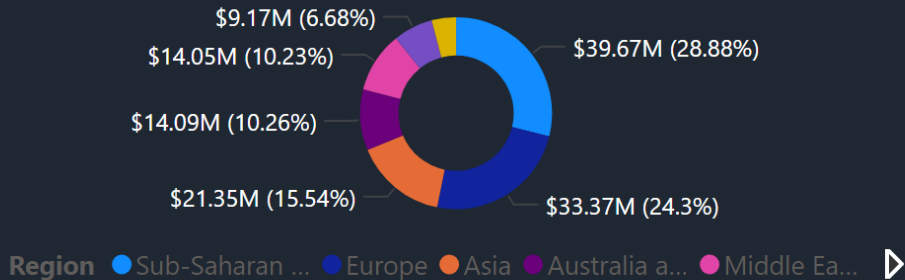


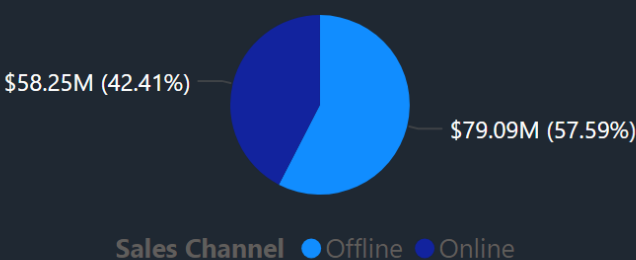


Map and filled map visuals aren't enabled for your org. Contact your tenant admin to fix this. [See details](#)

Total Revenue By Region



Total Revenue By Sales Channel



Year

2010	2011	2012	2013	2014	2015	2016	2017
------	------	------	------	------	------	------	------



Total Revenue

\$137.35M

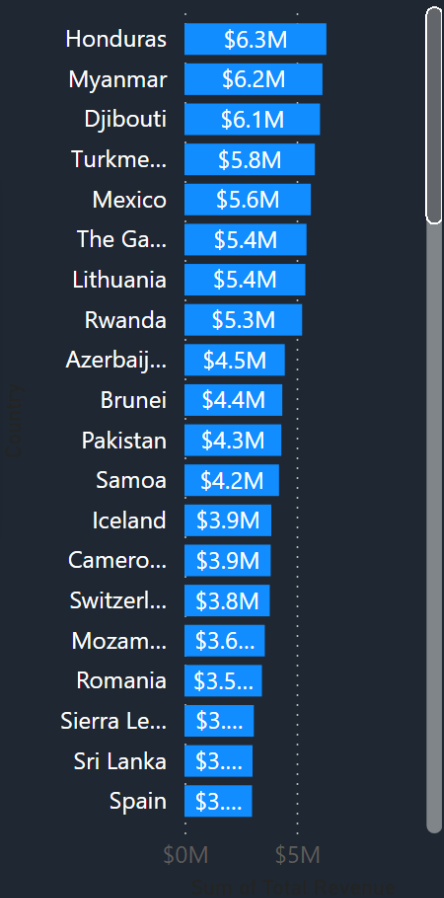
Units Sold

513K

Total Profit

\$44.17M

Revenue By Country



Profit By Country



Profit By Product

