

Portfolio Development Plan

Feb 5, 2021

Mina Bui
Vancouver, BC
BCIT TWD

Content Plan

Home

- Header Banner Section
 - A paragraph introducing myself and what I do in web development
 - CTA: Hi, I'm Mina, a Front End Developer & Web Designer
- Brief Project List
 - CSS grid list, with screenshots, short summaries, and technologies used
- Brief Contact
 - Social media buttons on the side
- Sidebar
 - Desktop: Social media icons that stay fixed on the left side of the browser
- Footer
 - Simple one line footer with copyright message

About

- (1) Who I am, (2) what I do, (3) how to get in touch (my brand ⇒ quirky, fun designer)
 - Professional history, introduction
 - Describe how I got into web design and **why** I'm passionate about web design
 - what my **specialized skills** are & what I can offer
 - my other interests/hobbies/goals
 - top 5 values / qualities
 - **Value proposition** to add to Website, LinkedIn, and CV
 - Inspiration:
 - <https://marieotaki.com/>
 - <https://jaeriah.com/>
- one sentence explaining the different ways to contact me
 - include links to email & social media links

Contact

- one sentence explaining the different ways to contact me
 - include contact form

Single Project

- Who the project was for (i.e. BCIT TWD)
- When you did the project (e.g. Jan 2021)
- A description of the project and its requirements

Single Project Page: Capstone Project

- Project Overview
 - My team
 - Programs / tools / languages used (WP / PHP / Woocommerce)
 - My role
- Research & Planning
 - Wireframes
 - Prototypes & Usability
 - Design mockups
 - Screenshots of final design (Desktop / Mobile / Tablet)
- Biggest Challenges
 - How I solved them (one paragraph)
 - Codepens / Github Gist
 - What I would do differently (one paragraph)
- Button to Project
 - Live website

Single Project Page: Portfolio Project

- Project Overview
 - My team
 - Programs / tools / languages used (JS React / CSS / Sass)
 - My role
- Research & Planning
 - Wireframes
 - Prototypes & Usability
 - Design mockups
 - Screenshots of final design (Desktop / Mobile / Tablet)
- Biggest Challenges
 - How I solved them (one paragraph)
 - Codepens / Github Gist
 - What I would do differently (one paragraph)
- Button to Project
 - Live website

Single Project Page: Movie Database Web App

- Project Overview
 - My team
 - Programs / tools / languages used (JS React / API)
 - My role
- Research & Planning
 - Wireframes
 - Prototypes & Usability
 - Design mockups
 - Includes UI Design for React Movie App (Version 1)
 - Screenshots of final design (Desktop / Mobile / Tablet)
- Biggest Challenges
 - How I solved them (one paragraph)
 - Codepens / Github Gist
 - What I would do differently (one paragraph)
- Button to Project
 - Live website

Single Project Page: Business Brochure

- Project Overview
 - My team
 - Programs / tools / languages used (JS / CSS / Sass)
 - My role
- Research & Planning
 - Wireframes
 - Prototypes & Usability
 - Design mockups
 - Screenshots of final design (Desktop/Mobile/Tablet)
- Biggest Challenges
 - How I solved them (one paragraph)
 - Codepens / Github Gist
 - What I would do differently (one paragraph)
- Button to Project
 - Live website

Mood Board



Keywords: modern, vibrant, bright, colorful, interactive, material design

Color Scheme: light grey (#CEC3C2), orange (#EB7020), dark grey (#29343A)

Google Fonts: Abril Fatface + Roboto (Using Roboto, since it's used in my resume /CV/branding)

Embedded Code:

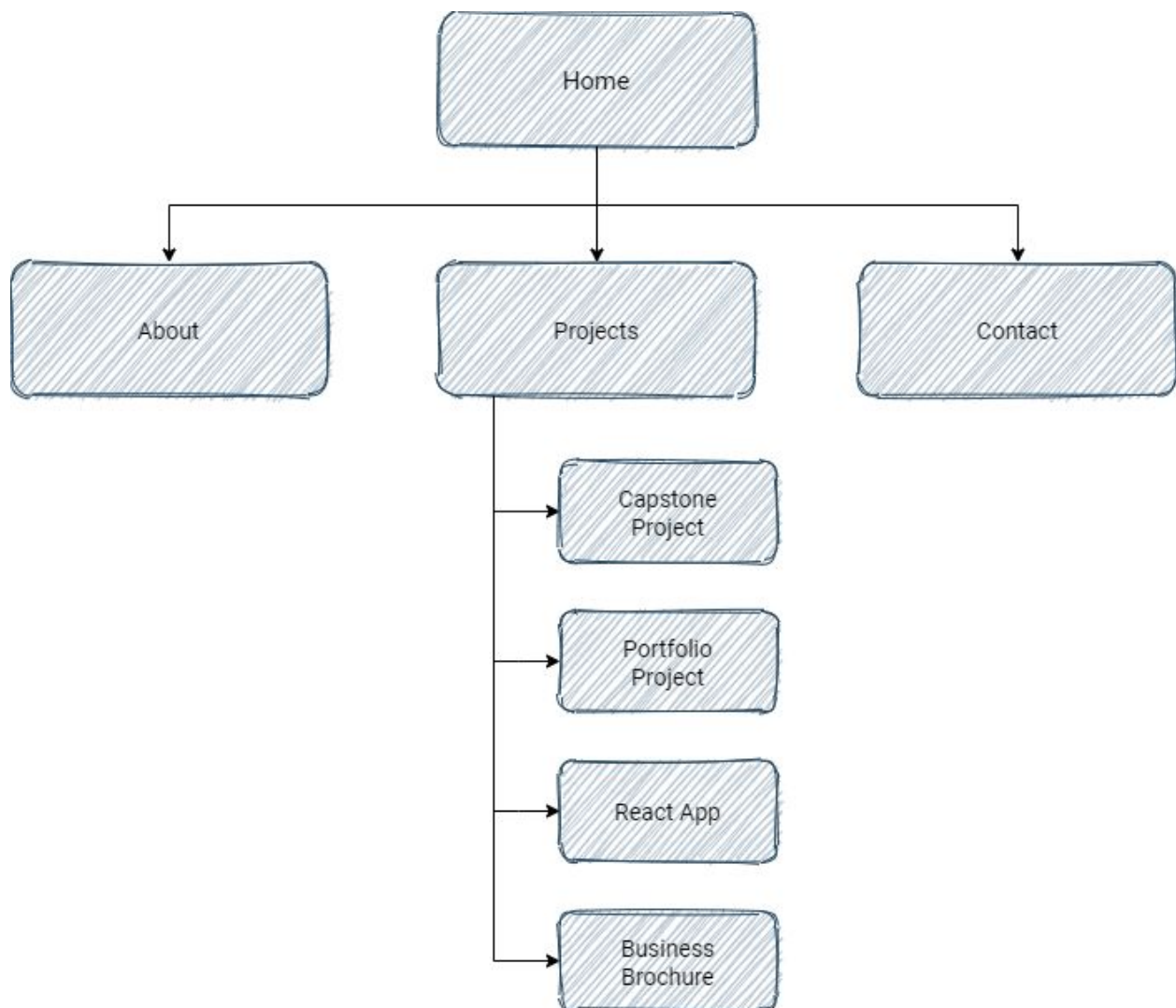
```
<link href="https://fonts.googleapis.com/css?family=Abril+Fatface|Roboto:300,700" rel="stylesheet">
```

CSS Code:

```
body { font-family: 'Roboto', sans-serif; font-weight: 300; }  
h1, h2, h3, h4, h5, h6 { font-family: 'Abril Fatface', serif; }
```

Social Media Icons: [LinkedIn](#), [Github](#), [Twitter](#), [Email](#), [Resume](#), [Codepen](#)

Site Map / Information Architecture (IA)



Wireframes

Home - Desktop



About - Desktop




Single Project - Desktop




Contact- Desktop




Home - Mobile



About - Mobile



Single Project - Mobile



Contact - Mobile

